Agenda Item 5

Committee:	Cabinet 7 February 2022	
Date:		
Agenda item:		
Wards:	All	
Subject:	Business Plan 2022-26	
Lead officer:	Caroline Holland, Director of Corporate Services	
Lead member:	Councillor Owen Pritchard	

Urgent report:

Reason for urgency: The chairman has approved the submission of this report as a matter of urgency as it provides the latest available information on the Business Plan and Budget 2022/23 and requires consideration of issues relating to the Budget process and Medium Term Financial Strategy 2022-2026. It is important that this consideration is not delayed in order that the Council can work towards a balanced budget at its meeting on 2 March 2022 and set a Council Tax as appropriate for 2022/23.

Key Decision Reference Number: This report is written and any decisions taken are within the Budget and Policy Framework Procedure Rules as laid out in Part 4-C of the Constitution.

Recommendations:

- 1. That Cabinet considers and agrees the response to the Overview and Scrutiny Commission;
- 2. That the Cabinet resolves that, having considered all of the information in this report and noted the positive assurance statement given by the Director of Corporate Services based on the proposed Council Tax strategy, the maximum Council Tax in 2022/23, equating to a Band D Council Tax of £1,380.87, which is an increase of below 3% be approved and recommended to Council for approval.
- 3. That the Cabinet considers all of the latest information and the comments from the scrutiny process, and makes recommendations to Council as appropriate
- 4. That Cabinet resolves that the Business Plan 2022-26 including the General Fund Budget and Council Tax Strategy for 2022/23, and the Medium Term Financial Strategy (MTFS) for 2022-26 as submitted, along with the draft Equality Assessments (EAs), be approved and recommended to Council for approval subject to any proposed amendments agreed at this meeting;

- 5. That the Cabinet resolves that, having considered all of the latest information and the comments from the scrutiny process, the Capital Investment Programme (as detailed in Annex 1 to the Capital Strategy); the Treasury Management Strategy (Section 5), including the detailed recommendations in that Section, incorporating the Prudential Indicators and the Capital Strategy (Section 4) as submitted and reported upon be approved and recommended to Council for approval, subject to any proposed amendments agreed at this meeting;
- 6. That Cabinet notes that the GLA precept will not be agreed by the London Assembly until the 24 February 2022, but the provisional figure has been incorporated into the draft MTFS
- 7. That Cabinet request officers to review the savings proposals agreed and where possible bring them forward to the earliest possible implementation date
- 8. That Cabinet note that there may be minor amendments to figures and words in this report as a result of new information being received after the deadline for dispatch and that this will be amended for the report to Council in March.
- 9. That Cabinet consider and approve the Risk Management Strategy.

1. Purpose of report and Executive Summary

- 1.1 This report summarises the work that has been undertaken since April 2021 towards formulating the Business Plan 2022-26 including the Budget for 2022/23, Medium Term Financial Strategy 2022-26 and Capital Strategy 2022-26. It describes the steps taken to ensure that business planning is integrated with financial planning. It sets out details of how the budget has been structured to ensure that a balanced budget is set for 2022/23 and progress towards a balanced budget over the medium term. A separate section is provided for Schools budgets.
- 1.2 The report sets out the draft Capital Programme 2022-26. It details the work that has been undertaken to produce a programme that is aligned with business planning requirements and also integrated with the revenue budget.
- 1.3 The Medium Term Financial Strategy (MTFS) is updated to reflect the Council's anticipated financial outlook over the period 2022-26.
- 1.4 The Cabinet is being invited to consider the various responses from scrutiny bodies to the draft budget proposals as set out in a separate report on the agenda for this meeting. The Overview and Scrutiny Commission and panels considered the budget savings proposals agreed by Cabinet on 6 December 2021.

1.5 Since the end of the 2019/20 financial year, the world Covid-19 pandemic has been impacting on the delivery of the Council's services and finances. This report includes details of the ongoing financial implications of Covid-19 and in particular the impact on the MTFS 2022-26.

2. Introduction

- 2.1 At this Cabinet meeting, Members are presented with reports that provide a comprehensive presentation of all issues relevant to the formulation of the Council's Business Plan for the period 2022-26.
- 2.2 The report includes details about the General Fund revenue budget and explains how this information has been used to produce a draft budget and Council Tax levy.
- 2.3 The Council's Business Plan 2022-26 consists of a number of key elements and the report is structured into three main sections for ease of reference :-
 - <u>Section 1:</u> Business Plan 2022-26 Strategy and Treasury Management Policy Statement; Other Key Resources containing Workforce Strategy and Planning, the Procurement Plan and the Information Technology Strategy; Risk Management; Performance Management Framework; and Service Planning
 - <u>Section 2:</u> The Medium Term Financial Strategy including the General Fund Revenue Budget and Council Tax strategy;
 - <u>Section 3:</u> Schools budgets funded by Dedicated Schools Grant (DSG)

2.4 <u>The Scrutiny Function</u>

2.4.1 The Overview and Scrutiny Commission and Panels considered new savings proposals and proposed amendments to previously agreed savings and the draft capital programme 2022-26 agreed by Cabinet on 6 December 2021 during the January 2022 cycle of meetings. Draft Equalities Impact Assessments associated with new savings proposals and draft Service Plans were also included in the Savings Information Packs sent to all Members at the end of December 2021 and considered by Scrutiny Cabinet during the January 2022 cycle of meetings. On 17 January 2021, Cabinet considered and agreed the capital strategy, and Treasury Management Strategy and also referred these to the Overview and Commission for consideration at its meeting on 19 January 2022.

During the January 2022 cycle of meetings, the available details relating to the MTFS, revenue and capital budgets and the Business Plan have been considered by the Scrutiny Panels on the following dates:-

Healthier Communities & Older People Overview & Scrutiny Panel	10 January 2022
Children and Young People Overview & Scrutiny Panel	12 January 2022
Sustainable Communities Overview & Scrutiny Panel	18 January 2022
Overview and Scrutiny Commission	19 January 2022

2.5 <u>Feedback from Scrutiny Process</u>

A summary of findings and recommendations from the Overview and Scrutiny Commission is provided in a comprehensive report on the scrutiny of the Business Plan 2022-26 as a separate report on the agenda for this meeting.

- 2.6 This report incorporates the outcome of the final Local Government Finance Settlement. Appendix 1 provides the Council Tax resolutions.
- 2.7 The meeting of the Council, to set the Council Tax and General Fund budget (revenue and capital) for 2022/23 and agree the Business Plan 2022-26 including the MTFS, will be on 2 March 2022.
- 2.8 Delivery of the Business Plan, including the budget and service plans, will be monitored throughout the year in line with the corporate Performance Management Framework.

3. Business Planning

- 3.1 Further information about the Business Plan 2022-26 is included in Section 1 of this report.
- 3.2 The financial impact of the Business Plan is reflected in the budget proposals in this report.

4. Financial, resource and property implications

4.1 All relevant implications are included in the report with further details in the appendices.

5. Legal and statutory implications

5.1 The Local Government Act 2003 requires the Chief Finance Officer to report to Council as part of the budget process on the robustness of the estimates and the adequacy of the proposed financial reserves. The Council is required by the Local Government Finance Act 1992 to make specific estimates of gross revenue expenditure and anticipated income leading to the setting of the overall budget and council tax. The amount of council tax must be sufficient to meet the council's legal and financial commitments, ensure the proper discharge of its statutory duties and lead to a balanced budget.

- 5.2 The Localism Act 2011 amended the legislation regarding the calculation of council tax. It also provides for a council tax referendum to be held if an authority increases its relevant basis amount of council tax in excess of principles determined by the Secretary of State.
- 5.2.1 The Secretary of State has ruled that for most principal authorities, which includes Merton council, for 2022-23, the following referendum principles will apply :-
 - For 202223, the relevant basic amount of council tax of an authority such as a London borough, is excessive if the authority's relevant basic amount of council tax for 2022-23 is 3% (comprising 1% for expenditure on adult social care, and 2% for other expenditure), or more than 3%, greater than its relevant basic amount of council tax for 2021-22.
- 5.3 In considering the budget for 2022/23, and the possible reduction or alteration of service provision, members must consider the Public Sector Equality Duty under s149 Equality Act 2010. The council must, when exercising its functions, have due regard to the need to eliminate discrimination, harassment and victimisation and other conduct prohibited by the Equality Act and to advance equality of opportunity and foster good relations between those who share a 'protected characteristic' under the Act and those who do not share a protected characteristic. A 'protected characteristic' is defined in the Act as age, disability, gender reassignment, pregnancy and maternity, race, religion or belief, sex and sexual orientation. Marriage and civil partnership are also protected characteristics for the purposes of the duty to eliminate discrimination. Members must consider how the decision will contribute to meeting these duties in light of other relevant circumstances such as economic and practical considerations.
- 5.4 The specific proposed savings contained in the material before Council will be subject to separate decision making processes (either by Cabinet, Cabinet member or Officer). Some of the proposed savings will require a consultation process to be undertaken and the product of consultation (together with the equality analysis) must be conscientiously taken into account in finalising any decisions. If, as a result of the consultation process there are changes to proposed savings alternative arrangements will need to be made to deliver reductions in spend. The proposals contained in the budget report are not fixed or rigid decisions to impose specific reductions in spending.
- 5.5 The budget decision is not the final decision affecting the provision of an element of a service and individual saving proposals are not set in stone
 a detailed assessment of the impact of savings proposals will be undertaken if required when specific policies have been formulated.
- 5.6 The Council's processes for the development and adoption of the budget are set out in the Budget and Policy Framework Procedure Rules contained in Part 4C of the Constitution.

6. Human Rights, Equalities and Community Cohesion Implications

- 6.1 In identifying spending reductions, services where at all feasible, have sought to minimise the impact of the reductions on traditionally disadvantaged groups. The proposed budget reflects the Council's spending priorities for the year and the Council's core commitment to equal opportunities in employment and service delivery. The Council has a corporate policy of endeavouring to redeploy staff affected by reorganisation and other staffing changes. Every effort is therefore made to redeploy any staff affected by spending reductions.
- 6.2 A number of meetings with Staff Side have taken place and they have been advised of the Council's savings proposals and consultation is ongoing and they will be further involved in any proposals affecting staff when they are to be implemented.
- 6.3 It is anticipated that the Budget will be set at a level which enables the Council to continue to be Human Rights compliant.
- 6.4 Equality and community issues are also addressed in savings proposals. Draft equalities assessments of savings proposals have been provided and these were discussed at Scrutiny meetings.

7. Risk Management and Health and Safety Implications

- 7.1 Each saving proposal has been assessed in terms of service impact and reputational impact and these have been included in reports to the Scrutiny Panels.
- 7.2 In setting the budget the level of risk has been an important factor in setting the assumptions on which the overall budget is based. The level of reserves and balances, as well as the level of contingencies available have been taken into account as well as an assessment of pressures identified as part of current year monitoring. Account has also been taken, as far as possible, of the likely impact of expected legislative and technical changes.
- 7.3 Risk management and health and safety implications were considered as part of the Capital Strategy.

8. **Consultation undertaken or proposed**

8.1 Reports have been made on progress of the Business Plan to Cabinet on 11 October 2021, 8 November 2021, 8 December 2021 and 17 January 2022.

- 8.2 In addition, Scrutiny Panels and the Overview and Scrutiny Commission have scrutinised the proposed budget and Business Plan;
- 8.3 There have been and will be further detailed consultations held by all service departments in relation to some of their proposals.
- 8.4 In accordance with statute, consultation has taken place with business ratepayers and a meeting was held on 25 January 2022. A verbal update will be provided at the Cabinet meeting.
- 8.5 Further, regarding the capital programme, meetings of the Capital Programme Board were held, consisting of key officers from each department.

9. Appendices – the following documents are to be published with this report and form part of the report

SECTION 1: BUSINESS PLAN 2022-26

SECTION 2: GENERAL FUND BUDGET AND COUNCIL TAX STRATEGY

Appendix 1: Appendix 2: Appendix 3:	Draft Resolutions to Council Local Government Finance Settlement 2022-23 Collection Fund, Council Tax Base, NNDR1 and Funding Methodology
Appendix 4:	Other Corporate items in the MTFS
Appendix 5:	Analysis of the transition from Council in March 2021 to a balanced budget
Appendix 6:	Statement of Council Tax requirements and balances
Appendix 7:	Revised MTFS incorporating changes
Appendix 8:	Reserves
Appendix 9:	Budget summaries 2022/23
Appendix 9a:	Standard Subjective Analysis
Appendix 10:	Risk Analysis for the General Fund

SECTION 3: Schools budget 2022/23

Background Papers – the following documents have been relied on in drawing up this report but do not form part of the report

Reports to Cabinet

Budget files in Corporate Services department Centrally held financial information and other papers held by the Children Schools and Families Finance Team.

CO	NTENTS	Page			
Intro	oduction				
Rec	Recovery and modernisation				
National and Regional Policy Context Merton: The council, the organisation, the people and the place					
					Mert
A)	Financial Resources				
	Medium Term Financial Strategy	See Section 2			
	Capital Strategy				
	Treasury Management Policy Statemer	nt			
B)	Other Key Resources				
	Workforce Strategy and Planning				
	Procurement Plan				
	Information Technology Strategy				
C)	Risk Management				
D)	Performance Management Framewo	rk			
E)	Service Planning				
F)	Savings 2022-26	See Savings Information Pack			
G)	Revenue Estimates 2022-23	See Appendix 9 of Section 2			
Glos	ssary of Terms				
ict	of Acronyms				
-131					

INTRODUCTION

Welcome to Merton Council's Business Plan for 2022/26, which brings together financial information in the form of the council's budget and the Medium Term Financial Strategy, along with the service planning of all of the council's operational services over the next four years. Although it is a four year plan, it will be refreshed every year to ensure we are on target and to take account of changing needs and priorities.

As the work of the council encompasses such a wide and diverse range of services, we have tried to include all the necessary information needed to understand what we are doing and why we are doing it. This information should give you a detailed picture of how the council will operate over the next four years. To help understand some of the more complex areas of the council's business a Glossary of Terms has been included.

The Background and Context section sets the scene for the Business Plan, with some of the key facts relating to Merton.

The Medium Term Financial Strategy incorporates details of the money the council has coming in (revenue) and the money and assets it has in place (capital) and how it will spend and invest this money over the four year planning period, through the Capital and Treasury Management Strategies.

Other key resources in place to enable the council to manage the Business Plan include how we:

- manage and develop staff, through the Workforce Strategy;
- obtain goods and services, through the Procurement Plan;
- design and develop information technology, through the IT Strategy;
- identify and manage the risks the council may face in delivering services, through the Risk Management Strategy; and
- manage and monitor performance against objectives, through the Performance Management Framework.

Each major work area in the council completes a service plan, to give a high level overview of its financial position, what it exists to do, what it hopes to achieve.

We appreciate that there is a huge level of detail in the plan, but hope it helps you to understand what the council is trying to achieve and how we intend to succeed. If you have any comments or questions on the content of this plan, then please contact <u>zoe.church@merton.gov.uk</u>

RECOVERY AND MODERNISATION

The pandemic has had a profound impact on the borough. During shielding many people relied on the support of the council and its partners, in particular voluntary and community groups. There has been a significant impact on the Merton economy with business closures, most noticeably on our high streets, resulting in people having to seek jobs elsewhere. The impact of the pandemic has been disproportionate with those living in the more deprived wards seeing a worse impact from Covid and the economic down turn. The negative impact of the pandemic has also been worst amongst certain community groups including older and disabled people, and those from ethnic minority groups.

During the pandemic people have spent more time at home in the borough. This has allowed them to appreciate the borough's assets, most notably its green spaces, but also given them a keener sense of some of the frustrations such as litter and congestion which detract from these assets.

The council was forced to change the way it delivered services as a result of lockdown restrictions. More services were delivered virtually and a significant proportion of our workforce has been working from home. IT has proved pivotal in enabling us to continue working and delivering services but in a different way.

In 2019 the council launched its Recovery and Modernisation Programme. The aims of the programme are two-fold. Firstly, to plan and support recovery as the country emerges from the pandemic. Secondly, to capture and build on some of the new ways of working to develop a modern council fit for the future.

The council has published an ambitious long-term plan for the borough in response to its biggest-ever engagement with residents. Merton 2030 sets the council's key priorities, commitments and service improvements for the next eight years, and includes major commitments to housing, regeneration, keeping the borough clean and improving high streets, among other areas.

The plan is the result of Your Merton, which ran this summer as a borough-wide engagement to get people's views on future priorities and how the pandemic has impacted their ambitions for the coming years. More than 10,000 people engaged with the consultation, and more than 5,000 views were given.

The ambition for Merton in 2030

The council's ambition is to make Merton a place residents are proud to call home a borough that enables everyone to get as far as they want to go, and a place where nobody is left behind.

This means building on the council's past educational and economic successes, and ensuring residents have the skills and job opportunities they need to go places and fulfil their ambitions. It means building on our core strength of local communities and how the council supports them to thrive.

Above all, it means listening to residents – by investing in the things residents want to see developed, such as the borough's high streets, open spaces and community hubs, and by tackling the things residents told us need improvement - including Page 10

street cleanliness, parking and transport. The council's aim is that by 2030, those programmes have delivered a real difference in quality of life in the borough. Set out below is the council's ambition for Merton and what it will look and feel like by 2030.

The borough's biggest assets, its **local communities**, are thriving – communities have a sense of identity and pride in their area, and people feel connected and safe locally. Most of all nobody is left behind, with both community and council support for those in need.

In addition, people are spending more time in the area because the council has helped deliver **better quality spaces** to spend their leisure and family time; the council has encouraged more diversity into our local High Streets; and invested into our highly-rated open spaces.

Local high streets are now bustling, with a mix of independent and high-street traders, as well as cafes, restaurants and community spaces. They feature a visible improvement in **street-scene and cleanliness.** They are now places to spend time to relax, socialize and stay healthy, not just places to go when you need something. And each one is unique, reflecting the needs of its communities.

Investment into improving **access to skills & education** has allowed people to make the most of a stronger local economy, with a focus on supporting schools, apprenticeships, colleges and adult education helping more people into local employment as career opportunities grow.

But the council has also incorporated our residents' biggest local priority – a **cleaner, and greener borough**. The council has improved key open spaces, and the borough's green-flag parks are now the place of choice during the summer for local families. Additionally, the council is delivering on its commitments around climate change and air pollution. This has meant change, but the council has engaged residents in it and people recognise why it is necessary.

Finally, the council has invested to **celebrate our history and the diversity** across each community in the borough. Local references and infrastructure generate pride in what makes Merton – its local communities. To deliver all this, the council is working collaboratively with local communities and partners more than ever before.

Strategic Priorities

To achieve this ambition the council has 5 strategic priorities to shape and guide delivery.

- Maintaining excellent education and skills for all ages and needs;
- Promote a dynamic, connected and inclusive community and economy with safe, vibrant high streets and jobs for our residents;
- Support residents who are most in need and promote the safety and wellbeing of all our communities;
- Ensure a clean and environmentally sustainable borough with inclusive open spaces where people can come together and enjoy a variety of natural life;
- Work to make Merton a fairer, more equal borough and support those on lower income by tackling poverty and fighting for quality affordable housing.

Our Guiding Principles

We have developed 10 guiding principles to inform how we implement the strategic priorities and related delivery objectives. These are the things that matter to this council and also act as enablers for delivery. Our guiding principles are:

- Engage, involve and communicate effectively with our community;
- Actively promote equality, representation and inclusion;
- Aim to keep council tax at or below the south London average;
- Ensuring financial stability and value for money;
- Invest in the efficient and secure use of digital technology and data;
- Work with and learn from national, regional and local partners;
- Consider the environmental and social impact of all that we do;
- Monitor our progress from local to global;
- Put Merton first in all economic and financial decisions;
- Look to the long term.

Planning for Delivery

There will be an overarching delivery framework for each strategic priority with a number of delivery objectives set out over the short, medium and long term. Planning for delivery will need to be ongoing over the coming months. While some of the delivery objectives are fully funded, with an implementation plan already in place, others require work to more clearly define the objectives and develop the related plans, including consideration of any investment required to support delivery.

The delivery of this ambition will clearly not be a short-term action but will require it being worked through the Council's annual business planning process for several years to ensure that our business and resource is directed to the appropriate actions.

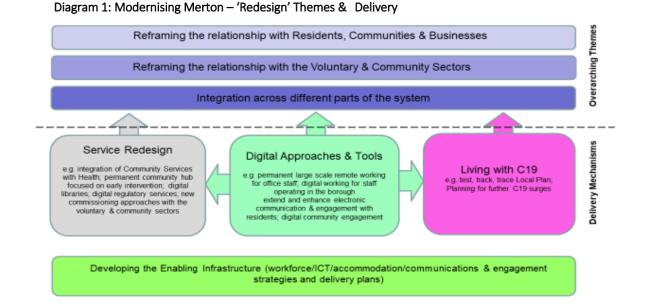
Further resourcing implications will be considered through the process for developing the MTFS as part of the council's delivery planning process. We would also look to leverage external investment to support delivery – for example accessing grants from regional or central government – and work with our partners to make use of all the levers, assets and investment at our disposal at a local level.

The strategic priorities and delivery objectives will be reflected in a new Corporate Performance Framework. Council will receive an annual update on progress on implementing the delivery objectives over the last financial year and proposals for the forthcoming year in May/June. This update would also go to each of the scrutiny panels for review. This timeframe allows Scrutiny the opportunity to both scrutinise performance and to contribute to the future planning process and resourcing around delivery.

Modernising Merton

The Modernising Merton framework person bigh level themes for the Programme

and the delivery mechanisms for turning aspiration into reality (see diagram below).



The Enabling Infrastructure strand of the Programme picks up the recommendations from the internal review and LGA Peer Challenge relating to the operation of the council's internal functions, processes and governance, as well as the cross-cutting strategies and frameworks led by corporate functions that support departmental planning and delivery e.g. workforce planning, accommodation, ICT/digital. It is focused on several high level outcomes including:

- reducing bureaucracy and costs;
- freeing up capacity
- better alignment of ambition, priorities, activity and resources
- speedier decision making, with a sensible balance between risk and efficiency

A framework for the development of digital approaches is encompasses several, inter-linked strategic themes, including:

- a) **Customer Access** Ensure services can be accessed online 24/7 (primary channel) by residents who are able to self-serve, alongside redesigning secondary access channels (face to face and telephone) to integrate with digital approaches e.g. single view of the customer;
- b) **Smarter Working** Equip staff with the digital tools to improve the way they work, whether in offices, remotely, or in the borough;
- c) **Digital Inclusion** Coordinate digital inclusion activity across the borough to tackle the 'digital divide';
- d) **Customer Single View** Manage customer intelligence so that it can be safely and securely shared and analysed to join up service delivery and improve decision making;
- e) **Technology and Automation** Reduce the overall costs of Council services by redesigning service processes to maximise the use of technology.

The high level outcomes will include:

 increased resident satisfaction with council services Page 13

- reduced costs
- increased efficiency across services

These will be defined in more detail through the specific projects within this workstream and the benefits to be delivered through those projects. The council intends to follow a 'proof of capability' model to develop projects across all of these themes, test the approach and then roll out more widely.

NATIONAL AND REGIONAL POLICY CONTEXT

Local government has been affected by reductions in the level of funding it receives from central government for more than a decade. Local Government Association (LGA) analysis highlighted that grants to local government fell by nearly 40% since 2010, and predicted that by 2020 local authorities will have lost 75 pence out of every £1 of core central government funding it had to spend in 2015. During this time, a number of local authorities have had to use reserves to fulfil their statutory duties.

Since then, while funding from central government has not dropped as much as the LGA predicted, between 2010-11 and 2019-20, a reduction in funding of 55% did occur, with funding only starting to recover in the next financial year. Even so, funding for local government from central government was still 52.3% lower in 2020-21 than in 2010-11, according to analysis from the National Audit Office. As a result, the share of funding going to social care has increased since 2014-15, while other areas requiring funding have seen their funding reduced proportionally.

The pressures caused by the COVID-19 pandemic, which has almost reached the end of its second year, have exacerbated this issue considerably. Demand and expectation for support from local government has increased, and the costs of providing that support have increased alongside them. Lockdowns to reduce the spread of the virus have resulted in businesses throughout the UK needing to be supported financially, and requirements for social care workers to be vaccinated before returning to work has led to a massive loss in staff, which has compounded existing staff shortages and lack of funding, particularly in Adult Social Care.

In the Spending Round announced in November 2021 the government set out plans to increase councils' core spending power by 6.9% in cash terms in 2022–23. This is predicated on the assumption that every local authority will raise council tax by the maximum amount permitted without a referendum. This constitutes a real-terms increase in spending power of 4.3%. £882 million of this is part of a one-off Services Grant, targeted at the most deprived local authorities in the country. This means that those councils will be receiving a proportionally larger increase in spending power - £20.18 per capita compared to £7.44 for the most and least deprived quintiles respectively, according to analysis by the Institute for Government.

From 2021-22, there has been a greater reliance from councils on local revenues in funding their activities from council tax and business rates. However, pilots of 100% and 67% business rates retention are set to be continued into 2022-23.

Following the Spending Round, the government has published a consultation document, setting out in greater detail its proposals for how to fund local government in 2022 to 2023.

The proposed approach to the proposed settlement includes:

• Confirmation that the Core Spending Power of local authorities is estimated to rise in cash terms by 6.9% to £53.9 billion in 2022 to 2023, an increase of £3.5 billion, and a real-terms increase of over 4%. Merton is expected to have core spending power of £162.9 million for the period 2022-23, up from £153.2 million in 2021-22.

- An additional £700 million of grant funding for social care, and £162 million to fund Adult Social Care reform. Including the assumed increases in council tax, this amounts to an over £1 billion increase.
- A reduction in the amount local authorities can raise Council Tax by to 2% plus an additional 1% of adult social care tax before a local referendum has to take place;
- £554 million for the New Homes Bonus in 2022 to 2023;
- A Lower Tier Services grant of £111 million for councils to fund homelessness, planning, recycling, refuse collection, and leisure services, with an updated funding floor so no council will have less funding than in the previous financial year;
- Business rates retention pilots of 100% will be continued in Cornwall, Greater Manchester, Liverpool, the West Midlands, and West of England, and of 67% in some London Councils through 2022-23;
- Continued provision of the £85 million Rural Service Delivery Grant;
- An uplift to the Revenue Support Grant to keep it in line with inflation, worth over £70 million.

The Queen's Speech from 11th May 2021 highlighted a number of important commitments from the government. These include a Subsidy Control Bill to set out post-Brexit regulations on support for private companies, new powers for the police to affect the conduct of protests in the Police, Crime, Sentencing, and Courts Bill, and the Environment Bill, which recently became the Environment Act, and sets out new post-Brexit rules for the protection of nature.

The funding increase for the NHS that was announced in the Queen's Speech on the 19 December 2019 has, so far, been carried out as intended. However, pressures on the NHS due to the COVID-19 pandemic have required a number of injections of cash into it in order to make up for increased demand. An extra £6.6 billion has been allocated to it for 2022-23, on top of the yearly funding increase. There has also been a great deal of reform to public health recently, with the replacement of Public Health England by two successor agencies - the Office for Health Improvement and Disparities and the UK Health Security Agency – and the Health and Care Bill currently in Parliament, which seeks to reform the NHS. Integrated Care Systems, which are to be implemented from July 2022, are to replace Clinical Commissioning Groups in the new system. It is currently unclear what the specific implications of these reforms will be. However, there may no longer be a single model for organising regional NHS offices, which could result in unequal efficiency between regions.

£5.4 billion has been allocated for spending on Social Care over the next 3 years (up to 2025), and an additional £1 billion for the same period to reform the social care system. This was laid out partly in the Spending Review of November 2021, and also in the Social Care White Paper released on the 1st December 2021, though the latter has yet to be signed into law.

On housing, a recent announcement has revealed plans to force companies responsible for creating housing with unsafe cladding to pay for its replacement. This is to replace previous efforts to respond to the issues with construction standards that the Grenfell disaster made apparent. There has also been an announcement that, from June 2022, all new housing developments will need to emit 30% less carbon, and other developments 27% less, as part of the government's commitment to reaching net zero emissions by 2050. There are also plans to introduce new Planning and Building Safety Bills to introduce a zoning system into UK planning law, and to change the way high-rise developments are regulated, and construction sites are inspected.

There has also been a Levelling Up White Paper, released on the 2nd February 2022, which purports to spread prosperity to all areas of the country. This appears to entail increased devolution for much of England, and increased funding in areas of the UK outside of London. While there are a number of positive aspects that may affect Merton, such as requirements for privately-rented homes to have a minimum standard of quality, it is possible that much of this funding for other areas is going to be taken from funding for London, and that may affect Merton's ability to tackle issues here.

As of the 1st January 2022, the transitional period of the UK leaving the EU is over, and the UK is now subject to full customs controls from the EU, and vice versa, per the Trade and Cooperation Agreement. This will mean a number of extra hurdles for businesses to overcome, especially those involved in importing and exporting food Page 17 and animal produce.

Regionally, the Mayor of London has released a number of strategies over the past four years that will affect all London boroughs and the way they work with the Greater London Authority (GLA)

Housing Strategy

The London Housing Strategy sets out the Mayor's plans to tackle the capital's housing crisis and his vision to provide all Londoners with a good quality home they can afford. The strategy follows on from consultation on a draft version from 2017 and has been considered by the London Assembly and Secretary of State for Housing, Communities and Local Government. The strategy was formally adopted in August 2018, and is a framework for the Mayor's housing policy including over £4.8bn of affordable housing investment through to 2022.

The aim of this strategy is to address the housing shortage through an intensive use of London's available land, focusing on more genuinely affordable housing and providing help now for people feeling the effects of the housing crisis – from private renters to rough sleepers. This strategy has five key areas:

- building more homes for Londoners
- delivering genuinely affordable homes
- high-quality homes and inclusive neighbourhoods
- a fairer deal for private renters and leaseholders
- tackling homelessness and helping rough sleepers

Merton's housing target in the draft New London Plan has increased significantly from 411 new homes per annum to 1,328 new homes per annum, a level of assumed development much higher than Merton has delivered historically. Achieving these targets, based on the pattern of housing delivery in the borough in previous years will be highly challenging, with the additional impact on demand for council services that these new households will bring.

London Environment Strategy

The state of London's environment affects everyone who lives in and visits the city – it helps Londoners to stay healthy, makes London a good place to work and keeps the city functioning from day to day. It faces a number of challenges; toxic air, noise pollution, threats to green spaces, and the adverse effects of climate change.

Published in 2018, this is the first strategy to bring together approaches to every aspect of London's environment, integrating the following areas:

- air quality
- green infrastructure
- climate change mitigation and energy
- waste
- adapting to climate change
- ambient noise
- low carbon circular economy

An implementation plan has been produced to set out what the Mayor will do between 2018 and 2023 to help achieve the ambitions in the strategy.

Since the publication of the Environment Strategy, there have also been 2 progress reports published, covering what has been achieved since the Strategy was begun. As of the second report (September 2021), a number of initiatives have seen substantial progress, and a "Green New Deal" has been agreed to grow the capital's green economy and assist with recovery from the economic impacts of COVID-19

Culture Strategy for London

Culture for all Londoners aims to provide Londoners with access to culture on their doorsteps. Culture and the creative industries contribute £52bn to London's economy every year and account for one in six jobs in the capital.

The Strategy has four priorities:

- Love London more people experiencing and creating culture on their doorstep
- Culture and Good Growth supporting, saving and sustaining cultural places
- Creative Londoners investing in a diverse creative workforce for the future
- World City a global creative powerhouse today and in the future.

A "One Year On" report on the progress of the culture strategy was also released in March 2020, detailing changes to London's situation since the strategy was written, and the progress towards the strategy's goals.

Economic Development Strategy

In his Economic Development Strategy, the Mayor sets out his plans to create a fairer, more inclusive economy that works for all Londoners and businesses.

The strategy has three main goals:

- **opening up opportunities** everyone should be able to benefit from all our city offers
- **growth** ensuring our economy will continue to thrive and is open to business
- **innovation** to make London a world leader in innovation, technology and a hub of new ideas and creativity

Health Inequalities Strategy

This strategy tackles the determinants of health which lead to these differences - or health inequalities - by focusing on five key areas:

Healthy Children – helping every London child to have a healthy start in life by supporting parents and carers, early years settings and schools

Healthy Minds – supporting Londoners to feel comfortable talking about mental health, reducing stigma and encouraging people across the city to work together to reduce suicide

Healthy Places – working towards London having healthier streets and the best air quality of any major global city, ensuring all Londoners can access to good-quality green space, tackling income inequality and poverty, creating healthy workplaces, improving housing availability, quality and affordability, and addressing homelessness and rough sleeping

Healthy Communities – making sure all Londoners have the opportunity to participate in community life, empowering people to improve their own and their communities health and wellbeing

Healthy Living – helping Londoners

access to healthy food, and reducing the use of or harms caused by tobacco, illicit drugs, alcohol and gambling.

An implementation strategy for the period 2021-2024 has since been released, detailing how the Mayor intends to meet the goals of the HIS over this period. A report entitled "Beyond the Data: One Year On" has also been produced, detailing the ways London has responded to the Beyond the Data report from 2020 that assessed health inequalities due to COVID-19.

The London Food Strategy

The Mayor has made food a key part of his social fairness and economic equality agenda. In the London Food Strategy, the Mayor has put food at the heart of London's approach to tackling a number of issues including child obesity, food insecurity and climate change.

The strategy's six chapters reflect this approach:

- **Good Food at Home, and Reducing Food Insecurity** Helping to ensure all Londoners can eat well at home and tackling rising levels of food insecurity.
- **Good Food Economy, Shopping and Eating Out** Supporting good food businesses to improve London's food environment and make healthy, affordable options more widely available to Londoners.
- Good Food in Community Settings and Public Institutions Working with public sector partners to improve their food procurement for the communities they serve.
- **Good Food for Pregnancy and Childhood** Using good food to help give Londoners the best possible start to life.
- Good Food Growing, Community Gardening and Urban Farming -Promoting the multiple benefits of food growing for individuals and communities.
- **Good Food for the Environment** Reducing the environmental impact of our food system by making it more efficient, more sustainable and less wasteful.

Since the strategy's announcement, an implementation plan for the 2018-2023 period has been released, and as part of the strategy, the Mayor announced the banning of all junk food advertisements from the Transport for London network as of the 25th February 2019.

Mayor's Transport Strategy

The Mayor's Transport Strategy was published in 2018 that sets out the Mayor's policies and proposals to reshape transport in London over the next 25 years. The focus of the strategy will be on:

- Healthy Streets designed to tackle the physical inactivity crisis
- Reduced traffic on London's streets
- Better air quality and work aimed at making London a zero-carbon city
- A reliable public transport system that can cope with more passengers
- An accessible, affordable and safe transport network
- Investment in transport to support the creation of new homes and jobs

Skills for Londoners Strategy 2018

Skills for Londoners is the first post-16 skills and adult education strategy produced by a London Mayor. It sets out the contextual skills challenges London faces, along with the priorities and actions required to ensure London has a thriving economy. There are three key priorities at the heart of the Strategy:

 empower all Londoners to access the education and skills to participate in society and progress in education and work
 Page 22

- meet the needs of London's economy and employers now and in the future
- deliver a strategic city-wide technical skills and adult education offer

Alongside the strategy was published the Skills for Londoners Framework, which outlines the ways the strategy is intended to be implemented. The Framework is consulted on every year through engagement with the public, to make sure the Framework meets their expectations and needs. This is especially important now, as the Adult Education Budget for London was delegated to the Mayor as of 1st August 2019, meaning that the Mayor of London is now responsible not only for forming strategy on adult education, but also in allocating the funding for it.

THE COUNCIL

The Council currently comprises of 60 elected councillors representing 20 wards, though as of May 2022, the number of councillors will decrease to 57 due to changes mandated by the Local Government Boundary Commission. The current political composition of the Council as of January 2022 is:

- Labour: 33 councillors
- Conservative: 17 councillors
- Liberal Democrats: Six councillors
- Merton Park Ward Independent Residents: Three councillors
- One vacant seat

The full Council usually meets five times a year, and is responsible for setting the overall direction of the council, including agreeing the rate of council tax. A Cabinet of nine councillors from the administration makes the majority of decisions throughout the year, with Overview and Scrutiny committees in place to hold the Cabinet's decision making to account. Regulatory committees are appointed by Council and carry out planning and licensing functions.

THE ORGANISATION

As of 31 December 2021, the council, excluding schools, had 1,560 FTE (head count 1,750) employees. Children, Schools and Families had 440 FTE employees, Corporate Services had 432 FTE, Community and Housing had 372 FTE, and Environment and Regeneration 314 FTE.

Overall, 68.3% of the council's workforce is female, which is above the London average of 62.1% as at 31 March 2021. 37.0% are from an ethnic minority background compared to a London average of 34.7%. 5.5% of the workforce is recorded as having a disability, which equals the London average of 5.5%. The majority of employees (47.1%) are aged between 50 and 64, with 22.1% aged between 25 and 39 and 21.4% aged between 40 and 49. 5.7% of employees are over 64, and a further 3.7% are below age 25.

MERTON: THE PEOPLE AND THE PLACE

Merton is an outer London borough situated to the south west of central London, neighbouring the boroughs of Croydon, Kingston, Lambeth, Sutton and Wandsworth. Comprising of 20 wards, the borough of Merton covers an area of approximately 14.7 square miles and has a projected population at 2020 of 211,787 residents living in 85,940 properties.

Population

The biggest proportion of the population (9.2%) is aged between 35-39. The proportion of the population that is working-age (16-64) is 66.2%, while 12.6% of the population is aged 65 or over, a little over the London average of 12.2%. Population density is higher in the wards of the east of the borough compared to the wards in the west.

Merton's population is projected to increase to 217,554 by 2025 and 224,502 by 2030. The age profile is also predicted to shift with a notable growth in the proportion of the population that are under the age of 16 and those over 50 years old. The number of households as of 2021 is projected at 79,099, and is expected to rise by several hundred households a year going forward, with much of the increase expected to be in single person households.

Merton has a rich mix of ethnicity, culture, and languages. GLA data as of 2020 puts Merton's Black, Asian and Minority Ethnic (BAME) population as 78,390, meaning BAME groups make up just under 36.9% of the population. Merton is one of the most religiously diverse boroughs in London, and Morden is home to the largest mosque in Western Europe.

Business and transport

Served by 13,305 active businesses, the borough's main commercial centres are Mitcham, Morden and Wimbledon, of which Wimbledon is the largest. Other smaller centres include Raynes Park, Colliers Wood, South Wimbledon, Wimbledon Park and Pollards Hill, each with well-developed characters of their own. The borough is predominantly suburban in character, with high levels of commuter flows in and out of central London.

Merton has good connections with the London transport network, with 15 mainline stations and 28 bus routes. Wimbledon is a central transport hub in the South London area and 18 minutes from Waterloo by train, while the suburban station at Mitcham Eastfields puts the east of the borough 25 minutes from Victoria. As well as the regular suburban rail services that run into central London, both the District and Northern underground lines run through the borough. The Tramlink provides connections between Wimbledon and Croydon via Mitcham and Morden, while over ground stations and bus routes provide easy access to neighbouring boroughs.

Green spaces

Merton has more than 100 parks and green spaces, including Wimbledon and Mitcham commons, with 99.6% of the borough within less than 400m distance from a publicly accessible open space. 18% of the borough is open space, compared to a London average of 10%.

Deprivation

Merton ranks as 'very low' in terms of overall social deprivation compared to other London boroughs and nationally in the UK. It is the fifth least deprived of the 33 London boroughs and ranks 214 out of 326 authorities (where 1 is the most deprived) in England. 89 of the 124 lower super output areas (LSOAs) that make up the borough fall above the 50% least deprived in the country. There were 85 in this category in 2015. This overall lack of deprived wards in the east of the borough that are some of the top 15% most income-deprived in the country, and the more affluent wards in the west that are amongst the top 5% most affluent. The LSOAs where deprivation is highest are located in Figge's Marsh and Pollards Hill, and where deprivation is higher than the London average.

Health

The health of people in Merton is generally better than the London and England average. Life Expectancy at birth in Merton is 80.3 years for males and 84.1 years for females, both at about the London average, and rates of death considered preventable are low. However, within the borough there are significant inequalities in health outcomes, aligned with deprivation. In East Merton life expectancy in men is 78.9 years compared to 81.9 years in West Merton. Women's life expectancy is 83.3 years in the East compared to 85.1 years in West Merton. Linked to deprivation, those in the east of the borough have a much higher chance of serious illness and early deaths from illnesses such as cancer and heart disease.

In the 2011 Census 52% of residents reported their health as 'very good' whilst 3.9% reported themselves as being in either 'very bad' or 'bad' health. 5.6% of people said that their daily activities were limited a lot by a health problem, below the London average of 6.7%. According to data from Public Health England from 2019/20, 53.2% of the adult population of the borough are classified as overweight or obese. This is below the London average, and well below the average for England. 65.6% of adults are defined as being physically active.

Employment

Merton residents who are in active full-time employment are distributed all over the borough, however, unemployed residents are concentrated towards the east of Merton, and self-employed residents are concentrated toward the west. The employment rate for 16-64 year olds is 76.1%, somewhat above the London average of 74.1%. Unemployment in the borough is 5.6%, below the London average of 6.6%, but a little above the national average of 5.2%. Unemployment also rises significantly in some of the eastern wards. The median annual pay for residents in Merton in full time employment as of 2021 is £34,127, while for those overall it is £29,696. Both of these figures are below the London average, and are down from 2019.

As of November 2021, the Claimant Count – numbers claiming Universal Credit and Job Seekers Allowance – is 5%, just below the London average of 6%. The latest figure for the Proportion of 16-18 year olds who are Not in Employment, Education or Training (NEET) is 3.1% for males and 2% for females, both of which are below the London average. 13.6% of children in the borough are living in low income families (2016).

Education

The borough currently has just under 29,000 pupils across its local authority maintained primary, secondary and special schools and pupil referral units. 52 out of the 55 schools (including maintained, academies and special schools) in the borough that have been rated as Ofsted are judged as being 'Good' or 'Outstanding' as at December 2021. In 2018 68.2% of students in Merton achieved 9-4 pass (incl. English and Maths), above the London average of 67.7%. 46.6% of primary school pupils and 34.8% of secondary school pupils in Merton have a first language known or believed to be other than English, while the percentage of children known to be eligible for and claiming free school meals is 13.9% at primary school and 15.1% at secondary school.

Housing

59.3% of households in the borough are owner occupied, either owned outright or with a mortgage. 23.5% are privately rented through a private landlord or letting agency, and 1.3% from other sources. 14.1% of households are social rented, with 3.7% of the total rented from the council and 10.4% from other sources. Finally, 0.9% are in shared-ownership dwellings, and 1% live rent-free. The median average house price in Merton in 2019 is £540,000, the fourteenth highest in London. The ratio of house prices to earnings in Merton is 11.53, which is the 28th highest in London and below the London average of 13.67.

Crime

Merton's total crime rate during the most recent 12 month period (up to November 2021) is 61.9 per 1000 people. This is the sixth lowest in London during this time, however there are variations, with higher rates of crime in the East (71) compared to the West (55). Merton has a lower overall crime rate (5.1 total notifiable offences per 1,000 population) compared to Londor P(a) Q(b) Q(c) mber 2021).

For further information on Merton as a borough, and the Merton population, please see https://data.merton.gov.uk/

MERTON PARTNERSHIP

Merton Partnership brings together a range of key partners from the public, private and community and voluntary sectors in Merton, including the council, Clinical Commissioning Group, and Police. The Merton Partnership will play a key role in steering and supporting the delivery of Merton 2030 over the coming year, and has been closely involved in its development. The latest Community Plan 2020-26 sets out the key priorities that Merton Partnership members want to work on together, with a key focus on increasing social capital as a driver to improve social wellbeing across the borough. This partnership plan will be aligned with and support the delivery of the new Merton 2030 strategic framework across its five overarching priorities.

The Partnership is chaired by the Leader of the Council. It has an Executive Board, also chaired by the Leader of the Council whose role is to set the strategic direction of the Partnership and manage the delivery of the priorities and targets set out in the Community Plan, aligning with Merton 2030 as the new strategic ambition for the borough.

Within the Partnership there are four thematic subgroups that co-ordinate the activities of their members to ensure that the strategy agreed by the Executive Board is carried out through the relevant Boards and Trusts. These four thematic subgroups mirror the themes of the Community Plan.

Children's Trust

Merton's Children's Trust arrangements began in 2005 in order to bring together all partners involved in providing services to children and families in Merton. The Board encompasses a wide range of different groups and partnerships, overseeing their performance and activities. The Children's Trust is designed to deliver the outcomes set out in Merton's Children & Young People Plan 2019-23 which includes improving outcomes for those subject to the effects of disadvantage, safeguarding children and young people and closing the gap in educational outcomes and opportunity.

Health and Wellbeing Board

Merton Health and Wellbeing Board's full statutory responsibilities have been in place since April 2013, bringing together the Council, Clinical Commissioning Group, HealthWatch and the voluntary and community sector. Health and Wellbeing Boards deliver strategic local leadership to improve health outcomes. The work of the Board is also central in helping to informing the commissioning of health and social care services in Merton. It has a core role in encouraging services across the NHS, social care, public health and other local partners to join-up and work together to reduce health inequalities and support independent living. Currently its priorities are set out in the Health and Wellbeing Strategy, the latest version of which runs from 2019-2024 and which has four overarching themes: Start Well; Live Well; Age Well; in a Healthy Place.

Safer and Stronger Communities

The Safer and Stronger Partnership incorporates the statutory Community Safety Partnership and is responsible for setting and overseeing the strategic direction for community safety and the community cohesion agenda in the borough. The Community Safety Partnership has a statutory duty to undertake an annual strategic assessment to inform and shape the boroughs approach to addressing crime and disorder issues. Key themes for the Community Safety Partnership include reducing crime and the fear of crime, reducing alcohol related violence in a sustainable manner whilst supporting those who are affected by alcohol dependency. The Community Safety Partnership also works to address anti-social behaviour and its effects on communities as well as individuals. The Partnership will work with our communities to empower local people to have a greater choice and influence over local decisionmaking, increase community cohesion and integration.

Sustainable Communities and Transport

The Sustainable Communities and Transport partnership was established to create a more sustainable borough, one which is less reliant on fossil fuel and which reduces its negative impact on the environment and climate change. The Partnership aims to balance the different social, economic and environmental components of the community to meet the needs of existing and future generations. The Partnership promotes investment into the borough in order to create new jobs, improve the skills and capacity of residents and to improve the condition and supply of housing including affordable housing. The Partnership also works to promote the development of sustainable transport including cycling and walking, as well as public transport in and around Merton.

Corporate Capacity

In addition to the four thematic partnerships, Merton Council has added the theme of Corporate Capacity which looks at ensuring that the council has sound financial management and high standards of governance, effectively recruits, develops and manages staff and that it is continually reviewing its processes to improve them and provide value for money. The theme ensures that customer access, customer services and customer care as well as equalities, diversity and community cohesion underpin the work of the council, as reflected in the principles set out in the Merton 2030 strategic framework.

Corporate Strategies

The council has a number of corporate and service-specific strategies and plans that support the work of the council, the Merton Partnership and the four Thematic Partnerships. These strategies and plans reflect central Government policy changes, sub-regional policies (e.g. set by the Mayor of London), new legislative requirements and short-term changes to local priorities and will support the development and delivery of Merton 2030 in future. Ten of the key strategies are part of the Council's Constitutional Policy Framework. The following list is not exhaustive but shows the diversity of strategies and plans currently in place:

Merton's Capital Strategy 2022-26



December 2021 – 2nd Draft

Delivering Your Merton

Our ambition for the future of Merton (Your Merton) should build on the strengths of the borough and what makes Merton unique, while not shying away from the big challenges ahead. Merton has a huge amount to offer but not everyone has been able to benefit from this to the same degree, and we have not shouted loud enough about what makes Merton and its communities great.

Our parks, rivers and open spaces form part of the unique identity and character of Merton. People have told us how much they value the wealth of green spaces in Merton and that they want to see these green spaces being maximised to their fullest extent. The Council and its partners should think creatively and ambitiously about how to harness their value as community assets, while protecting them and supporting biodiversity.

People have also told us how important community is to them and want to see a vision for the future which brings people together. They value the diversity in our communities, want to hold onto the community spirit from the pandemic and see more places in their local area where people can come together. Merton has a wealth of assets in its community infrastructure, especially our voluntary and community groups – our ambition must reinforce and build on these.

The strength of Merton's partnerships on a local level is an asset for the borough and should drive delivery of the ambition. Investment in our local partnerships and community infrastructure has proven to be invaluable over the last year when mobilising the emergency response to the pandemic. This will continue to be crucial in recovery and how we work with our community to deliver the best outcomes for the borough and its residents.

Looking back over the last decade, there is much that Merton can be proud of in what the council and its partners have delivered for its residents and communities. The recent experience of the pandemic has imposed huge strains on the boroughs' residents, but it has also reinforced the value and importance of the council's role in leading the response to this unique event. We have shown the strength and effectiveness of our local partnerships and what we can achieve when we work side by side with our communities and partners. This partnership working and collaboration should be carried forward into developing and delivering Your Merton 2030.



Councillor Mark Allison, Leader, Merton Council

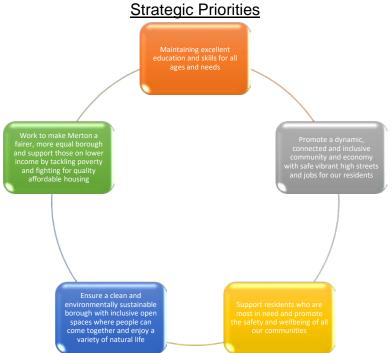
Strategic Planning Strategy Framework

The Capital Strategy is an integral part of the Council's Strategic and Financial Planning Framework:



As part of the Prudential Code for Capital Finance in Local Authorities 2017 local authorities are required to produce a capital strategy. This document should embody the capital investment requirements of the strategic leadership of the Authority including key strategies and plans developed by the organisation such as the Local Plan, Pupil Place Planning, the Asset Management Strategy and any Transport Strategies.

Since September 2020 Merton has been undertaking the largest borough-wide engagement programme it has ever undertaken and is now taking forward five strategic priorities to deliver our ambition:



Underneath these five priorities will sit a set of strategic objectives which we would work with our partners to develop and deliver on.

The impact of the pandemic continues to be felt by all our communities, businesses and the local economy. As a Council we continue to respond to these challenges making sure we position ourselves to recover as quickly as possible from its effects. Strong financial management is at the heart of the Capital Strategy enabling it to play a key role in the Council's response.

Business Plan 2022-2026

The Business Plan is specific to Merton Council and sets out the council's vision and ambitions for improvement over the next four years and how this will be achieved. Business Planning and financial planning frameworks are closely aligned and integrated.

The Medium Term Financial Strategy (MTFS) is a 4 year plan which sets out our commitment to provide services that meet the needs of people locally, and represents good value for money. It links our council vision and priorities with forecasted resources and budgets. This shows how our finances will be structured and managed to ensure they support our priorities, and those of our partners. It incorporates the medium term impact on rate payers of activity within both the Capital Strategy and the Treasury Management Strategy.

The capital strategy provides a high level overview of how capital expenditure, capital financing and treasury management activity contributes to the provision of services, along with an overview of how associated risk is managed and what the implications might be for future financial sustainability.

Treasury Management Strategy summarises the management of the council's cash flows, its banking, money market and capital market transactions and the effective control of the risks associated with those activities and the pursuit of optimum performance consistent with those risks.

Other key resources in place to enable the council to manage the Business Plan include how we:



Key Non-Financial Information in the Business Plan

Service Plans

In developing the Capital Strategy, clear linkages have also been identified with not only the Business Plan but departmental service and commissioning plans beneath this. It reflects the capital investment implications of the approved objectives of those plans, which themselves reflect the council's proposals set out in service based strategies such as the Primary Places Strategy, Local Implementation Plan (Transport), and Asset Management Plans. Priorities for the Corporate Services department are based around how the council manages its resources effectively and how it carries out its wider community leadership role.

Capital Strategy

The Council recognises the vital contribution its Capital Strategy plays in the economic growth of the borough. The significant and strategically planned investment shows that Merton is an ambitious borough looking to invest in improvements of placemaking to create an economic resilience which allows both local business and communities to thrive. It also welcomes the opportunity to work with the private sector to deliver its priorities and for the private sector to see Merton as a place it wants to invest in. The Council recognises that it needs to leverage private investment to create a resilient local economy and deliver the best outcomes for residents and businesses.

The importance of having a meaningful and comprehensive Capital Strategy is recognized by the Chartered Institute of Public Finance and Accountancy's (CIPFA) in both its Prudential Code and Capital Strategy Guidance which requires every local authority have a Capital Strategy allowing them to ensure capital investment is directed to programmes and projects which maximise the delivery of organisational objectives, support sound borrowing and effective financial management.





Evidence of Need

Merton is an outer London borough with a current population in 2021 of 204,676, projected to increase to 210,416 in 2026 and 221,303 in 2036 (BPO projections dated March 2021). The Borough Preferred Option (BPO) population projections are calculated using the Merton housing trajectory, as published in the Authority Monitoring Report (AMR) each year. This is considered to be the best estimate of assumed growth in Merton and is used for the Local Plan.

Over the next 15 years it is projected that the number of residents aged over 65 across Merton is projected to increase by a minimum of 43%. The population aged 85 and over is projected to increase by an even greater proportion, 52% (BPO March 2021). Local research supports the increasing need identified in the London Plan for housing designed for older people, including sheltered and extra-care.

The Covid-19 pandemic has had a profound impact on Merton, its residents, local businesses and communities. Community organisations, faith groups, local businesses and thousands of volunteers of all ages and backgrounds have worked in partnership with the council to help those in need across the borough.

Using this insight gained from our extensive listening exercises alongside other recent engagement activities and data and intelligence about the borough - we have developed an ambition for the borough rooted in the views and aspirations of residents. Alongside this ambition, we have developed a strategic framework for delivery which includes 5 priorities, 10 principles and a range of delivery objectives for each of the priorities which is intended to shape and guide the future delivery of the council, how it invests its resources and its approach to working with partners.

To deliver the ambition that residents have set out will require all of us – the council, residents, businesses, voluntary and community sector and public sector bodies – to work collaboratively and cooperatively together. Communication and planning for delivery will need to be ongoing over the coming months. While some of the delivery objectives are fully funded, with an implementation plan already in place, others require work to more clearly define the objectives and develop the related plans, including consideration of any investment required to support delivery. Officers therefore intend to bring back to Cabinet an updated list of delivery objectives in June 2022, which is likely to have an impact on the Capital Programme detailed in the Annexes.

Priority 1 Maintaining excellent education and skills for all ages and needs.

Looking at the earlier stages of life there is projected to be little change in the number of people aged under 15, compared with increases or decreases shown for other age groups. Focussing on the student aged population of 18-23 years, there is projected to be a rise of around 3,300 or 33% between 2021 and 2036 (BPO March 2021).

The council is responsible for school places in the borough and has a statutory duty to ensure that sufficient school places are available for every child. Children Schools and Families (CSF) provide annual reports and updates with regard to supply and demand of school places in Merton. These are the council's official school roll forecasts submitted to the Department for Education (DfE) and are based on the GLA Model 2 medium scenario (middle development scenario and middle migration scenario) which incorporates the borough housing development growth.

From 2022/23 £2.5 million per annum is provided for community and voluntary controlled schools (subject to grant funding) this will be limited to urgent health and safety related needs, with the council expecting schools to fund all works below £20,000. Work for the next few years will be prioritised using a conditions survey undertaken in late 2017.

While Merton schools perform well, there are differences across the borough which existed prior to the pandemic and emerging evidence suggests that attainment of disadvantaged pupils will be further compounded by the pandemic impacts.

- 68% of children in the west of the borough meet school readiness expectations compared to 55% of children in the east of the borough below the London average.
- 12.6% of Merton school pupils received Special Educational Needs (SEN) support with 4.8% (1,583) having an Education Health and Care (EHC) plan – above the London average. The highest rates of children and young people on SEN support and EHC plans are in the East of the borough.
- Before the pandemic, Merton had a lower proportion of Asian and Black pupils who achieved grade 5 or above in English and Maths GCSE compared to London average. Differences in attainment across wards can also be seen in GCSE results and poorer outcomes are seen for children eligible for Free School Meals or Pupil Premium grant. Emerging evidence suggested that attainment of disadvantaged pupils will be further compounded by the pandemic

The information below has been taken from the September 2021 School Places Planning Strategy.

Primary Education

A baseline review carried out in summer 2021 identified that Merton has a total of 44 state funded primary schools.

After an unprecedented 35% increase in primary school pupil numbers in the 11 years to 2017/18 (a rise of 4,367 from 12,683 to 17,050), 2017/18 was the peak. Merton is now experiencing a significant fall, with a drop of 1,184 (7%) to 2020/21. This fall was not forecast at a London or national level prior to 2016 and seems to have been highly influenced by changing migration patterns as a result of the Brexit referendum and then Brexit itself. Reception year numbers decreased in 2020/21 for the fifth consecutive year and projections indicate further falls in future years.

The actual and forecast numbers for reception year and total for primary schools between 2006/07 and 2025/26 determines that there are no primary school projects identified for the first 5 years of the new Local Plan period. This will be reviewed on an annual basis, but it is expected that the downward trend will continue for a number of years.

Secondary Education

A baseline review carried out in September 2021 identified that Merton has a total of 9 state funded secondary schools.

The substantial increase of primary school pupils in the 11 years to 2017/18 then moved into the secondary schools, with the most substantial rise in demand for year 7 places coinciding with the opening of Harris Academy Wimbledon in September 2018. Since that time the numbers have declined and the continued downward trend of primary school pupils will carry into the secondary schools over the next few years. The level of demand will continue to be dependent on pupil retention, as there is extensive cross borough border moment.

Based on forecast pupil numbers there are no plans to implement any further mainstream secondary school expansions for the first five years of the Local Plan period and the council is not supportive of new schools in neighbouring boroughs close to the borough boundaries. The current strategy is to continue to work with the secondary schools to monitor numbers annually, to agree options for reductions in admissions numbers in the coming years.

Special Education Needs

The council caters for pupils with Special Educational needs and disabilities (SEND) through mainstream schools, specialist provision within mainstream schools (referred to as additional resourced provision), special schools, and the use of independent provision.

The growth in demand for SEND placements has received national attention, and recent growth has been significant in Merton. The number of children with Education, Health and Care Plan (EHCP) in Merton more than doubled in the last 5 years, from 1,075 in January 2016 to 2,252 in January 2020.

The council has been active in implementing special school expansions in recent years, including the following sites:



Despite recent school expansions, SEND places are currently full. The council is therefore reliant on independent schools, which is continuing to increase the overall costs. To respond to this forecast continued growth, the council has planned to provide an additional 80 SEND school places at Whatley Avenue, from September 2022. Additionally, there is a need to address the current over reliance on the independent sector.

Reports provided by CSF in September 2021 indicate that the number of increased places has not kept up with the increase in EHCPs. The CSF team was working with the Department for Education (DfE) over the autumn as part of the 'Safety Valve Intervention Programme' with a view to submit a proposal to DfE for future plans if successful. The actual and projected fall in demand for primary school places, and the projected fall in demand for secondary school places offers the opportunity to deliver additional specialist spaces for a lower capital cost and make the best use of buildings.

Due to the high deficit in its Dedicated Schools Grant High Needs Block, Merton Council was invited to join the DfE's 'Safety Valve' programme which required the Council to set out a series of re-balancing actions that would enable the DfE to provide financial support for the revenue deficit. Following negotiations that ended on the 9th December 2021, DfE officials supported Merton request to join the safety valve programme. As of the 28 January 2022 confirmation of this agreement and level of financial support have not been received.

One of the key rebalancing Actions (Number 4) is to "Expand our community specialist provision by 314 places to be completed by September 2027." These expansion proposals are summarised in the Table below:

Expansion	No of Places	Cost Indication
Whatley Avenue additional capacity*	30	Provision in the Capital Programme
Further New School**	140	Preliminary estimate of £10.3 Build Cost Plus £10m Land
3 Secondary ARPs	72	Preliminary estimated cost if through adaptations is £900k each requiring between £5 to 6 million
3 Primary ARPs	72	to develop
Total	314	

* This is in addition to the 80 places capacity of the new provision being developed for September 2022; it is envisaged the building would eventually be able to provide for an additional 30 pupils e.g. opening a 6th form provision

** It is envisaged that this will be developed as a free school/academy and as such the bulk of the identified development costs will eventually fall on Central Government

Officers are currently seeking to maximise government grant support for other expansions through:

Firstly, it is anticipated that the council will receive its formulaic High Needs Provision Capital Allocation (HNPCA) in 2022/23 as received in the current and previous years that is now part of bigger central government pot (£2.6bn over 3 years), expected to be confirmed by Easter 2022.

Secondly, as part of its participation in the 'Safety Valve' programme Merton Council has been specifically invited by the DfE to apply by 18 March 2022 for capital funding to address deficit reduction proposals put forward in the 'Safety Valve' programme. Capital proposals are contingent on the successful conclusion of the revenue agreements. The DfE cannot say what quantum of funding Merton Council may receive if approved but for an indication they have stated that in the first round of 'Safety Valve' (earlier in the 2021/22 financial year) five local authorities shared a total of £20m. Merton is therefore working up costed proposal to submit a bid by the 18 March deadline. Based on very early estimates it is expected that at least £15 to £26 million of additional capital is required for SEND expansions over the next 5 years.

Tertiary and Adult Education

The council has no statutory obligation to provide tertiary education, however there are a small number of tertiary education facilities in the borough, providing higher level learning through adult education courses, apprenticeships and workforce training. These facilities include South Thames College (Merton Campus) and Wimbledon College of Arts; and Merton Adult Education.

These facilities have a regional and even a national catchment and can therefore impact on the local areas, for example, the numbers of students seeking local private accommodation in the borough, local transport patterns, and the types of local retail provided. Whilst there is no need for special provision to be made for such facilities, they form an important component of the borough's overall educational offer and in themselves can be significant contributors to the educational infrastructure of the borough. The council is supportive of apprenticeships for local people in Merton, collaborating with other neighbouring boroughs through the South London Partnership to support local employment. There are no known tertiary education projects to be delivered in the first 5 years of the Local Plan.

Early Years and Childcare

Children under the age of 5 may require early years childcare. The council has a statutory duty under Section 6 of the Childcare Act 2006 to work in partnership with childcare providers to influence childcare provision, as far as is practicable, to ensure that there is sufficient childcare.

The Merton BPO 2021 indicates there are 13,718 children under the age of five living in Merton, representing 6.7% of the total population. This total is projected to decline over the next 5 years to 12,653 in 2026, before then increasing slightly over the 10-year period to 13,250 in 2036 (5.9% of the total population).

The Merton Childcare Sufficiency Assessment (CSA) (2020) published in January 2021 provides an assessment of the sufficiency of Merton's childcare market place and how the council proposes to manage any shortfalls in a specific type or need in the borough. The CSA report identifies that the quality of childcare provision in Merton is consistently high.

The CSA recorded 377 childcare providers in the Borough, offering approximately 7,721 early years childcare places through childminders, nursery classes in primary schools and one special school and private and voluntary nurseries and preschools. The CSA reports that the childcare market in Merton remains stable, although it does identify that the impact of Covid-19 may have an effect on the market throughout 2021 and into early 2022. It identifies that demand for childcare is likely to be reduced over the next 5 years, given that the 0-5 years and 5-11 years population groups both continue to fall.

The report identified further investigation was required in the next year to increase the number of places for funded 2 year olds in Figge's Marsh, Ravensbury and St Helier wards. This was due to these areas having lower supply and take up. A recently opened site in Ravensbury at the end of 2020 will assist this need. As two of these wards share a border with Sutton, it is acknowledged that families may be utilising childcare facilities in the neighbouring borough.

Wimbledon Park was also identified as an area of concern, with less than a quarter of eligible families taking up places and a lack of provision may be dissuading families as they have to look elsewhere for places.

It is difficult to provide a complete assessment of all early childcare needs, given that population data does not take into account the movement of children into neighbouring boroughs. The CSA is carried out annually, and will continue to be monitored. Major developments that come forward in the borough will need to liaise with the council to consider childcare needs early on in the planning process.

Priority 2 Promote a dynamic, connected and inclusive community and economy with safe, vibrant high streets and jobs for our residents.

Vibrant High Streets, Jobs and Transport

The new Local Plan also supports the delivery of new jobs. The development of key sites across Merton, particularly in the town centres and along the high streets will include the provision of commercial space, to ensure businesses continue to thrive in the borough.

Economic and social recovery from the effects of the Covid-19 pandemic will be a priority for the UK, for London and for Merton for the short to medium term. There are already a variety of predictions as to how Covid-19 is likely to change the supply and demand for businesses and jobs. It is not yet known which of these will become a longer term reality and which might fall away as we start to recover from the impacts of the pandemic. This Local Plan continues to plan for space for businesses, jobs, apprenticeships and training in order to boost wages and local employment opportunities within the borough.

The LIP sets out Merton Council's transport strategy and has been developed to align with and contribute towards the delivery of objectives set out in the Mayor's Transport Strategy. These include:

- Healthy streets and healthy people;
- A good public transport experience; and
- New homes and jobs.

LIP3 sets out a three year delivery programme for the period 2019/20 to 2020/22 and also outlines an indicative programme through to 2041. The programme is set against a background of predicted employment, population and freight growth and the demands it places on an increasingly congested transport system and the need to lessen and minimise the impacts on the environment and air quality.

The plan acknowledges a changing society and expanding health challenges, notably growing obesity in children and health inequalities in Merton, especially in the eastern parts of the borough. It seeks to reduce these inequalities by encouraging healthier lifestyles through increased physical activity, especially for short trips, and supporting better access to community facilities and essential services.

As an outer London borough, with lower levels of public transport accessibility in some areas, Merton has a challenging target that 73 per cent of all trips should be made on foot, by cycle or using public transport by 2041, compared to around 61% today.

To meet the ambitious targets set out in the Mayor's Transport Strategy and the LIP, the council and its partners will need to build on the progress over recent years and deliver transport projects that enable a greater shift to sustainable travel choices over the Local Plan period.

The Merton LIP is focused on tangible pedestrian and cycle improvements, in line with TfL's Health Streets approach and the Mayor's aim that "Londoner's do at least the 20 minutes of active travel they need to stay healthy each day."

A number of transport and public realm schemes have been identified for delivery in the first five years of the Local Plan period. These include:

- Improvements to cycling and pedestrian route networks throughout the borough;
- Introduction of Dockless cycle schemes and e-bikes;
- Wider coverage of car clubs;
- Increasing the number and mix of on-street electric vehicle charge points;
- Improvements to the London Tram Network;
- Improvements to bus infrastructure and access across the borough; and
- Improvements to the public realm quality and accessibility in Wimbledon town centre.

The funding and delivery of transport and public realm improvements will come from a number of sources, primarily from TfL and planning contributions.

Restrictions over the course of 2020 and 2021 have had a significant impact on the local business sector with continued disruption, financial uncertainty and loss of income. Merton BIDs and the Merton Chamber of Commerce has reported the huge pressure and stress being experienced by local business owners. As government schemes for financial support for businesses come to an end, the full scale of the pandemic impact and compounding challenges from Brexit is likely to become more apparent.

- Over £55million in financial support has been provided to businesses who were supported through £44.5m business rates relief and over £11 million in grants delivered by through the local authority, alongside business support activities.
- Street inspections carried out over the summer showed that the shop vacancy rate doubled in all the town centres as a result of the pandemic. Mitcham, Raynes Park and Wimbledon have the highest shop vacancy rate, with 42, 23 and 63 businesses that became vacant over the pandemic respectively.
- The Google Mobility report indicates lower numbers returning to retail and recreation
 places as well as workplaces, and public transport usage have all significantly decreased
 in Merton as a result of the pandemic. In Merton, as of 1 October 2021, -38% people were
 visiting workplaces and -31% people were using public transport while -18% of people
 were visiting retail and recreation places compared to the first 5 weeks from 3 January
 2020.
- 50 percent less spend was recorded on Wimbledon High Street in July 2021. The combined data on Mastercard spend, footfall and Google mobility during lockdown indicate the impact on our high streets which continue to face challenges in recovery.

Libraries

There are seven libraries operating in the borough in the following locations; Colliers Wood, Mitcham, Morden, Pollards Hill, Raynes Park, Wimbledon and West Barnes. The libraries offer a range of community services for all ages, both in person and online. This includes book hire, e-library, holding of events, room hire, provision of arts spaces, volunteering activities, Merton memories collection, the hiring of computers and use of printing facilities.

The Morden library also houses the Heritage and Local Studies Centre, which tells the story of Merton and its people through a changing programme of exhibitions and events. The Centre also offers educational services for local schools and adult learners as well as access to a wide range of local history resources.

Digital Infrastructure and Telecoms

The provision of high speed communications infrastructure is key to ensuring economic growth and social wellbeing. The council recognises that digital services are integral to the residents and businesses in Merton; they enhance civic inclusivity, social participation and the local economy.

Telecommunications and digital infrastructure is provided across the borough through a variety of private network suppliers. In order to meet the needs of the population and housing growth over the Local Plan period, these networks will need to expand accordingly. Future digital connections should be provided with a focus on affordability, security and resilience and should provide access to services from a range of providers. This includes publicly accessible Wi-Fi and connections for flexible and affordable workspaces in the borough.

While most of the borough experiences good digital connectivity, Ofcom does identify that there remain some areas with low or poor connectivity which are unable to receive a minimum download speed of 30Mbit/s. The council is supportive of the expansion of digital services into these areas.

The installation of connectivity infrastructure to increase digital, mobile and smart technology and provide enhanced coverage, resilience and connectivity has been identified as essential delivery for the Local Plan period. As these services are provided by private suppliers, it is not identified within the council's funding portfolio.

Priority 3 Support residents who are most in need and promote the safety and wellbeing of all our communities.

The Merton Family Services Directory provides a user friendly webpage resource to enable residents to find community groups and places in their neighbourhood. This includes 12 community centres, 5 adult and community education services, 19 community and cultural groups, 12 faith groups and the 7 libraries.

Merton Connected (formerly Merton Voluntary Service Council (MVSC)) works to support, enable and champion the voluntary, community and faith sectors in Merton, aiming to create a thriving community where people's lives are enriched by voluntary and community action.

The Authority aims to provide residents with the chance to live independent and fulfilling lives, in suitable homes within sustainable communities, with chances to learn, use information, and acquire new skills.

The Merton Story (2019) is Merton's Joint Strategic Needs Assessment (JSNA), which sets out the population health and wellbeing needs for the Health and Wellbeing Board. It identifies the following key themes and challenges, which have been derived from the aim of having an overall healthy and safe borough, rich in assets:

- a) Inequalities and the health divide;
- b) Healthy lifestyles and emotional wellbeing;
- c) Child and family, resilience and vulnerability;
- d) Increasing complex needs and multi-morbidity; and
- e) Hidden harms and emerging issues.

Health in Merton is, in general, better than in London and in England as a whole. Life expectancy is better than in 75% of other local authorities. Overall deprivation is lower than average. The borough is fortunate to have a good range of public and community assets which support good health such as green spaces, schools, libraries and voluntary sector activity. Merton is also well served by public transport, more so in the west of the borough than the east, and has a road and path infrastructure to support cycling and walking. However cycling rates are lower than some neighbouring boroughs. The voluntary and community sector in Merton is very active, with approximately 917 voluntary, community, faith and social enterprise organisations providing a wide range of services and activities for residents across the borough. However, there are significant social inequalities between the eastern and western parts of the borough, related to a range of factors including life expectancy, income and areas of deprivation.

The Merton Story outlines that life expectancy for men in living in east Merton is 79.3 years, shorter than the 82.2 years of men who live in the west of the borough. Similarly, for women, life expectancy for those who live in the east of Merton is 83.3 years, compared to 85.3 years for women in the west of the borough.

Data from the National Institute for Health Protection (formally known as Public Health England) indicates that the gap between the 30% most and 30% least deprived wards is larger than for total life expectancy: 9.4 years for men and 9.3 for women. Therefore, someone living in a deprived ward in the east of the borough will on average spend at least 9 more years in poor health than someone in a more affluent part of the borough. This may impact on the last years of working life, family life and on a healthy and fulfilling retirement. Risk factors such as tobacco use, an unhealthy diet, alcohol and drug use, obesity and high blood pressure can also have a large impact on premature mortality, or deaths under 75 years, which are found to be higher in the more deprived wards of east Merton.

The Merton Story identifies that the main causes of ill health and premature deaths in Merton are cancer and circulatory disease such as coronary heart disease and stroke. Unhealthy behaviours, such as smoking, lack of physical activity, an unhealthy diet and using drugs and alcohol, can all contribute to these types of deaths. The Health and Wellbeing Strategy aims to make healthy choices easier and more preferred, particularly for people in areas with lower socio-economic conditions.

Merton's Health and Wellbeing Strategy (2019-24) is aligned with other strategies and plans across the Council including the Children and Young People's Plan, the developing Sustainable Communities Strategy and the Local Plan. The themes for the strategy are Start well; Live well; Age well in a Healthy place.

Merton's Children and Young People's Plan (2019-2023) sets out the priorities to make sure that Merton is a place where children and young people feel they can belong, stay safe, be healthy and can thrive.

The mental health of residents is just as important as their physical wellbeing. Public Health England figures indicate that in 2017, it was estimated that 25,300 adults in Merton were suffering depression and anxiety. While this is lower than the London and England average, it suggests that not all adults who experience mental health issues visit a GP.

The number of people in Merton with dementia is predicted to increase from 2,050 to 3,300 by 2035, with only 70% currently diagnosed (the Merton Story 2019).

Dementia is an umbrella term used to describe a range of progressive neurological disorders, that is, conditions affecting the brain. There are over 200 subtypes of dementia, but the five most common are: Alzheimer's disease, vascular dementia, dementia with Lewy bodies (DLB), frontotemporal dementia and mixed dementia. Some people may have a combination of different types of dementia and these are commonly called mixed dementia.

Because dementia is a general term, its symptoms can vary widely from person to person. People with dementia often have problems with:

- Memory
- Attention
- Communication
- Reasoning, judgement and problem solving
- Visual perception beyond typical age-related changes in vision

Early diagnosis can slow the disease progression and improve quality of life. Merton Council is an active member of the Merton Dementia Action Alliance (MDAA) and is working towards becoming a Dementia Friendly borough. The new Local Plan policies incorporate how dementia-friendly design through housing, transport and public realm can help to make communities more dementia-friendly.

Projections

The London Healthy Urban Development Unit (HUDU) has provided a spatial analysis of the population projections for Merton, to illustrate the interactions between the different types of health services in the borough and how the changes in future population may impact on these services:

- Overall healthcare provision; health centres, primary care networks, GPs and hospitals;
- Primary care floorspace;
- Mental health care floorspace; and
- Acute health care floorspace.

A new Merton Borough Health and Care Estates Strategy 2021 (MBES) has been prepared in partnership with Merton Borough Estates Group. The MBES reviews the needs of local health providers against the borough's housing and population growth and supports the delivery of

Merton's Local Health and Care Plans. The MBES also takes into account some of the implications of Covid-19 on the healthcare system, although it is acknowledged that this is ongoing work and further information may be provided to the council as it comes forward.

Merton is unique to its neighbouring boroughs as there is no acute hospital within the borough. This results in residents travelling to the most convenient hospital close to where they live, either St George's University Hospital in Wandsworth, Epsom and St Helier Hospital in Sutton or Kingston Hospital in Kingston. The MBES 2021 identifies the key healthcare needs for the borough, setting out the areas and the projects that are considered to be a priority in meeting the health needs of the Merton population.

To meet the healthcare needs for the borough, a number of schemes have been identified for delivery over the Local Plan period. These include:

- Wimbledon Stadium PCN improvements.
- Colliers Wood new GP surgery.
- Rowans Surgery new premises at Rowan Park.
- Mitcham Health and Wellbeing Hub.
- Morden Road Health Centre, to be considered alongside Morden town centre regeneration.
- Expansion of healthcare capacity across the borough to respond to population and development growth.

The disproportionate impact of Covid-19 - There were higher levels of infections, hospitalisations and deaths seen in the east of the borough in 2020, associated with a greater prevalence of risk factors such as deprivation.

- Overall, wards in East Merton saw a higher rate of COVID-19 deaths over 2020 (131.1 per 100,000), than those in the West (120.7 per 100,000), despite wards in the west of the borough having an older population. There has been a total of 499 deaths related to Covid in Merton as of September 2021.
- Merton residents of Asian ethnicity also have been overrepresented in numbers of infections, hospitalisation and death, compared to their proportion in the population; Black residents were also more likely to be hospitalised from Covid-19. This reflected a similar picture in other London boroughs.

Priority 4 Ensure a clean and environmentally sustainable borough with inclusive open spaces where people can come together and enjoy a variety of natural life

The council declared a Climate Emergency on 10 July 2019 and adopted the 2020 Climate Change Strategy and Action Plan on 18 November 2020. The Action Plan sets a vision for Merton to be a low carbon borough and identifies a number of actions for how the vision can be achieved. The plan identifies that 81% of the boroughs emissions currently comes from buildings and energy and that low carbon alternatives will need to be adopted going forward in order to meet the council's targets. While these are long term plans overall, changes will need to start being made over the Local Plan period. The Authority has set aside £2 million to progress delivery of this target and the proposed programme for 2025-26 makes provision for the replacement of the majority of the waste fleet with carbon neutral vehicles.

At this stage, there are no specific projects that have been identified in Merton to deliver gas or electricity improvements in the borough however the council is committed to further conversations with the gas and electricity infrastructure suppliers to understand how a move towards low carbon energy sources may come forward over the Local Plan period.

Waste Management

The preparation of the new South London Waste Partnership (SLWP) commenced in 2018. The draft SLWP works towards reducing the amount of waste going to landfill, making major waste developments zero carbon, making minor waste developments as close to zero carbon as possible and providing opportunities for the circular economy to expand. As at December 2021, the draft SLWP had been submitted to the Secretary of State in January 2021, with the hearings held in September 2021. Adoption is expected in early 2022.

Recreation, Sport and Leisure Facilities

To support the new Local Plan, the council commissioned studies to assess the quantity, quality, accessibility and availability of indoor and outdoor sports facilities in Merton. The Merton Playing Pitch Strategy (PPS) was adopted in October 2019 and the Merton Indoor Sports Facility Study (ISFS) was published in February 2020.

These documents provide a strategic assessment and an up to date analysis of supply and demand for grass and artificial playing pitches and indoor sports facilities in the borough. They were carried out in line with Sport England's published guidance and in conjunction with a number of national sports governing bodies (NGBs), including the English Cricket Board, Rugby Football Union, Football Foundation, Lawn Tennis Association, England Hockey, Badminton England, English Indoor Bowls Association, England Netball, Swim England, Volleyball England and Table Tennis England.

These documents identify that Merton has the following sports and playing pitches and indoor facilities:

- Football 104 pitches across 28 sites
- Cricket 39 pitches, 307 grass wickets and 1 artificial wicket
- Rugby union 46 grass pitches on 15 sites
- Hockey 8 pitches on 7 sites
- AGPs 26 pitches, 11 of full size
- Tennis 205 tennis courts across 30 sites
- Lawn bowling 9 greens
- Athletics 1 athletics site
- Water sports centre 1
- Indoor swimming pools 20
- Indoor sports halls 13 (3 or more courts)
- Health and fitness suites 20
- Fitness studios 38
- Squash courts 8
- Indoor tennis 4

The PPS identifies that Merton has significantly higher levels of "Active" participation compared with Outer London and England (Sport England Active Lives Survey) and playing pitches are generally well used throughout the borough. The value of participation in sport and physical activity is significant, and its contribution to the health, wellbeing and quality of life of residents should not be under estimated. The PPS also notes that residents will travel across and into neighbouring boroughs to access sports facilities.

The PPS supply and demand analysis identified that the projected growth in population and the increased participation in female sports and youth sports will mean that continued investment in sporting facilities will be needed over the lifetime of the Local Plan. This is to ensure that the number and quality of facilities is sufficient for the population needs. The PPS recommends that playing pitches are protected in the borough, to ensure there remains sufficient sports provision for the population. The action plan sets out the issues and opportunities that have been identified across all Merton playing pitches, showing the priority sites, delivery timescales and costs involved in bringing these forward. Many of the items in the action plan relate to improvements to ancillary facilities, which will lead to a more efficient use of pitches across a number of sports and teams.

The PPS identifies that over the lifetime of the Local Plan, there is likely to be a shortfall in the provision of some sports pitches in the borough, with a number of recommendations and actions set out. As the majority of these are currently unfunded, it is the joint responsibility of landowners, sporting providers, clubs and other partners to work together and provide funding for, and the delivery of new, and improvements to, sports pitches.

There are three council leisure centres in the borough; Canons Leisure Centre, Wimbledon Leisure Centre and Morden Leisure Centre. All three facilities are operated by Greenwich Leisure Limited and provide access to a variety of sports and leisure activities including swimming, diving, gym, sauna, fitness classes, multi-use games areas, sports halls and squash courts. The council has made significant investment into the leisure centres, with the new Morden Leisure Centre opening in 2019, replacing the previous Morden Park Pools facility. Some improvements to the other leisure centres will be required over the Local Plan period.

Green Infrastructure

Green Infrastructure is a form of natural capital, which provides direct and indirect benefits to people. These benefits include clear air and water, cooling to lessen the impacts of climate change, provision of a better environment for walking and cycling, promoting healthier living and providing habitat for biodiversity and ecological resilience.

The Merton Green Infrastructure Study was published in 2020, providing an assessment of the quality, quantity, accessibility and use of open spaces throughout the borough. Merton has a relatively high proportion of open space, at 35% land cover, similar to the neighbouring boroughs of Kingston and Sutton, reflecting the characteristics of outer London. The quality assessment carried out in the study identified that 60% of open spaces can be classified as fair, good or very good, including parks, recreation and outdoor sports facilities, allotments and cemeteries. Of the 40% of green spaces that fall into the poor category, these were natural and semi-natural greenspaces, green corridors and education; thus showing a general trend that more formal open space areas are of a higher quality. There are some areas (particularly noticeable around Raynes Park) where there are gaps in access to both district and local parks, and these areas should be targeted for improvements in accessibility through new developments that come forward.

There is good accessibility (84%) to nature through publicly accessible Sites of Importance for Nature Conservation (SINCs). In the small areas that are identified as having deficiency, there are a number of existing open spaces which could provide opportunities to enhance the natural environment.

Burial Spaces, Cemeteries and Crematoria

There are 9 cemeteries in Merton, located widely in the north, south-west and east of the borough. These cover a variety of faiths and religions, catering for the diverse population in Merton and the wider area.

The council's parks and open spaces team manage the following three of these cemeteries:

Merton and Sutton Joint Cemetery, Morden Church Road Cemetery, Mitcham

Gap Road Cemetery, Wimbledon

The Greenspaces team has confirmed that recent expansions to Merton and Sutton Joint Cemetery and London Road Cemetery mean that there is sufficient burial capacity for 50-75 years. While improvements to other privately managed cemeteries may come forward throughout the borough, at this time it is considered there is sufficient burial space capacity for the Local Plan period. Burial needs will continue to be regularly reviewed and updated in this document as necessary.

Children's Play Facilities

The Green Infrastructure Study (2020) includes a quality, quantity and accessibility review of all play spaces in Merton. These are defined areas set aside for children and young people in supervised or unsupervised environments, providing a variety of play equipment such as swings, slides, skateboard parks, outdoor basketball areas and other informal space for social interaction.

83 play areas were identified for survey in the borough and 82 were surveyed (1 was not accessible at the time of the survey). Of these, 21 were doorstep play spaces, 56 were local play spaces and 5 were neighbourhood play spaces. The majority of play spaces are located in the east, south and north of Merton, with fewer in the Wimbledon, Raynes Park and New Malden areas. Access to play spaces was assessed in line with the standards set out in the Mayor's SPG for children's play spaces:

- 0-4 years 27% of the borough is within an accessible walking distance (100m). There are some areas of deficiency identified in the north-west and south-west of the borough, particularly with formal play areas.
- 5-11 years 76% of the borough is within an accessible walking distance (400m) of a play area of open space which could be used for informal recreation. Much of the provision of play in Morden and Wimbledon is delivered by open spaces, rather than formal play areas.
- 12 years and over More than 95% of the borough is within an accessible distance (800m) of a play area or an open space which could be used for informal recreation. There is a lack of formal play areas in the west of the borough where most of the play provision is delivered by open spaces for informal recreation.

It is identified that some improvements will be needed to play spaces in the borough over the Local Plan period.

Flood Risk Management

As a Lead Local Flood Authority (LLFA), the council provides a significant amount of guidance in accordance with nation planning requirements to ensure that flood risk is understood and managed effectively and sustainably in the borough. Merton's joint Strategic Flood Risk Assessment (SFRA) was produced in partnership with Wandsworth Council and key risk management organisations including the Environment Agency, Thames Water, Network Rail and Transport for London.

The Merton Sustainable Drainage Design and Evaluation Guide SPD was adopted in June 2020. This sets out how sustainable drainage systems should be fully integrated from the start of the design process along with other aspects of development design.

A number of flood risk schemes have been identified for delivery over the Local Plan period. These include:

- Delivering reservoir safety through improvements to Wimbledon Park Lake; and
- Surface water flood risk alleviation schemes in critical drainage areas including Raynes Park Town Centre and Southfields grid.

The funding and delivery of flood risk management projects will come from a number of sources and will require funding and collaboration between the council, landowners, neighbouring boroughs, Thames Water, the Environment Agency and other stakeholders.

Priority 5 Work to make Merton a fairer, more equal borough and support those on lower income by tackling poverty and fighting for quality affordable housing.

The new Merton Local Plan will cover the next 15 years and will allocate land for a range of uses, including housing, retail and employment. The IDP identifies the necessary infrastructure that will be required to ensure that future development is accompanied by the relevant services and facilities that are needed to sustain growth.

National and regional planning policy and guidance identifies the importance of infrastructure. As such this document has been reviewed and written in line with the National Planning Policy Framework (NPPF), National Planning Practice Guidance (NPPG) and the London Plan 2021.

The Local Plan sets out that the council will plan for 11,732 new homes over the 15 year plan period from 2021 to 2036. Delivery of this housing is required to meet the needs of the increase in population and growth; projected to be an overall increase of approximately 16,600 people.

The Infrastructure Delivery Plan identifies the anticipated strategic requirements for the provision of a range of different infrastructure types across the borough. These include transport, health, education, green and blue infrastructure, sport and leisure, community, utilities, climate change, economic development and emergency services.

The council must ensure that the necessary infrastructure required to support new residential and commercial development throughout the borough can be delivered at the right time, therefore addressing any existing shortfalls in provision.

This infrastructure report supports the Local Plan and it should also be used to inform major planning applications that come forward. It is the responsibility of site owners, promoters and developers to ensure sufficient information on infrastructure is submitted with any planning applications. For example, this can include transport assessments, strategic flood risk assessments and biodiversity assessments.

The public sector has previously been relied upon to provide and ensure the delivery of infrastructure. However, in the context of public sector funding restrictions, including the impacts from the Covid-19 pandemic, there will be an increased reliance on infrastructure and service providers and the development industry to fund infrastructure going forward.

Economic and social recovery from the effects of Covid19 will be a priority for the UK, for London and for Merton for the short to medium term. There are already a variety of predictions as to how Covid19 will change the supply and demand for businesses and jobs. It is not yet known which of these will become a longer term reality and which might fall away as we start to recover from the impacts of the pandemic. This Local Plan continues to plan for space for businesses, jobs, apprenticeships and training in order to boost wages and local employment opportunities within the borough.

Data from HMRC on the use of the furlough scheme and self-employment support schemes indicates that Merton residents were highly reliant on government financial assistance during the pandemic.

- 38,200 people were furloughed in Merton during the pandemic. In May 2020, it reached a height of 18.6% as a proportion of the age working population, reducing to 5.5% in June 2021 as the scheme comes to a close.
- Merton has consistently had the highest rate of employments furloughed during the pandemic out of the SLP boroughs and slightly higher than the London average at its height.
- In June 2021, the proportion of the working age population claiming self-employment funding support (SEISS) was 7.8% down from 9.8% in July 2020.
- Merton has had the highest rate of SEISS claims out of the SLP boroughs and higher than the London average, suggesting a higher demand for this financial support from the self-employed compared to its neighbouring boroughs.

The pandemic has highlighted areas of unmet need in the borough and the level of insecurity faced by low-income households, disproportionately in the east of the borough. Understanding the impact on households and communities most vulnerable to economic shocks in the short to long term will be important with rising pressures on household costs (such as food, energy and fuel).

- 317% increase was seen in emergency food provision during the pandemic, which was mostly provided to households in the East of the borough. Cricket Green had the greatest number of households receiving emergency provision.
- The number of school pupils eligible for free school meals rose during the pandemic from 17.5% to 22.1% (an extra 1,220) in 2020/21.
- 5,195 (13.1%) children in Merton under 16 years live in low-income families, mostly in East Merton, with Pollards Hill, Cricket Green, Figges Marsh, and Ravensbury wards most affected.

While the level of unemployment in the borough is reducing, in common with other London boroughs, data on claimants for job seekers and Universal credit shows that the level is still high. There continues to be significant uncertainty ahead regarding the economic recovery and to what extent there will be long term 'scarring' effects from the pandemic on employment – such as for young people and those in lower-skilled, more precarious employment.

- Data on Universal Credit claimants during the pandemic showed that some groups were worse affected than others in particular young people, BAME groups and those on lower incomes. Employment for those between18-39 is recovering faster however than those aged 40-64.
- The total claimant rate as a proportion of the working age population in Merton is currently 5.8% down from a height of 8.6% in March 2021 but still significantly higher than the pre-pandemic level of 2.7% in March 2020.
- There are significant disparities in the levels of unemployment across the wards in the borough. For example, in August 2021 the claimant rate in Pollards Hill was 10.8% (710) compared to 2.2% in Dundonald (150).

As with many London Boroughs, Merton is facing ambitious, regionally set housing targets for the Local Plan period. Infrastructure needs will be driven by the projected population growth, housing targets and economic growth.

Housing

The Merton Strategic Housing Needs Assessment (SHNA) published in July 2019 identified that generally there is a need for more homes of all types and sizes throughout the borough. At the borough level, it is anticipated that new homes will be concentrated around the existing town centres and areas of the borough with good access to public transport and local services. These include Mitcham, Morden, Colliers Wood, South Wimbledon, Wimbledon and Raynes Park

Over the Local Plan period 2021/22 - 2035/36, a minimum of 11,732 homes are expected to be delivered. Sites that have been identified for housing include both major and smaller site allocations, small sites, and windfall sites.

Although Merton has a lower rate of households in temporary accommodation compared the other boroughs, the borough continues to face many challenges with affordable housing in common with the challenges facing other London boroughs. Measures put in place during the pandemic to prevent evictions and increased homelessness came to an end in August which may result in a rise in homelessness prevention and relief.

- In 2021 there were 9,125 households on the Councils Housing Register, with only 191 social housing homes that became available for letting in the same year.
- 7.2% of households in Merton are overcrowded, predominantly in the east of the borough
- MHCLG data for Merton indicates that 551 households were owed a prevention or relief between April 2020 and March 2021.

External and Partner Influences

The Council's capital investment plans are influenced by a number of external parties and factors: central government and its agencies, legislation requiring capital works, partner organisations, businesses developers and by the needs and views of other interested parties, particularly those of Borough residents

Government sponsored initiatives and programmes will influence the projects which the Council will include in its capital investment plans. In particular, its Housing Investment Programme in which the Council participates with regard to Disabled Facilities Grants, this is a major area of investment where the majority of funding is provided by Government.

Transport for London works closely with all London boroughs and community groups to integrate transport planning and operations across the Capital. This results in the provision of ring-fenced funding for work to be undertaken by Merton.

The Authority is working closely with the Department of Education to develop plans to reduce and contain the increasing revenue pressure from independent sector SEN placements, this is resulting in the provision of additional SEN places within the capital programme.

Where required by legislation to carry out works of a capital nature, such as to comply with the Disablement Disability Act or Health and Safety requirements, or anti-pollution regulations, the Council will consider the most effective way to discharge its obligations and appropriate provision will be made in its Capital Programme once it has determined that it shall carry out the necessary work and that this should be capitalised.

The Council works with a wide range of partners from the public, private, voluntary and community sectors, all of which have an influence over its spending priorities. Wherever possible the Council will seek to work in partnership with others to deliver its capital investment programme in order to provide facilities which meet its own and partners' needs. When working with the private sector, the objective will be to maximise the benefits to the Council and the community from any projects, both in terms of outputs and in relation to obtaining funding for the project.

Regard will be given to the Council's obligations under Disabled Access requirements in putting forward proposals for capital investment and in the design of any facilities which are proposed. Wherever possible the principles of financial and environmental sustainability will be incorporated into any capital projects.

Property as a Corporate Resource

The Asset Management Strategy provides the overarching aims and framework for managing the Council's property portfolio within the context of the council's corporate priorities.

The Council also works closely with a wide range of partners, such as the health sector, police and education services. The Property Strategy acknowledges the importance of joint working with these organisations and the need to be consistent with the Community Plan and planning framework.

The Council's aim is to maximise the contribution of property assets to the delivery of the councils objectives, with the flexibility to continually adapt to changing demands.

The Financial Aims are to:

- Maximise capital receipts.
- Maximise revenue income.
- Reduce revenue cost.
- Reduce capital expenditure.

The Service aims are to:

- Minimise the amount of office accommodation.
- Improve quality and suitability of property assets.
- Match property to approved service requirements.

It ensures that its properties are fit for purpose by making proper provision and action for maintenance and repair. The organisation makes investment and disposal decisions based on thorough option appraisal. The capital programme gives priority to potential capital projects based on a formal objective approval process.

Whole life project costing is used at the design stage for significant projects where appropriate, incorporating future periodic capital replacement costs, projected maintenance and decommissioning costs.

The Asset Management Plan/Strategy is being reviewed and will include greater emphasis on the use of the council's property assets to support the council's Transformation Programme, regeneration and increased income/revenue generation.

The Authority the CIPFA Fixed Asset IT System to manage, maintain and account for its fixed assets, Property Management, Facilities management and Capital Finance utilise the system.

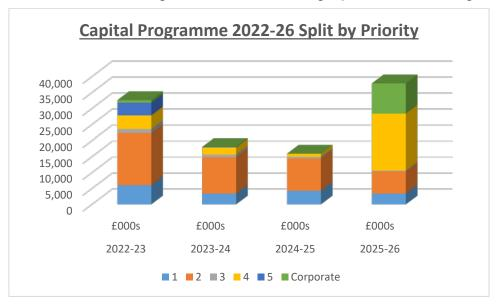
Under the requirements of the Localism Act 2011 parish councils and local voluntary and community organisations have the right to nominate local land or buildings they would like to see included in a list of assets of community value which is maintained by the Local Authority. Once listed the owner must allow community interest groups up to six months to make an offer before the property can be sold to another. It is envisaged that this may lengthen the disposal time for some properties if they are listed as assets of community value by the council.

Capital Investment Mapping

The proposals contained in the capital strategy will result in the following capital programmes in each department (detail provided in annexes 1 and 3):

Department	Revised Budget 2022-23 £000s	Revised Budget 2023-24 £000s	Revised Budget 2024-25 £000s	Indicative Budget 2025-26 £000s
Corporate Services	8,522	5,570	4,755	12,896
Community and Housing	2,530	972	720	690
Children, Schools and Families	6,441	3,400	4,300	3,400
Environment and Regeneration	15,118	8,108	6,174	20,883
Total	32,611	18,050	15,949	37,869

The chart below reflects this budget over the five strategic priorities of the organisation:



Key

- 1. Maintaining excellent education and skills for all ages and needs.
- 2. Promote a dynamic, connected and inclusive community and economy with safe, vibrant high streets and jobs for our residents.
- 3. Support residents who are most in need and promote the safety and wellbeing of all our communities.
- 4. Ensure a clean and environmentally sustainable borough with inclusive open spaces where people can come together and enjoy a variety of natural life
- 5. Work to make Merton a fairer, more equal borough and support those on lower income by tackling poverty and fighting for quality affordable housing.



Capital Investment Planning

Capital resources 2022-26

Capital expenditure is funded from a variety of sources:-

- Grants which are not ring-fenced to be spent on a specific project or service
- Specific grants earmarked for a specific project or purpose
- Capital receipts from the disposal of surplus and under-utilised land and property and repayment of principal
- Other contributions such as Section 106/CIL
- Council Funding through revenue funding, use of reserves or borrowing.

Capital receipts

Capital receipts generated from the disposal of surplus and under-utilised land, property and other assets are a major source of funding and the potential available capital resources are under constant review and revision. The forecast of capital receipts included in this report are based on a forecast of planned land and property disposals. In addition, after the transfer of the housing stock to Merton Priory Homes, the council continues to receive a share of the receipts from Right to Buy applications and through future sharing arrangements, receipts from the sales of void properties, sales of development land and VAT saving on expenditure on stock enhancements.

Projected Capital Receipts

Due to the impact of Covid 19 and Brexit a cautious view has been taken of the potential capital receipts identified. Much of the anticipated capital receipts are as a result of the VAT shelter agreement entered into with Merton Priory Homes as part of the housing stock transfer. There are current proposals for some of the properties under this agreement to be redeveloped which could result in a reduction in receipts from the VAT shelter agreement (ends in the financial year 2024/25), however a Development and Disposals Clawback Agreement was entered into as part of the same transfer and this could result in a significant capital receipt should these development plans go ahead.

The following table represents an estimate of an anticipated cash flow and therefore these future capital receipts have been utilised to fund the capital programme:-

Anticipated Capital Receipts	<u>2022/23</u>	<u>2023/24</u>	<u>2024/25</u>	<u>2025/26</u>
	<u>£000s</u>	<u>£000s</u>	<u>£000s</u>	<u>£000s</u>
Sale of Assets	0	0	0	0
Right to buy/VAT Shelter*	900	900	900	500
Total	900	900	900	500

* Umbrella agreement with Clarion ceases March 2025

As there is currently not a need to enter into external borrowing until 2025/26, investment balances will rise with the addition of capital receipts until utilised to fund the capital programme. Average expected interest rates on investments across the years of the capital programme are approximately 0.12%, as such an increase in receipts of £1m would be expected to generate a £1,200 increase in interest in a full year.

Grant Funding

The Table below summarises the allocated grants being utilised to fund the budgeted proposed capital programme over the planning period:

Crearts	2021/22	2022/23	2023/24	2024/25	2025/26
Grants	£000s	£000s	£000s	£000s	£000s
Heritage Lottery Fund	1,205	0	0	0	0
Transport for London LIP (earmarked) Capital	1,861	107	TBA	TBA	TBA
TOTAL: E&R*	3,066	107	0	0	0
School Condition 2020-22 (non-ringfenced)*	3,479	3,201	2,500	2,500	2,500
Special Provision Grant	2,192	TBA	†900	†1,800	†900
Devolved Formula Capital (Earmarked)	356	TBA	TBA	TBA	TBA
TOTAL: CSF*	6,027	3,201	3,400	4,300	3,400
Disabled Facilities Grant Allocation 2019-20	642				
Disabled Facilities Grant Allocation 2020-21	558	722	0		
Disabled Facilities Grant Allocation 2021-22		105	827	520	
Disabled Facilities Grant Allocation 2022-23 Onwards	N/A	TBA	TBA	TBA	TBA
TOTAL: C&H	1,200	827	827	520	0
TOTAL GRANT FUNDING *	10,293	4,135	4,227	4,820	3,400

* School Condition estimated for 2021-22 onwards

 \dagger If successful with Safety Valve funding from DfE



Contributions

The Table below summarises the budgeted contributions being utilised to fund the proposed capital programme over the planning period:

Conital Contributions	2021/22	2022/23	2023/24	2024/25	2025/26
Capital Contributions	£000s	£000s	£000s	£000s	£000s
Strategic Community Infrastructure Levy	6,219	8,289	2,041	450	830
Neighbourhood Community Infrastructure Levy	788	841	0	0	0
Section 106 Agreements	433	1,553	145	0	0
Clarion Contributions to fund CPOs	4,079	2,422	0	0	0
Total Used to Fund the Programme	11,520	13,105	2,186	450	830

In accordance with the Community Infrastructure Levy (CIL) Regulations the Authority is required to provide an Annual Infrastructure Funding Statement which provides analysis of income and expenditure in relation to CIL and Section 106

It is envisaged that the budgeted capital programme will slip, the table below shows the expected outturn position and the summary funding position. Balances held by the authority will generate interest until utilised to fund the capital programme (detail in Annex 2).

Capital Expenditure	2021/22 Estimate £000	2022/23 Estimate £000	2023/24 Estimate £000's	2024/25 Estimate £000's	2025/26 Estimate £000's
Capital Expenditure	26,872	32,611	18,050	15,949	37,869
Slippage and Underspends	(5,118)	(2,408)	3,921	(120)	(392)
Total Capital Expenditure *	21,754	30,203	21,971	15,830	37,477
Financed by:					
Capital Receipts *	1,856	900	900	900	500
Capital Grants & Contributions	14,778	18,730	10,177	5,756	4,464
Revenue Provisions	3,500	167	50	56	55
Net financing need for the year	1,621	10,406	10,844	9,118	32,458

* Includes Multi-Function Devices finance lease

The total anticipated resourcing of the capital programme after allowing for slippage is summarised in the following table:-

	2022/23 £000s	2023/24 £000s	2024/25 £000s	2025/26 £000s
Grant & Contributions *	18,730	10,177	5,756	4,464
Council Funding	11,472	11,794	10,075	33,013
Total	30,203	21,971	15,830	37,477

* This table shows the grants and contributions applied to fund the programme after allowing for slippage.

Impact of the Capital Programme on Revenue

The capital strategy recognises that the prudential framework provides the council with flexibility, subject to the constraints of the council's revenue budget. This flexible ability to borrow, either from internal cash resources or by external borrowing, coupled with the revised treatment of finance leases with effect from 1 April 2010, means that prudential borrowing is used for the acquisition of equipment, where it is prudent, affordable and sustainable. Since 2006/07 it has been possible to borrow from internal cash resources rather than external borrowing and it is forecast that this will continue to be the case alongside the use of capital receipts within the current planning period up to 2024/25, from 2025/26 onwards (£25.7 million 25/26) borrowing will be required. Over the period 2022-26 the Authority is scheduled to repay £26.5 million (24.3%) of long term debt. This will be kept under review as part of general Treasury Management.

The revenue effects of the capital programme are from capital financing charges and from additional revenue costs such as annual maintenance charges. The capital financing charges are made up of interest payable on loans to finance the expenditure and of principal repayments on those loans. The principal repayments commence in the year after the expenditure is incurred and are calculated by the application of the statutory Minimum Revenue Provision. The interest commences immediately the expenditure is incurred. The revenue effects of the capital programme are fully taken account of in the MTFS, with appropriate adjustments for slippage, timing of capital payments and the use of internal investment funds.

Annual Minimum Revenue Provision (MRP) Statement

Under guidance from the Department for Communities and Local Government, authorities are required to prepare an annual statement on their policy on making MRP. This mirrors the existing requirements to report to the council on the Prudential borrowing limit and investment policy. The statement is set out in Section 3 of the Treasury Management Strategy.

MTFS March 2021	2021/22	2022/23	2023/24	2024/25	2025/26	2026/27	2027/28
	£000s						
MRP	4,841	5,835	6,377	7,180	8,526	10,025	9,936
Interest on Borrowing	6,316	6,111	5,981	6,202	5,808	5,696	5,895
Total Borrowing Costs	11,157	11,946	12,358	13,382	14,333	15,721	15,831
Interest on Investments	(64)	(24)	(4)	0	0	0	0
CCLA Investment Two Loans @ £10m	(323)	(323)	(323)	(323)	(323)	(323)	(323)
Total Borrowing Costs Net of Investment							
interest	10,770	11,599	12,031	13,059	14,010	15,398	15,508

The revenue effects of the capital programme are built into the MTFS and are summarised below:

Proposed Programme Business Plan 2021-25	2021/22	2022/23	2023/24	2024/25	2025/26	2026/27	2027/28
	£000s						
MRP	4,841	4,960	5,863	6,909	7,786	11,348	12,160
Interest on Borrowing	6,171	6,106	6,041	6,020	4,949	4,838	5,355
Total Borrowing Costs	11,012	11,066	11,903	12,929	12,736	16,186	17,515
Interest on Investments	(64)	(73)	(62)	(32)	(11)	0	0
CCLA Investment Two Loans @ £10m	(323)	(323)	(323)	(323)	(323)	(323)	(323)
Total Borrowing Costs Net of Investment							
interest	10,625	10,670	11,519	12,575	12,402	15,863	17,192

Movement in Projected Costs	2021/22	2022/23	2023/24	2024/25	2025/26	2026/27	2027/28
	£000s						
MRP	0	(875)	(514)	(271)	(739)	1,323	2,223
Interest on Borrowing	(145)	(5)	60	(182)	(858)	(858)	(540)
Total Borrowing Costs	(145)	(880)	(454)	(453)	(1,598)	465	1,683
Interest on Investments	0	(49)	(57)	(32)	(11)	0	0
CCLA Investment Two Loans @ £10m	0	0	0	0	0	0	0
Total Borrowing Costs Net of Investment							
interest	(145)	(929)	(512)	(484)	(1,609)	465	1,683

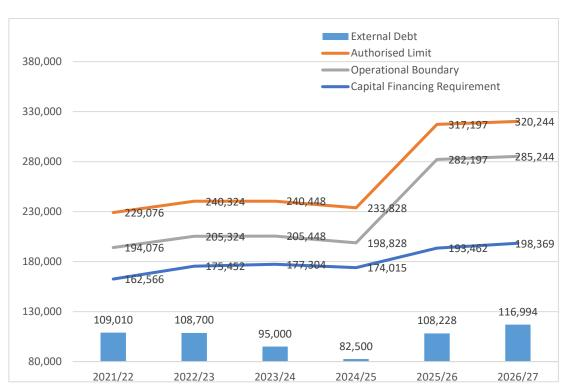
Debt repayment

The council has had a strategy to reduce its level of debt when opportunity arises in the market. The average interest payable on outstanding debt is 5.5%. For the period 2022-26, capital receipts may continue to be used to pay the premiums on the repayment of those authority debts which have high fixed interest charges, if the terms offered will result in appropriate revenue savings. Any decision to repay debt early will be considered alongside the funding however, this is unlikely to be the case in the short to medium term requirement of the programme.

The Table below shows the maturity structure of current external debt

	Actual November 2021	Value £'000
less than 1 year	0.00%	0
1 to 2 years	0.28%	310
2 years to 5 years	24.03%	26,200
5 years to 10 years	4.13%	4,500
10 years to 20 years	11.47%	12,500
20 years to 30 years	18.81%	20,500
30 years to 40 years	22.93%	25,000
40 years to 50 years	18.35%	20,000
Total	100.00%	109,010

Internal borrowing to fund unsupported capital expenditure will reduce the balances available to invest under the treasury management strategy. In contrast, external borrowing will provide additional balance to invest under the Treasury Management Strategy until utilised. The chart below shows the debt related treasury activity limits discussed in detail in 4.4 of the Treasury Management Strategy and incorporates the proposed capital programme and funding strategy contained in this document.



Treasury Management Limits on Activity

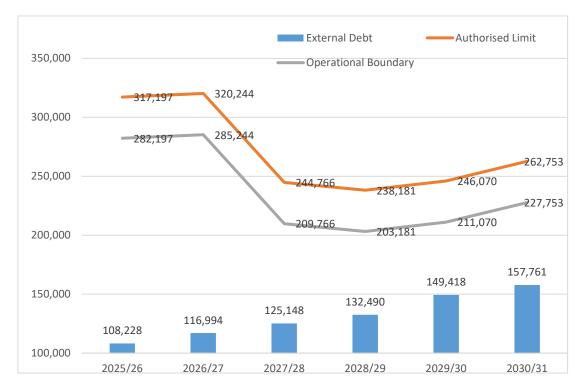
The Table below summarises the Indicative Capital Programme for 2026 to 2031. Additional detail is provided as Annex 5:

Department	Indicative Budget 2026-27	Indicative Budget 2027-28	Indicative Budget 2028-29	Indicative Budget 2029-30	Indicative Budget 2030-31
Corporate Services	9,759	3,555	7,030	5,455	3,330
Community and Housing	481	655	280	280	630
Children, Schools and Families	13,700	2,500	2,500	2,500	2,500
Environment and Regeneration	6,134	5,212	4,254	11,984	4,149
Total	30,074	11,922	14,064	20,219	10,609

Please note these figures do not include any allowance of grant funding or expenditure for Transport for London and Disabled Facilities.

For every £1 million capital expenditure that is funded by external borrowing it is estimated that there will be annual revenue debt charges of between £212k for assets with a life of 5 years to £32k for an asset life of 50 years.

The Table below shows the impact of the indicative programme 2025-31 on the Authority's debt:



Capital Investment Strategy for non-core Activity

This section of the strategy details the approach adopted in non-core investment activity and sets out how this will help the Authority to deliver its core functions. The definition of Investment covers all financial assets of a local authority as well as non-financial assets that the organisation holds primarily to generate financial returns, such as investment property portfolios.

During the 2022-23 financial year the Authority is planning the following investment activity:

- Section 5 of the Treasury Management Strategy sets out the Authority's short to medium term Investment Strategy. This strategy focusses on short to medium term low risk investments.
- ii) The Authority has also undertaken a long term investment in CHAS 2013 via the purchase of a £1 share, which generates considerable returns via dividend payments.

From 1 April 2018 (financial year 2018/19) the International Financial Reporting Standard 9 (Financial Instruments) came into force. Its purpose was to make accounting for financial instruments more transparent.

Security - The activity in relation to non-core investment will result in:

- i) Short to Medium Term investment of available cash resources in low risk low return investment.
- ii) The £1 investment in CHAS 2013 provides continued secure returns to the authority from this wholly owned organisation.

Liquidity

i) Short to medium term cash investments can be liquidated easily.

ii) Investments are held in CHAS 2013 Limited. It is not currently envisaged that these investments need to be redeemed in the short to medium term. If such a need did arise the following example demonstrates the flexibility available to the council:

The authority has a loan-with MSJCB and should the Authority need to liquidate this loan it could be sold.

Yield - Expected yield:

- i) Section 5 of the Treasury Management Strategy details the yield expected from short to medium term cash investments
- ii) Revenue returns from dividends and use of intellectual property from CHAS 213 are built into the Medium Term Financial Strategy.

In assessing whether investment assets retain sufficient value to provide security of investment officers will be mindful of the fair value model in the International Accounting Standard 40: Investment Property.

Borrowing in Advance of Need

Section 4.2 of the Treasury Management Strategy details the current and future level of under borrowing by the Authority and sets out the Authority's borrowing strategy linked to this and internal borrowing. Investment in the wholly owned housing company should not only provide a financial return but will increase the Authority's housing provision and investment currently in the east of the borough.

Current indications are that interest rates are likely to rise making it more expensive to borrow. Consideration will be given to the timing of required borrowing to minimise the cost to the Authority and with regard to the current debt portfolio (detailed in Section 4.5 of the Treasury Management Strategy)

Capacity, Skills and Culture - The Authority will where appropriate, buy in expertise to progress loan and investment activity. It is also appropriate in some cases to develop expertise internally.

Capital Planning Process

Capital Bids and Prioritisation Criteria

The authority has an annual bidding process for capital resources, in keeping with corporate priorities and identified service priorities. Submitted bids are reviewed and challenged as part of the process. Proposed capital bids are subject to scrutiny in the autumn and January. The table below summarises the movement in the capital programme from this year's process (detail in Annex 4):

Department	Proposed Budget 2022-23	Proposed Budget 2023-24	Proposed Budget 2024-25	Proposed Budget 2025-26
Corporate Services	(550)	325	(8,316)	8,710
Community and Housing	0	0	0	60
Children, Schools and Families	812	1,500	2,400	1,500
Environment and Regeneration	761	190	(1,150)	11,621
Total	1,023	2,015	(7,066)	21,891

Given the scarcity of financial resources the Authority has dovetailed the CIL annual bidding processes with the capital bidding process.

Governance

Accounting Definitions and Practices

The council's approach to Capital Accounting follows the Code of Practice on Local Authority Accounting, which itself is based on the International Financial Reporting Standards (IFRS) and guidance issued by CIPFA and professional accounting networks.

As in previous years, there has been continual review of the Capital Programme to ensure that expenditure meets the strict definition and to identify any items which would be more appropriate to be charged to revenue. This has not resulted in any major changes to the future programme.

The de-minimis of capital expenditure for the authority is set at £10,000 per project. This applies to all schemes within our capital programme, however in exceptional circumstances thresholds below this may be considered where specific items of expenditure are below this de-minimis level but meet proper accounting definitions of capital expenditure.

Individual schools may choose to adopt the above de-minimis limit or use the limit of £2,000 as mentioned in some Department for Education and HMRC guidance for various types of school.

IFRS 9 requires that investment in risk capital will need to be valued annually at fair value with any loss or gain being written through the profit and loss account in the year it occurs.

IFRS 16 will require all but short-term de-minimis leasing rental/leasing arrangements appear on the Authority's balance sheet from the financial year 2022/23.

Capital Programme Board

Merton's Capital Strategy is coordinated by the Capital Programme Board. The board, is effectively a sub-group of the Corporate Management Team (CMT). It comprises the Directors of Corporate and Environment and Regeneration Services with selected key managers from each service department.

The Terms of Reference of the Board are:

- Lead on the development and maintenance of the capital investment strategy and ensure it is consistent with the council's strategic objectives, TOMs and service plans.
- Ensure that the capital investment strategy informs and is informed by the asset management plan.
- Ensure there is a transparent and clearly communicated process for allocation of capital funds with clear and well documented criteria and decision making process.
- Monitor progress of capital funded schemes and any other critical schemes as determined by CMT. Receive joint reports from Finance/departmental staff on progress against deliverables, milestones and budget forecasts.
- In conjunction with other governing bodies, consider/approve business cases that involve capital investment.
- Monitor issues arising as a result of changes in accounting treatment of capital expenditure and ensure the organisation responds accordingly.
- Assess capital schemes in the context of the Medium Term Financial Strategy to ensure they are affordable in revenue terms.
- Receive reports from the Property Management and Review Manager relating to capital funds coming from the disposal of property, in collaboration with the Property and Asset Management Board.

• Receive benefits reports from Programme/Project Managers when capital projects/programmes are closed. Monitor key benefits to ensure they are realised for large capital schemes.

The role of the Board is to:

- Set framework and guidelines for capital bids;
- Draft the capital programme for consideration by CMT and Cabinet;
- Review capital bids and prioritise in accordance with the council's strategic objectives;
- Identify and allocate capital funds;
- Monitor progress of capital programmes/projects and key variances between plans and performance;
- Monitor budgets of capital programmes/projects against forecasts;
- Monitor benefits and ensure they are realised. Monitor capital receipts
- Develop and share good practice

The Board will be accountable to the Corporate Management Team who will receive reports and escalated matters from the Board on a regular basis. CMT will set the strategy and direction, the Capital Programme Board will operationalise this and escalate concerns and ideas. The Board will refer to, and take advice from, the Procurement Board on any proposals and/or decisions that have a procurement dimension. The Board will work closely with the Property and Asset Management Board on any property/asset related proposals.

The Board will make agendas and minutes available to the other Governance Boards within 5 working days of the meeting.

During the budget process the Director of Corporate Services recommends to Cabinet an initial view as to how the Capital Programme should be funded. However, this recommendation will be informed by the Capital Programme Board's consideration of the capital receipts available and the forecast of future property disposals and the final funding during the closure of accounts will depend on the precise financial position. At this stage it is intended to utilise internal borrowing, capital grant, direct revenue financing, capital receipts and earmarked reserves. Any capital loans given out by the authority, dependent on the size, will normally be funded from capital receipts as the repayments will be received as capital receipts. It will be reported to Members in advance when it is proposed to use external borrowing.

The council has had a robust policy for many years of reviewing its property holding and disposing of surplus property, this is detailed in the Asset Management Plan/Strategy (AMP/S) which also includes policy and procedures for land and property acquisition. All capital receipts are pooled, unless earmarked by Cabinet, and are used either to finance further capital investment or for the payment of premiums on repayment of higher interest loans.

Capital Programme Approval and Amendment

The Capital Programme is approved by Council each year. Any change which substantially alters the programme (and therefore the Prudential Indicators) requires full Council approval. Rules for changes to the Capital Programme are detailed in the council's Constitution within Financial Regulations and Financial Procedures and the key points are summarised here.

For virements which do not substantially alter the programme the below approval limits apply:

• Virements up to £5k can be signed off by the budget manager and the Chief Financial Officer (CFO) is informed of these changes as part of the monthly financial monitoring

- Virements £5k up to £100k must be approved by the Chief Officer of the area or areas affected along with the Chief Financial Officer, typically this will be as part of the monthly financial monitoring report to CMT however approval can be sought from these officers at any time if necessary
- Virements £100k and upwards go to Cabinet for approval
- Any virement which diverts resources from a scheme not started, resulting in a delay to that scheme, will be reported to Cabinet (Please note virement rules are cumulative i.e. two virements of £5,000 from one code; the latter would require the approval of Chief Officers)

For increases to the programme for existing schemes up to £100,000 must be approved by the Director of Corporate Services. Increases above this threshold must be approved by Cabinet. In accordance with the Prudential Code if the increase in the Capital Programme will substantially change prudential indicators it must be approved by Council.

For new schemes, the source of funding and any other financial or non-financial impacts must be reported and the limits below apply:

- Budgets of up to £50k can be approved by the Chief Financial Officer in consultation with the relevant Chief Officer
- Budgets of £50k up £500k will be submitted to Cabinet for approval
- Budgets over £500k will be submitted to full Council for approval

Approval thresholds are kept under review.

Capital Monitoring

The Council approves the four year Capital Programme in March each financial year. Amendments to the programme are approved appropriately by CMT, Cabinet and Council. Budget managers are required to monitor their budget monthly, key reviews are undertaken in September and November. November monitoring provides the final opportunity for budget managers to re-profile budgets into future financial years and January monitoring provides the final opportunity for budget managers to vire their budgets within the current financial year.

December monitoring information feeds into the Authority's Medium Term Financial Strategy (MTFS) and is used to assess the revenue impact over the period of the strategy with minor amendments in the later months. November monitoring is also used to measure the accuracy of year-end projections.

Councillors receive regular monitoring reports on the overall position of capital expenditure in relation to the budget. They also receive separate progress reports on key spend areas.

Capacity, Skills and Culture

Team planning and staff appraisals highlight staff developmental requirements and monitor their progression. Qualified financial staff meet the continual professional development requirements of their relevant CCAB organisation.

Member induction and development is led corporately by the Authority's Human Resources division, this is supplemented, where appropriate, with additional financial briefings.

Risk Management and Assessment

The management of risk is strategically driven by the Corporate Risk Management group. The group collates on a quarterly basis the headline departmental risks and planned mitigation activity from each department, project and partnership. From this information a Key Strategic Risk Register is compiled and presented to CMT quarterly for discussion and onto Cabinet and Standards and General Purposes Committee annually. The Authority's Risk Management Strategy is reviewed and updated annually and presented to CMT, Cabinet and Council.

Risk Appetite - The council recognises that its risk appetite to achieve the corporate priorities identified within its business plan could be described in general as an "informed and cautious" approach. Where significant risk arises, we will take effective control action to reduce these risks to an acceptable level.

It is also recognised that a higher level of risk may need to be accepted, for example, to generate higher returns from loans and investment. To offset this there are areas where the council will maintain a very cautious approach for example in matters of compliance with the law, and public confidence in the council, supporting the overall "informed and cautious" position on risk.

Within its portfolio of risk Merton has:

- i) Short to medium term low return, low risk cash investment
- ii) Medium to long term investment in CHAS 2013 which is providing sizeable dividends and returns for use of intellectual property, and

<u>Capital Investment Programme - Schemes for Approval 2022-26</u> <u>Annex 1</u>

Department	Revised Budget 2022-23 £000s	Revised Budget 2023-24 £000s	Revised Budget 2024-25 £000s	Indicative Budget 2025-26 £000s
Corporate Services	8,522	5,570	4,755	12,896
Community and Housing	2,530	972	720	690
Children, Schools and Families	6,441	3,400	4,300	3,400
Environment and Regeneration	15,118	8,108	6,174	20,883
Total	32,611	18,050	15,949	37,869

Department	Revised Budget 2022-23 £000s	Revised Budget 2023-24 £000s	Revised Budget 2024-25 £000s	Indicative Budget 2025-26 £000s
Corporate Services				
Facilities Management	1,952	1,675	950	950
Information Technology & Business Systems	3,346	3,195	3,205	2,480
Finance	0	700	0	0
Corporate Items	3,224	0	600	9,466
Total Corporate Services	8,522	5,570	4,755	12,896
Community and Housing				
Adult Social Care	30	0	0	0
Housing	2,360	972	520	280
Libraries	140	0	200	410
Total Community and Housing	2,530	972	720	690
Children, Schools and Families				
Primary School	3,178	2,500	2,500	2,500
Secondary Schools	198	0	0	0
SEN Schools and ARPs	2,658	900	1,800	900
Other	407	0	0	0
Total Children, Schools and Families	6,441	3,400	4,300	3,400
Environmental and Regeneration				
Public Protection and Development	1857	1024	480	465
Street Scene and Waste	993	324	24	16,278
Sustainable Communities	12,267	6,760	5,670	4,140
Total Environmental and Regeneration	15,118	8,108	6,174	20,883
Total Capital	32,611	18,050	15,949	37,869

Please Note:

1. Excludes budget relating to future year announcements of Better Care Fund

2. Excludes indicative budgets relating to future year announcements for Transport for London

and Schools Condition Grant

OSC = Overview and Scrutiny, CYP = Children and Young People, HCOP = Healthier Communities and Older People and SC - Sustainable Communities

FUNDING THE CAPITAL PROGRAMME 2021-26

Annex2

Merton	Capital Programme £000s	Funded by Merton £000s	Funded by grant and capital contributions £000s
2021/22 Current Budget	31,815	9,547	22,268
Potential Slippage c/f	(8,529)	(1,159)	(7,370)
Potential Underspend not slipped into next year	(1,531)	(1,133)	(120)
Total Spend 2021/22	21,754	6,977	14,778
	21,734	0,577	14,770
2022/23 Current Budget	32,611	15,167	17,444
Potential Slippage b/f	8,529	1,159	7,370
2022/23 Revised Budget	41,141	16,327	24,814
Potential Slippage c/f	(8,304)	(2,834)	(5,468)
Potential Underspend not slipped into next year	(2,633)	(2,018)	(615)
Total Spend 2022/23	30,203	11,472	18,730
	1		
2023/24 Current Budget	18,050	11,639	6,413
Potential Slippage b/f	8,304	2,834	5,468
2023/24 Revised Budget	26,354	14,473	11,881
Potential Slippage c/f	(2,911)	(1,621)	(1,289)
Potential Underspend not slipped into next year	(1,472)	(1,057)	(415)
Total Spend 2023/24	21,971	11,794	10,177
2024/25 Current Budget	15,949	10,679	5,270
Potential Slippage b/f	2,911	1,621	1,289
2024/25 Revised Budget	18,860	12,301	6,560
Potential Slippage c/f	(1,584)	(1,134)	(450)
Potential Underspend not slipped into next year	(1,446)	(1,092)	(354)
Total Spend 2024/25	15,830	10,075	5,756
2025/26 Current Budget	37,869	33,639	4,230
Potential Slippage b/f	1,584	1,134	450
2025/26 Revised Budget	39,453	34,773	4,680
Potential Slippage c/f	(1,490)	(1,398)	(91)
Potential Underspend not slipped into next year	(486)	(361)	(125)
Total Spend 2025/26	37,477	33,013	4,464

Detailed Capital Programme 2022-26	Annex 3
---	---------

Department	Priority	Scrutiny	Revised Budget 2022-23	Indicative Budget 2023-24	Indicative Budget 2024-25	Indicative Budget 2025-26
Corporate Services						
Facilities Management						
Other Buildings - Capital Building Works	2	OSC	650	650	650	650
Replacement Boilers	4	OSC	379	0	0	0
Civic Centre Lightning Upgrade	4	OSC	300	0	0	0
Combined Heat and Power (CHP) System Replacement	4	OSC	0	450	0	0
Absorption Chiller Replacement	4	OSC	0	275	0	0
Invest to Save schemes	2	OSC	574	300	300	300
Photovoltanics & Energy Conserv	4	OSC	50	0	0	0
Information Technology & Business Systems						
Customer Contact Programme	2	OSC	1,081	1,000	0	1,000
Robotics Process Automation	2	OSC	55	0	0	0
Web Content Management	2	OSC	90	0	100	0
Environmental Asset Management	2	OSC	240	0	0	0
Revenue and Benefits	2	OSC	700	0	0	0
Capita Housing	2	OSC	0	0	0	120
ePayments Project	2	OSC	0	0	150	0
Children's Safeguarding	2	OSC	125	0	0	0
Planning&Public Protection Sys	2	OSC	0	0	550	0
Kofax Scanning	2	OSC	0	150	0	0
Spectrum Spatial Analyst Repla	2	OSC	0	0	0	200
Parking System	2	OSC	0	175	0	0
Youth Justice IT Systems	2	OSC	0	0	0	100
Transport Management System	2	OSC	150	0	0	0
Replacement SC System	2	OSC	0	1,100	1,000	0
Project General	2	OSC	705	770	1,405	1,060
Network Switch Upgrade	2	OSC	200	0	0	0
Finance						
Financial Systems - e5.5 Project	2	OSC	0	700	0	0
Corporate Items						
Acquisitions Budget	Corporate	OSC	0	0	0	6,785
Capital Bidding Fund	Corporate	OSC	0	0	0	1,000
Multi-Functioning Device (MFC)	2	OSC	0	0	600	0
Westminster Coroners Court	Corporate	OSC	802	0	0	0
Corporate Capital Contingency	Corporate	OSC	0	0	0	1,681
CPO Clarion	5	OSC	2,422	0	0	0
Total Corporate Services			8,522	5,570	4,755	12,896

Please Note:

1. Excludes budget relating to future year announcements of Better Care Fund

2. Excludes indicative budgets relating to future year announcements for Transport for London

OSC = Overview and Scrutiny, CYP = Children and Young People, HCOP = Healthier Communities

Priority

- 1. Maintaining excellent education and skills for all ages and needs.
- 2. Promote a dynamic, connected and inclusive community and economy with safe, vibrant high streets and jobs for our residents.
- 3. Support residents who are most in need and promote the safety and wellbeing of all our communities.
- 4. Ensure a clean and environmentally sustainable borough with inclusive open spaces where people can come together and enjoy a variety of natural life
- 5. Work to make Merton a fairer, more equal borough and support those on lower income by tackling poverty and fighting for quality affordable housing.

Detailed Capital Programme 2022-26 Continued... Annex 3

Department	Priority	Scrutiny	Revised Budget 2022-23 £000s	Revised Budget 2023-24 £000s	Revised Budget 2024-25 £000s	Budget 2025- 26 £000s
Community and Housing						
Adult Social Care						
Telehealth	3	HCOP	30	0	0	0
Housing						
Disabled Facilities Grant	3	SC/HCOP	827	827	520	280
Learning Dsbility Aff Housing	5	SC/HCOP	1,533	145	0	0
Libraries						
West Barnes Library Re-Fit	2	SC	0	0	200	0
Library Capital Refurbishment	2	SC	0	0	0	60
Library Self Service	2	SC	0	0	0	350
Library Management System	2	SC	140	0	0	0
Total Community and Housing			2,530	972	720	690

Department	Priority	Scrutiny	Revised Budget 2022-23 £000s	Revised Budget 2023-24 £000s	Revised Budget 2024-25 £000s	Budget 2025- 26 £000s
Children, Schools and Families						
Primary School						
West Wimb Schools Capital maintenance	1	CYP	65	0	0	0
Hillcross - Schools Capital maintenance	1	CYP	63	0	0	0
Joseph Hood - Schools Capital maintenance	1	СҮР	45	0	0	0
Dundonald School Expansion	1	СҮР	20	0	0	0
Pelham - Schools Capital maintenance	1	СҮР	30	0	0	0
Wimb. Chase - Schools Capital maintenance	1	CYP	35	0	0	0
Bond - Schools Capital maintenance	1	CYP	30	0	0	0
Cranmer - Schools Capital maintenance	1	CYP	45	0	0	0
Haslemere - Schools Capital maintenance	1	CYP	160	0	0	0
Links - Schools Capital maintenance	1	CYP	20	0	0	0
St Marks - Schools Capital maintenance	1	CYP	55	0	0	0
St Marks - Immersive Learning Centre	1	CYP	80	0	0	0
Lonesome - Schools Capital maintenance	1	СҮР	30	0	0	0
Unallocated - Schools Capital maintenance	1	CYP	2,500	2,500	2,500	2,500
Secondary Schools						
Harris Academy Morden - Morden Multi Sport Community Pitch	1	СҮР	135	0	0	0
Raynes Park - Schools Capital maintenance	1	CYP	21	0	0	0
Ricards Lodge - Schools Capital maintenance	1	CYP	22	0	0	0
Rutlish - Schools Capital maintenance	1	CYP	20	0	0	0
SEN Schools and ARPs						
Perseid - Schools Capital maintenance	1	CYP	40	0	0	0
Secondary Autism Unit	1	CYP	1,108	0	0	0
Further SEN Provision	1	CYP	180	0	0	0
Primary ASD base 1-20 places	1	CYP	30	0	0	0
Medical PRU Expansion	1	CYP	400	0	0	0
Whately Avenue New ASD Provision	1	CYP	900	0	0	0
Safety Valve - New SEN Bases	1	CYP	0	900	1,800	900
Other						
Care Leavers Living Accommodation	3	СҮР	132	0	0	0
Care Leavers Drop In Accommodation	3	СҮР	20	0	0	0
Bond Road Family Centre Pmay Equip	1	СҮР	35	0	0	0
Pollards Hill Digital Divide	3	СҮР	220	0	0	0
Total Children, Schools and Families			6,441	3,400	4,300	3,400

Department	Priority	Scrutiny	Revised Budget 2022-23 £000s	Revised Budget 2023-24 £000s	Revised Budget 2024-25 £000s	Budget 2025-26 £000s
Environmental and Regeneration						
Public Protection and Development						
P&D machines for emission-based charging	4	SC	303	0	0	0
Replacement ANPR cameras with air quality / traffic		SC	86	300	300	300
Pay and Display Machines	2	SC	0	0	60	0
Car Park Upgrades	2	SC	526	0	0	0
Rapid Response Cameras	4	SC	41	0	0	45
CCTV cameras and infrastructure upgrade	2	SC	588	554	0	0
Schools ANPR Project		SC	0	0	0	0
CCTV Business Continuity and Resiliance	2	SC	173	0	0	0
5 new permanent cameras per year, and enhanced ne		SC	0	135	100	100
Brangwyn Cresent / Commonside Easte Improvemen	4	SC	52	0	0	0
Willow Lane Bridge BID - Improvement Project 202	4	SC	39	0	0	0
Public Protection and Developm		SC	0	0	0	0
Designing Out Crime	2	SC	50	35	20	20
Street Scene and Waste						
Replacement of Fleet Vehicles	4	SC	551	300	0	1,212
Environmental Improvements - Mechanical Street V		SC	0	0	0	0
Alley Gating Scheme	4	SC	46	24	24	24
Waste SLWP IT & Premises	2	SC	8	0	0	42
Waste Bins	2	SC	13	0	0	0
Replacement of Fleet Vehicles	4	SC	340	0	0	15,000
Street Cleansing Sub Depot	2	SC	35	0	0	0
Sustainable Communities Street Tree Programme	4	SC	60	60	60	60
Street Lighting Replacement Pr	4	SC	290	290	290	290
Traffic Schemes	2	SC SC	150	150	150	150
Surface Water Drainage	2	SC SC	100	100	100	60
Repairs to Footways	2	SC	1,000	1,000	1,000	1,000
Maintain AntiSkid and Coloured Surface	2	SC	60	60	60	1,000
	2	SC SC				
Borough Roads Maintenance		SC SC	1,200	1,200 260	1,200	1,200
Highways bridges & structures	2		944		260	260
Culverts Upgrade	2	SC	488	0	0	0
Street Lighting Wimbledon	4	SC SC	262	0	0	0
S Wimb Bus Area Wayfinding	2		135	0	0	0
Milner Road Improvements	2	SC	140	0	0	0
Motsur Park Station - Acces for All	2	SC	190	500	0	0
Haydons Rd - Access for All	2	SC	0	100	0	0
Cycle access/parking	2	SC	5	40	0	0
Cycle Improve Residential Stre	-	SC	0	0	0	0
Cycle Lane Works Plough Lane	2	SC	210	0	0	0
Morden Park Cycle Path	2	SC	107	0	0	0
Unallocated TfL	2	SC	0	0	0	0
Elmwood Centre Hub	2	SC	65	0	0	0
New Horizon Centre	4	SC	69	0	0	0
Pollards Hill Bus Shelter	2	SC	150	100	0	0
Sandy Lane Public Realm	2	SC	235	0	0	0
Crowded Places-Hostile Vehicl	2	SC	180	0	0	0
Wimbledon Public Realm Implementation	2	SC	901	0	0	0
Haydons Road Public Realm Improvements	2	SC	380	0	0	0
Wimbledon Village Heritage Led Public Realm	2	SC	770	0	0	0
Morden TC Regeneration Match Funding	2	SC	2,000	2,000	2,000	0

Detailed Capital Programme 2022-26 Continued.... Annex 3

- Department	Priority	Scrutiny	Revised Budget 2022-23 £000s	Revised Budget 2023-24 £000s	Revised Budget 2024-25 £000s	Budget 2025- 26 £000s
Environmental and Regeneration						
Crown Creative Knowledge Exchange	2	SC	75	0	0	0
Morden Town Centre Improvements	2	SC	200	0	0	0
Lost Rivers Repairs	2	SC	175	100	0	0
42 Graham Road	2	SC	50	0	0	0
Vacant Premises Upgrade	2	SC	18	0	0	0
Community Centres Energy Saving Lighting	4	SC	35	0	0	0
Wimbledon Park Lake Reservoir Safety	4	SC	204	0	0	0
Watersports Fleet	4	SC	0	0	0	10
New Wimbledon Park lakeview building - including Watersport Centre	4	SC	0	0	0	500
Leisure Centre Plant & Machine	2	SC	250	250	250	250
Parks Investment	4	SC	300	300	300	300
Resurface Tennis Courts (Wimb Pk)	4	SC	150	0	0	0
New interactive water play feature at Wimbledon Park	4	SC	226	0	0	0
Paddling Pools (borough wide) OPTION 1	4	SC	135	0	0	0
Sports Drainage	4	SC	75	75	0	0
Multi Use Sports Area	4	SC	175	175	0	0
Abbey Recreation Ground	4	SC	40	0	0	0
Colliers Wood Rec Ground	4	SC	67	0	0	0
Total Environmental and Regeneration			15,118	8,108	6,174	20,883
Total Capital			32,611	18,050	15,949	37,869

Detailed Capital Programme 2022-26 Continued.... Annex 3

Please Note:

1. Excludes budget relating to future year announcements of Better Care Fund

2. Excludes indicative budgets relating to future year announcements for Transport for London

and Schools Condition Grant

OSC = Overview and Scrutiny, CYP = Children and Young People, HCOP = Healthier Communities and Older People and SC - Sustainable Communities

<u>Growth/(Reductions) proposed Programme 2022-26</u> <u>Annex 4</u>

Department	Revised Budget 2022-23 £000s	Revised Budget 2023-24 £000s	Revised Budget 2024-25 £000s	Indicative Budget 2025-26 £000s
Corporate Services	(550)	325	(8,316)	8,710
Community and Housing	0	0	0	60
Children, Schools and Families	812	1,500	2,400	1,500
Environment and Regeneration	761	190	(1,150)	11,621
Total	1,023	2,015	(7,066)	21,891


Department	Revised Budget 2022-23 £000s	Revised Budget 2023-24 £000s	Revised Budget 2024-25 £000s	Indicative Budget 2025-26 £000s
Corporate Services				
Facilities Management	0	0	0	0
Information Technology & Business Systems	(550)	325	1,150	(756)
Finance	0	0	0	0
Corporate Items	0	0	(9,466)	9,466
Total Corporate Services	(550)	325	(8,316)	8,710
Community and Housing				
Adult Social Care	0	0	0	0
Housing	0	0	0	0
Libraries	0	0	0	60
Total Community and Housing	0	0	0	60
Children, Schools and Families				
Primary School	600	600	600	600
Secondary Schools	0	0	0	0
SEN Schools and ARPs	0	900	1,800	900
Other	212	0	0	0
Total Children, Schools and Families	812	1,500	2,400	1,500
Environmental and Regeneration				
Public Protection and Development	441	470	420	465
Street Scene and Waste	0	0	(300)	11,956
Sustainable Communities	320	(280)	(1,270)	(800)
Total Environmental and Regeneration	761	190	(1,150)	11,621
Total Capital	1,023	2,015	(7,066)	21,891

Indicative Indicative Indicative Indicative Indicative Department Priority Scrutiny Budget Budget Budget Budget Budget 2026-27 2027-28 2028-29 2029-30 2030-31 **Corporate Services** Facilities Management OSC Other Buildings - Capital Building Works 2 650 650 650 650 650 4 OSC Invest to Save schemes 300 300 300 300 300 Information Technology & Business Systems OSC Customer Contact Programme 2 1,000 1,000 0 1,000 0 OSC Aligned Assets 2 90 0 0 0 0 Environmental Asset Management 2 OSC 250 0 0 0 0 Revenue and Benefits 2 OSC 0 0 0 750 0 Capita Housing 2 OSC 0 0 0 0 120 ePayments Project 2 OSC 150 0 0 0 0 Children's Safeguarding 2 OSC 0 125 0 0 0 Planning & Public Protection Sys 2 OSC 0 0 0 550 0 Kofax Scanning 2 OSC 0 0 150 0 0 Spectrum Spatial Analyst Replacement 2 OSC 0 0 0 0 200 2 OSC Parking System 0 175 0 0 0 Ancillary IT Systems 2 OSC 50 0 0 0 0 2 OSC Youth Justice IT Systems 0 0 0 100 0 2 OSC Payroll System 160 0 0 0 0 Transport Management System 2 OSC 150 0 0 0 0 Replacement SC System 2 OSC 0 0 1,100 1,000 0 SEN Case Management System 2 OSC 170 0 0 0 0 Project General 2 OSC 770 970 1.005 1.405 1.060 Finance 2 OSC Financial Systems - e5.5 Project 0 0 0 700 0 Corporate Items Multi-Functioning Device (MFC) Corporate OSC 0 0 600 0 0 CPO Clarion 5 OSC 0 0 0 6,119 3,460 **Total Corporate Services** 9,759 3,555 3,330 7,030 5,455 Indicative Indicative Indicative Indicative Indicative Budget Department Priority Scrutiny Budget Budget Budget Budget 2026-27 2027-28 2028-29 2029-30 2030-31 **Community and Housing** Housing **Disabled Facilities Grant** 3 SC?HCOP 280 280 280 280 280 Libraries 2 SC Library Capital Refurbishment 235 0 0 201 0 2 Library Self Service SC 0 0 0 0 350 Library Management System 2 SC 0 140 0 0 0 **Total Community and Housing** 655 481 280 280 630 Indicative Indicative Indicative Indicative Indicative Department Priority Scrutiny Budget Budget Budget Budget Budget 2026-27 2027-28 2028-29 2029-30 2030-31 **Children, Schools and Families** Unallocated - Schools Capital maintenance 1 CYP 2,500 2,500 2,500 2,500 2,500 SEN Schools and ARPs Safety Valve - New SEN School 1 CYP 10,300 0 0 0 0 Safety Valve - New SEN Bases CYP 1 0 900 0 0 0 **Total Children, Schools and Families** 13,700 2,500 2,500 2,500 2,500

Indicative Capital Programme 2026-31 Annex 5

Indicative Capital Programme 2026-31 continued Annex 5

Department	Priority	Scrutiny	Indicative Budget 2026-27	Indicative Budget 2027-28	Indicative Budget 2028-29	Indicative Budget 2029-30	Indicative Budget 2030-31
Environmental and Regeneration							
Public Protection and Development							
Replacement ANPR cameras with air quality / traffic sensor enhancements	4	SC	300	300	0	345	345
Pay and Display Machines	2	SC	0	0	0	60	0
Rapid Response Cameras	4	SC	45	0	0	50	50
CCTV Business Continuity and Resilience	2	SC	0	73	0	0	0
5 new permanent cameras per year, and enhanced network connections	2	SC	100	100	100	100	100
Public Protection and Development	2	SC	35	0	0	0	0
Street Scene and Waste							
Replacement of Fleet Vehicles	4	SC	0	575	0	6,475	0
Alley Gating Scheme	2	SC	24	24	24	24	24
Replacement of Fleet Vehicles	4	SC	0	0	0	1,290	0
Sustainable Communities							
Street Tree Programme	4	SC	60	60	60	60	60
Street Lighting Replacement Programme	2	SC	290	290	290	290	290
Traffic Schemes	2	SC	150	150	150	150	150
Surface Water Drainage	2	SC	60	60	60	60	60
Repairs to Footways	2	SC	1,000	1,000	1,000	1,000	1,000
Maintain Anti-Skid and Coloured Surface	2	SC	60	60	60	60	60
Borough Roads Maintenance	2	SC	1,200	1,200	1,200	1,200	1,200
Highways bridges & structures	2	SC	260	260	260	260	260
Water sports Fleet		SC	0	10	0	10	0
New Wimbledon Park lake view building - including Water sport Centre	4	SC	2,000	500	500	0	0
Leisure Centre Plant & Machine	2	SC	250	250	250	250	250
Parks Investment	4	SC	300	300	300	300	300
Total Environmental and Regeneration			6,134	5,212	4,254	11,984	4,149
Total Capital			30,074	11,922	14,064	20,219	10,609





LONDON BOROUGH OF MERTON

TREASURY MANAGEMENT STRATEGY STATEMENT- 2022-23

1. INTRODUCTION

1.1 Background

The Council is required to update and approve its policy framework and strategy for treasury management, annually, to reflect the changing market environment, regulation, and the Council's financial position.

The key issues and decisions are:

- a) To set the Council's Prudential Indicators for 2022/23 to 2025/26
- b) Approve the Minimum Revenue Provision (MRP) policy for 2022/23; and
- c) To agree the Treasury Management Strategy for 2022/23

CIPFA are consulting on the Treasury Management Code of Practice and Prudential Code. While closed, the outcome of the consultation has yet to be published and CIPFA have suggested a soft launch in 2022-23 with full adoption in 2023-24.

The DLUHC are also currently consulting on MRP – consultation to close 8th Feb.

o <u>https://www.gov.uk/government/consultations/changes-to-the-capital-framework-</u> <u>minimum-revenue-provision/consultation-on-changes-to-the-capital-framework-minimum-</u> <u>revenue-provision</u>

In addition to the TMSS Merton's treasury function also reports on mid-year and end of year treasury activities and performance.

The Council has adopted the Chartered Institute of Public Finance and Accountancy (CIPFA) definition of Treasury Management, which is:

"The management of the local authority's investments and cash flows, its banking, money market and capital market transactions; the effective control of the risks associated with those activities; and the pursuit of optimum performance consistent with those risks."

This will include the annual investment strategy, containing the parameters of how the investments are to be managed.

1.2 Statutory Requirement

The Local Government Act 2003 (the Act) as amended and supporting regulations, require the Council to 'have regard to'

- 1. CIPFA Prudential Code
- 2. MHCLG now the DLUHC, MRP and investment guidance
- 3. CIPFA TM Code

The Guidance requires the Council to set out its Treasury strategy for borrowing and to prepare an Annual Investment Strategy.

CIPFA Prudential Code-

On the 20 December 2021 CIPFA has published the new Prudential Code for Capital Finance in Local Authorities (Prudential Code) and Treasury Management in the Public Services Code of Practice and Cross-Sectoral Guidance Notes (the Treasury Management Code).

These two statutory and professional codes are important regulatory elements of the capital finance framework in which local authorities operate. Local authorities are required by regulation to 'have regard to' their provisions.

The new Codes will have a 'soft' launch of provisions for the 2022-23 financial year, ie, where possible local authorities should make their best endeavours to adhere to their provisions and not undertake any new investments that would not be consistent with the changes and will be fully implemented in the 2023/24 financial year.

1.3 **Balanced Budget Requirement**

Section 33 of the Local Government Finance Act 1992 requires the Council to set a balanced budget. This means that cash raised during the year will meet cash expenditure. Part of the treasury management function is to ensure that this cash flow is adequately planned, with cash being available when it is needed. Cash yet to be used are invested in low risk and good credit quality counterparties or instruments with the consideration first for security and liquidity ahead of vield.

The other main function of treasury management is the funding of the Council's capital plans. These capital plans provide a guide to the long or short-term borrowing need of the Council, essentially the longer term cashflow planning, to ensure that the Council can meet its capital spending obligations. The management of longer term cash may involve arranging long or short dated loans, or using longer term cashflow surpluses. Subject to S151 Officer's approval, any debt previously drawn may be restructured or repaid to meet the Council's risk or cost objectives.

1.4 Treasury Management Strategy for 2022/23

The strategy for 2022/23 covers two main areas:

1. **Capital Programme**

- To determine the Council's capital plans and prudential indicators for 2022/23 to 2025/26; •
- To approve the Minimum Revenue Provision (MRP) policy.

2. **Treasury Management Programme**

- To agree the Council's treasury management strategy for 2022/23 •
- current treasury position as at December 2021;
- treasury indicators which limit the treasury risk and activities of the Council:
- prospects for interest rates;
- borrowing strategy;
- policy on borrowing in advance of need;
- debt rescheduling and early repayment of debt review;
- Annual Investment Strategy and alternative investment instruments (Policy on new • lending and borrowing instruments);
- creditworthiness policy;
- Treasury Management Practices (Appendix 4);and
- cash flow policy
- the policy on use of external service providers Page 77

These elements cover the requirements of the Local Government Act 2003, the CIFPA Prudential Code, the Communities and Local Government (CLG) MRP Guidance, the CIPFA Treasury Management Code and the CLG Investment Guidance.

2. CAPITAL PRUDENTIAL INDICATORS 2022/23 – 2025/26

The Council is required to calculate various indicators for the next three years. The aim of prudential indicators is to ensure that the Council's capital investment plans are affordable, prudent and sustainable. The prudential indicators are calculated for the Medium Term Financial Strategy (MTFS) period and are linked to the CIPFA Prudential Code and TM Code of Practice. The indicators relate to capital expenditure, external debt and treasury management.

The Council will monitor performance against the indicators and prepare indicators based on the Statement of Accounts (SoA) at year end. Actuals are calculated from the SoAs with estimates based on the Capital programme.

2.1 Capital Expenditure

The Council's capital expenditure plans are fundamental to its treasury management activity. The output of the capital expenditure plans is reflected in prudential indicators, which are designed to provide Council members an overview and confirm the impact of capital expenditure plans.

This indicator is a summary of the Council's capital expenditure plans, both those agreed previously, and those forming part of this budget cycle as reported in the MTFS. Environment and Regeneration figures include projects relating to Public Health programmes however these are fully funded and have no impact on the council's net financing need for the year or borrowing requirement

Please find below the capital	2021/22	2022/23	2023/24	2024/25	2025/26
expenditure forecast.Capital	Estimate	Estimate	Estimate	Estimate	Estimate
Forecast	£'000	£'000	£'000	£'000	£'000
Corporate Services	2,565	9,152	7,816	4,995	12,753
Community & Housing	1,271	2,041	1,054	655	712
Children Schools & Families	6,360	6,061	3,852	4,030	3,418
Environment & Regeneration	11,559	12,950	9,249	6,150	20,594
Total	21,754	30,203	21,971	15,830	37,477

The above financing need excludes other long-term liabilities, such as PFI and leasing arrangements which already include borrowing instruments.

The table below shows how the capital expenditure plans are being financed by revenue or capital resources. A shortfall of resources means a borrowing need. The capital programme expenditure figures used in calculating the financing costs have been adjusted for slippage in the programme as at December 2021

Capital Expenditure	2021/22 Estimate £'000	2022/23 Estimate £'000	2023/24 Estimate £'000	2024/25 Estimate £'000	2025/26 Estimate £'000
Capital Budget	26,872	32,611	18,050	15.949	37,869
Slippage*	(5,118)	(2,408)	3,921	(120)	(392)
Leasing Budgets	0	0	0	(600)	0
Total Capital Expenditure	21,754	30,203	21,971	15,230	37,477
Financed by:					
Capital Receipts	1,856	900	900	900	500
Capital Grants & Contributions	14,778	18,730	10,177	5,756	4,464
Capital Reserves	0	0	0	0	0
Revenue Provisions	3,500	167	50	56	55
Other Financing Sources	0	0	0	0	0
Net financing need for the year (a)	1,621	10,406	10,844	8,518	32,458

* Includes finance lease expenditure table in Treasury Management Strategy which excludes this expenditure.

2.2 The Council's Borrowing Need (the Capital Financing Requirement)

The second prudential indicator, Capital Financing Requirement (CFR), is the total historical outstanding capital expenditure which has not yet been paid for from either revenue or capital resources. In other words, a measure of the Council's underlying borrowing need. Any capital expenditure above, which has not immediately been paid for, will increase the CFR.

The CFR includes any other long-term liabilities like PFI schemes and finance leases which have been brought onto the balance sheet. Whilst this increases the CFR, and therefore the Council's borrowing requirement, it should be noted that these types of scheme include a borrowing facility and so the Council is not required to separately borrow for these schemes.

The 2021/22 forecast movement in CFR shows a decrease of £4.26 million because MRP is greater than the net financing need for the year (cap ex table v CFR table).

The 2022/23 forecast capital outturn of £30.2m, 2023/24 of £22.0m, 2024/25 of £15.2m and 2025/26 of £37.5m are based on best estimates which may slip due to unforeseen circumstances and the nature of large projects and the level of grant income. Also, fees and charges for the Council may change.

Based on current forecasts the earliest the Council may borrow is in 2024/25 in anticipation for 2025/26. However, the Council can borrow in advance of need if rates are likely to rise and borrowing becomes a lot more advantageous than it would be.

	2020/21 Actual	2021/22 Estimate	2022/23 Estimate	2023/24 Estimate	2024/25 Estimate	2025/26 Estimate
	£'000	£'000	£'000	£'000	£'000	£'000
Capital Financing Requirement						
CFR b/f	173,583	167,459	162,566	175,452	177,304	174,015
Total CFR c/f	167,459	162,566	175,452	177,304	174,015	193,462
Movement in CFR	(6,123)	(4,893)	12,886	1,852	(3,289)	19,447
Movement in CFR represented by						
Net financing need for the year (above)	451	1,621	10,406	10,844	8,518	32,458
Less Capital MRP/VRP	(4,855)	(4,841)	(4,960)	(5,863)	(6,909)	(7,786)
Less Other MRP/VRP - leasing and PFI	(817)	(695)	(682)	(697)	(2,223)	(2,486)
Less Other MRP/VRP - PFI - Termination	(844)	(905)	(970)	(1,040)	(1,114)	(1,194)
Less Other financing movements						
Adjustment of PFI Liability						
Adjustment of Leasing Liability*	(59)	(73)	9,092	(1,392)	(1,560)	(1,544)
Adjustment of MRP						
Movement in CFR	(6,123)	(4,893)	12,886	1,852	(3,289)	19,447

The Council is asked to approve the CFR projections in the following table:

* Figures include the estimated impact of IFRS 16 as CIPFA is still releasing guidance on lease treatment

Actual and estimates of the ratio of financing costs to net revenue stream

This indicator identifies the trend in the cost of capital (borrowing and other long-term obligation costs net of investment income) against the net revenue stream. The indicator shows the proportion of the income received from Council tax, Revenue Support Grant (RSG) and National Non-Domestic Rate (NNDR) and some specific grants that is spent on paying the borrowing associated with delivery of capital investment (interest charges of long-term borrowing).

The table below shows the monetary values, ratio and includes leasing costs

	2020/21 Actual £'000	2021/22 Estimate £'000	2022/23 Estimate £'000	2023/24 Estimate £'000	2024/25 Estimate £'000	2025/26 Estimate £'000
Net Revenue Financing Costs	1,145	1,006	10,303	(1,388)	(5,491)	(5,462)
Net Revenue Stream	174,300	164,363	167,305	164,568	169,187	172,414
Ratio of Financing Costs to Net Revenue Stream (Non HRA)	0.66%	0.61%	6.16%	(0.84)%	(3.25)%	(3.17)%

Estimates of the incremental impact of capital investment decisions on council tax

The table below shows the incremental impact of changes in the capital programme (incorporating the effects of changes in treasury forecasts and investment decisions) on the Band D council tax.

	2020/21 Actual £	2021/22 Estimate £	2022/23 Estimate £	2023/24 Estimate £	2024/25 Estimate £	2025/26 Estimate £
Incremental Change in Net Revenue Financing Costs (£000)	1,266	(139)	9,297	(11,691)	(4,103)	29
Council Tax Base	75,990	74,220	75,755	76,716	77,100	77,485
Incremental Impact on Council Tax - Band D (£)	16.66	(1.88)	122.72	(152.39)	(53.22)	0.38
Council Tax - Band D (£)	1,276.92	1,340.72	1,380.87	1,408.48	1,436.64	1,465.37

3. MINIMUM REVENUE PROVISION (MRP) POLICY STATEMENT

The Council is required to pay off an element of the accumulated General Fund capital spend each year (the CFR) through a revenue charge (the MRP), although it is also allowed to undertake additional voluntary payments if required (voluntary revenue provision - VRP). The Council has not made any provision for VRP in its capital expenditure.

From 1 April 2008 for all unsupported borrowing (including PFI and finance leases) the MRP policy will be based on the asset life Method – CLG regulations (option 3).

This option will be applied for any expenditure capitalised under a capitalisation direction. It should be noted that this option provides for a reduction in the borrowing need over the approximate life of the asset.

The Council is required to have regard for the Local Government Involvement in Health Act 2007. This amended the Local Government Act 2003 enabling the Secretary of State to issue guidance on accounting practices and thus on MRP. Also, the Local Authorities (Capital Finance and Accounting) (England) Regulations 2003 (as amended) specifies that "A local authority shall determine for the current financial year an amount of minimum revenue provision which it considers to be prudent". Any MRP implications on how the Council will pay for unfinanced capital assets through revenue will be included in the MRP policy.

The table below details the basis of the MRP calculation for all unfinanced capital expenditure incurred on or after 1 April 2008.

	(Years)
Assets valued over £1m	
Buildings	50
Mechanical & Electrical and External	20
Assets valued under £1m	
Buildings	40
Infrastructure (roads etc)	25
15 Year Asset	15
10 Year Asset	10
Computer software	4 and 5
Computer hardware	4 and 5
Large vehicles – e.g. buses, RCVs	7
Small vehicles – e.g. cars, vans	5
Other equipment e.g. CCTV	4 and 5

MRP years where there is no depreciation equivalent	
Land	50
Equity	20
Revenue Expenditure Funded by capital Under Statute e.g. Redundancy costs	20

4. TREASURY MANAGEMENT STRATEGY

4.1 The Prospects for Interest Rates and Economic Forecasts

The Council has appointed Link Group as its treasury advisor and part of their service is to assist the Council to formulate a view on interest rates. Link provided the following forecasts on 8 ^{November} 2021. These are forecasts for PWLB certainty rates, gilt yields plus 80 bps.

No change to the LINK forecast following the base rate increase on the 16 December 2021

Link Group Interest Ra	te View	20.12.21												
	Dec-21	Mar-22	Jun-22	Sep-22	Dec-22	Mar-23	Jun-23	Sep-23	Dec-23	Mar-24	Jun-24	Sep-24	Dec-24	Mar-25
BANK RATE	0.25	0.25	0.50	0.50	0.50	0.75	0.75	0.75	0.75	1.00	1.00	1.00	1.00	1.25
3 month ave earnings	0.20	0.30	0.50	0.50	0.60	0.70	0.80	0.90	0.90	1.00	1.00	1.00	1.00	1.00
6 month ave earnings	0.40	0.50	0.60	0.60	0.70	0.80	0.90	1.00	1.00	1.10	1.10	1.10	1.10	1.10
12 month ave earnings	0.70	0.70	0.70	0.70	0.80	0.90	1.00	1.10	1.10	1.20	1.20	1.20	1.20	1.20
5yr PWLB	1.40	1.50	1.50	1.60	1.60	1.70	1.80	1.80	1.80	1.90	1.90	1.90	2.00	2.00
10 yr PWLB	1.60	1.70	1.80	1.80	1.90	1.90	2.00	2.00	2.00	2.10	2.10	2.10	2.20	2.30
25 yr PWLB	1.80	1.90	2.00	2.10	2.10	2.20	2.20	2.20	2.30	2.30	2.40	2.40	2.50	2.50
50 yr PWLB	1.50	1.70	1.80	1.90	1.90	2.00	2.00	2.00	2.10	2.10	2.20	2.20	2.30	2.30

Our forecast for Bank Rate includes four increases, one in quarter 2 of 2022 to 0.50%, then quarter 1 of 2023 to 0.75%, quarter 1 of 2024 to 1.00% and, finally, one in quarter 1 of 2025 to 1.25%.

• Medium and long-dated gilt yields and, therefore, PWLB rates, have fallen sharply over the last two months, particularly at the very long end where differentials between 50 and 25 years have widened out during December to 35bps. This is thought to probably be due to demand by pension funds seeking to finalise their portfolio positions at the 31 December year end, as well as a reflection of bond purchase activity in other developed economy markets. We have assumed this is a temporary anomaly which will work its way out of the system during the first quarter of 2022 and restore the average differential of around 20 bps between 25 and 50-year rates: the latter rising back up to more normal levels.

• Our forecasts for medium and long rates have edged down by 20-30bp; this reflects the shock that Omicron has sent through financial markets at a time when confidence had been rising that the threat from Covid was passing. In addition, there has been a fall in inflation expectations now that the Fed has finally woken up as to how strongly inflationary pressures have risen in the US and the need to counter these by several interest rate increases in 2022 and beyond. The Bank of England has also started to take action to counter the threat of inflation by implementing a Bank Rate increase last week

• LIBOR and LIBID rates will cease from the end of 2021. In the October edition of CityWatch, we outlined how these rates are expected to be replaced. In the meantime, our forecasts are based on expected average earnings by local authorities for 3 to 12 months.

• Our forecasts for average earnings are averages i.e., rates offered by individual banks may differ significantly from these averages, reflecting their different needs for borrowing short-term cash at any one point in time.

Significant risks to the forecasts

- Labour and supply shortages prove more enduring and disruptive and depress economic activity.
- Mutations of the virus render current vaccines ineffective, and tweaked vaccines to combat these mutations are delayed, resulting in further national lockdowns or severe regional restrictions.

- The Monetary Policy Committee acts too quickly, or too far, over the next three years to raise Bank Rate and causes UK economic growth, and increases in inflation, to be weaker than we currently anticipate.
- The Monetary Policy Committee tightens monetary policy too late to ward off building inflationary pressures.
- > The Government acts too quickly to cut expenditure to balance the national budget.
- UK / EU trade arrangements if there was a major impact on trade flows and financial services due to complications or lack of co-operation in sorting out significant remaining issues.
- German general election in September 2021. Germany faces months of uncertainty while a new coalition government is cobbled together after the indecisive result of the election. Once that coalition is formed, Angela Merkel's tenure as Chancellor will end and will leave a hole in overall EU leadership.
- > Longer term US treasury yields rise strongly and pull gilt yields up higher than forecast.
- Major stock markets e.g., in the US, become increasingly judged as being over-valued and susceptible to major price corrections. Central banks become increasingly exposed to the "moral hazard" risks of having to buy shares and corporate bonds to reduce the impact of major financial market selloffs on the general economy.
- Geopolitical risks, for example in Iran, North Korea, but also in Europe and Middle Eastern countries; on-going global power influence struggles between Russia/China/US. These could lead to increasing safe-haven flows.
- > The balance of risks to the UK economy: -
- The overall balance of risks to economic growth in the UK is now to the downside, including residual risks from Covid and its variants - both domestically and their potential effects worldwide.

A SUMMARY OVERVIEW OF THE FUTURE PATH OF BANK RATE

- Last month the Bank of England became the first major western central bank to put interest rates up in this upswing in the current business cycle in western economies as recovery progresses from the Covid recession of 2020.
- The next increase in Bank Rate could be in February or May, dependent on how severe an impact there is from Omicron.
- If there are lockdowns in January, this could pose a barrier for the MPC to putting Bank Rate up again as early as 3rd February.
- With inflation expected to peak at around 6% in April, the MPC may want to be seen to be active in taking action to counter inflation on 5th May, the release date for its Quarterly Monetary Policy Report.
- The December 2021 MPC meeting was more concerned with combating inflation over the medium term than supporting economic growth in the short term.

- Bank Rate increases beyond May are difficult to forecast as inflation is likely to drop sharply in the second half of 2022.
- However, the MPC will want to normalise Bank Rate over the next three years so that it has its main monetary policy tool ready to use in time for the next down-turn; all rates under 2% are providing stimulus to economic growth.
- We have put year end 0.25% increases into Q1 of each financial year from 2023 to recognise this upward bias in Bank Rate but the actual timing in each year is difficult to predict.
- Covid remains a major potential downside threat in all three years as we ARE likely to get further mutations.
- How quickly can science come up with a mutation proof vaccine, or other treatment, and for them to be widely administered around the world?
- Purchases of gilts under QE ended in December. Note that when Bank Rate reaches 0.50%, the MPC has said it will start running down its stock of QE

Forecasts for PWLB rates and gilt and treasury yields

As the interest forecast table for PWLB certainty rates above shows, there is likely to be a steady rise over the forecast period, with some degree of uplift due to rising treasury yields in the US. There is likely to be **exceptional volatility and unpredictability in respect of gilt yields and PWLB rates** due to the following factors: -

- How strongly will changes in gilt yields be correlated to changes in US treasury yields (see below). Over 10 years since 2011 there has been an average 75% correlation between movements in US treasury yields and gilt yields. However, from time to time these two yields can diverge. Lack of spare economic capacity and rising inflationary pressures are viewed as being much greater dangers in the US than in the UK. This could mean that central bank rates will end up rising earlier and higher in the US than in the UK if inflationary pressures were to escalate; the consequent increases in treasury yields could well spill over to cause (lesser) increases in gilt yields. There is, therefore, an upside risk to forecasts for gilt yields due to this correlation. The Link Group forecasts have included a risk of a 75% correlation between the two yields.
- Will the Fed take action to counter increasing treasury yields if they rise beyond a yet unspecified level?
- Would the MPC act to counter increasing gilt yields if they rise beyond a yet unspecified level?
- How strong will inflationary pressures actually turn out to be in both the US and the UK and so put upward pressure on treasury and gilt yields?
- How will central banks implement their new average or sustainable level inflation monetary policies?
- How well will central banks manage the withdrawal of QE purchases of their national bonds i.e., without causing a panic reaction in financial markets as happened in the "taper tantrums" in the US in 2013?
- Will exceptional volatility be focused on the short or long-end of the yield curve, or both?

The forecasts are also predicated on an assumption that there is no break-up of the Eurozone or EU within the forecasting period, despite the major challenges that are looming up, and that there are no major ructions in international relations, especially between the US and China / North Korea and Iran, which have a major impact on international trade and world GDP growth.

Gilt and treasury yields

Since the start of 2021, there has been a lot of volatility in gilt yields, and hence PWLB rates. During the first part of the year, US President Biden's, and the Democratic party's, determination to push through a \$1.9trn (equivalent to 8.8% of GDP) fiscal boost for the US economy as a recovery package from the Covid pandemic was what unsettled financial markets. However, this was in addition to the \$900bn support package already passed in December 2020. This was then followed by additional Democratic ambition to spend \$1trn on infrastructure, which has just been passed by both houses, and an even larger sum on an American families plan over the next decade; this is still caught up in Democrat / Republican haggling. Financial markets were alarmed that all this stimulus was happening at a time when: -

- 1. A fast vaccination programme has enabled a rapid opening up of the economy.
- 2. The economy has been growing strongly during 2021.
- 3. It started from a position of little spare capacity due to less severe lockdown measures than in many other countries.
- 4. And the Fed was still providing stimulus through monthly QE purchases.

These factors could cause an excess of demand in the economy which could then unleash strong inflationary pressures. This could then force the Fed to take much earlier action to start increasing the Fed rate from near zero, despite their stated policy being to target average inflation.

At its 3rd November Fed meeting, the Fed decided to make a start on tapering QE purchases with the current \$80bn per month of Treasury securities to be trimmed by \$10bn in November and a further \$10bn in December. The \$40bn of MBS purchases per month will be trimmed by \$5bn in each month. If the run-down continued at that pace, the purchases would cease entirely next June but the Fed has reserved the ability to adjust purchases up or down. This met market expectations. These purchases are currently acting as downward pressure on treasury yields and so it would be expected that Treasury yields would rise as a consequence over the taper period, all other things being equal.

However, on the inflation front it was still insisting that the surge in inflation was "largely" transitory. In his post-meeting press conference, Chair Jerome Powell claimed that "the drivers of higher inflation have been predominantly connected to the dislocations caused by the pandemic" and argued that the Fed's tools cannot address supply constraints. However, with the Fed now placing major emphasis on its mandate for ensuring full employment, (besides containing inflation), at a time when employment has fallen by 5 million and 3 million have left the work force, resignations have surged due to the ease of getting better paid jobs and so wage pressures have built rapidly. With wage growth at its strongest since the early 1980s, inflation expectations rising and signs of a breakout in cyclical price inflation, particularly rents, the FOMC's insistence that this is still just a temporary shock "related to the pandemic and the reopening of the economy", does raise doubts which could undermine market confidence in the Fed and lead to higher treasury yields.

As the US financial markets are, by far, the biggest financial markets in the world, any upward trend in treasury yields will invariably impact and influence financial markets in other countries. Inflationary pressures and erosion of surplus economic capacity look much stronger in the US compared to those in the UK, which would suggest that Fed rate increases eventually needed to suppress inflation, are likely to be faster and stronger than Bank Rate increases in the UK. This is likely to put upward pressure on treasury yields which could then spill over into putting upward pressure on UK gilt yields.

The balance of risks to medium to long term PWLB rates: -

• There is a balance of upside risks to forecasts for medium to long term PWLB rates.

- A new era a fundamental shift in central bank monetary policy
- One of the key results of the pandemic has been a fundamental rethinking and shift in monetary policy by major central banks like the Fed, the Bank of England and the ECB, to tolerate a higher level of inflation than in the previous two decades when inflation was the prime target to bear down on so as to stop it going <u>above</u> a target rate. There is now also a greater emphasis on other targets for monetary policy than just inflation, especially on 'achieving broad and inclusive "maximum" employment in its entirety' in the US, before consideration would be given to increasing rates.
- The Fed in America has gone furthest in adopting a monetary policy based on a clear goal of allowing the inflation target to be symmetrical, (rather than a ceiling to keep under), so that inflation averages out the dips down and surges above the target rate, over an unspecified period of time.
- The Bank of England has also amended its target for monetary policy so that inflation should be 'sustainably over 2%' before starting on raising Bank Rate and the ECB now has a similar policy.
- For local authorities, this means that investment interest rates and very short term PWLB rates will not be rising as quickly or as high as in previous decades when the economy recovers from a downturn and the recovery eventually runs out of spare capacity to fuel continuing expansion.
- Labour market liberalisation since the 1970s has helped to break the wage-price spirals that fuelled high levels of inflation and has now set inflation on a lower path which makes this shift in monetary policy practicable. In addition, recent changes in flexible employment practices, the rise of the gig economy and technological changes, will all help to lower inflationary pressures.
- Governments will also be concerned to see interest rates stay lower as every rise in central rates will add to the cost of vastly expanded levels of national debt; (in the UK this is £21bn for each 1% rise in rates). On the other hand, higher levels of inflation will help to erode the real value of total public debt.

Investment and borrowing rates

- Investment returns are expected to improve in 2022/23. However, while markets are pricing in a series of Bank Rate hikes, actual economic circumstances may see the MPC fall short of these elevated expectations.
- Borrowing interest rates fell to historically very low rates as a result of the COVID crisis and the quantitative easing operations of the Bank of England and still remain at historically low levels. The policy of avoiding new borrowing by running down spare cash balances has served local authorities well over the last few years.
- On 25.11.20, the Chancellor announced the conclusion to the review of margins over gilt yields for PWLB rates which had been increased by 100 bps in October 2019. The standard and certainty margins were reduced by 100 bps but a prohibition was introduced to deny access to borrowing from the PWLB for any local authority which had purchase of assets for yield in its three-year capital programme. The current margins over gilt yields are as follows: -.
 - **PWLB Standard Rate** is gilt plus 100 basis points (G+100bps)
 - PWLB Certainty Rate is gilt plus 80 basis points (G+80bps)
 - PWLB HRA Standard Rate is gilt plus 100 basis points (G+100bps)
 - PWLB HRA Certainty Rate is gilt plus 80bps (G+80bps)
 - Local Infrastructure Rate is gilt plus 60bps (G+60bps)

- Borrowing for capital expenditure. Our long-term (beyond 10 years), forecast for Bank Rate is 2.00%. As some PWLB certainty rates are currently below 2.00%, there remains value in considering long-term borrowing from the PWLB where appropriate. Temporary borrowing rates are likely, however, to remain near Bank Rate and may also prove attractive as part of a balanced debt portfolio. In addition, there are also some cheap alternative sources of long-term borrowing if an authority is seeking to avoid a "cost of carry" but also wishes to mitigate future re-financing risk. (*Amend as appropriate*).
- While this authority will not be able to avoid borrowing to finance new capital expenditure, to replace maturing debt and the rundown of reserves, (*amend as appropriate*), there will be a *cost of carry*, (the difference between higher borrowing costs and lower investment returns), to any new borrowing that causes a temporary increase in cash balances.

4.2 Borrowing Strategy

Current Borrowing Portfolio Position

The following table shows the CFR as at December 2021 against the gross debt position of the Council. The gross debt includes other long-term liabilities like PFI and finance lease obligations. Gross debt should not exceed CFR in the medium to long-term.

Narrative	2021/22 Estimate £000s	2022/23 Estimate £000s	2023/24 Estimate £000s	2024/25 Estimate £000s	2025/2026 Estimate £000s
External Debt at 1 April	111,010	109,010	108,700	95,000	82,500
Expected change in Debt (repayment and new debt)	(2,000)	(310)	(13,700)	(12,500)	25,728
Closing External Debt	109,010	108,700	95,000	82,500	108,228
Closing Balance PFI	16,010	15,328	14,630	12,407	9,921
Closing Partial termination Balance PFI	10,015	9,045	8,005	6,891	5,697
Total PFI	26,025	24,373	22,635	19,298	15,618
Closing Balance Finance Leases	1,110	10,202	8,810	7,250	5,706
Actual Gross Debt at 31 March	136,145	143,275	126,445	109,048	129,551
Capital Financing Requirement (CFR)	162,566	175,452	177,304	174,015	193,462
(Under)/over Borrowing	(26,421)	(32,177)	(50,859)	(64,967)	(63,911)

* Figures include the estimated impact of IFRS 16 - please note some of the guidance in relation to IFRS 16 is still being finalised contingencies have been added to figures to provide the best estimate possible at the time of compilation

The table contained in section 4.2 shows the CFR forecast for 2021/22 to 2025/26. The Council is currently maintaining an under-borrowed position. This means that the capital borrowing need (the Capital Financing Requirement), has not been fully funded with loan debt as cash supporting the Council's reserves, balances and cash flow has been used as a temporary measure. This strategy is prudent as investment returns are low and counterparty risk is still an issue that needs to be considered.

Against this background and the risks within the economic forecast, caution will be adopted with the 2022/23 treasury operations. The Director of Corporate Services will monitor interest rates in financial markets and adopt a pragmatic approach to changing circumstances:

PFI and finance lease portion of the CFR will not be funded by additional loan. Capital forecasts relating to 2022/23, 2023/24, 2024/25 and 2025/26 are very much subject to change at this stage.

The Council's decision to use internal borrowing is prudent as it eliminates the revenue cost of carry as investment returns remain low, there is sometimes slippage on capital programme budgets and counterparty risks remain to a degree. The Council can fund its entire borrowing requirement now if this is affordable. In which case, borrowing will be up to CFR.

The borrowing strategy to temporarily finance its capital programme, led the Council to consider setting a minimum amount of projected liquid cash of £30m. This means that cash outflows for capital purposes would primarily be met from cash investments until £10m was reached, and only at that point, would external borrowing be undertaken. However if interest rates are advantageous for long-term loans, then the Council will borrow in advance of need or where interest rates are expected to rise significantly and quickly.

The Council will continue to review, throughout the year, its options around higher and lower levels of cash-backed balances.

4.3 Treasury Indicators: Limits to Borrowing Activity

Operational Boundary - this is the limit beyond which external borrowing is not normally expected to exceed. (The most likely prudent view, not the worst case scenario. Maximum level of external debt projected – Cipfa)

Operational Boundary	2021/22 Estimate £000s	2022/23 Estimate £000s	2023/24 Estimate £000s	2024/25 Estimate £000s	2025/2026 Estimate £000s
Capital Financing Requirement	162,566	175,452	177,304	174,015	193,462
Other Long Term Liabilities	31,510	29,872	28,144	24,813	88,735
Operational Boundary (Borrowing)	194,076	205,324	205,448	198,828	282,197

Authorised Limit for External Borrowing

This is the statutory limit determined under section 3 (1) of the Local Government Act 2003. It represents a limit beyond which external borrowing must not go over in the 3 years, and this limit when set is to be revised annually by Council. It reflects the level of external borrowing which, while not desired, could be afforded in the short-term, but is not sustainable in the longer term. (The operational boundary, plus headroom for unusual cash movements – CIPFA)

The Council is asked to approve the following authorised limit:

	2021/22 Estimate £000s	2022/23 Estimate £000s	2023/24 Estimate £000s	2024/25 Estimate £000s	2025/26 Estimate £000s
Borrowing	192,566	205,452	207,304	204,015	223,462
Other Long Term Liabilities	36,510	34,872	33,144	29,813	93,735
Authorised Limit	229,076	240,324	240,448	233,828	317,197

Members are required to note that these authorised limits show the gross maximum borrowing for the year and, in year regulatory accounting changes which may affect the level of debt in the balance sheet as well as allow for any potential overdraft position and short-term borrowing for cashflow purposes. All of which will be counted against the overall borrowing. The authorised limit also provides headroom for any debt rescheduling which may occur during the year and any borrowing in advance of need.

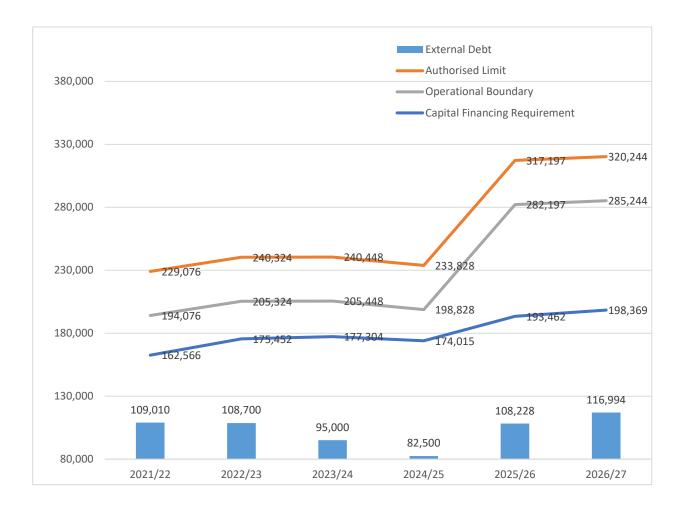
4.4 Treasury Management Limits on Activity

The table below shows the debt related treasury activity limits.

Members are asked to note that the maturity structure guidance changed in The Prudential Code 2017 guidance notes for Lenders Option Borrowers Option (LOBO) Loans, the maturity dates is now deemed to be the next call date. The maturity of borrowing should be determined by reference to the earliest date on which the lender can require payment.

	Maturity Structure of borrowing 2021/22				
	Actual November 2021	Lower	Upper	Value £'000	
less than 1 year	0.00%	0%	60%	0	
1 to 2 years	0.28%	0%	60%	310	
2 years to 5 years	24.03%	0%	60%	26,200	
5 years to 10 years	4.13%	0%	80%	4,500	
10 years to 20 years	11.47%	0%	100%	12,500	
20 years to 30 years	18.81%	0%	100%	20,500	
30 years to 40 years	22.93%	0%	100%	25,000	
40 years to 50 years	18.35%	0%	100%	20,000	
Total	100.00%			109,010	

As interest rates begin to rise, it may be beneficial for the Council to go into some variable rate investments to avoid being locked into long-term investments at low rates in a period of rising interest rates or shorter duration borrowing to gain advantage of low rates.



4.5 Interest rate exposure is mitigated as much as possible by keeping up with publications and notifications the Local Authority receives on a regular basis.

Local Indicators

In setting the indicators below, the Council has taken into consideration investment risks and returns.

The table below shows target borrowing and investment rates

	2021/22 Estimate %	2022/23 Estimate %	2023/24 Estimate %	2024/25 Estimate %	2025/26 Estimate %
Average Investment Target Return	0.20%	0.20%	0.25%	0.30%	0.40%
Average Investment Target – Property Fund	4.0%	4.0%	4.0%	3.40%	3.50%
Long Term Borrowing Target Current Portfolio	5.50%	5.50%	5.50%	5.50%	5.50%

The average investment target return above is based on the expected target return for the stated periods.

4.6 Policy on Borrowing in Advance of Need

London Borough of Merton will not borrow more than, or in advance of its need, purely in order to profit from the investment of the extra sums borrowed.

Any decision to borrow in advance will be within forward approved CFR estimates, and will be considered carefully to ensure that value for money can be demonstrated and that the Council can ensure the security of such funds.

4.7 Debt Rescheduling

On any restructuring of debt, the savings will need to be considered in the light of the current treasury position and the size of the cost of debt repayment (premiums incurred).

The reasons for any rescheduling to take place will include:

- the generation of cash savings and / or discounted cash flow savings;
- helping to fulfil the treasury strategy;

• enhance the balance of the portfolio (amend the maturity profile and/or the balance of volatility).

The likely method of restructuring the debt portfolio will be by new loans from PWLB.

4.8 Borrowing Options

The Council will use a number of borrowing sources. These include the Public Works Loans Board, Market loans, Municipal Bond Agency (MBA), Retail Bonds, Loans from other Local Authorities and temporary loans.

4.9 Changes Which May Affect Treasury Management

- Future Regulatory Changes to Money Market Fund Valuation

- Proposed Changes to Leasing

Future changes to accounting for leasing will increase CFR and therefore MRP but there will be compensating adjustments to the cost of services so the overall impact is presentational with no effect on the General Fund. It is anticipated that there may be some impact on both capital and revenue expenditure and the changes will require all leases to be included on the balance sheet and be measured on PV of future lease payments. The new lease standard (IFRS 16) si scheduled to be adopted in 2022-23.

Environmental, Social and Governance (ESG)

Merton Council declared the Climate emergency policy in July 2019 and aims to become carbon neutral on Council's buildings and services by 2030. When it comes to Treasury management Merton will take ESG issues into consideration when investing cash in the money markets, speaking to potential counterparties about what they offer within the parameters of the Authority's counterparty criteria and the requirement of the MHCLG Investment Guidance to prioritise security, liquidity before yield in that order or importance.

In terms of typical local authority investments there isn't a wide range of products in this area at the moment, although we expect to see more banks and funds providing specific products over the coming years. As this area continues to develop and become more prominent the council will continue to monitor it and make best use of ESG opportunities when they become available.

5. ANNUAL INVESTMENT STRATEGY

5.1 Investment Policy

London Borough of Merton's investment policy has regard to the MHCLG's Guidance on Local Government Investments ("the Guidance") and the revised CIPFA Treasury Management in Public Services Code of Practice and Cross Sectoral Guidance Notes ("the CIPFA TM Code"). The Council's investment priorities will be security first, liquidity second, then return.

5.2 Investment Strategy

In-house funds: Investments will be made with reference to the core balance and cash flow requirements and the outlook for short-term interest rates (i.e. rates for investments up to 12 months).

Investment returns expectations

Bank Rate forecasts for financial year ends (March) are:

Average earnings in each year	Now
2021/22	0.25%
2022/23	0.50%
2023/24	0.75%
2024/25	1.00%
2025/26	1.50%
Long term later years	2.00%

The suggested budgeted investment earnings rates for returns on investments placed for periods up to about three months during each financial year are as follows:

Average earnings in each year	Now	Previously
2022/23	0.50%	0.25%
2023/24	0.75%	0.50%
2024/25	1.00%	0.50%
2025/26	1.25%	1.00%
Long term later years	2.00%	2.00%

5.3 Investment Treasury Indicator and Limit - total principal funds invested for greater than 365 days. These limits are set with regard to the Council's liquidity requirements and are based on the availability of funds after each year-end.

	31 Dec 2021 Actual	2021/22 Estimate	2022/23 Estimate	2023/24 Estimate	2024/25 Estimate	2025/26 Estimate
Estimated Principal sums invested	£10m	£40m	£30m	£30m	£30m	£30m
Page 93						

greater than 365			
days			

In addition to fixed deposits, a number of other financial instruments like Property funds will fall under the category of investments with duration exceeding 365 days. In addition to using money market funds, call accounts and notice accounts, the Council will seek to utilise other liquid and transferable instruments like certificate of deposits and gilts for its cashflow balances.

5.4 Use of Specified and Non-Specified Investments

Investment instruments identified for use in the financial year are as follows:

Specified Investments

These are sterling investments of not more than one-year maturity, or those which could be for a longer period where the Council has the right to be repaid within 12 months if it wishes. These are considered low risk assets where the possibility of loss of principal or investment income is small. These would include sterling investments which would not be defined as capital expenditure by virtue of regulation 25(1)(d) of the Local Authorities (Capital Finance and Accounting) (England) Regulations 2003 [SI 3146 as amended with:

- The investment is denominated in sterling and any payments or repayments in respect of the investment are payable only in sterling;
- The investment is not a long-term investment;
- The making of the investment is not defined as capital expenditure]; and
- The investment is made with a body or in an investment scheme of high credit quality or with one of the following public-sector bodies:
- The United Kingdom Government;
- A local authority in England or Wales (as defined under section 23 of the 2003 Act).

Along with the fixed deposits, Money Market Funds and funds being placed with the CCLA the council is considering depositing money into an Ultra short dated bond Fund in April 2022 for a period of 6-9 months.. The fund is classed as Volatile Net Asset Value (VNAV). The fund is on our treasury advisor's recommended list and has a AAA rating.

Non-Specified Investments

Non-Specified investments are defined as those not meeting the above criteria and exceeding 365 days in duration. The council currently have no fixed deposits in this category. Authority do have an investment in a Property Fund which has a 5/10 year recommended time horizon.

A local authority may choose to make loans to local enterprises, local charities, wholly owned companies and joint ventures as part of a wider strategy for local economic growth even though those loans may not all be seen as prudent if adopting a narrow definition of prioritising security and liquidity ahead of yield.

Local authorities can make such loans whilst continuing to have regard to this guidance if they can demonstrate in their Strategy that: • Total financial exposure to these type of loans is proportionate;

- They have used an allowed "expected credit loss" model for loans and receivables as set out in International Financial Reporting Standard (IFRS) 9 *Financial Instruments* as adopted by proper practices to measure the credit risk of their loan portfolio;
- They have appropriate credit control arrangements to recover overdue repayments in place; and
- The local authority has formally agreed the total level of loans by type that it is willing to make and their total loan book is within their self-assessed limit.

5.5 Investment Risk Benchmarking

These benchmarks are simple guides to maximum risk, so they may be breached from time to time, depending on movements in interest rates and counterparty criteria. The purpose of the benchmark is that officers will monitor the current and trend position and amend the operational strategy to manage risk as conditions change. Any breach of the benchmarks will be reported, with supporting reasons in the mid-year or Annual Report.

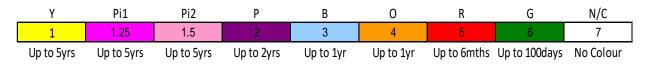
- 1. **Security** The Council's maximum security risk benchmark for the current portfolio, when compared to these historic default tables, is:
- 5% historic risk of default when compared to the whole portfolio.
- 2 Liquidity in respect of this area the Council seeks to maintain:
- Bank overdraft £1m
- Liquid short term deposits of at least £65m available with a week's notice.
- 3. Yield meet or exceed the annual budgeted interest income figure in any given year.

5.6 Risk Management and Creditworthiness Policy

This Council applies the creditworthiness service provided by Link Group. This service employs a sophisticated modelling approach utilising credit ratings from the three main credit rating agencies - Fitch, Moody's and Standard and Poor's. The credit ratings of counterparties are supplemented with the following overlays:

- Credit watches and credit outlooks from credit rating agencies;
- CDS spreads to give early warning of likely changes in credit ratings;
- Sovereign ratings to select counterparties from only the most creditworthy countries.

This modelling approach combines credit ratings, credit Watches and credit Outlooks in a weighted scoring system which is then combined with an overlay of CDS spreads for which the end product is a series of colour coded bands which indicate the relative creditworthiness of counterparties. These colour codes are used by the Council to determine the suggested duration for investments. The Council will therefore use counterparties within the following durational bands:



	Colour (and long term rating where applicable)	Money	Time
	rating where applicable)	Limit	Limit
Banks	yellow	£25m	5yrs
Banks	purple	£25m	2 yrs
Banks	orange	£25m	1 yr
Banks – part nationalised	blue	£25m	1 yr

Banks	red	£10m	6 mths
Banks	green	£5m	100 days
Banks	No colour	Not to be used	
Other institutions limit	-	£5m	1yrs
Government (DMADF)		unlimited	6 months
Local authorities	Yellow	£35m	5yrs
	Fund rating	Money Limit	Time Limit
Money market funds (maximum 5 Funds, £20m per Fund)	AAA	£100m	Instant
Ultra-Short Dated Bond funds with a credit score of 1.25	Dark pink / AAA	£25m	Instant
Ultra-Short Dated Bond funds with a credit score of 1.5	Light pink / AAA	£10m	Instant

The Link Group creditworthiness service uses a wider array of information than just primary ratings. Furthermore, by using a risk weighted scoring system, it does not give undue preponderance to just one agency's ratings.

Typically the minimum credit ratings criteria the Council use will be a Short Term rating (Fitch or equivalents) of F1 and a Long Term rating of A-. There may be occasions when the counterparty ratings from one rating agency are marginally lower than these ratings but may still be used. In these instances consideration will be given to the whole range of ratings available, or other topical market information, to support their use.

All credit ratings will be monitored regularly. The Council is alerted to changes to ratings of all three agencies through its use of the Link Asset Services' creditworthiness service.

- if a downgrade results in the counterparty / investment scheme no longer meeting the Council's minimum criteria, its further use as a new investment will be withdrawn immediately.
- in addition to the use of credit ratings the Council uses other market data on a daily basis via its Passport website, provided exclusively to it by Link Asset Services. Extreme market movements may result in downgrade of an institution or removal from the Council's lending list.
- Sole reliance will not be placed on the use of this external service. In addition this Council will also use market data and market information, as well as information on any external support for banks to help support its decision making process.

5.7 Country and Sector Limits

The Council has determined that it will only use approved counterparties from countries with a minimum sovereign credit rating of AA- from Fitch (or equivalent). The list of countries that qualify using this credit criteria as at the date of this report are shown in **Appendix 2**. This list will be added to, or deducted from by officers should ratings change in accordance with this policy.

5.8 Banking Arrangements

The Council's bankers are Lloyds bank. The Council's bank accounts include some school accounts and client bank accounts managed as part of its Appointeeship role for residents that require this support. All schools are responsible for the management of their bank accounts.

From time to time the Council may open bank accounts with other banks for specific reasons, subject to approval by the Director of Corporate Services.

5.9 Lending to Community Organisations, Other Third Parties and RSLs –

Any loans to or investments in third parties will be made under the Well Being powers of the Council conferred by section 2 of the Local Government Act 2000 or Localism Act of 2011.

The Well Being power can be exercised for the benefit of some or all of the residents or visitors to a local authority's area. The power may also be used to benefit organisations, schools, local enterprises, local companies or even individuals. Loans of this nature will be under exceptional circumstances and must be approved by Cabinet or the Director of Corporate Services as applicable. Authorisation from the Financial Conduct Authority (FCA) will also be sought where applicable.

Where it is deemed necessary, additional guarantees will be sought. This will be via security against assets and/or through guarantees from a parent company. The Council will also consider other factors like the statutory powers in place, reasonableness of the investment, FCA, objective and revenue earnings for the Council, MRP requirements, accounting issues and categorisation of the expenditure as capital or revenue.

In other instances, the Council may receive soft loans from government agencies.

5.10 Non-Treasury Investment Lending

The Council may be required to make policy investments for the good of its community by lending to local organisations and in some cases schools. Legal agreements are drawn which stipulate the terms of the loan which includes the ability of the organisation to make repayments. The Council may also lend to its wholly owned companies.

6. Cashflow Management

6.1 CIPFA requires all monies to be under the control of the responsible officer and for cashflow projections to be prepared on a regular and timely basis. Cashflow provides outline of operations. Actuals and forecast are recorded using Logotech systems. At the end of each day the net receipts and payments is either invested or borrowed to ensure that the Council's bank account is kept at a minimum.

Forecasts are based on best estimates which may slip due to unforeseen circumstances and the nature of large projects. Please see Appendix 6 for the cash flow forecast.

6.2 Purchase and Corporate Credit Cards

The use of corporate credit cards like other accounts payable methods carries significant risks. The Director of Corporate Services is responsible for ensuring that the Council has appropriate controls in place to protect the Council's funds.

7. Policy on the use of External Service Providers

The Council uses Link Group, Treasury solutions as its external treasury management advisors.

The Council recognises that responsibility for treasury management decisions remains with the organisation at all times and will ensure that undue reliance is not placed upon the services of our external service providers. All decisions will be undertaken with regards to all available information, including, but not solely, our treasury advisers.

It also recognises that there is value in employing external providers of treasury management services in order to acquire access to specialist skills and resources. The Council will ensure that the terms of their appointment and the methods by which their value will be assessed are properly agreed and documented, and subjected to regular review.

8. Training

A key outcome of the recent investigations into Local Authority investments is the need to ensure that all relevant Treasury Management staff and members that are associated with treasury matters receive appropriate training and knowledge in relation to these activities. Training is provided inhouse on the job, via CIPFA seminars and training courses, treasury adviser seminars and training courses and sometimes counterparties conduct training. In addition, members of the team attend national forums and practitioner user groups.

9. Treasury Management Practices

9.1 The 2017 Treasury Management Code reinforces a framework of 12 Treasury Management practices (TMPs), which define the manner in which authorities seek to achieve the policies and objectives outlined in their Treasury Management policy statement. The Council's detailed Treasury Management practices approved in March 2020/21 can be found on the Council's intranet. An updated version is included as **Appendix 4**

10. Appendices

- Appendix 1 Policy Investments (Non-Treasury Management Investments)
- Appendix 2 Approved Countries for Investment
- Appendix 3 The Treasury Management Role of the S151 Officer
- Appendix 4 Treasury Management Practices 2022/23
- Appendix 5– Glossary
- Appendix 6 Cashflow Forecast

11. Background Papers

- CIPFA Prudential Code for Capital Finance in Local Authorities 2017 Edition
- CIPFA Treasury Management in the Public Sector 2018 Edition
- 2018/19 Treasury Management Strategy report
- The Guide to Local Government Finance (2018 Edition) Module 4: Treasury Management
- CIPFA Practical Considerations in Using Financial Instruments to Manage Risk in the

Public Sector

- London Borough of Merton Capital Strategy 2020/24
- TM Code of Practice
- MHCLG Investment Guidance
- MHCLG MRP Guidance
- External auditor opinion on MRP provision
- Prudential Property Investment Draft CIPFA Guidance on the Application of the

Prudential Framework June 2019

APPENDIX 1 – Policy Investments (Non-Treasury Management Investments)

Туре	Duration	
Joint Development Companies	One month to 10 years	Subject to specific terms
Loans to Registered Landlords	One month to 5 years	Subject to specific terms
Loans to wholly owned companies	One month to 30 years	Subject to specific terms
Loan to any other type of organisation	One month to 10 years	Subject to specific terms

APENDIX 2 - APPROVED COUNTRIES FOR INVESTMENTS (as at 10/11/2021)

This list is based on those countries which have sovereign ratings of AA- or higher, (we show the lowest rating from Fitch, Moody's and S&P) and also, (except - at the time of writing - for Hong Kong, Norway and Luxembourg), have banks operating in sterling markets which have credit ratings of green or above in the Link Asset Services credit worthiness service.

Based on lowest available rating

AAA

- Australia
- Denmark
- Germany
- Luxembourg
- Netherlands
- Norway
- Singapore
- Sweden
- Switzerland

AA+

- Canada
- Finland
- U.S.A.

AA

- Abu Dhabi (UAE)
- France

AA-

- Belgium
- Hong Kong
- Qatar
- U.K.

APPENDIX 3

(i) Full Council

- receiving and reviewing reports on treasury management policies, practices and activities;
- approval of annual strategy.
- approval of/amendments to the organisation's adopted clauses, treasury management policy statement and treasury management practices;
- budget consideration and approval;
- approval of the division of responsibilities;
- Receiving and reviewing regular monitoring and acting on recommendation

(ii) The S151 Officer (Director of Corporate Services)

- recommending clauses, Treasury Management policy / practices for approval, reviewing the same regularly, and monitoring compliance;
- submitting regular Treasury Management policy reports;
- submitting budgets and budget variations;
- receiving and reviewing management information reports;
- reviewing the performance of the Treasury Management function;
- ensuring the adequacy of Treasury Management resources and skills, and the effective division of responsibilities within the Treasury Management function;
- ensuring the adequacy of internal audit, and liaising with external audit;
- recommending the appointment of Treasury Management external service providers.
- Approval of appropriate money market funds for the Council to invest in.

LONDON BOROUGH OF MERTON TREASURY MANAGEMENT PRACTICES 2021/22

TMP 1: RISK MANAGEMENT

The Director of Corporate Services – the responsible officer will implement and monitor all arrangements for the identification, management and control of treasury management risk, will report at least annually on the adequacy / suitability thereof, and will report, as a matter of urgency, the circumstances of any actual or likely difficulty in achieving the organisation's objectives in this respect, all in accordance with the procedures set out in TMP6 Reporting requirements and management information arrangements. In respect of each of the following risks, the arrangements which seek to ensure compliance with these objectives are set out in the schedule to this document.

1.1 Credit and Counterparty Risk Management

The Council regards a key objective of its treasury management activities to be the security of the principal sums it invests. Accordingly, it will ensure that its counterparty lists and limits reflect a prudent attitude towards organisations with which funds may be deposited, and will limit its investment activities to the instruments, methods and techniques referred to in TMP4 Approved Instruments Methods and Techniques and listed in the schedule to this document. It also recognises the need to have, and will therefore maintain, a formal counterparty policy in respect of those organisations from which it may borrow, or with whom it may enter into other financing or derivative arrangements.

Policy on the use of credit risk analysis techniques

- The Council will use credit criteria in order to select creditworthy counterparties for placing investments with.
- Credit ratings will be used as supplied from all three rating agencies Fitch, Moody's and Standard & Poor's.
- Treasury management consultants will provide regular updates of changes to all ratings relevant to the Council.
- The treasury manager will formulate suitable criteria for assessing and monitoring the credit risk of investment counterparties and shall construct a lending list comprising maturity periods, type, group, sector, country and counterparty limits.

1.2 Liquidity Risk Management

The Council will ensure it has adequate, though not excessive cash resources, borrowing arrangements, overdraft or standby facilities to enable it, at all times, to have the level of funds available to it which are necessary for the achievement of its business/service objectives. The Council will only borrow in advance of need where there is a clear business case for doing so and will only do so for the current capital programme or to finance future debt maturities.

The treasury management team shall seek to minimise the balance held in the Council's main bank accounts at the close of each working day. Borrowing or lending shall be arranged in order to achieve this aim. At the end of each financial day any unexpected surplus funds are transferred to the main bank account.

Bank overdraft arrangements – A \pounds 1 million net overdraft at 2% over base rate on debit balances has been agreed as part of the banking services contract. The overdraft is assessed on a group basis for the Council's accounts. Separate facilities are available for the Pension Fund bank account.

a. Short-term borrowing facilities

The Council accesses temporary loans through approved brokers on the London money market.

b. Special payments

Where an urgent clearing house automated payment system (CHAPS) payment is required, a CHAPS payment request form must be completed and forwarded to the Head of Transactional Services who then checks for correct required signatures and supporting paperwork. Further guidance can be found on the Council's intranet.

c. Inter account transfer

From time to time, transactions occur between the Pension Fund and the Council. Reimbursement where necessary is by inter-account transfers between both bank accounts.

1.3 Interest Rate Risk Management and use of Derivatives

The Council will manage its exposure to fluctuations in interest rates with a view to containing its interest costs, or securing its interest revenues, in accordance with the amounts provided in its budgetary arrangements as amended in accordance with TMP6 Reporting requirements and management information arrangements. It will achieve this by the prudent use of its approved financing and investment instruments, methods and techniques, primarily to create stability and certainty of costs and revenues, but at the same time retaining a sufficient degree of flexibility to take advantage of unexpected, potentially advantageous changes in the level or structure of interest rates. This should be the subject to the consideration and, if required, approval of any policy or budgetary implications.

The Council does not use derivatives, the Council's S151 Officer will ensure that any hedging tools such as derivatives are only used for the management of risk and the prudent management of financial affairs and that the policy for the use of derivatives when used will be clearly stated to members. The treasury management strategy has full details of interest rate exposure limits.

Policies concerning the use of instruments for interest rate management.

• Forward Dealing

Consideration will be given to dealing for forward periods depending on market conditions. When forward dealing is more than a 365 days period forward, the approval of the Director of Corporate Services is required.

• Callable Deposits

The Council may use callable deposits as part as of its Annual Investment Strategy (AIS). The credit criteria and maximum periods are set out in the Schedule of Specified and Non Specified Investments appended to the AIS.

Policy on Use of Lender's Option Borrower's Option (LOBO) Loans

LOBOs give the lender the option to propose an increase in the interest rate at pre-determined dates, and the borrower, the option to accept the new rate **or** redeem the loan without penalty.

Use of LOBOs is considered as part of the Council's annual borrowing strategy. All long-term borrowing must be approved by the S151 Officer.

1.4 Exchange Rate Risk Management

Occasionally, the Council has to make foreign exchange payments, the Council will manage its exposure to fluctuations in exchange rates so as to minimise any detrimental impact on its budgeted income/expenditure.

1.5 Refinancing Risk Management

The Council will ensure that its borrowing, private financing and partnership arrangements are negotiated, structured and documented, and the maturity profile of the monies raised are managed, with a view to obtaining offer terms at renewal or refinancing, if required, which are competitive and as favourable to the organisation as can reasonably be achieved in the light of market conditions prevailing at the time.

The Council will actively manage the relationships with counterparties in such a manner as to secure the above objective, and will avoid overreliance on any one source of funding if this might jeopardise achievement of the above.

The Council will establish through its Prudential and Treasury Indicators the amount of debt maturing in any year. Any debt rescheduling will be considered when the difference between the refinancing rate and the redemption rate is most advantageous and the situation will be continually monitored in order to take advantage of any perceived anomalies in the yield curve. The reasons for rescheduling include:

- a) to generate cash savings at minimum risk;
- b) to reduce the average interest rate; and
- c) to amend the maturity profile and/or the balance of volatility of the debt portfolio

Any rescheduling will be reported to the Council at the meeting immediately following the action.

1.6 Legal and Regulatory Risk Management

The Council will ensure that all of its treasury management activities comply with its statutory powers and regulatory requirements. It will demonstrate such compliance, if required to do so, to all parties with whom it deals in such activities. In framing its credit and counterparty policy under TMP1 1.1 Credit and Counterparty Risk Management, it will ensure that there is evidence of counterparties powers, authority and compliance in respect of the transactions they may effect with the organisation, particularly with regard to duty of care and fees charged.

The Council recognises that future legislative or regulatory changes may impact on its treasury management activities and, so far as it is reasonably able to do so, will seek to minimise the risk of these impacting adversely on the organisation.

The Council will ensure that its treasury management activities comply fully with legal statute, guidance, Codes of Practice and the regulations of the Council.

The Council's powers to borrow and invest are contained in the Local Government Act 2003, section 12 and Local Government Act 2003, section 1. The treasury management scheme of delegation is contained in the Corporate Services Scheme of Delegation. This document contains the officers who are authorised signatories. The Council's monitoring officer is the Assistant Director Corporate Governance while the S151 Officer is the Director of Corporate Services.

1.7 Fraud, Error and Corruption, and Contingency Management

Treasury tasks are segregated and adequate internal checks have been implemented to minimise risks and fraud. Procedures are documented and staff will not be allowed to take up treasury management activities until they have had proper training and are subject to an adequate and appropriate level of supervision.

Records will be maintained of all treasury management transactions so that there is a full audit trail and evidence of the appropriate checks being carried out. Periodic backups will be made to ensure contingency of systems is available.

Details of Systems and Procedures to be Followed, Including Internet Services

The Council uses Logotech Treasury systems as its treasury management recording tool.

• The Corporate Services Scheme of Delegation sets out the delegation of duties to officers and the Council's constitution details delegated authority of treasury management to the Section 151 Officer.

• All loans and investments are negotiated by the Treasury Manager or other authorised persons.

• All long-term loans must be authorised by the Section 151 Officer.

1.8 Market Risk Management

The Council will seek to ensure that its stated treasury management policies and objectives will not be compromised by adverse market fluctuations in the value of the principal sums it invests, and will accordingly seek to protect it from the effects of such fluctuations. This is controlled mainly by setting limits on investment instruments where the principal value can fluctuate. The limits are detailed in the Treasury Management Strategy

TMP 2: PERFORMANCE MEASUREMENT

2.1 Evaluation and Review of Treasury Management Decisions

Periodic Review During the Financial Year

Monthly and quarterly meetings take place (quarterly with the Treasury consultant) to review the treasury activities, economic factors and discuss the investment options. In addition to this the Director of Corporate Services will hold treasury management review meetings with the Treasury team, periodically or as required to review actual activity against the Treasury Management Strategy Statement (TMSS) and cash flow forecasts.

Annual Review After the end of the Financial Year

Annual Treasury Report will be submitted to the Full Council each year after the close of the financial year.

Comparative Review

Each year or on a quarterly basis, comparative review is undertaken to see how the Council's performance on debt and investments compares to other authorities with similar size portfolios (but allowing for the fact that Prudential and Treasury Indicators are set locally). Such reviews are: -

• CIPFA Treasury Management statistics published each year for the last complete financial year

- CIPFA Benchmarking Club
- Other

2.2 Benchmarks and Calculation Methodology

2.2.1 Debt management

- Average rate on all external debt
- Average rate on external debt borrowed in previous financial year
- Average period to maturity of external debt
- Average period to maturity of new loans in previous year

2.2.2 Investment

The performance of investment earnings will be measured against any of the following benchmarks: In-house benchmark and when necessary other benchmarks such as Bank of England base rate, 7-day LIBID uncompounded, 7-day LIBID compounded weekly, 1-month LIBID and 3-month LIBID compounded quarterly

Performance will also be measured against other local authority funds with similar benchmark and parameters managed by other fund managers using the CIPFA treasury management benchmark service.

2.3 Policy Concerning Methods for Testing Value-for-money in Treasury Management

The process for advertising and awarding contracts will be in-line with the Council's Contract Standing Orders and procurement guidelines.

2.3.1 Money-broking Services

From time to time, the Council will use money-broking services in order to make deposits or to borrow, and will establish charges for all services prior to using them. An approved list of firm of brokers is maintained by the Treasury Manager. The list takes account of both prices and quality of service. No firm of brokers will be given undue preference.

2.3.2 Consultants / Advisers Services

The Council's treasury management adviser is Link Asset Services.

TMP 3: DECISION-MAKING AND ANALYSIS

3.1 Funding, Borrowing, Lending, and New Instruments/Techniques

3.1.1 Records to be kept

The following records will be retained:

- Daily cash balance forecasts for the day and previous day
- Money market deal booking and deal approval confirmation emails
- Dealing slips for all investment and borrowing transactions
- Brokers' confirmations for all investment and temporary borrowing transactions made through brokers
- Confirmations from borrowing / lending institutions including money market fund portals
- PWLB loan confirmations
- PWLB interest due schedule
- Certificates for market loans, local bonds and other loans
- Deal confirmation letters for deals over one month
- Treasury Management contracts (Investment consultant and Logotech)

3.1.2 Processes to be pursued

- Cashflow analysis
- Debt and investment maturity analysis
- Ledger/Logotech/Bank reconciliations
- Review of counterparty limits in addition to monitoring of counterparties
- Review of opportunities for debt restructuring
- Review of borrowing requirement to finance capital expenditure (and other forms of financing where those offer value for money)
- Performance information (e.g. monitoring of actuals against budget for debt charges,
- interest earned, debt management; also monitoring of average pool rate, investment returns, etc)

Treasury contracts management

3.1.3 Issues to be addressed

3.1.3.1 In respect of all treasury management decisions made the Council will:

a) Above all be clear about the nature and extent of the risks to which the Council may become exposed

b) Be certain about the legality of the decision reached and the nature of the transaction, and that all authorities to proceed have been obtained

c) Be content that the documentation is adequate both to deliver the Council's objectives and protect the Council's interests, and to deliver good housekeeping

d) Ensure that third parties are judged satisfactory in the context of the council's creditworthiness policies, and that limits have not been exceeded

e) Be content that the terms of any transactions have been fully checked against the market, and have been found to be competitive; and

f) Ensure that adequate investigation on security of the Council's funds has been conducted

3.1.3.2 In respect of borrowing and other funding decisions, the Council will:

a) Consider the ongoing revenue liabilities created, and the implications for the organisation's future plans and budgets

b) Evaluate the economic and market factors that might influence the manner and timing of any decision to fund

c) Consider the merits and demerits of alternative forms of funding, including funding from revenue, use of reserves, leasing and private partnerships; and

d) Consider the alternative interest rate bases available, the most appropriate periods to fund and repayment profiles to use.

3.1.3.3 In respect of investment decisions, the Council will:

a) Consider the optimum period, in the light of cash flow availability and prevailing market conditions; and

b) Consider the alternative investment products and techniques available, especially the implications of using any which may expose the Council to changes in the value of its capital

TMP 4: APPROVED INSTRUMENTS, METHODS AND TECHNIQUES

4.1 Approved Activities of the Treasury Management Operation

- Borrowing;
- Lending;
- Debt repayment and rescheduling;
- Consideration, approval and use of new financial instruments and treasury management

techniques;

• Managing the underlying risk associated with the Council's capital financing and surplus funds activities;

- Managing cash flow;
- Banking activities;
- Use of external fund managers (other than Pension Fund)
- Leasing;
- Undertake treasury management activities for the Pension Fund

4.2 Approved Techniques

- Forward dealing
- LOBOs Lender's Option, Borrower's Option borrowing instrument
- Structured products such as callable deposits

4.3 Approved Methods and Sources of Raising Capital Finance

Finance will only be raised in accordance with the Local Government Act 2003 and within this limit the Council has a number of approved methods and sources of raising capital finance. These are:

On Balance Sheet PWLB European Investment Bank(EIB) Market (long-term) Market (temporary) Market (LOBOs) Bonds administered by the Municipal Bond Agency Stock issues Local (temporary) Local Bonds Overdraft Negotiable Bonds Internal (capital receipts & revenue balances) Commercial Paper Medium Term Notes	Fixed • • • • • • • • • • • •	Variable • • • • • • • • • •
Commercial Paper	• • •	•

Other Methods of Financing

Government and EC Capital Grants Lottery monies PFI/PPP Operating and Finance leases Revenue Contributions

Borrowing will only be done in British Pound Sterling. All forms of funding will be considered dependent on the prevailing economic climate, regulations and local considerations. The Director of Corporate Services has delegated powers in accordance with Financial Regulations, Standing Orders and Scheme of Delegation to Officers to take the most appropriate form of borrowing from the approved sources.

4.4 Investment Limits

The Annual Investment Strategy sets out the limits and the guidelines for use of each type of investment instrument.

4.5 Borrowing Limits

The Treasury Management Strategy Statement and Prudential and Treasury Indicators state all appropriate limits.

TMP 5: ORGANISATION, CLARITY AND SEGREGATION OF RESPONSIBILITIES, AND DEALING ARRANGEMENTS

5.1 Allocation of Responsibilities

(i) Council (Budget)

- Receiving and reviewing reports on treasury management policy, practice and activity; and
- Approval of annual strategy.

(ii) Cabinet

- Approval of/amendments to the Council's adopted clauses, treasury management policy statement and treasury management practice;
- Budget consideration and approval;
- Approval of the division of responsibilities; and
- Receiving and reviewing regular monitoring reports and acting on recommendations.

(iii) Overview and Scrutiny Commission (Financial Monitoring Task Group)

• Reviewing all treasury management reports and making recommendations to the Cabinet

5.2 Statement of the Treasury Management Duties/Responsibilities of Each Treasury Post

5.2.1 Responsible Officer

The Responsible Officer is the person charged with professional responsibility for the treasury management function and in this Council it is the Director of Corporate Services and is also the S151 Officer This person or delegated persons will carry out the following duties: -

- a) Recommending clauses, treasury management policy / practices for approval, reviewing the same regularly, and monitoring compliance
- b) Submitting regular treasury management policy reports
- c) Submitting budgets and budget variations
- d) Receiving and reviewing management information reports
- e) Reviewing the performance of the treasury management function
- f) Ensuring the adequacy of treasury management resources and skills, and the effective division of responsibilities within the treasury management function
- g) Ensuring the adequacy of internal audit, and liaising with external audit
- h) Recommending the appointment of external service providers.
- The Responsible Officer has delegated powers through this policy to take the most appropriate form of borrowing from the approved sources, and to make the most appropriate form of investments in approved instruments.
- a) The Responsible Officer may delegate her power to borrow and invest to members of her staff, The Treasury Manager and the fund officer. Treasury management team staff must conduct all dealing transactions, or staff authorised by the responsible officer to act as temporary cover for leave / sickness.
- b) The Responsible Officer will ensure that Treasury Management Policy is adhered to, and if not will bring the matter to the attention of elected members as soon as possible.
- c) Prior to entering into any capital financing, lending or investment transaction, it is the responsibility of the responsible officer to be satisfied, by reference to the Council's legal department and external advisors as appropriate, that the proposed transaction does not breach any statute, external regulation or the Council's Financial Regulations.
- d) It is also the responsibility of the responsible officer to ensure that the Council complies with the requirements of The Non-Investment Products Code (formerly known as The London Code of Conduct) for principals and broking firms in the wholesale markets.

5.2.2 Treasury Manager

The responsibilities of this post will be: -

- a) Drafting the treasury management strategy and annual report
- b) Adherence to agreed policies and practices on a day-to-day basis
- c) Maintaining relationships with counterparties and external service providers
- d) Supervising treasury management staff
- e) Monitoring performance on a day-to-day basis
- f) Submitting management information reports to the Responsible Officer; and
- g) Identifying and recommending opportunities for improved practices

5.2.3 Head of the Paid Service – the Chief Executive

The responsibilities of this post will be: -

- a) Ensuring that the system is specified and implemented; and
- b) Ensuring that the Responsible Officer reports regularly to the full Council / Cabinet or General Purpose Committee on treasury policy, activity and performance.

5.2.4 Monitoring Officer

The responsibilities of this post will be: -

- a) Ensuring compliance by the Responsible Officer with the treasury management policy statement and treasury management practice and that they comply with the law
- b) Being satisfied that any proposal to vary treasury policy or practice complies with law or any code of practice; and
- c) Giving advice to the Responsible Officer when advice is sought

5.2.5 Internal Audit

The responsibilities of Internal Audit will be: -

- a) Reviewing compliance with approved policy and treasury management practice
- b) Reviewing division of duties and operational practice
- c) Assessing value for money from treasury activity; and
- d) Undertaking probity audit of the treasury function

5.3 Absence Cover Arrangements

Cover for treasury management staff will be to specific delegated staff.

5.4 List of Approved Brokers

A list of approved brokers is maintained by the Treasury team and a record of all transactions conducted with them can be obtained from Logotech.

Policy on Brokers' Services

It is the Council's policy to rotate business between brokers.

5.5 Policy on Taping of Conversations

The Council currently does not tape conversations with brokers **but** ensures that confirmations are received from counterparties.

5.6 Direct Dealing Practices

The Council will deal direct with counterparties if it is appropriate and the Council believes that better terms will be available. There are certain types of accounts and facilities, however, where direct dealing is required, as follows;

- Business Reserve Accounts
- Call Accounts
- Money Market Funds
- Gilt/CD purchase via custodian; and
- Fixed period account e.g. 15-day fixed period account

5.7 Settlement Transmission Procedures

A confirmation letter signed by an authorised signatory per the Council's bank mandate must be sent to the counterparty if the deal period exceeds one month.

For payments, any transfer to be made via Lloyds link CHAPS system must be completed by 2.00 p.m. on the same day to ensure it is authorised. Money market funds may have earlier cut-off time/deadlines.

5.8 Documentation Requirements

For each deal undertaken, a record should be prepared giving details of dealer, amount, period, counterparty, interest rate, dealing date, payment date(s), broker and confirmation fax, email or letter.

5.9 Arrangements Concerning the Management of Third-Party Funds.

The Council holds a number of trust funds, appointeeship and custody bank accounts. The cash in respect of these funds is held in the Council's bank account but transactions are separately coded.

TMP 6: REPORTING REQUIREMENTS AND MANAGEMENT INFORMATION ARRANGEMENTS

6.1 Annual Treasury Management Strategy Statement

1. The Treasury Management Strategy Statement sets out the specific expected treasury activities for the forthcoming financial year. This strategy will be submitted to the cabinet and then to the Council (budget) for approval before the commencement of each financial year.

2. The formulation of the annual Treasury Management Strategy Statement involves determining the appropriate borrowing and investment decisions in the light of the anticipated movement in both fixed and shorter-term variable interest rates. For instance, this Council may decide to postpone borrowing if fixed interest rates are expected to fall, or borrow early if fixed interest rates are expected to rise.

- 3. The Treasury Management Strategy Statement is concerned with the following elements:
- a) Prudential and Treasury Indicators
- b) Current Treasury portfolio position
- c) Borrowing requirement
- d) Prospects for interest rates
- e) Borrowing strategy
- f) Policy on borrowing in advance of need
- g) Debt rescheduling
- h) Investment strategy
- i) Creditworthiness policy
- j) Policy on the use of external service providers

Page 111

- k) Any extraordinary treasury issue
- I) MRP strategy

4. The Treasury Management Strategy Statement will establish the expected move in interest rates against alternatives.

5. There is also a requirement for the Council to carry out a mid-year report. The purpose of this report is to provide a mid-year review on progress/performance throughout the year against targets set.

6.2 Annual Investment Strategy Statement

At the same time as the Council receives the Treasury Management Strategy Statement it will also receive a report on the Annual Investment Strategy which will set out the following: -

- a) The Council's risk appetite in respect of security, liquidity and optimum performance
- b) Which specified and non specified instruments the Council will use

c) The Council's policy on the use of credit ratings and other credit risk analysis techniques to determine creditworthy counterparties for its approved lending list

- d) Which credit rating agencies the Council will use
- e) How the Council will deal with changes in ratings, rating watches and rating outlooks
- f) Limits for individual counterparties and group limits
- g) Country limits
- h) Levels of cash balances
- i) Interest rate outlook
- j) Budget for investment earnings
- k) Policy on the use of external service providers

6.3 Annual Minimum Revenue Provision Statement

This statement sets out how the Council will make revenue provision for repayment of its borrowing using the four options for so doing and will be submitted at the same time as the Annual Treasury Management Strategy Statement.

6.4 Policy on Prudential and Treasury Indicators

- a) The Council approves before the beginning of each financial year a number of treasury limits which are set through Prudential and Treasury Indicators.
- b) The Responsible Officer is responsible for incorporating these limits into the Annual Treasury Management Strategy Statement, and for ensuring compliance with the limits. Should it prove necessary to amend these limits, the Responsible Officer shall submit the changes for approval to the full Council.

6.5 Other Reporting

- Annual report on treasury management activity
- Other management information reports

TMP 7: BUDGETING, ACCOUNTING AND AUDIT ARRANGEMENTS

7.1 Statutory / Regulatory Requirements

The accounts are drawn up in accordance with IFRS. The Council has adopted in full the principles set out in CIPFA's 'Treasury Management in the Public Services - Code of Practice' (the 'CIPFA Code'), together with those of its specific recommendations that are relevant to the Council's treasury management activity.

TMP 8: CASH AND CASHFLOW MANAGEMENT

8.1 Arrangements for Preparing Cashflow

Cashflow projections are prepared annually, monthly and daily. The annual and monthly cash flow projections are prepared from the previous year's cashflow records, adjusted for known changes in levels of income and expenditure, new grant allocations and changes in payments and receipts dates. These details are supplemented on an ongoing basis by information received of new or revised amounts to be paid or received as and when they are known. Logotech is used to record cashflow.

TMP 9: MONEY LAUNDERING

9.1 Proceeds of Crime Act 2002 and Amendments

See Council's website and intranet for money laundering process and associated policies http://intranet/anti_money_laundering_policy.pdf

9.2 The Terrorism Act 2000 and Amendment order

See Council's website and staff intranet on policy. Staff should note that all individuals and businesses in the UK have an obligation to report knowledge, reasonable grounds for belief or suspicion about the proceeds from, or finance likely to be used for, terrorism or its laundering, where it relates to information that comes to them in the course of their business or employment.

9.3 The Money Laundering Regulations 2007 and Updates

The Council's money laundering officer is the Head of Audit. See Council's website https://mertonhub.merton.gov.uk/_layouts/15/WopiFrame.aspx?sourcedoc=/Merton%20Hub%20Docu ments/anti_money_laundering_policy.pdf&action=default&DefaultItemOpen=1

Treasury management and banking staff are required to familiarise themselves with all money laundering regulations.

9.4 Procedures for Establishing Identity / Authenticity of Lenders

It is not a requirement under Proceeds of Crime Act (POCA) for local authorities to require identification from every person or organisation it deals with. However, in respect of treasury management transactions, the Council does not accept loans from individuals except during a bond issue.

All loans are obtained from the PWLB, other local authorities or from authorised institutions under the Financial Services and Markets Act 2000. This register can be accessed through the FCA website on **www.fca.gov.uk**.

9.5 Methodologies for identifying Deposit Takers

Other than those organisations mentioned in para section 6.10 and Appendix 2 of the treasury strategy, in the course of its Treasury activities, the Council will only lend money to or invest with those counterparties that are on its approved lending list. These will be local authorities, the PWLB, Bank of England and authorised deposit takers under the Financial Services and Markets Act 2000. The FCA Register can be accessed through their website on www.fca.gov.uk.

All transactions will be carried out by CHAPS, faster payments or BACS for making deposits or repaying loans.

TMP 10: TRAINING AND QUALIFICATIONS

The Council recognises that relevant individuals will need appropriate levels of training in treasury management due to its increasing complexity.

All treasury management staff and members tasked with financial scrutiny should receive appropriate training relevant to the requirements of their duties at the appropriate time. In addition, training may be provided on-the-job, and it is the treasury manager's responsibility to ensure that treasury management staff and members receive appropriate training.

Treasury management staff and members will go on courses provided by the Council's treasury management consultants, CIPFA, money brokers etc

TMP 11: USE OF EXTERNAL SERVICE PROVIDERS

11.1.1 Details of Contracts with Service Providers, Including Bankers, Brokers, Custodian Banks, Consultants, Advisers

This Council may employ the services of other organisations to assist it in the field of treasury management. However, it will ensure that it fully understands what services are being provided and that they meet the needs of the Council, especially in terms of being objective and free from conflicts of interest.

11.1.2 Banking Services

- a) The Council's supplier of banking services is Lloyds Bank. The bank is an authorised banking institution authorised to undertake banking activities in the UK by the FCA
- b) The branch address is:
 - i. Lloyds Banking Group
 - ii. 25 Gresham Street, London
 - iii. EC2V 7HN

11.1.3 Money-Broking Services

The Council will use money brokers for temporary borrowing and investment and long-term borrowing. It will seek to give an even spread of business amongst the approved brokers.

11.1.4 Consultants'/Advisers' Services

Treasury Consultancy Services

The Council receives mail shots on credit ratings, economic market data and borrowing data. In addition, interest rate forecasts, annual treasury management strategy templates, and from time to time, the Council may receive advice on the timing of borrowing, lending and debt rescheduling. The performance of consultants will be reviewed by the treasury manager to check whether performance has met expectations.

11.1.4 Custodian Banks

The Council will use the services of custodian banks when trading in most transferable instruments like treasury bills. Due procurement process will be followed in the procurement of this service. It should be noted that it is the borrower that pays in most cases and not the lender. Property fund on the other hand do not require custody services, the investor pays all fee.

11.1.5 Credit Rating Information

The Council receives notifications of credit ratings from Link Asset Services.

11.2 Procedures and Frequency for Tendering Services

See TMP2

TMP 12: CORPORATE GOVERNANCE

12.1 List of Documents to be Made Available for Public Inspection

- a) The Council is committed to the principle of openness and transparency in its treasury management function and in all of its functions.
- b) The Council has adopted the CIPFA Code of Practice on Treasury Management and implemented key recommendations on developing Treasury Management Practices, formulating a Treasury Management Policy Statement and implementing the other principles of the Code.

APPENDIX 5

GLOSSARY OF TREASURY MANAGEMENT TERMS

Accrued Interest

Any interest that has accrued since the initial purchase or since the last coupon payment date, up to the date of sale/purchase

<u>Basis Point</u>

One hundredth of 1% e.g. 0.01%

Certificate of Deposit (CD)

A Tradable form of fixed deposit. They can be sold before maturity via the secondary market at a rate that is negotiable. Often issued by banks and Building Societies in any period from 1 month to 5 years.

<u>Coupon</u>

The total amount of interest a security will pay on a yearly basis. The coupon payment period depends on the security.

Covered Bond

Covered bonds are conventional bonds (fixed or floating) issued by financial institutions that are backed by a separate group of loans, usually prime residential mortgages or public sector loans.

Credit Rating

A measure of credit worthiness of a borrower. A credit rating can be assigned to a country, organisation or specific debt issue/ financial obligation. There are a number of credit ratings agencies but the main 3 are Standard & Poor's, Fitch and Moody's.

Credit risk

This is the risk that the issuer of a security becomes temporarily or permanently insolvent, resulting in its inability to repay the interest or to redeem the bond. The solvency of the issuer may change over time due to various factors.

Debt Management Office (DMO)

Debt Management Office is an executive agency of HM Treasury. They are responsible for debt management in the UK, in the form of issuing Treasury Bills and Gilts.

Financial Strength Rating

Rating criteria used by Moody's ratings agency to measure a bank's intrinsic safety and soundness.

Floating Rate Note (FRN)

An instrument issued by Banks, Building Societies and Supranational organisations which has a coupon that re-sets usually every 3 months. The refix will often be set at a premium to 3 month LIBOR.

<u>Gilt</u>

A UK Government Bond, sterling denominated, issued by HM Treasury

Index Linked Gilts

A government bond issued by the DMO whose coupon and final redemption payment are related to movement in the RPI (Retail Price Index)

Interest Rate Risk

The risk that an investment's value will change due to a change in the absolute level of interest rate. Interest rate risk affects the value of bonds more directly than stocks, and it's a major risk to all bond holders. As interest rates rise, bond prices fall and vise versa. The rationale is that as interest rates increase, the opportunity cost of holding a bond decreases since investors are able to realise greater yields by switching to other investments that reflect the higher interest rate

<u>LIBOR</u>

London Interbank Offered Rate: set on a daily basis. The rate at which banks lend to each other for different periods

Net Asset Value (NAV)

Often used when funds or investment assets are valued. This term generally means the total assets less total liabilities.

Premium

The sale/purchase of an asset at a level that is above the par value or original price. If a security is trading at a premium, current market interest rates are likely to be below the coupon rate of the security.

Treasury Bill (T-Bills)

A Treasury Bills is a short dated instrument issued by HM Treasury. They are issued at a discount, therefore they are not coupon bearing.

Viability Ratings

Assessment of a bank's intrinsic creditworthiness applied by Fitch Ratings Agency. Its aim was to enhance visibility on benefits of support. This replaced the individual ratings.

Yield Curve

The yield curve represents the relationship between yield and maturity. The conventional shape being that as the maturity lengthens, the yield will increase. Each security will have its own yield curve, depending on the yield in every time period available.

Appendix 6

London Borough of Merton Balance Sheet Projections- Cash Flow									
2020/21		2021/22	2022/23	2023/24	2024/25	2025/26	2026/27		
(£'000)		(£'000)	(£'000)	(£'000)	(£'000)	(£'000)	(£'000)		
	CAPITAL FINANCING REQUIREMENT								
167,459	CFR	162,566	175,452	177,304	174,015	193,462	198,369		
(27,625)	PFI Liabilities	(26,025)	(24,373)	(22,635)	(19,298)	(15,618)	(12,099)		
(1,183)	Finance Lease Liabilities	(1,110)	(10,202)	(8,810)	(7,250)	(5,706)	(16,713)		
138,106	Underlying Borrow ing Requirement	135,431	140,877	145,859	147,467	172,138	169,557		
(111,010)	External Borrow ing c/fwd	(111,010)	(109,010)	(108,700)	(95,000)	(82,500)	(108,228)		
	Loan Maturities	2,000	310	13,700	12,500	0	0		
-	New Loans	0	0	0	0	(25,728)	(8,767)		
(111,010)	External Borrow ing	(109,010)	(108,700)	(95,000)	(82,500)	(108,228)	(116,994)		
27.096	Under / (Over) Borrow ing	26,421	32,177	50,859	64,967	63,911	52,563		
20%	Underborrowing as a % of Underlying Borrowing Requirement	20%	23%	35%	44%	37%	31%		
	RESERVES / BALANCES, INVESTMENTS & WC								
14,000	General Fund Balance	14,000	14,000	14,000	14,000	14,000	14,000		
(16,383)	Collection Fund Adjustment Account	(16,383)	(16,383)	(16,383)	(16,383)	(16,383)	(16,383)		
98,356	Earmarked reserves (excl. Schools)	80,935	72,071	77,009	88,434	88,095	88,095		
11,728	Schools (excl. DSG)	11,728	11,728	11,728	11,728	11,728	11,728		
(24,981)	Schools - DSG (future yrs draw n early)	(104)	(104)	(104)	(104)	(104)	(104)		
451	Capital Receipts Reserve	0	0	0	0	0	C		
9,958	Provisions (exc. any accumulating absences)	9,958	9,958	9,958	9,958	9,958	9,958		
23,875	Capital Grants Unapplied	27,574	22,419	27,039	32,795	38,166	38,166		
13,783	Capital Grants Receipts In Advance	6,767	6,726	6,954	7,182	7,410	7,638		
130,787	Amount Available for Investment	134,475	120,416	130,201	147,610	152,871	153,099		
(70,743)	Debtors	(70,743)	(70,743)	(70,743)	(70,743)	(70,743)	(70,743)		
107,319	Creditors	107,319	107,319	107,319	107,319	107,319	107,319		
(1)	Stock / WIP	(1)	(1)	(1)	(1)	(1)	(1)		
	Balance LT Debtors	(7,067)	(7,067)	(7,067)	(7,067)	(7,067)	(7,067)		
	Balance of LT Liabilities	0	0	0	0	0	C		
5,390	Deferred credits / receipts (non-capital)	5,390	5,390	5,390	5,390	5,390	5,390		
34,898	Working Capital (Deficit) / Surplus	34,898	34,898	34,898	34,898	34,898	34,898		
(27,096)	(Under) / Over Borrowing	(26,421)	(32,177)	(50,859)	(64,967)	(63,911)	(52,563)		
138,589	External Investments/(Borrow ing Requirement)	142,952	123,137	114,240	117,541	123,858	135,434		
	Strategic LT Investments (eg Property Funds)	(10,000)	(10,000)	(10,000)	(10,000)	(10,000)	(10,000)		
	Adjusted External Investments/(Borrow ing Requ		113,137	104,240	107,541	113,858	125,434		

Workforce Strategy Action Plan

The shape of the workforce in Merton is developing to reflect new service delivery models and to support the organisation to achieve its business objectives and outcomes. We will still deliver similar services, but through a number of new ways for example through our partners, shared services and efficient delivery models. This plan is being reviewed in response to the priorites and principles outlined in Merton 2030 and will come forward for agreement in 2022/23.

Overall what we want to achieve is:

Correct alignment of workforce size, skills base

- An agile workforce, which is responsive to changing needs
- A workforce which is representative of and sensitive to the community which is serves
- HR policies which are clear and consistent, and which are focussed on a manager-led approach to managing staff issues.

The composition of Merton's current workforce requires changes to ensure our continued success, meet future requirements and to better reflect our communities. We need to be able to accurately predict the shape of the workforce we will need to deliver our strategic plans and our services.

Each Directorate will:

- Design the future shape of the workforce to best match its service delivery plans and financial context
- Determine organisational structures which support future delivery models and determine the desired combination of directly employed staff, shared services, externalised work, agency workers and volunteers as well as appropriate spans of control for each service area
- Review and action requirements to reflect legislative and regulatory changes as they emerge (e.g. Care Bill, BSF and Children and Families Act)
- Collaborate with strategic partners to develop a mobile and agile workforce serving the residents of Merton, develop new models such as interorganisational working, partnerships and volunteering
- Develop first class customer service behaviours to meet our resident's needs through new service channels were appropriate
- Ensure that all statutory CPD requirements are met
- Ensure that effective change management practices are applied to support employees through any transformation
- Put in place accurate workforce plans
- Promote a healthy workplace, including initiatives on mental health and wellbeing
- Manage their resources effectively

All of the above actions will be monitored through CMT.

The HR function will support the Directorates by a range of actions that will enhance and simplify the processes that managers use in order to provide them with a toolbox of tools, techniques policies, processes and frameworks that are fit for a modern agile workforce. The rapid move to home and remote working and the ongoing need to social distance means that our workforce are now much more reliant on digital solutions and this has caused us to rapidly re-think our learning and development delivery model and fast track our digital offering.

The Action Plan is addressed under the following headings:

- Employee Engagement
- Health & Wellbeing
- Diversity and Equality
- Leadership
- Management Development
- Raising our Performance
- SMARTER Working
- Attraction & Selection
- Apprenticeships/Schools/Graduates
- Essential Training
- Member Development
- Contract Management

The far right column highlights were future decisions will be made on each action.

Area of Activity	Specific Action	Outcome required	Responsibility of	Delivery date	Progress	RAG/Decision Making
Employee Engager	nent					
Communication and Engagement	Work with the communications team to put in place an employee engagement strategy	Continued high levels of employee engagement	Head of Comms/Head of HR & Head of OD	Done	Overall communications strategy is has been developed. Communications strategy for Remote Working has been developed. Staff engagement surveys and regular pulse surveys are taking place.	СМТ

Regular pulse surveys	To undertake short rapid pulse surveys on key identified topics in order to gauge employee opinion	Continued high levels of employee engagement. Further action to be taken as identified through survey	Head of Comms/Head of HR & Head of OD	Ongoing	Feedback from the first and second pulse survey was very positive and engagement high. Communication during a period of crisis was very well received. Directors are now continuing their 6-8 weekly live broadcasts with their teams, also well received	СМТ
Bi-Annual Employee Engagement Staff Survey	To roll out the bi annual survey, benchmarking against previous results and supporting directorate response to issues raised	Continued high levels of employee engagement. Further action to be taken as identified through survey	Head of OD	Sept/Oct 20	Survey has taken place and Directorates are working on action plans, which will also feed into the new Workforce Strategy	СМТ
Employee Benefits	To continue to review and monitor our employee benefits offering	To provide staff with a range of cost saving benefits	Head of HR & Head of OD	Ongoing	Currently reviewing E-Car salary sacrifice / another supplier for Cycle to Work / general Employee Beneifit providsions	CH / CMT
Unions (Not DCC's)	Keep Unions engaged and informed through weekly meetings	Ensure a healthy relationship between Unions and HR	Head of HR	Ongoing	Unions and HR have weekly meetings. Unions are engaged and encouraged to provide feedback on HR initiatives. They feel engaged and informed	HR
Health and Wellbe	ing			_		
Promote a healthy workplace	Work with Public Health to develop a Business Case/Programme of training initiatives	Develop a plan of deliverables and RFQ's over 18 months to support positive Workplace	Head of OD	Oct/November20	The London Healthy Workplace Charter is looking to be replaced, so the implications of achieving this are being reviewed. Regular support provided for staf <u>f</u> via the Merton HUB on all aspects of	HR

		Mental Health (incl. Mental Health First Aiders and Mental Health Champions)			health and wellbeing with a particular focus on mental health and resilience	
Develop Programme of Mental Health First Aid Champions	Work with Public Health to roll out a programme of Mental Health First Aid	To enable capability within Merton to support Mental Health issues	Head of OD	Sept/Oct 20	Currently 23 Mental First Aiders on the Hub, trained and avaialbe to support staff	HR
Promote external support for Mental Health	Leadership Group session for senior managers Promote wider to al employees	To provide staff with sources of advice and support for mental health issues	Head of OD	Ongoing	A range of ongoing training programmes have been commissioned / delivered by our Training providers / EAP provider and through partnering with Able Futures HUB pages have been refreshed and updated to include a range of free tools and information for staff	HR
Employee Assistance Programme Training	Provide training for staff on the EAP	To maximise the benefit that staff can achieve from Merton's EAP	Head of OD	Ongoing	See above	HR
London Healthy Workplace Charter	To obtain accreditation against the Charter	By meeting the charter standards Merton will improve staff knowledge on how to improve their wellbeing	Head of HR	Oct 21	CMT have committed to Merton gaining accreditation of the London Health Workplace Charter however, the Mayor is replacing this so preparation is underway by Merton to review against the Commitment level of the programme during 2022	СМТ

Equality and Diver	sity & Anti-Discrimina	tion				
To support Staff Forums	To enable staff forums to be set up, provide support to the relevant Chairs and Executive Director	Enable diverse groups to have a voice. Progress actions identified where possible	Head of HR & Head of OD	Ongoing	Equality and diversity steering group now to support a plan of action. An Annual Equalities and Employment report is being produced each April and will be a public document. Merton have signed up for and been accepted as a pilot for the WRES. All 9 areas of the WRES standard can and will be reported against for all equality strands across the whole Council	HR/BAME /Staff Forum (Consultation & Engagement)/ Equality & Diversity/ CMT final decision
Race at Work Charter	Provide support to the actions identified as part of the Charter requirements	Enable Merton to achieve charter accreditation and progress actions identified	Head of HR		CMT are awaiting a paper from the BAME Staff Forum on the benefits of becoming a Member of the Race at Work Charter for their consideration.	HR/BAME /Staff Forum (Consultation & Engagement)/ Equality & Diversity/ CMT final decision
Diversity monitoring	Improve the diversity reporting on training events, organisational make up, recruitment and employee relations	Enable Merton to make informed decisions based on accurate and timely data	Head of HR & Head of OD	Ongoing	Reporting will be improved through the Annual Equalities in Employment Report which will be produced in April each year, will be a public document. Results will be reported to CMT and to the Equality Steering Group who will monitor progress against any actions. An action plan has been drawn up	HR
Diversity training	Unconscious Bias training	To enable all Merton staff to understand cultural	Head of OD	Ongoing	Ongoing courses have been commissioned and delivered Work with BAME Forum to assess content and adapt training if required	HR

	Diversity & Inclusion – (E- learning/Webinar)	differences and how they may be perceived	Head of OD	Ongoing	A new E-learning training course is in place. Reporting on completion is reported to CMT monthly. Ongoing Diversity and Inclusion webinars have been deliveredwith BAME Forum supporting the assessment of content and training adapted as required	HR
Inclusive employer	Ensure that recruitment campaigns promote Merton as an inclusive employer	Increase applications from diverse communities	Head of HR		This has been done and is ongoing. Senior appointment panels are now all supported by a BAME panel member. We regularly report on the number of BAME candidates applied, shortlisted and appointed.	HR
Remove any barriers to internal career progression	Identify and address barriers preventing internal applications from diverse groups	Increase the number of internal promotions from diverse groups	Head of OD		 Training to include Diversity & Inclusion Selection & Assessment Unconscious Bias BAME Forum to be engaged 	HR / BAME Forum
Ensure fairness of opportunity at Merton learning events	Encourage and promote all Merton learning and development to diverse groups. Report and monitor on take up	Ensure fairness of opportunity for diverse groups	Head of OD		Training courses and initiatives delivered through a blended approach i.e. classroom based and online to meet diverse needs of the workforce. Due to CV-19 a more online approach to be taken which will with accessibility with staff not having to travel between sites to access training. All training advertised in regular Staff/manager bulletins, L&D Hub Page & iTrent.	HR

Leadership					Latest HR Metrics report on the L&D Equality Analysis showed an equal representational attendance across all training.	
London Leadership Programme	Manage nomination process annually and enrolment on scheme	Develop and build up Merton's leadership capability	Head of OD	In Progress	1 x nominees –We are waiting to hear whether the course will be repeated this year given the pandemic	CEO
Develop a course for Merton's Senior Managers (c.70)	Complete Pearl Catchers programme and proposals for next steps	Enable managers to perform as fully effective complaint managers	Head of OD		Leading Change - 4:4 Delivered Authentic Leadership - 4:4 Delivered Systems Thinking - 3:4 Delivered Talent Management 1:4 Delivered Outstanding programmes now all commissioned	HR
Put in place Leadership Apprenticeships		Supporting leadership talent	Head of OD	In Progress / Ongoing	Review of Strategy and support for apprentices and managers in the organisation agreed	HR
Management Trai	ning					
Induction	Develop new on- line "Being a Manager in Merton" induction programme	To enable managers on Merton's management processes	Head of OD	Ongoing	On line induction programme has been designed and has been delivered	DMT /CMT arbitration if required
Management Development	Develop a suite of on-line training modules for new and aspiring managers	To support and increase management capability	Head of OD	Ongoing	Training and Development continue to be delivered via webinars	HR

Leading Remote	Webinar learning	To support and	Head of OD	Ongoing	New Training and Development	HR
Teams	on "How to Lead	increase			programmes are being delivered via	
	Remote Teams"	management capability			webinars	
Raising our Perfor	mance					
Performance Management	"Managing Performance and Difficult Conversations Remotely"	To support and increase management capability	Head of OD	Ongoing	New Training and Development programmes are being delivered via webinars	HR
Appraisals	Business case and implementation for new on line appraisal process/software	To provide a customer friendly, cost effective process with excellent reporting capability	Head of OD	March 23	Revision to the paper appraisal process have been put in place. Work on an on line appraisal process has been had to be deferred during the pandemic but will be a high priority focus during 2022 and as part of the refresh of the Strategy	CMT
Talent Management	Develop & embed a talent management programme	To encourage development and retention of talent	Head of OD	April 21	Predicated on Appraisal conversations and employee self- nominations	CMT
Succession Planning	Develop & embed succession planning programme	To increase organisational resilience and retention of talent	Head of OD	April 21	Being refreshed as part of the new Workforce Strategy	CMT
Leadership	Develop HIPO Leadership Training Programme	To encourage development and retention of talent	Head of OD	June 21	Being refreshed as part of the new Workforce Strategy	СМТ
Review remuneration for	Analyse market trends and develop	Core professional and	Head of HR		Children's social care recruitment micro site has been developed with	СМТ

hard to recruit	cost effective	business critical			improved design and hopefully	
roles	solutions	skills are attracted and retained			engagement with candidates.	
SMARTER Workin	ng					
Policy	Put in place Policy, Procedure and Guidance	Providing a framework for SMARTER Working compliance	Head of HR	August 20	Completed	СМТ
Support Travel policy roll out	Ensure that policies and processes support the second phase of accommodation and travel strategies	Ensure that all staff understand travel options in the Morden area	Head of HR	April	Provide appropriate guidance and support the removal of parking permits as per the review dictates. Removal of car loan to also be consulted on through the consultation process for staff on other parking proposals. This work stalled during the pandemic during which time parking ceased to be an issue with so many staff working from home. A further paper will be taken by CMT in the new financial year.	СМТ
Merton HUB	Maintain and update the Merton HUB with any SMARTER Working advice, guidance, videos	Enable organisational understanding of SMARTER Working options	Head of HR	Ongoing	Completed	HR
HR Operating Model	Advise CMT on the most efficient and cost effective,	Enable Merton to receive appropriate HR	Head of HR & Head of OD	Sept 2020	Options paper currently with the CEO for his consideration before being submitted to CMT	СМТ

	value for money HR	Advice and				
	operating model	support				
Attraction and Se	lection					
Making the most of our ATS System	Comprehensive management reporting on all the stages of recruitment Working with the supplier to understand full system functionality and what that could bring to Merton	Best value from the system	Head of HR	Ongoing	ATS working well and well liked by Merton managers. Further functionality has been rolled out.	HR
Develop our employer brand	Identify an employer brand for Merton Ensure excellent recruitment web pages are available including videos (Snr Mgt & staff) Access to on- boarding e- learning before arrival	Merton Council perceived to be an employer of choice attracting high quality candidates	Head of HR	April 20	Apprenticeship and Graduate pages have been updated. Job page updated. Our branding on Guardian on-line matches our branding on our job pages. Social worker pages have been updated and well as our social media channels	HR
Reduction of agency and interims	Reduce number and convert to perm or remove	Reduction in number and cost of off payroll workforce	Head of HR	April 21	Further reduction requires CMT support to progress_and will be picked up in the refresh of the Workforce Strategy	СМТ

Reduce cost of	Mandatory 2	Health and	Head of HR	Dec 20	Costs have been escallating but this	HR
agency and	weeks annual	wellbeing of off			is due to the increased requirement	
interim workforce	leave at Xmas roll	payroll workforce			for resource due to the pandemic	
	out of year 2 of	and saving for			which is unavoidable and necessary	
	this initiative	Council				
Recruitment and	RFQ for on-line	Provide	Head of OD	Aug / September 20	Now live	HR / BAME
Selection Training	Recruitment and	appropriate skills				
	Selection E-	training for all				
	Learning	Managers who				
		are required to				
		recruit				
Apprenticeships, Se	chools and Graduates					
Apprenticeships	Re-tender	Ensure best value	Head of OD	Dec 2020	Provider contracts in place	PB/OP/CMT/
Training Tender	Apprentice training	for Merton and				Cabinet
	providers as a	streamline				
	framework	process and				
		increasing				
		efficiency of				
		resources				
Information for	Refresh Merton		Head of OD	Aug 20	Refreshed to reflect new strategy	HR
Apprentices	Intranet (HUB) L&D				and approach	
	pages/Apprentice					
	Guidance					
	Develop		Head of OD	Sept 20		HR
	Apprentice Videos					
	for website					
Management	Launch of new		Head of OD	October 20	Roadshows held	HR/ DMT
apprentices	Level 5					
	Management					
	Apprentice cohort					
Schools	Launch of schools		Head of OD	October 20	Promotional material developed for	HR /CSF DMT
Apprentices	L3 Apprentice				schools return	
	cohort					

	Develop Schools specific intranet material		Head of OD	Aug /Sept 20	Developed Apprentice Engagement Checklist	HR /CSF DMT
Increase the number of apprenticeships	Increase the number of apprenticeship places	More apprentices	Head of OD	Ongoing	New strategy in place	HR
Increase apprenticeships through our contracting	Put in place a formal process which ensures contractors are making best use of apprenticeships	More commitments to apprenticeships within specifications and contracts	Head of OD	April 20	 The Council's Social Value policy, toolkit and guidance is in place which contains guidelines for apprenticeships. Working with Procurement and Future Merton we now have identified all contracts let across the Council and have commenced engaging with Conway and contractors of high value spend to identify apprentices engaged (as a result of the award) to count towards our Apprentice/Contractor figures. Additionally, we will seek to apply the appointment of local Apprentices within the award criteria of all new contracts let in excess of £100,000 (as part of the Social Values Toolkit) 	CMT / HR to deliver
Develop a menu of higher level apprenticeships	Two cohorts supported through 19/20	Ensure take up of higher level apprentices	Head of OD	Sept 20	The council is able to support higher level apprenticeships. Developed a dedicated page within Merton website and reviewed our	HR

I

		across the organisation			Intranet pages to provide details of current Apprenticeship courses available.	
Working closely with CSF to ensure provisions are made for apprenticeships for vulnerable people to include looked after children and care leavers	Enable Looked After individuals to participate in apprenticeships at Merton Council	Well-supported young people progressing well through apprentice training	Head of OD	April 20 / Ongoing	No. of Apprentices who are Merton residents. Non Schools - 101:23 Residents Schools – 30 of which 8 Residents Working with CSF (Elaine Smith and Melissa Stewart) to discuss ways to be more inclusive of looked after children. The new Apprentice processes will support this initiative with Towards Merton now engaged at outset of Apprentice recruitment process and added to Redeployees database to receive job alerts as roles are advertised internally	HR
Aim to replace longstanding agency assignments with apprentices	HR to work with Snr Mgt. to encourage them to convert to apprenticeships where possible	Less agency staff and more apprentices	Head of OD	Ongoing	To be incorporated into DMT Apprenticeship Roadshows – Need to promote opportunities for engaging Apprentices over Agency at the RAF stage. Comensura report from now identifies roles with live recruitment campaigns	HR/DMT
Graduate Development Programme 2020/21 Cohort	Graduate programme for 20/21	AD Proposals	Head of OD	Completed but will work towards the 21/22 cohort	New Graduate programme "Cohort 22" agreed	CS DMT / CMT

Induction	Develop new on-	To support on-	Head of OD	September /	Completed	DMT /CMT
	line Induction	boarding of new		October 2020		arbitration if
	programme	staff				required
Template of	Complete Training	To ensure that all	Head of OD	July 20	Completed Learning Pathways live	HR/DMT
training needs	Induction	staff are clear			on the HUB	
	pathways	what training				
		they need to				
		complete to				
		achieve their				
		career aspirations				
Re-tender and	Re-tender Essential	Ensure essential	Head of OD	Jan 21	In progress and will also be	PB/OP/CMT/
move to on-line	Skills training	skills training is			addressed through new Workforce	Cabinet
learning	providers as a	available for all			Strategy	
	Framework	staff through				
	(Recomissioning to	digital delivery				
	Webinar modules)					
Essential skills	Re-tender essential		Head of OD	Nov/Dec 20	Completed	HR
	skills training to E-					
	learning modules					
	where appropriate					
Safeguarding	RFQ for On-line L1		Head of OD	Aug/Sept 20	New Training has been launched	HR
	Safeguarding					
	Training					
Information	Purplephish	Introduce Cyber	Head of OD	Aug 20	New training due in April	HR/ CS DMT
Governance	training	security training				
	Implementation	across the Council				
Member Training						
	Management of		Head of OD	Nov 20	Delayed due to Covid	SGPC
	Residents Event for					
	2022					

	Develop 2022 Members Training Programme (& material)	Head of OD	June 21	Papers being taken to S&GP Committee in March 2022	HR /CS DMT
Contract M	lanagement				
	Retender Occupational Health	Head of OD	June 21	Contract agreed	OPG/PG Cabinet
	Retender Comensura Contract	Head of OD	Sept 21	Cotract agreed	OPG/PG Cabinet
	Retender Employee Benefits/EAP	Head of OD	April 21	Agreed	OPG?

PROCUREMENT STRATEGY _ DECEMBER 2021

INTRODUCTION

The National Procurement Strategy defines Procurement as:

"The process of acquiring goods, works and services, covering both acquisitions from third parties and from in-house providers. The process spans the whole cycle from identification of need, through to the end of a service contract or the end of the useful life cycle of an asset. It involves options appraisal and the critical 'make or buy' decision which may result in the provision of services in house in appropriate circumstances"

Although the definition is primarily about procurement, it also about the need to secure sustainable services, products and outcomes that meet the needs of the community we serve. Strategic procurement also encompasses collaboration, including the need to develop partnerships, consider delivery options and ensure value for money for every pound spent.

Merton has taken the approach of investing in and using its procurement team more effectively. Procurement and commissioning should be at the heart of the authority's thinking because procurement is not solely about compliance, although it is required. More importantly, procurement is necessary to help deliver benefits to our communities through specifying additional social value and engaging with local companies and voluntary sector groups.

This document sets out the Council's strategic approach to procurement for the next four years. It is not intended to be a procurement manual; however, the principles should be applied to all procurement and commissioning, recognising that procurement must work closely with our health and social care colleagues to deliver value for money from all commissioning and procurement.

Consideration of this strategy is not optional - it is to be read in conjunction with the Council's Contract Standing Orders (CSO's).

The Procurement Strategy emphasises the continuing importance of sustainable procurement being used to support wider social, economic and environmental objectives in ways that offer real long-term benefits to the residents of this borough.

Cost reduction and efficiency targets will not be achieved if the Council fails to approach competition positively, taking full account of the opportunities for innovation and genuine partnerships, which are available from working with others in the public, private and Voluntary, Community and Faith Sectors ("VCFS").

This strategy provides a corporate focus for procurement. It embraces the Council's commitment to strategic procurement and sets out the Council's aspirations. More detail on procurement processes and procedures will be found within the Contract Standing Orders, the Procurement Toolkit, and the Social Value Toolkit all of which can be found on the procurement and Commercial Services team pages of the intranet.

COMMERCIAL SERVICES

The strategy will contribute to delivering the long-term goals of:

- The Business Plan 2022-26
- ➤ The MTFS
- Divisional Service Plans
- Community Plan

The principal means of disseminating detailed procurement guidance are Commercial Services (including the running of various monthly training sessions), quarterly procurement forums, the departmental Operational Procurement Groups (OPGs), the corporate Procurement Board (PrB) and the intranet.

OBJECTIVES AND BENEFITS

The overarching objectives of this strategy are:

- To evaluate and improve current procurement practices to achieve better value for money and to ensure customer/client needs are met
- To ensure best practice examples are identified and applied consistently across the organisation
- To align procurement activities with other strategies adopted and to ensure that corporate objectives are addressed
- To ensure that current and future procurement activities are planned, monitored, and reviewed effectively including identifying opportunities for collaboration with both private and public sector bodies as well as the VCFS
- To ensure the delivery of a category management approach to commissioning and procurement, across the entire organisation
- To strengthen the knowledge and skills of all officers involved in procurement and commercial activities

In taking this strategy forward, the Council expects to realise the following benefits:

- Demonstrate continuous improvement and achieve value for money through the efficient procurement of goods and services
- More efficient procurement processes
- Better risk management
- Strategic procurement planning
- Effective spend analysis and measurable cash savings
- Proactive contract management
- Greater use of standard processes and templates
- Compliance with appropriate legislation
- Compliance with the Council's Contract Standing Orders
- Collaboration, including with other authorities, local businesses and the VCFS
- Use of the e-Tendering system, exceptions agreed in advance
- Reductions in challenges to our procurements
- > Encourage communication and interaction with local and national suppliers to

Page 135

understand their views

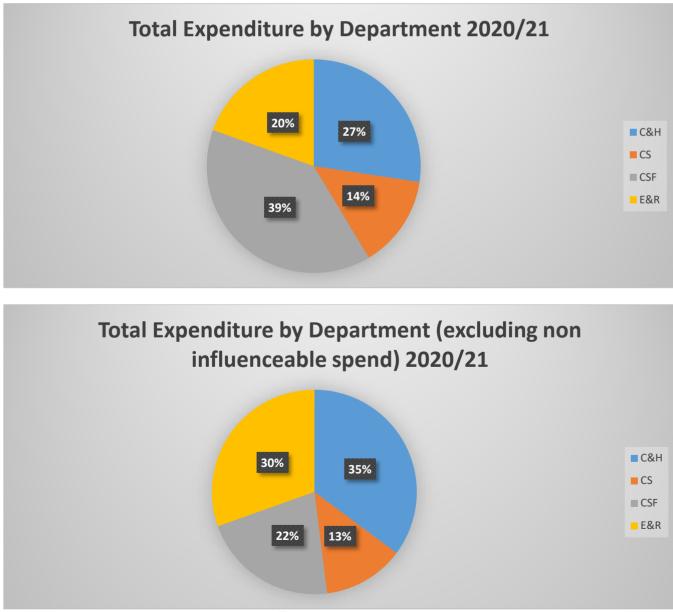
Develop relationships between the Council, the business community and the broader voluntary sector which create mutually advantageous, flexible and long term relations

Our vision for procurement is to provide a first class service for our residents whilst we build on best practice to ensure value for money in all our procurement exercises.

OVERVIEW OF PROCUREMENT AND COMMERCIAL SERVICES

The London Borough of Merton spends approximately £200m each year on goods and services on behalf of Merton's residents. Of that £200m, the Council was able to influence approximately £120m for financial year 2020/21.

The range of goods and services is varied but includes services for schools; waste collection; care services for children and adults; maintaining the highways, parks and services; encouraging business growth; and major construction works.



Updated expenditure 1 April 2020 – 31 March 2021

COMMERCIAL SERVICES

Commercial Services is part of the Infrastructure & Technology division of the Corporate Services department. It was set up specifically to provide professional procurement and commercial advice, guidance and support to the departments and responsible officers. Procurement in the Council takes place across all departments and is undertaken in what is called a 'devolved' model. This means that responsible officers in the departments undertake day-to-day operational procurement.

Following a review in 2017, it was agreed to pursue a centre-led approach.

The consolidated category management approach for high value, high risk expenditure with devolved responsibility for low risk, low value expenditure ensures a common strategic approach to sourcing and supplier management, driving much needed Value for Money and savings.

The revised approach provides Departments with a level of local control and influence with respect to commissioning, brokerage and contract management, whilst providing specialist support through a professional central resource able to assist in the development and implementation of sourcing strategies.

Commercial Services underwent a restructure in late 2017 to better support the agreed delivery model for procurement. A review of this operating model is scheduled for completion in 2021/2022.

The main objectives of Commercial Services are to:

- provide professional procurement resources to support and advise internal and external partners such that all Merton's procurement decisions deliver:
 - Council objectives by demonstrating value for money
 - Synergies with the Council's MTFS
 - The effective use of resources
 - Expenditure that is managed strategically to achieve social and community benefits
 - Continuous improvement in service delivery
 - Deliver efficiency savings over a three-year period through the implementation of category management
- lead the implementation of the Council's Category Management approach and its Make or Buy agenda by providing a professional procurement service to all clients across the Council.
- be responsible for the development and delivery of robust, overarching Category Management plans, working alongside clients to profile and deliver the service areas procurement and commissioning strategies.
- > provide strategic commercial advice as and when required
- provide specific advice on EU Regulations, UK Public Contracts Regulations, and associated areas, including latest case law
- drive best practice in procurement
- > provide spend data and analysis and to assist in the Identification of potential

savings opportunities, fraud, areas of collusion and areas of collaboration

- ensure the Council's contracts register is kept up to date by working closely with colleagues via departmental OPGs. Responsibility for entering information onto the contracts register and ensuring that the information is up to date and accurate, rests with the departments
- engage with partners and potential partners with the objective of streamlining the procurement process, i.e. making the Council an easier organisation with which to deal
- ensure that officers involved in procurement hold the correct level of knowledge, and to provide skills training where appropriate
- > provide up to date support via the intranet, toolkits, procurement guidance and advice.

Procurement is not simply about lowest price; rather it is a strategic tool to ensure that we receive best value whilst putting the needs of Merton's residents first.

Effective procurement and commissioning is about managing the whole life cycle of the goods and services we procure, and ensuring that specifications are right and fit for purpose with clear outcomes and purposes.

The Council adopted a Procurement Governance and Gateway process that comprises four key elements: the Procurement Board; the Procurement Gateways; Departmental Operational Procurement Groups (OPGs); and the Risk Assessment Tool. These four elements are designed to work together to enable the Procurement Board to exercise effective oversight, control and to provide direction to procurement activity Council wide.

The Council is currently in the process of rolling out its Social Value Measurement Charter.

Social Value is about leveraging external spend and relationships to maximise the additional benefit that can be created by procuring or commissioning goods, works and services above and beyond the benefit of the goods and services themselves.

Built as an Excel spreadsheet, the Social Value Measurement Charter is a way in which bidders can identify areas that they can add further value to throughout the life of the contract. The submission of the charter constitutes a firm commitment which forms part of their contractual obligations should the bidder be successful in winning the tender. Proxy values mean that the completed SVMC achieves a 'score' which can then be evaluated objectively and compared against other bids.

Since 2017/18:

- the Council's Contract Standing Orders (CSOs) have been revised and updated twice;
- the use of the Council's e-tendering portal for all procurements, has been reinforced;
- departmental OPGs have been revived;
- the implementation of category management commenced;
- the procurement toolkit refreshed alongside a new contract management toolkit; and
- Procurement Forums have been re-introduced.

COMMERCIAL SERVICES

2020/21 saw the continued implementation of category management across the entire organisation (somewhat delayed due to the ongoing Covid-19 pandemic and its impact on business as usual for both Merton and its supply chain), the roll out of a more robust approach to contract management as well as the deployment of a new spend analysis tool. Processes and procedures were also amended to take into account the UK's exit from the EU.

2021/22 will see a review of the current operating model. This is to ensure that the Council has a holistic view of its procurement and commercial capabilities and to ensure that it can meet the requirements as set out in PPN 05/21: Procurement Policy Note – National Procurement Policy Statement (June 2021), as well as deliver against the new procurement regulations (once published).

KEY THEMES

a. Value for Money (VFM)

As ever, the Council will need to make substantial year on year savings for the ongoing future. Every pound spent must deliver true value to the community, whether that is by better management of our existing contracts, proactive spend analysis, being more commercially astute, or through reviewing current services and potential delivery models.

Knowing how, where and on what our money is spent is being used to drive a supplier review to maximise savings. During 2021, the Council invested in additional functionality of its e-financial system - with the specific aim of providing more robust spend data and analytics.

2022 will see the deployment of this tool as historic data is uploaded to provide as full a picture as possible of Merton's spend, as well as enabling the Council to review its supply base. Complementing this will be the Council re-let P-Card contract. Access to greater management information will enable the Council to further reduce its off contract spend.

Additional efficiencies can be realised by reducing the overall number of suppliers. This exercise will also help us to develop and shape supply markets, define the skills to develop the market and to negotiate better outcomes for the Council and service users.

Principal Objectives

- Undertake regular spend analysis of the Council's full non-pay spend with recommendations in how to identify and capture efficiencies
- Supply base review and rationalisation
- Make / buy reviews of services
- Challenge specifications and assumptions around strategic contracts

b. Category Management

By grouping together products and services according to their function (e.g. care, construction, transport, professional services etc.) the Council can better manage the overall spend, whilst maximising our buying power and achieving economies of scale.

A 'Category' is an area of spend determined by known market boundaries separating different products or services. Category Management recognises that suppliers within a certain market are likely to have similarities that enable a tailored approach to procurement.

We continue to develop our capacity and capability in Category Management to support the major commercial decisions the Council is facing. We will add value to projects we support, bringing commercial insight and support throughout the commissioning lifecycle. Recognising this challenge, we will also develop our staff through a revised professional training programme. It will also enhance their relationship and partnership building skills. This means they will spend less time involved in the administrative task of running tenders and spend more time with customers, commissioners and our major suppliers.

Principal Objectives

- > Develop a suite of category strategies to drive further savings and efficiencies
- > Embed a category management approach across the Council
- > Category management specific training programme

c. Contract Management

We will manage our major contracts more actively to drive continuous improvement in performance and efficiency and further develop contract management across the Council. We will provide greater visibility of the performance of our top contracts to help to improve the management of major suppliers and ensure they are delivering against the agreed performance standards.

By reviewing strategic contracts and adopting a more commercial approach to the management of our key contracts, we will ensure that improvements and efficiencies are delivered.

We will also work with operational contract managers in departments to build on best practice and provide training in contract management techniques.

The outcome of this change will be measured by the monitoring of contract performance and by the identification of improvements in performance levels and additional efficiencies during the life of a contract. Furthermore, as we develop stronger relationships with our key suppliers, we will be recognised as their 'customer of choice' that may lead to increased market intelligence and therefore improve our opportunities for innovation in the marketplace.

Through a clear commercially led approach to contract management, we will ensure a greater focus is directed towards obtaining the required outcomes. This will include increased monitoring, management of supplier performance through robust SLA's and KPI's (including the delivery of community benefits), and where performance is not being achieved, an action and improvement

plan will be implemented.

Principal Objectives

- Reduce non-contracted spend
- > Embed contract management principles across the Council
- > Hold regular performance meetings with suppliers
- > Set clear and proportionate KPI and SLA targets for suppliers
- Link payment to performance (where appropriate)

d. Partnering and Collaboration

Partnering means the creation of sustainable, collaborative relationships with suppliers in the public, private, social enterprise and voluntary sectors to deliver services; carry out major projects; or acquire supplies and equipment.

Partnerships can be beneficial and integrated in service delivery, but it needs to be recognised that this is not necessarily an easier contract style - indeed, partnering agreements are likely to be more challenging than traditional contracts. A partnership agreement will therefore require careful preparation and procurement. Partnering should be considered when engaging in best value reviews of services as a potential alternative to established methods of service delivery.

When formulating our procurement strategies, we will ensure that we take account of potential opportunities afforded by partnering and collaborating. We will also look at existing framework agreements when considering any future options for procurement and where appropriate the use of any national, regional or pan London procurement arrangements that fit with the Council's strategy.

Collaboration describes the various ways in which councils and other public bodies come together to combine their buying power, to procure or commission goods, works or services jointly or to create shared services.

Collaboration is a form of public partnership; its major benefits are economies of scale and accelerated learning.

We will ensure that contractors and partners have priorities that align with those of the Council. We will also ensure that they understand how these contribute to the Council's performance.

The Council will actively participate with other authorities and organisations where appropriate and feasible, to seek economies through joint procurement, joint commissioning, framework agreements and shared services.

Principal Objectives

- Work with other public bodies to seek joint partnering and collaboration opportunities
- > Investigate the greater use of collaborative contracts
- Look to use existing framework agreements where appropriate

e. Market Management

The Council will continue to work with a more diverse group of providers. In some areas there are strong markets but in others, they are either small or not yet developed. The Council will make full use of all the different methods of delivery available, including joint ventures, public, private and VCFS options. Through procurement, we will support the growth of local businesses and other organisations by encouraging the use of local suppliers. Whilst staying within the legal constraints of public sector procurement, the Council will encourage local suppliers to work with us, recognising and exploiting the ability to create a positive climate for firms based in Merton. The Council will endeavour to support a thriving local business sector, providing opportunities for suppliers to develop the capacity to win future contracts from the Council and other public sector partners.

This approach recognises that by encouraging sustainable high quality local employment, the Council is reducing the demand and thus cost of other public services. The Council will seek to encourage innovation, improve skill levels in Merton, create jobs and retain money in the local economy.

Principal Objectives

- Identify where market capacity may be weak and where new markets may need to be developed
- Encourage suppliers to develop innovative approaches
- > Foster a collaborative approach to procurement
- > Work to increase the proportion of spend with SME's and VCFS
- Take steps to promote and encourage local economic growth e.g. reducing the barriers to SME and VCFS participation
- Hold regular supplier engagement events

f. Supplier Relationship Management

The Council will build strong, long term, positive relationships with suppliers across all sectors, not just when actively procuring goods and services but also when considering alternative delivery models e.g. social enterprises.

The Council will establish strategic relationships with suppliers to ensure that both parties are delivering against the commitments within the contract and build upon mutual experience and knowledge to embed continuous improvement practices throughout the contracted period. Effective engagement with suppliers will also inform future specifications. This will ensure that the Council is approaching the market place with requirements that meet clearly defined needs and are commercially attractive to potential bidders.

The Council commits to making all procurement activity fair and transparent as well as encouraging a diverse range of potential bidders to participate.

A suite of standardised documents and contracts will be developed for use across the Council to ensure consistency and to make the procurement process more accessible to suppliers.

Principal Objectives

- Engage with key suppliers in all sectors
- Robust contract management
- Explore new models of service delivery and welcome dialogue with communities and suppliers to establish new and innovative procurement practices
- Encourage a diverse range of suppliers to work with the Council

g. Developing People and Improving Skills

Procurement is a key activity in sourcing the skills, services and supplies required by the Council to deliver community outcomes. The officers who undertake procurement and contract management activity are vital to the successful delivery of the Councils strategic procurement objectives. The required capacity and skills will continue to be developed in departments with support and guidance from Commercial Services.

Commercial Services will develop other ideas to encourage officer participation. These will include the offering of regular 'drop-in' sessions, which will allow any topic of interest to be discussed informally. In addition, specific targeted training will be developed and made available to officers/teams and divisions as required.

Regular procurement forums for all Merton responsible officers will continue to be offered. Active participation will be encouraged by the use of focus and working groups on specific topics of interest such as: toolkits, market engagement and benchmarking.

The forums will:

- Bring together all professionals across the Council working on procurement activity into a single forum
- > Provide a platform for evidence sharing and best practice (both internal and external)
- Introduce and embed a co-ordinated and consistent Merton approach to procurement
- Identify savings and efficiencies opportunities

The forum is a reference group, accountable to the Procurement Board, with recommendations and updates to be fed bilaterally.

Principal Objectives

- Provide a career path for practitioners of procurement with clear roles and responsibilities
- Provide skills and training and learning & development opportunities for officers
- Ensure that procurement best practice advice is available via the Procurement Toolkit

h. Systems and Processes

Continued use of the e-Tendering system has improved compliance and at the same time, it has streamlined the tendering processes.

The contracts register is part of the e-Tendering suite that is in the public domain so that any interested parties may view it. This has led to greater visibility of Council spend which will be fed into procurement and resource planning and should lead to greater opportunities for efficiency savings. It will also make it easier for members of the public to have their requests under the Freedom of Information Act 2000 (Fol's) answered quickly and efficiently.

Principal Objectives

- > Maintain an up to date contracts register
- Increased use of the e-Tendering system
- Investigating the strategic use of e-Auctions
- > Training in the use of the procurement toolkit
- > Develop a comprehensive rolling 1-3-year procurement plan

i. Sustainable and Ethical Procurement

Sustainability is an important consideration when making procurement decisions. It ensures that we consider impact of environmental, economic and social factors of procurement decisions along with price and quality.

Merton is committed to making its spending decisions in a way that delivers both value for money on a whole life cycle basis, and achieving wider economic, social and environmental benefits. It is important to be aware of, and look for signs of unacceptable practices, such as modern slavery, fraud and corruption, in the supply chain

The Council has set targets, for its operations, of aiming to become carbon neutral by 2030, including procured services. Merton will actively consider how services are provided that are in keeping with the targets we have committed to, working with companies who are willing to take an active role in reducing the carbon footprint of their activities in Merton and for their company as a whole.

Principle Objectives

- Ensure all Commercial Services staff undertake the Chartered Institute of Procurement and Supply's (CIPS) online course on Ethical Procurement and Supply
- Require suppliers and contractors to reduce the negative environmental impact of goods, works and services by considering whole life costs; ending our use of single use plastics; and reducing the carbon impacts associated with goods works and services.
- Require information from potential suppliers on how they will help us to progress our environmental objectives as part of the delivery of a contract.
- Require contractors to comply fully with the Modern Slavery Charter 2015, wherever it applies, with contract termination as a potential sanction for non-compliance.
- Challenge any abnormally low-cost tenders to ensure they do not rely upon any potential contractor practising modern slavery.

GOVERNANCE FRAMEWORK

Merton's procurement is governed both by UK Law and by Merton's Contract Standing Orders. These are mandatory for officers of Merton to follow.

a. The Corporate Management Team

The Corporate Management Team (CMT) will continue to initiate and lead all procurement activity and endorse and support adherence to the procurement strategy across the Council. CMT will set the strategic direction of the Council, empower officers and hold officers to account in the delivery of the strategy.

b. Contract Standing Orders

The Council will comply with the wide range of legislation, regulation and guidance, which governs procurement. The Council's Contract Standing Orders were recently updated to take into account the impact of the UK leaving the EU, lessons learnt over the past years as well as emerging best practice principles. The revisions to the Council's CSOs were reviewed by Full Council in July 2021, after which they became effective immediately.

Adherence to the Contract Standing Orders will be enforced to ensure the highest standards of probity and compliance, one of Merton's principles underpinning procurement activity.

c. The Procurement Board

The Procurement Board is the primary strategic agent through which procurement activity is governed. The Procurement Board is made up of senior management officers and procurement professionals and is chaired by a Director.

The main functions of the Procurement Board are:

- Oversee the production and management of the procurement strategy
- Assure that procurement is managed competently and legally
- Ensure changes in legislation e.g. The Social Value Act (2012) and best practice are embedded in the Councils procurement practices
- > Assessing whether procurement is achieving best value for the Council
- > Ensuring that staff engaged in procurement have the required skills
- > To be responsible for the Operational Procurement Groups (OPG)

d. Departmental Management Teams

Departmental Management Teams will receive regular reports from their Operational Procurement Group representatives and ensure that the Procurement Strategy is being delivered effectively within their respective departments.

e. Operational Procurement Group

The OPG's are the operational arm of the Procurement Board, and are the means through which departmental procurement activity is planned and coordinated. One OPG exists for each department and the Groups co-ordinate, risk assess and manage the flow of all procurement activity. Each group is championed by a departmental procurement lead who also attends the Procurement Board.

f. Procurement Gateway process

A risk-based approach uses a series of minimum criteria and risk triggers to determine which procurement activities will come to the Procurement Board.

Currently projects need to be brought to the Procurement Board for review where:

- the total value is over £2m (or annual value over £750k)
- > or the decision to award the contract is to be made by Cabinet or
- three or more risk triggers are assessed at amber level or greater. These include: political or reputational risk; impact of failure on service user; and maturity or volatility of the market.
- > The contract is for a concession

g. Financial Regulations and Procedures

The Financial Regulations and Procedures are the internal rules applicable to Merton's financial processes and these have also been reviewed to take account of current and recent changes in procurement practice e.g. use of Framework Agreements. Within the options appraisal carried out for each procurement project there will be included due consideration to the methods of financing the project available i.e. capital borrowing, leasing, and other alternatives.

h. Procurement Plans

These plans identify the required strategic procurement activities for a period extending 1-3 years into the future. The departmental procurement plans inform the Corporate Procurement Plan, which will encompass all major procurements due in the following 1-3 years. This will allow for enhanced planning and scheduling, improved visibility and improved risk management for the Council's major procurement activities. The Procurement Board oversees procurement plans.

i. Procurement Templates, Toolkits and Training

The 'Procurement Toolkit' is available to officers via the Procurement section of the Intranet. It provides specific procedural guidance and templates for procurement activity.

The Council continually reviews and updates its procurement toolkit and associated guidance. It is against this procedural guidance that individual compliance will be measured to ensure best practice, legal compliance and whether there is any off contract spend.

The Commercial Services continually works with departments to improve the toolkit and templates. The last revision was published in March 2021.

Officers are advised to book on one of the many training sessions aimed at assisting them navigate their way through the CSOs, the use of the e-Tendering portal and the Public Procurement Regulations.

j. The Contracts Register

The Contracts Register is a Council-wide record of all contracts that the Council has entered into above the value of £5,000.

The Contracts Register is currently part-hosted via the London Tenders Portal as part of the Council's e-Tendering system. Responsible Officers must ensure that all contracts are entered

onto it and that they are kept up to date.

The Contracts Register will continue to be a key component to co-ordinate and risk manage procurement activity at the corporate level and will assist with Fols.

k. e-Procurement

During 2019, the Council again re-let its contract for Pro-Contract. The system provides officers and suppliers with an effective and efficient way to electronically manage tender and quote processes. The system is designed to allow staff to conduct requests for quotations and tenders online, much more quickly and to allow potential suppliers to respond without the need to complete numerous paper forms.

We will ensure that the benefits of e-Tendering continue by the promotion and monitoring of the system. The use of the e-Tendering system was made mandatory as of 1 April 2012.

Improved use of the e-Tendering system will provide corporate visibility on spend and prevent duplication of processes. Improved corporate visibility will in turn allow greater scrutiny of the management of spend across the Council.

I. Looking to the Future

We continue to investigate greater use of e-Auctions and Dynamic Purchasing Systems as a way of saving additional monies.

KEY ACTIONS

A procurement action plan will cover the principal objectives detailed in this strategy document.

To help us achieve our vision, we are taking six key actions:

- 1. Undertaking an external review of our Commercial Service function across the organisation to ensure we have the correct level of skills and resources
- 2. Strengthening our people development plan, ensuring a continued programme of training, coaching and mentoring
- 3. Strengthen contract and supplier management across the Council for key contracts, identifying clear roles and responsibilities and providing professional support for service teams
- 4. Continue to update the procurement toolkit and templates for responsible officers
- 5. Increase use of partnerships and collaboration with other organisations to drive greater efficiencies
- 6. Strengthen the category management approach to commissioning and procurement across the Council.

COMMERCIAL SERVICES

By 2026, we will have:

- Delivered substantial cost savings through strategic contracting, to help meet the Council's budget targets
- Developed a best-in-class service which is highly responsive to the needs of customers, and is valued by them as a strategic partner in developing their own plans
- Encouraged greater levels of spend with local suppliers and have thriving relationships with local businesses and VCFS communities
- Established strong partnerships with other public sector bodies to leverage best value for money

CONTRACT ACTIVITY

List of key tenders planned for calendar year 2022 include:

Contract Title	Department
Disabled Facility Grant Fund for home improvements	Community & Housing
Support and Care Services for Adults with a Learning Disability	Community & Housing
Capital Condition Works Programme 2022	Children, Schools and Families
School Cleaning services	Children, Schools and Families
Mechanical & Electrical (M&E) Services	Corporate Services
CRM delivery partner	Corporate Services
Revenues & Benefits system	Corporate Services
Combined Heat and Power (CHP) plant for the civic centre	Corporate Services
Arboriculture Services	Environment & Regeneration
Parking PCN, permit, and cashless parking solutions	Environment & Regeneration
Environmental enforcement services	Environment & Regeneration
Your Merton various projects	All

CONTACTING US

Please contact us if you have any questions, comments or feedback about the Procurement Strategy: E-mail: <u>commercial.services@merton.gov.uk</u>

Other useful links:

- Procurement section of the Council's intranet: <u>https://mertonhub.merton.gov.uk/councilwide/policyproceduresandguidance/procurement/Pages/procurement.aspx</u>
- National Procurement Strategy <u>https://www.local.gov.uk/national-procurement-strategy</u>
- Local Government Transparency Code <u>https://www.gov.uk/government/publications/local-government-transparency-code-2015</u>
- Audit Commission http://www.audit-commission.gov.uk
- Department for Communities and Local Government http://www.communities.gov.uk
- Local Government Association http://www.lga.gov.uk

Page 148

B) INFORMATION TECHNOLOGY STRATEGY(this strategy is currently being reviewed as part of Modernising Merton – Enabling Information)

EXECUTIVE SUMMARY

This document sets out the Council's vision, articulated as a series of strategic objectives for its information, communication and technology infrastructure and systems architecture.

The development of the document is a result of a continuous comprehensive planning and consultation exercise involving all services across the organisation. It is guided by a number of design principles that provide a broad framework within which the strategic priorities are determined and developed. The aim of these principles is to ensure that the management and development of IT and systems complies with necessary standards and protocols and aligns with the wider strategic direction of the Council by:

- Organising information and systems around customers;
- Automating processes wherever possible;
- Consolidating and rationalising master data sets wherever possible
- Supporting joint working and shared services; and
- Reducing, as far as possible, reliance on highly technical support.

Importantly, the strategy utilises a Technical Design Authority (TDA) to ensure a controlled, disciplined approach to changes to the technical architecture and infrastructure. This is designed to accommodate the demands and requirements that will inevitably arise during the lifetime of this strategy but are not currently known. The role of this body is to manage and agree any alterations that are proposed to the agreed implementation plan that supports this strategy.

The terms of reference for the TDA are currently being looked at as part of a wider review of the Councils IT service, but are designed to ensure it operates in a collaborative, agile way to mitigate against the risk of unnecessary bureaucracy and business interruption, whilst protecting the security of systems and data.

The strategic priorities that this strategy seeks to deliver are:

- Customer focused systems
- Integrated and joined-up systems and infrastructure
- Single source of master data sets
- IT that is fit for purpose now and into the future
- The ability to operate from multiple locations and devices (Remote and mobile working)
- Increased self-service
- Automation where it's efficient and effective to do so
- Systems and infrastructure that are resilient, compliant and experience minimal downtime
- Minimise the carbon footprint wherever possible

All of these outcomes need to be delivered within an overarching strategic aim of becoming London's Best Council with an efficient organisation and reduced operating costs.

These high level outcomes shape and prioritise the activity set out in the supporting implementation plan for the strategy.

ABOUT THIS STRATEGY

This document sets out Merton's vision and strategy for its Information, Communication and Technology infrastructure and systems architecture. In developing the strategy, officers have drawn on information from target operating models (TOMs) and associated service plans delivery plans developed by the Council's businesses covering the period 2020/25. This ensures that Merton continues to take a business-led (and therefore customer-led) approach to the development, improvement and maintenance of its IT assets.

The strategy also reflects the more technical guiding principles and constraints that frame our IT ambitions, either because of legislative requirements or as part of our commitment to adhere to industry standards and best practice.

In striking the balance between responding to business needs and managing IT assets effectively and efficiently this strategy is designed to provide a broad strategic framework for the maintenance and improvement of the Council's IT and business systems. It is supported by a more detailed implementation plan that sets out the operational tasks associated with achieving the strategy. The implementation plan will be reviewed annually; the content of the plan and progress against it will be assured and managed through Corporate Services Departmental Management Team with oversite by the Corporate Management Team. The Assistant Director of Infrastructure & Technology is accountable for its delivery.

BUSINESS CONTEXT

As a high achieving authority, Merton is single minded in its commitment to continuous improvement. The organisation recognises that this will require IT infrastructure and systems that support excellent services and – in the context of a decreasing financial envelope – greater automation and self-service.

The financial context in which we operate requires that the organisation finds ever more efficient ways to manage and improve its IT assets. Where judicious investment is required in order to transition the organisation towards more efficient ways of working on an 'invest to save' basis, the Council allocates funding from reserves earmarked specifically for this purpose. The Modernising Merton and Capital Programme Boards manage this process, awarding funding on the basis of sound business cases and overseeing their implementation to ensure benefits are realised.

Following completion of an external service review, the Council has acknowledged the current limited capacity of its ICT service to deliver the large volume of projects and strategic improvements required. On that basis we have initiated a project looking at ways to improve the strategic planning of its IT function, in order to ensure a closer alignment with future business need, whilst also exploring opportunities to potentially increase capacity through the adoption of alternative delivery models.

Through the development of new Service Planning tools each business has set out its forecast future state and the role that IT will play in enabling this. It is this information that, drawn together, forms the basis of this strategy and supporting implementation plans. The activities reflect the development, improvement and maintenance of IT and business systems needed by services in order to achieve their stated ambitions.

In addition, the strategy incorporates the activity that will be required to deliver cross-cutting transformational projects and programmes of change and improvement. The most notable of these are:

- Remote Working and Modernising Merton a programme of coordinated activity designed to further develop modern working practices that make the most effective and efficient use of office space and officer time.
- Customer Contact a programme that will enable and drive channel shift, the transition of customer interaction to cheaper (usually online) channels and self-service wherever possible.
- Digital by Design the integration of systems and introduction of mobile devices and mobile-enabled systems so that officers can work from any location.
- Mosaic the continuing development of the Council's social care information system.
- Financial systems the continuing development of the Council's financial information management systems.

STRATEGIC DESIGN PRINCIPLES

As this strategy has already acknowledged, Merton must be judicious in its management and development of IT and systems – changes to our infrastructure and systems architecture have cost implications beyond the initial investment as they will require ongoing support and maintenance. In addition, there are a suite of technical standards and protocols with which the Council needs to comply.

To ensure that all of these factors are taken into account, the organisation has adopted a holistic approach to developing this strategy. Businesses have worked through their Service Plans to clarify and articulate their current and forecast future IT needs; but to help frame their thinking and ensure development proposals are realistic a series of design principles have been applied to the process. These will continue to inform our IT development:

- IT systems must be customer centric and support the Council's Customer Channel Design principles.
- IT systems should consolidate information around the citizen, reduce reliance on paper and provide automated workflows wherever possible.
- IT systems must support social inclusion and be user friendly.
- IT systems must improve information use and sharing with Merton partners, where appropriate, and comply with the Information Strategy and IT Security policy.
- IT systems will maximise use of configuration to ensure they are readily upgradable and supported by the vendor. System customisation should be avoided.

- IT systems and Service delivery will be designed with shared function/service in mind.
- All significant IT developments, improvements and technology purchases will be governed and controlled through the Technical Design Authority to ensure technology compliance and maximum value is achieved.

STRATEGIC PRIORITIES

Drawing on information collected from the organisations service and transformational planning, as well as developments in the world of IT, legislative requirements and industry good practice, we have developed a set of strategic priorities that clarify where scarce resources will be focused over the life of the strategy.

These are the high level outcomes this strategy aims to deliver:

- Customer focused systems
- Integrated and joined-up systems and infrastructure
- Single source of master data sets (master data management)
- IT that is fit for purpose now and into the future
- The ability to operate from multiple locations and devices (flexible and mobile working)
- Increased self-service
- Automation where it's efficient and effective to do so
- Systems and infrastructure that are resilient, compliant and experience minimal downtime
- Cyber Security and Information Governance

All of these outcomes need to be delivered within an overarching strategic aim of becoming London's Best Council with an efficient organisation and reduced operating costs.

These high level outcomes shape and prioritise the activity set in the supporting implementation plan for the strategy. The following objectives set out in more detail how each will be achieved.

Customer focused systems

- Council systems that support the Customer Contact Strategy and programme, enabling a customer centric approach, with information consolidated around the service users.
- Support social inclusion by maximising access to IT resources by members of the community and community groups, and by providing user-friendly systems, systems that cater for a wide range of needs in support of the Digital Inclusion Strategy.
- Support the customer contact strategy by providing a consistent customer experience through a variety of channels.
- Customer data stored consistently across various systems.
- System and IT infrastructure enhancements and implementation informed by business need (which in turn articulates customer need).

- Where feasible and beneficial, maximise the benefits of mobile working by gathering multi-agency data at each interaction thereby reducing multiple contacts with customers.
- Systems that comply with the latest accessibility standards to ensure maximum customer inclusion.

Integrated and joined-up systems and infrastructure

- System integration wherever possible and beneficial.
- Actively consider the potential for joint working with partnering boroughs and agencies in all IT decisions.
- Improved through IT systems/infrastructure information use and sharing with Merton partners.
- IT infrastructure and systems that support, enable and promote shared services.
- Support business transformation through end- to-end integration of processes, consolidated customer databases and exploiting e-enabling services and improved service delivery within the council.
- Create and maintain a 'single version of the truth' with appropriate arrangements in place to improve and maintain primary data sources that feed secondary sets with minimal manual intervention.
- Maximise existing investments.

Fit for purpose now and into the future

- Create a clear vision and target operating model for the IT infrastructure and systems architecture that is based on businesses' plans for the future.
- Create and maintain IT infrastructure and systems that support business agility.
- Lead and promote business change through innovation and technology by active participation in wider initiatives such as Smarter Cities and the IOT.
- Actively maintain good market intelligence and scan for new opportunities.

Operating from multiple locations and devices

- Provide business solutions and IT infrastructure that support the Remote working programme and accommodation strategy through mobile and home working.
- Documents available electronically at point of use; reduced reliance on paper.
- Telephone systems and printing follow the worker.
- Deploy, wherever possible, device and operating system agnostic solutions

Increased self service

- Introduce and improve the functionality of web-enabled services and systems.
- Better use and quality of geospatial data.
- Support stronger 'clienting' of the IT service by businesses by raising IT skills.

Systems and infrastructure that are resilient, compliant and experience minimal downtime

- Maintain infrastructure and processes that provide effective disaster recovery.
- Develop and regularly test business continuity plans.

- Achieve and maintain compliancy with PSN, N3 and CJSM regulations.
- Manage and monitor 'downtime' that is as close to zero as possible.
- Introduce, develop and maintain change control mechanisms.
- Adopt a 'cloud first' managed/hosted infrastructure approach wherever appropriate

CHANGE MANAGEMENT

A key factor in delivering this strategy will be the introduction and maintenance of effective change management mechanisms. As the Council increases its reliance on technology through programmes such as Customer Contact and Remote Working but also seeks, in parallel, to reduce the cost of maintaining and supporting systems and IT infrastructure, establishing effective governance and control of IT assets will become even more important.

The uncontrolled and ungoverned development of systems and IT infrastructure risks not only confusing and disrupting the system and IT architectures, but also carries a cost implication: improvements will be inefficient where technical support and maintenance resource implications have not been correctly understood. This could, in the longer term, counteract business benefit/efficiencies if not properly planned for.

It is therefore important that explicit arrangements are put in place that guarantee that appropriate discipline will be consistently applied to the development of the organisation's system architecture and IT infrastructure. Whilst this strategy and implementation plan provides a route map for investment over the coming four years, it cannot be expected that the requirements of the organisation will remain static over its lifetime. New business demands are likely to emerge that are not currently understood, or are driven by changes in policy or statutory frameworks. On that basis the role of the Technical Design Authority is to manage and agree any alterations that are proposed to the agreed implementation plan that supports this strategy.

The TDA governs and manages development of the Council's systems and IT to ensure that changes and improvements are compliant with not only necessary technical and security standards and data protection, but also Council strategy (i.e.) rationalisation and integration of systems, reduction in support overheads etc. This ensures that there is full collaboration and consultation on any significant proposal to amend the Council's technology architecture (outside those improvements and activities already agreed as part of this strategy and implementation plan).

The terms of reference for the group, which are currently being refreshed as part of a wider review of the Council's IT service are there to clarify the practical scope of the board and define the level of change that needs to be referred to the board and that which can be dealt with locally. This will mitigate against the risk of unnecessary bureaucracy and business interruption.

OPERATIONAL DELIVERY

The core delivery plan for the Infrastructure and Technology division will incorporate activity required for the routine maintenance and upgrading of the Council's IT infrastructure and systems. This strategy and supporting implementation plan captures the activity over and above this core offer, relating to improvements outside those that are routinely expected.

For each of these, a business case has been prepared to secure investment from earmarked reserves or capital resources. This will enable the necessary resources to ensure timely and effective delivery to be made available.

To provide consolidated and resilient support arrangements, any system that is being supported by individuals within service teams, the support arrangements will be migrated to the IT infrastructure and Business systems team.

Prioritisation and sequencing of the programme will be managed through the Modernising Merton Board to ensure that it takes account of pan-organisation imperatives and priorities. Regular reports on progress and resource management will be submitted to CMT, in addition to Corporate Services DMT.

In addition, a set of Service Level Agreements sit alongside this strategy and set out agreed metrics and service standards to enable departments to assure and monitor delivery.

BUSINESS CONTINUITY

Business continuity will continue to be assured through the utilisation of four planned maintenance weekends per year. These allow crucial system and infrastructure updates and improvements to be made with minimum impact on service provision.

Business continuity arrangements will be further enhanced through the introduction of Office365 across the business, which together with the recent move to Skype for Business allows staff to operate and work seamlessly from any geographic location, subject to data protection regulations, in the event that we were no longer able to occupy any of the Councils offices.

We will continue to ensure that the remote access infrastructure is available with diverse internet routes.

Business continuity plans will be routinely reviewed and tested.

DISASTER RECOVERY

The Council's IT infrastructure and business systems underpin many of the Council's critical activities. In the event that an incident occurred that interrupted the availability of IT and systems, for example a fire, or borough emergency that affected the Civic Centre, it would be essential that systems were restored as quickly as possible. This is particularly true given the potential for some systems to support civic recovery.

On that basis, the Council has made a significant investment over the last few years in its IT Disaster Recovery arrangements and infrastructure, utilising new equipment to provide remote active DR capacity which allows the Councils core business critical systems to continue to operate in the event of a major incident.

These arrangements will be further enhanced and improved with completion of the works to migrate to Office365 and Microsoft Azure in 2021, which will see a large proportion of the Councils operational systems and information being moved to a 'Cloud' based solution and accessible from any geographic location which will significantly improve the current business continuity and disaster recovery arrangements.

Utilising agreed planned maintenance periods we will undertake regular testing of Disaster Recovery arrangements including operational infrastructure, hardware and emergency backup systems to ensure that they are fully operational.

Finally, we will continue to map and document the Councils Disaster Recovery processes and produce operational maintenance manuals.

All of these activities – along with timescales – are included in the Implementation Plan that supports this strategy.

APPENDICES:

- 1. Implementation plan Breakdown of Capital Information Technology Resourcing 2022-26
- 2. List of IT Systems

RELATED DOCUMENTS

Information Technology (IT) Policy Social Media Protocol Information Strategy

Appendix 1: IT Strategy Implementation Plan Breakdown of Capital Information Technology **Resourcing 2021-25**

Corporate Services	Corporate Priority	Scrutiny	Revised Budget 2021-22	Revised Budget 2022-23	Revised Budget 2023-24	Revised Budget 2024-25	Indicative Budget 2025-26
Business Systems			£000's	£000's	£000's	£000's	£000's
Customer Contact Programme	2	OSC	45	1,081	1,000	0	1,000
Robitics Process Automation	2	OSC	45	55	0	0	0
Web Content Management System	2	OSC	60	90	0	100	0
Aligned Assets	2	OSC	75	0	0	0	0
Environmental Asset Management	2	OSC	0	240	0	0	0
Revenue and Benefits	2	OSC	0	700	0	0	0
Capita Housing	2	OSC	72	0	0	0	120
ePayments Project	2	OSC	0	0	0	150	0
Children's Safeguarding	2	OSC	0	125	0	0	0
Planning&Public Protection Sys	2	OSC	341	0	0	550	0
Kofax Scanning	2	OSC	0	0	150	0	0
Spectrum Spatial Analyst Repla	2	OSC	78	0	0	0	200
Regulatory System IT Implementation	2	OSC	29	0	0	0	0
Parking System	2	OSC	0	0	175	0	0
Ancillary IT Systems	2	OSC	50	0	0	0	0
Youth Justice IT Systems	2	OSC	100	0	0	0	100
Payroll System	2	OSC	156	0	0	0	0
Transport Management System	2	OSC	0	150	0	0	0
Replacement SC System	2	OSC	0	0	1,100	1,000	0
Mosaic Group Work	2	OSC	0	0	0	0	0
EHCP Hub	2	OSC	0	0	0	0	0
SEN Case Management System	2	OSC	48	0	0	0	0
Financial System	2	OSC	0	0	700	0	0
Disaster Recovery							
Disaster Recovery	2	OSC	333	0	0	0	0
Planned Replacement Programme							
Network Extreme switches	2	OSC	0	200	200	200	0
Blade Chassis Replacement	2	OSC	0	0	200	0	0
VM Dev Servers (RW) (2015)	2	OSC	40	0	0	0	0
DXI	2	OSC	0	0	200	0	0
SAN	2	OSC	0	0	0	500	0
Fibre Switches	2	OSC	50	0	0	0	90
PC's & Laptops	2	OSC	100	100	100	100	200
Servers	2	OSC	0	35	0	35	0
SSLVPN Replacement	2	OSC	0	25	0	0	0
Network and Server Management Consolidation (Op	2	OSC	0	0	50	0	
Mgr, Tvista and Event Log Analyser)			0	-		0	100
Replace DB servers	2	OSC	60	0	0	50	0
UPS Battery Renewal	2	OSC	25	0	0	0	50
DR Site Upgrades	2	OSC	50	20	20	20	50
Replace Fluke equipment	2	OSC	20	0	0	0	0
Civic Centre Recabling	2	OSC	70	0	0	0	0
Replace Proxies	2	OSC	150	0	0	0	100
Replace Info blox	2	OSC	35	0	0	0	100
VDI Server Replacement	2	OSC	0	70	0	0	0
Replace Load Balancing Appliances	2	OSC	70	0	0	0	100
Room booking screens	2	OSC	0	50	0	0	50
Update Citrix	2	OSC	0	150	0	0	0
Wifi Rollout Remainder of Civic	2	OSC	200	95	0	0	100
Core Switches Upgrade	2	OSC	0	160	0	0	0
Data Centre (Edwin)	2	OSC	83	0	0	0	0
PABX Replacement	2	OSC	0	0	0	500	50
Office 365	2	OSC	73	0	0	0	0
Other	2	OSC	120	0	0	0	70
Update Citrix			2,578	3,346	3,895	3,205	2,480

(as at December 2021 Monitoring with Bids)

Priority 2 - Promote a dynamic, connected and inclusive community and economy with safe, vibrant high streets Revis and jobs for our residents; Page 157 Scrutiny - OSC - Overview and Scrutiny Committee

System Name	System Description
3Sixty Environmental - FPN	
	Parking System used to issue FPN's (Fixed Penalty Notices)
Academy Housing	Housing Needs system and Insight reporting tool.
Accident Reporting	This is an in-house developed system for recording accidents and potentially violent people.
App Manager	App Manager is a tool used to monitor software performance and alert administrators if there is a problem.
ArchGIS Enterprise	Location intelligence business insight mapping (GIS)
Bailiffs System	System for Bailiff and Debt Recovery operations
Blue LMS	E-learning software for the Mosaic Social Care System The contract is with Servelec Social Care
BlueCloud Analytics	Brings enterprise-class reporting for the library.
CallConfirmLive! (CM2000)	A system used to record homecare visits by providers. Sends data to and from Mosaic.
CareWorks	Youth Offending Team case management system
Civica Icon	Epayment and Income receipting system
Competent Persons Loader	Part of the M3 suite of software which together help to manage all Applications, worksheets and processes for Planning, Building Control, Local Land Charges and Regulatory Services
Corius	Reporting / dash boarding tool for Mosaic.
CRM Dynamics	Customer contact relationship management system
Document Filer	Used for publishing DMS Documents into the internal and external planning explorer
DTF Loader	Used for loading of address data into the M3LP database
e5	Financial management system
ECINS	Safety in Merton system
eForms	Firmstep Forms, Self and Dash Platform
Enterprise	Online library service - allows library users to search for stock held in the London Libraries Consortium library branches, renew their loans, place reservations on titles, pay outstanding charges, use online resources such as Encyclopaedia Britannica, find out about library events, and much more
Events Booking	Events booking system
Exacom (CIL)	CIL is a levy that local authorities charge on new developments over a predetermined size in their area. The money is used to fund infrastructure that the council, local community and neighbourhoods want. The Mayor of London also receives a proportion of this money. The Exacom software captures information, calculates charges, levies, surcharges etc, generates notices and manages finance. It also provides alerting when due dates are reached.
EzyTreev	A system used by greenspace to maintain open spaces, parks, schools trees.
FME	Converts data between different spatial formats to create visual data workflows. Used by a single user - our Senior GIS Analyst.

System Name	System Description
Galileo	Audit system - managed by Richard Asamoah-Owusu and the supplier.
Horizons	Highways strategic management system
Horus	Time recording system
Housing System	Choice based lettings and housing options shows what properties are available each week. Registered users can express interest in properties through a variety of channels – internet, text, mobile app
iExchange	Symphony iExchange allows the export of LLPG/NLPG data to other systems in the organisation. It enables the synchronisation of all departmental address data, meaning that everyone will be accessing identical and consistently up to date information.
iManage	Symphony iManage is a Gazetteer Management System (GMS) and has been designed to provide local authorities with the tools to easily create and maintain a BS7666 compliant Land & Property Gazetteer whilst adhering to national data standards at all times.
Imperial (ICES)	ICES 360 system provides a number of different enforcement solutions for Parking, Environmental and Traffic Managment
InstantAtlas - Merton Data Hub	A website that shows anonymised aggregated data about Merton from sources like ONS for the use of strategic planning i.e. Crime, Areas of depravation etc.
KEL Sigma Plus	Property valuation software
Kofax AP	Scanning OCR and data capture
M3 L&P	Building Control, Local Land Charges & Regulatory Services system to manage all the Applications, Worksheets and processes for that area.
M3 PP	Planning system to manage all the Applications, Worksheets and processes for that area.
MapInfo Pro	Map creation system
Mayrise	This is an Environmental Asset and Street Works Management System. Customer data (manually entered, imports from electoral registrar), Address data, Street data, Asset data, Streetworks data, Map data (live feed from GIS DB10), Enquiries, Contracts. Medical data for applications for disabled Parking Bay. Contains Sensitive personal data.
Moodle	Moodle is an Open Source Learning Management System (LMS) used by Universities, Schools, Government departments, Healthcare organisations, Military organisations, Airlines,Oil companies, Independent educators and many other organisations. In Merton, it in also known as the Learning Zone.
Mosaic	Social care case management and associated finance systems - Adults and Childrens, Transactions and Accountancy
My Neighbourhood	Displays local information like nearest library, polling station
Netloan	PC booking and print payment software - manages use of People's Network PCs in the libraries
NLPG Addressbase	NLPG AddressBase is a hosted service supplied by Aligned Assets for the full national dataset of BS7666 compliant addresses

System Name	-
	System Description
Open Revenues	Housing Benefits; Council Tax; Business Rates; Sundry Debtors (Housing benefits overpayment recovery and Business Improvement District fund collection)
	District fund collection).
Ordnance Survey	
Pentana	Performance recording and monitoring
Peoples Network	This is a public library service covering the People's Network PCs, and the LGfL/Atomwide web filtering.
Planet Press	Special Stationary production for various systems including Revenues and Benefits, Finance, Parking, Print to Post and Bailiff, Supplier of software is ObjectifLune and support is provided by Cannon
Planning Portal Connector	Planning permission portal for customers
Princh	Printing system for libraries, allowing printing from your phone/website without going on a PN machine.
Pro Contract	eTendering portal
РТС	Manage job Scheduling and production work for OpenRevenues; E5; CHAS; eforms;
Registrars	deaths, births and marriages registration system
Ringo	Hosted solution managed by ParkNow used for cashless payments of parking permits
Sharepoint	Used to create websites and securely store and share information and documents
SinglePoint	Singlepoint is a piece of software that enables web-based searching of the LLPG database (via DB10 server) or the hosted NLPG service. This enables things like post code searches on our e-forms and then customers can choose their address from a drop down box.
SiteImprove	site Analytics service
SMART	EDRMS System
SmartPay	Epayment and Income receipting system
Spatial Extensions	M£ extension
SSA - Merton Maps	A web based mapping, GIS and analytics system designed to enable users across the organization to view up to date location data in a map format.
Street Manager	Street Manager will be a digital service that will transform the planning, management and communication of street and road works through open data and intelligent services to minimise disruption and improve journeys for the public. Currently Street works department within Merton uses Mayrise Streetworks system provided by Yotta to manage roadworks. Yotta has developed an API integration between Mayrise system and StreetManager to facilitate the 2-way integration.
Symphony	Library Management System - offers library management tools that increase productivity, help identify opportunities for cost savings, and give libraries insights that will improve the end user experience.

System Name	System Description
Synergy Admissions and PSS Module	School admissions and school attendance data
Synergy Early Years Hub Module	Hub for parents of early years children
Synergy EHCP Hub Module	Education health and child protection hub
Synergy SENDIS Module	Special Educational Needs records management
TKDialogues	Scripting tool
Transys OZ	Used by Transport Operations as a Passenger Management System for vulnerable adults. Helps organise route pickups for Merton's vulnerable adults and children. Holds personal addresses, shared addresses, personal particulars, disabilities, equipment required for transport, seating/space required on vehicle and loading times etc. for use within the various elements of the passenger transport software. Contains Sensitive personal data
Transys TTS (KL2)	Used by Transport Operations as a Passenger Management System for vulnerable adults. Helps organise route pickups for Merton's vulnerable adults and children. Holds personal addresses, shared addresses, personal particulars, disabilities, equipment required for transport, seating/space required on vehicle and loading times etc. for use within the various elements of the passenger transport software. Contains Sensitive personal data



London Borough of Merton

Risk Management Strategy

Revised January 2022

Policy Statement

Merton's policy is to manage our risks by identifying, assessing and controlling them, with the aim of eliminating or reducing them to acceptable levels whilst being mindful that some risks will always exist and will never be eliminated.

The council recognises its responsibility to risk management by supporting a structured, systematic and focussed approach to risk management through the approval of our risk management strategy.

The effective management of risk is at the core of our approach to delivering cost effective and efficient services as well as sound corporate governance and is a continuous and evolving process, running through our strategies and service delivery arrangements. As risk is very much concerned with our objectives, the management of it will be closely linked to the creation of our strategic, service, project and partnership objectives and plans.

Our risk management process will be continuous and will support internal and external change. The risk management process will be fully integrated with the normal business management processes across the authority.

Merton's aims and objectives in relation to risk management are to:

- Establish and maintain a robust framework and procedures for the identification, analysis, assessment and management of risk, including reporting and recording.
- Minimise the council's exposure to unacceptable levels of risk, minimise injury, damage, loss and inconvenience to staff, residents and service users.
- Integrate risk management into the day to day activities of staff and the culture of the organisation, raising awareness of the importance and need for risk management.
- Assign clear roles and responsibilities for councillors and officers responsible for risk management
- Ensure consistent application of our methodology across all of our activities, including partnerships and projects.
- Effectively manage the total cost of risk.

We will achieve this by:

- Having a clear and concise risk management strategy which underpins our approach and responsibilities to risk
- Incorporating risk management into business planning, project management and service delivery
- Monitoring risk on a regular basis through the Corporate Risk Management Group (CRMG)
- Reporting on risk on a regular basis to the Corporate Management Team (CMT), Cabinet and General Purposes Committee

Risk Management Strategy

The process of identifying and evaluating risks is known as risk assessment. By understanding the risks we face, we are better able to actively recognise where uncertainty surrounding events or outcomes exists, and identify measures which can be taken to protect the council, its staff, residents, customers and assets from these risks.

This strategy provides a structured approach to identifying emerging risks as well as assessing and managing current risks. It also incorporates a process for regularly reviewing and updating identified risks.

This strategy will be reviewed on an annual basis, and updated where required.

What is risk?

Risk is the threat that an event or action may adversely affect an organisation's ability to achieve its objectives and successfully execute its strategies. A risk can be a threat, obstacle, barrier, concern, problem or event that may prevent us fulfilling our objectives.

Our risk management processes also include the assessment of Issues. Issues are current problems, questions, outstanding items, tasks or a request that exists in the immediate present. There is a strong element of fact surrounding it. An issue becomes a risk when the issue cannot be addressed and could continue or get worse.

Definition of Risk Management

Organisations exist to achieve their ambitions, aims and objectives. Risk Management is the process by which organisations methodically address and identify the risks that may prevent them from achieving these ambitions, aims and objectives. The intention is to achieve sustained benefit within each of their activities, and across the portfolio of all their activities.

Ultimately, risk management is about creating a better understanding of the most important problems facing organisations.

Risk is also implicit in the decisions all organisations take; how those decisions are taken will affect how successful they are in achieving their objectives. Decision making is, in turn, an integral part of the day to day existence and is particularly significant in times of change. Risk management therefore is a key component in the management of change and helps to support effective decision making.

We endeavour to identify all risks facing the council and to monitor, manage and mitigate (where possible) all those risks which are deemed to be high (scored Amber or Red). Risks are monitored via Departmental Risk Registers, and key crosscutting risks to the council are also placed on the Key Strategic Risk Register (KSRR).

The benefits of risk management

In addition to the business and service benefits of our approach, we are required to undertake risk management because it forms part of the Annual Governance Statement. We must, therefore, demonstrate that we have a systematic strategy, framework and process for managing risk. However, the council recognises that the benefits of risk management far outweigh the requirement to undertake the activity and such benefits include:

- Stronger ability to achieve our ambitions, aims and objectives as key risks are managed.
- Better decision making as we are more aware of risk.
- Ability to take advantage of opportunities because we understand the risks attached to them.
- Better governance and the ability to demonstrate it to our stakeholders.
- Reduction in failure, loss, damage and injury caused by risk
- Improvement in our ability to adapt to change
- Improvement in our corporate governance
- Compliance with statutory and regulatory requirements

Organisational awareness of risk and risk management

Ensuring that there is a strong organisational awareness of risk management will be achieved through training sessions, reviews, departmental meetings, briefings and staff bulletins which will take place on a regular basis. Each department has an assigned Risk Champion who will offer guidance to staff where required. The <u>risk management intranet page</u> will be regularly reviewed and staff will be signposted to the information they need to pro-actively identify and manage risk ie the Risk Management Toolkit and other guidance.

Risk Appetite

The council recognises that its risk appetite to achieve the corporate priorities identified within its business plan could be described in general as an "informed and cautious" approach. Where significant risk arises, we will take effective control action to reduce these risks to an acceptable level.

It is also recognised that a higher level of risk may need to be accepted, for example to support innovation in service delivery. To offset this there are areas where the council will maintain a very cautious approach for example in matters of compliance with the law, and public confidence in the council, supporting the overall "informed and cautious" position on risk.

How does risk management integrate with other policies?

Risk management links closely with Health and Safety, Business Continuity, Emergency Planning and Insurance; by ensuring close links we can enhance our resilience. Generally, a single issue or risk will fall into only one of these categories; however some may fall into two or more. As Business Continuity is a way of mitigating risk, its link with risk management is key to ensuring the continuous delivery of services which are important to the community.



Risk management in projects

Risk management is a key part of the ongoing management of projects and partnerships and is clearly defined in <u>Merton's Approach to Projects (MAP)</u>.

Risk management in partnerships

The council is involved in a wide range of partnerships to achieve our ambitions, aims and objectives. It is vital we assess the risks to achievement within our key partnerships, and ensure that they are monitored regularly.

Our methodology for assessing and monitoring risks has been adopted by our key partnerships in order to ensure consistent scoring, and effective integration into our risk management system.

Financial Risk Management

Local government has faced unprecedented financial challenges in recent years that are likely to remain well into the next decade. The harsh financial economy faced by local authorities has led Central Government and the public sector accounting body CIPFA to start to consider how best to minimise the chance of further Section 114 notices being released and providing early warnings of authorities being unable to balance their budgets. Within Merton the following activity is already undertaken:

Budget Setting

- Financial pressures caused by demographic pressures in Special Educational Needs, Placements and Adult Social Care have been monitored closely – ongoing demands have received some additional funding
- Financial modelling within the Medium Term Financial Strategy and Capital has been developed
- Horizon spotting is used to improve response times to changes in Central Government funding.
- Financial Risk thresholds have been reviewed and reduced appropriately
- Impact of Brexit and Covid

Budget Monitoring:

- All budgets are monitored monthly, and reviewed with outturn, current spend and commitments
- Monthly review of progress on delivery of savings with management action
- Monitoring resources are targeted at high risk areas

Year End Accounting

- Reviewing closing issues to minimise the chance of the issues occurring again
- A greater emphasis on quality control of working papers
- More emphasis on reconciliation work within the financial year.

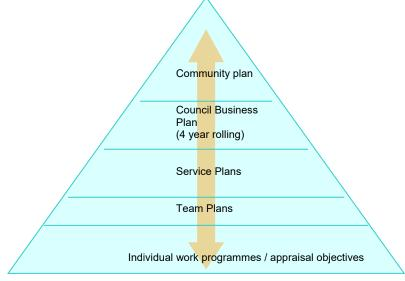
There is also a financial impact element to the authorities risk matrix which has been reviewed and simplified. Officers will continue to review activity and adopt best practice etc. where appropriate.

Corporate approach to risk management

In order to formalise and structure risk management, it is recognised there is an obvious and clear link with the business planning process and therefore risk management sits within the Financial Strategy and Capital team.

The overall council Business Plan, incorporating the individual service plans, sets out what a team, division, department, or the council as a whole, want to achieve within a specific time frame, as shown below.

Merton Performance Management Framework



- CMT is ultimately accountable for delivering the council's Business Plan therefore they are responsible for monitoring and reviewing the KSRR.
- DMTs are responsible for their own services' risk registers.
- Divisions or teams are responsible for their own risk registers, if applicable.

It is important that risks identified and assessed at an operational level can be escalated to a departmental or corporate level. However, because a risk may have a great impact on a team it does not necessarily follow that it may have the same impact on the department, or the organisation as a whole.

Ultimately, it is the respective management team which decides if a risk is an appropriate inclusion on its risk register.

Scoring Risk

When determining a score for service level risks, definitions of likelihood and impact of risk should be used in conjunction with the matrix below. Therefore, if the likelihood of a risk is 4, significant, (occurs or likely to occur more than 25%, and up to 50% of the time) and the impact is 3, serious, (service provision - service suspended short term) – then the risk rating will be 12 (4x3) which is amber.

Classification	Definition
6 - Very High	Occurs or likely to occur more than 90% of the time
5 - High	Occurs or likely to occur over 50% of the time
4 - Significant	Occurs or likely to occur over a 25% of the time
3 - Possible	Occurs or likely to occur less than a 25% of the time
2 - Low	Occurs or likely to occur less than 5% of the time
1 - Almost Impossible	Occurs or likely to occur less than 1% of the time

Definition of the Likelihood of Risk

Definition of the Impact of Risk

Categories	1 - Marginal	2 – Moderate	3 - Serious	4 - Very serious
Financial Impact – Fl	£100k - £500k per annum	£500k - £1m per annum	£1m - £5m per annum	Over £5m per annum
Service Provision - SP	Reduced service	Significant reduction	Service suspended short term	Service suspended long term / statutory duties not delivered
Health and Safety - HS	Broken bones / illness	Major illness / threat not life threatening	Loss of life / major illness	Major loss of life / large scale illness (pandemic)
Objectives - O	Objectives of one service area not met	Departmental objectives not met	Corporate objectives not met	Statutory objectives not met
Reputation - R	Adverse local media lead story short term	Adverse local media story long term. Adverse national publicity short term.	Adverse national publicity longer term	Remembered for years

Risk Matrix

Likelihood

6. Very high

4. Significant

1. Almost impossible

3. Possible

5. High

2. Low



Impact

- 4. Very Serious
- 3. Serious
- 2. Moderate
- 1. Marginal

Reporting and escalating risks

All risks on individual service risk registers are reviewed at Departmental Managers Team (DMT) meetings with particular attention given to red or increasing amber risks.

Risks are also checked for any cross cutting implications. If the risk is high scoring and/or could have an impact across the organisation, then it must be included in Key Strategic Risk Register, which contains risks which could have a detrimental impact across the whole organisation should they occur.

Monitoring and Managing

During the year, new risks will arise that have not previously been considered and there may be changes to existing risks. Therefore the risk registers need to be regularly managed, with risk owners re-assessing their risks, re-scoring them if appropriate, and providing sufficient narrative in respect of the Control Measures they have in place (ie the actions which they are taking to mitigate against the risk). The reviews of risk registers should be managed by exception. The reporting cycle as detailed below, takes place during April, July, October and January.

1 st week	2 nd week	4 th week
DMT – review operational	Corporate Risk	CMT – identify and
service risks and propose	Management Group	review KSRs
KSRs as per the definitions of	(CRMG) – review service	
likelihood and impact for	risks and proposed KSRs	
crosscutting risks		

All risks are reviewed according to the quarterly cycle shown above, with a particular focus upon red risks, and also upon amber risks which have increased their risk score since the previous quarterly review.

Removal of any risks from the registers must be approved by DMTs and CRMG prior to being presented to CMT. CRMG will only approve removal of a risk if it is scored green for a minimum of two consecutive reporting cycles (i.e. two quarters). There are otherwise no rigid guidelines for dropping risks from the registers because clear parameters are not always possible. A decision is sometimes taken to keep a low-scoring risk in view on the basis that its status might change over a short period, or so those with an assurance role can be confident mitigation against a risk can be sustained.

A flowchart showing how service, departmental, corporate and partnership risks are escalated and reported is shown on the final page of this Strategy.

Roles, Responsibilities and Governance

Councillors

Elected councillors are responsible for governing the delivery of services to the local community. Councillors have a responsibility to understand the key risks the council faces and will be made aware of how these risks are being managed through the annual business planning process. All Councillors will have a responsibility to consider the risks associated with the decisions they undertake and will be informed of these risks in the plans and reports submitted to them.

Chief Executive and CMT

The Chief Executive and CMT are ultimately accountable in ensuring that risk management is fully embedded in the council's business planning and monitoring processes as well as having overall accountability and responsibility for leading the delivery of the council's Risk Management Strategy and Framework. CMT will take a leading role in the risk management process, ensuring that risk management is communicated, understood and implemented by Councillors, managers and staff. CMT will also play an important role in establishing a supportive culture.

CMT will submit an annual report on risk to the Standards and General Purposes Committee and Cabinet. Page 169

Directors

Each Director is accountable for proper monitoring of their departmental risk register, action plans and the embedding of risk management into the business planning process of their directorate. They will need to be actively involved in the risk management process within their department and CMT, including nominating an appropriate Risk Champion for their department. Directors are also accountable and responsible for leading the delivery of the council's Risk Management Framework in their respective Directorate.

Section 151 Officer / Internal Audit

The Section 151 officer and Internal Audit will be responsible for carrying out independent reviews of the risk management strategy and processes. They will provide assurance and give an independent and objective opinion to the council on the adequacy of its risk management strategy, control procedures and governance.

An annual Audit Plan, based on a reasonable evaluation of risk, will be carried out and an annual assurance statement will be provided to the council based upon work undertaken in the previous year. The section 151 officer will chair the CRMG group.

Risk Champions

Risk champions will work with their Director, Heads of Service, Managers and Team Leaders to ensure the RM Strategy and Framework is embedded in the Directorate and departmental planning, performance, project and partnership management, offering support and challenge. They will also represent their directorate at CRMG meetings.

Risk Champions will ensure that risks are identified, assessed and scored correctly by the Risk Owners, offering advice and guidance where appropriate. They will also challenge risk scores where they do not appear to be reasonable, or where they contradict the Control Measures narrative or the corporate Risk Scoring Guidance.

All Risk Champions will receive appropriate training to ensure that they can perform their role effectively. Training needs will be regularly evaluated.

Service Managers

Managers have a responsibility not only for the risks for which they are the risk owner, but are also accountable for those risks, within their service, which are owned / managed by others.

They are required to maintain an awareness of risk and ensure that any risks they identify are captured by the risk management process, understanding and responding to the key risks which could significantly impact on the achievement of their service and/or team objectives. Managers should encourage staff to be open about risk so that appropriate mitigation actions and control measures can be agreed.

Risk Owners

Risk owners are responsible for identifying and implementing appropriate actions which will mitigate against risks they own and reduce these risks to an level acceptable to the organisation. They are required to regularly review the effectiveness of their control measures and provide a formal update to DMTs and CRMG on a quarterly basis as part of the risk review cycle.

Individual Employees

Individual employees need to have an understanding of risks and consider risk management as part of their everyday activities, identifying risks deriving from their everyday work, processes and environment. Risks which could impact on service delivery, the achievement of objectives, or their own or others' wellbeing must be identified and actively managed, with mitigating actions in place where appropriate.

Financial Strategy and Capital team

The financial strategy and capital team is responsible for ensuring that risk management is embedded throughout the council, as well facilitating and supporting the risk management process and supporting risk owners.

The team will ensure risk management documentation and intranet pages remain up to date and relevant, as well as updating the KSRR with emerging risks, new risks and updating existing risks.

In addition, the Business Planning team will ensure risk is part of the annual service planning process, facilitate the CRMG meetings, and submit strategic updates and reports on risk management to CMT, Cabinet, Audit and Assurance Committee etc. as required.

Corporate Risk Management Group

The Corporate Risk Management Group will provide strategic direction and leadership to ensure our risk strategy is maintained and updated and that risks are appropriately identified and managed within the organisation. It will provide a forum for the detailed discussion and monitoring of organisational risks for the benefit of the council, its staff and the wider community.

CRMG will strive to ensure that the risk management framework is embedded within the council's overall strategic and operational policies, practices and processes in a consistent and standardised manner.

In addition it will provide assurance that all risk systems and processes are operating effectively to minimise the Council's overall exposure to risk. The headline departmental risks and planned mitigation activity reported by each department will be discussed by CRMG on a quarterly basis. CRMG will then report its conclusions and recommendations for discussion at CMT.

Cabinet

Cabinet will receive reports on the risk management strategy to determine whether corporate risks are being actively managed. They are responsible for agreeing the strategy on an annual basis, or when significant changes are made, and to report to full Council on the adequacy of the risk management framework.

Standards and General Purposes Committee

To provide an independent oversight of the adequacy of the risk management framework and the associated control environment. The committee will receive an annual review of internal controls and be satisfied it properly reflects the risk environment and any actions required to improve it. Reports will also be provided regarding the KSRR in order that the committee can determine whether strategic risks are being actively managed.

On an annual basis, the committee will review and recommend the adoption of the risk management strategy to cabinet, or if significant changes are identified, to request a revision.

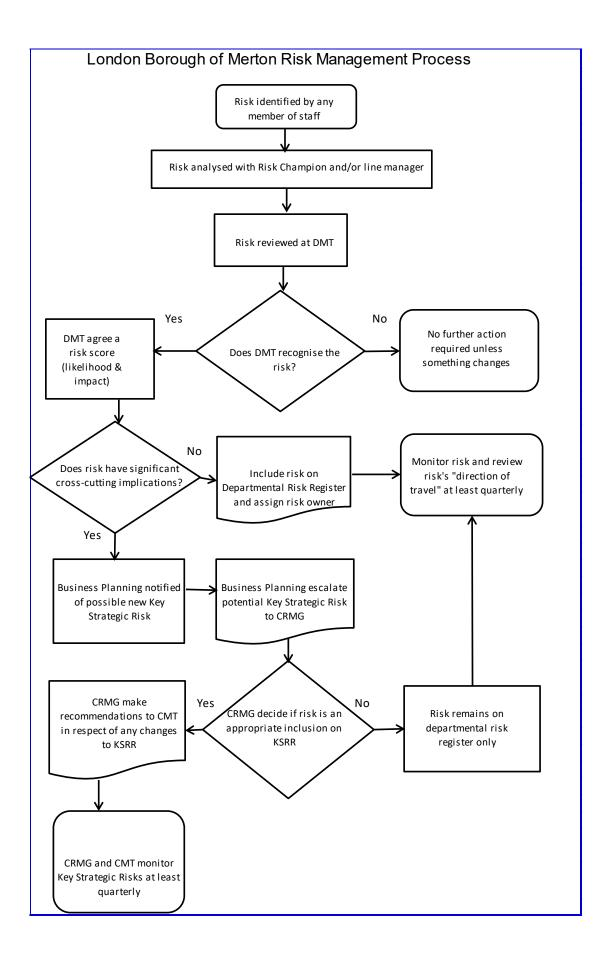
Risk management in committee reports

When a report is submitted to a committee the author is required to complete a section on Risk Management and Health and Safety Implications. The committee should be informed of any significant risks involved in taking a recommended course of action, or if it decides not to follow the recommended course of action. The risk assessment should follow the corporate risk management procedures and be scored using the risk matrix. The report should also give details of any control measures (either proposed or existing) to manage any significant risks identified. Where appropriate, reference should be made to any existing risk(s).

Report authors are advised to consult with the Financial Strategy and Capital team or their departmental Risk Champion, for further advice and to propose any risks to be considered for inclusion in the departmental or KSRR.

Risk Management Practice during Extraordinary Events

It is envisaged that the velocity of change during such an occurrence (i.e. Covid) will require the authority to maintain a separate risks and issues register to ensure an adaptable, flexible and frequent review to accurately track the movement of items. During these periods an additional risk log will be established, where by managers submit and update their risks directly via a secured, interactive shared portal (currently SharePoint). This information will then be reviewed and amended appropriately by senior management, DMTs, CMT and Members.



Section D

Performance Management Framework

Reviewed 20 January 2022

D. PERFORMANCE MANAGEMENT FRAMEWORK

Introduction

Merton launched its Performance Management Framework in 2004. Performance management enables us to ensure that we are constantly meeting our goals, whilst simultaneously allowing us to identify best practice and address areas of concern. It provides the framework for consistently planning and managing improvements to our services. Sustainable improvements in services are unlikely to happen without this framework.

The framework undergoes annual review and updating when required, to ensure that it remains current and reflects changes within the organisation and outside.

The Covid19 pandemic has impacted us all. As part of the Council's Recovery and Modernisation Programme to support the borough's recovery from the pandemic and to deliver on recommendations from the 2019 LGA Peer Challenge, the largest ever engagement exercise was conducted in Merton between April and August 2021 in order to understand what matters most to our residents, how the pandemic has affected them and to find out their ambition for the future of the borough. This engagement programme has resulted in a new evidence-led ambition and new priorities for the council – Merton 2030. This will necessitate a fundamental review of our performance management framework; therefore a "light touch" review has been agreed for 2022-23, with a commitment to undertake a major review of the Performance Management Framework to align with the priorities and delivery objectives set out in Merton 2030.

We are committed to delivering customer-focused services. To achieve this, it is essential that we measure our performance, both against our own intentions and the performance of others, and that we use that information to improve local services.

The performance management and service planning functions sit within the Policy, Strategy and Partnerships team. However, everyone in the organisation has a part to play in monitoring our services and achieving the ambitions and objectives set out in our Community Plan.

Why measure performance?

- Timely and accurate performance data highlights areas where we are doing well, and areas which need improving
- It enables our managers to monitor performance, manage effectively, and plan for the future of the service
- It allows for early identification of problems and enables us to put actions in place to address/rectify the situation
- Performance data assists the decisions makers within the council and provides the evidence to inform their decisions and support change and improvement
- What gets measured is more likely to be actioned

Why do we need a Performance Management Framework?

Central Government introduced the Single Data List in April 2011. This reduced the burden of performance monitoring and audit and inspection by central government, placing greater responsibility for this on local government. As a result, it is even more important that we manage and monitor our performance. We must ensure that our Performance Indicators are robust, challenging and realistic, enabling us to achieve and deliver our objectives.

What is our Performance Management Framework?

Our Performance Management Framework clarifies the overall approach the council takes to managing performance. The Framework should also be considered alongside the council's Risk Management and Data Quality Strategies.

Our framework helps us all to understand:

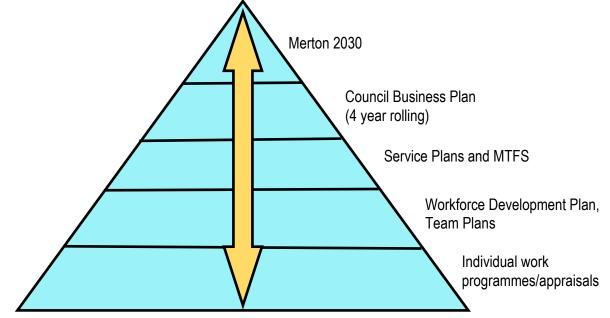
- what we are trying to achieve as an organisation
- how we intend to achieve this
- how we will monitor and report progress
- how the contribution of staff, managers, teams and departments relate to each other and help deliver the targets set for the whole organisation

The framework has three elements

- The planning framework
- The planning, monitoring and review cycle
- Taking responsibility for results

The planning framework

The performance management framework is represented by the performance triangle which shows how the plans align. We call this "the Golden Thread".



The key aspects of the Golden Thread are:

- **Merton 2030** sets out the Council's ambition for the borough alongside 5 strategic priorities and 10 guiding principles. Each priority will have a delivery plan setting out a number of delivery objectives. The Council will work with our partners, residents and businesses to achieve this ambition.
- The **Business Plan** sets out the Council's priorities for improvement over the next four years. The Business Plan is reviewed every year to ensure that it always reflects the most important improvement priorities.
- Service Plans are reviewed every year to ensure they outline the key issues and priorities for the department.
- The Medium Term Financial Strategy (MTFS) outlines how much money we expect to receive over the next four years and in broad terms what we expect to be spending this on.
- The Workforce Development Plan is focused on making the best use of the skills of staff to deliver the services residents demand and deserve
- Individual Appraisals take place twice a year and are used to agree individual work programmes and targets.

The planning, monitoring and review cycle

The planning, monitoring and review cycle shows how we continuously monitor, review and revise our performance in order to improve our services



The cycle has four phases and takes place on an annual basis to support the development of the next four year rolling Business Plan and agreement of the next year's budget.

• Planning

We identify where we are now by looking at the results we are achieving against our performance indicator targets detailed in our service plans, the results of satisfaction surveys such as Residents Surveys and other inspection results. Our corporate ambitions and

objectives describing where we want to be are laid out in the Community Plan and the Business Plan, and are reflected at a more local level in service plans, and targets in annual appraisals.

• Doing

To get to where we want to be, we need to maximise our capacity to deliver the actions laid out in the various plans, and use our performance management and appraisals systems to ensure that we remain on course.

• Reviewing

By monitoring and managing performance, consulting with our partners and service users, and benchmarking against other providers, we can assess how we are doing, our progress towards achieving our ambitions, and what we can learn from the good practice of others.

• Revising

It is important that our services evolve to meet the needs of our residents. Having reviewed our performance we may find that we need to change what we are doing, or that we need to revise our ambitions and objectives in order to continuously improve as an organisation.

To maximise the cycle's effectiveness we have an agreed timetable for the process which takes into account both performance and financial considerations. This timetable enables Councillors to agree objectives, and allocate resources based on community views and needs, and accurate performance information. These objectives are translated into planned outcomes and performance targets.

Taking responsibility for results

Everyone has a responsibility to contribute towards improving Merton, working within the performance management framework. This ensures that measurable activities at individual, team and service levels translate into outcomes.

It is the responsibility of the owner of each performance measure to ensure that details of the measure are clearly articulated. They must also ensure that adequate collection, recording and validation processes are in place to enable effective monitoring and reporting in line with the council's Data Quality Strategy.

The methodology for measuring and reporting upon our performance indicators from 2022-23 onwards will be collated and retained by the corporate performance lead in order to ensure that our data collection processes remain as robust and accurate as possible.

Performance Management Systems and Collection Arrangements

Since June 2013, performance against service plan measures has been captured and reported via our Performance Management System Pentana (formerly known as Covalent).

On the first working day of each month, departmental performance leads are notified that performance data must be uploaded onto the system by a specified deadline. A full performance dashboard is run monthly for internal monitoring purposes by the Corporate Performance lead.

Performance Monitoring reports are presented to CMT on a quarterly basis. The quarterly performance reports focus on exception reporting and provide detailed trend-based analysis in order to enable better decision-making at the corporate level. The quarterly performance dashboard is published on both the internet and intranet, giving staff, Members, residents and the public access to up to date performance data detailing how the council is performing against its targets.

Roles and responsibilities

The roles and responsibilities are outlined below:

Role	Responsibility
Individuals	All staff have a responsibility to deliver the tasks/actions which have been agreed in their appraisal, and to understand how their work contributes to team, departmental and council goals.
Managers	All managers have responsibility for supporting their staff through the appraisal process and regular reviews. They must also show commitment and accountability by leading through example. Managers should ensure that their team have regular meetings to share information, review progress of their divisional and team plans, develop ideas, identify areas for the next plan and agree the way forward on a variety of team and work issues. Managers should use these meetings to raise issues around corporate priorities, tell staff about developments within the department and the council, and to cascade information about performance to staff.
Heads of service	Heads of service report to Directors and are responsible for overseeing the performance of service units within their remit. They take a key role in the development and monitoring of their service plan at their DMT. They may also take on or contribute to wider corporate projects.
Departmental Management Teams (DMT's)	DMT's monitor their department's performance information and are responsible for identifying appropriate actions to address under- performance. DMT's make sure that every manager in the department knows and understands the planning cycle and performance management

Role	Responsibility
Directors	Each Director is responsible for the performance of their department. They must make sure that appropriate reporting arrangements are in place with their DMT's to enable them to monitor performance. Directors demonstrate commitment to the performance management framework by leading its implementation within their department. They make sure their service plans are monitored every quarter and regularly provide progress reports to the Chief Executive and appropriate Cabinet portfolio holder(s). Directors also have collective responsibility for corporate improvement, as members of Corporate Management Team (CMT)
Corporate Management Team (CMT)	CMT comprises the Chief Executive and the Directors of the four departments. Its role is to focus on the 'big issues' facing the council and develop the organisation's strategic approach and service delivery. CMT reviews performance quarterly and it can ask DMT's to review areas of concern and agree management action to address under-performance.
Cabinet and Elected Members	Ultimately, councillors are responsible for setting the direction of the Council and developing and agreeing its priorities. They do this by developing policy, setting strategic targets, monitoring progress, and agreeing the framework for continuous improvement.
Full Council	Members receive regular reports on progress against the strategic themes, including any relevant performance information and can use these meetings as an opportunity to ask Cabinet members questions about performance issues.
Overview and Scrutiny	Overview and Scrutiny panels have regular performance monitoring task groups to examine performance data, detect trends and identify key areas of concern. They are responsible for challenging Cabinet to ensure that they are fulfilling their responsibilities. If they identify any areas of concern, then they can ask Cabinet members and officers to attend meetings to answer questions. If they have wider concerns about the performance of a service area then they can carry out a scrutiny review into a particular area.

Help and advice

If you require any guidance or advice with regards to Performance Management, or have any queries, please contact the Head of Policy, Strategy & Partnerships.

Corporate Indicator Set 2022-23

The Corporate Indicator set is selected by the Corporate Management Team (CMT) to monitor the effectiveness of the Council as a whole. They are drawn from the Service Plan indicators.

The "Your Merton" engagement programme has resulted in a new evidence-led ambition and priorities for the Council – Merton 2030. We have committed to undertaking a fundamental review of our performance management framework later this year to align it with the priorities and delivery objectives set out in Merton 2030.

Therefore for 2022-23, a "light touch" review has been undertaken and in line with this approach, 56 Corporate Indicators (a substantial majority) have been carried forward and aligned with Merton 2030 priorities and principles. Six additional 2022-23 Service Plan indicators, which reflect these priorities and principles, have been included in the Corporate Indicator set.

We will therefore report on 62 Corporate Indicators for 2022-23. Performance of 51 will be reported to CMT quarterly, whilst the remaining 11 are Annual indicators so performance of these will only be reported to CMT at year end. *This is a higher number of Corporate Indicators than Merton usually reports upon, and is intended to carry us through the transition towards the new performance management framework.*

The final corporate set for 2022-23 aligned with the Your Merton 2030 priorities and principles is shown over the next four pages.

Corporate Indicator Set 2022-23

Performance Reported Quarterly

Dept	Code	Indicator Description	Polarity	2022/23 Target	Merton 2030 Priority/ Principle
Children, Schools & Families	CRP064 SP075	% children who become subject of Child Protection Plan for a second or subsequent time	Within range	12-20%	Priority Number 3
Children, Schools & Families	CRP110 SP443	Care Leavers who are in suitable accommodation	High	95%	Priority Number 3
Children, Schools & Families	CRP112 SP527	% of single assessments completed within 45 days	High	100%	Priority Number 3
Children, Schools & Families	CRP113 SP528	% of fostered children living in in-house provision	Within range	55-65%	Priority Number 3
Children, Schools & Families	CRP114 SP531	Percentage of children in our care who are placed more than 20 miles away	Bench mark	Better than London average	Priority Number 3
Children, Schools & Families	CRP092 SP467	% 16 - 17 year olds Not in Education, Employment or Training (NEETs)	Bench mark	Below London average	Priority Number 3
Children, Schools & Families	CRP088 SP404	% of new EHCP requests completed within 20 weeks	Within range	50-60%	Priority Number 3
Children, Schools & Families	CRP115 SP535	% of total 0-5 year population from areas of deprivation (IDACI 30%) whose families have accessed children's centre services	Within range	55-65%	Priority Number 5
Community & Housing	CRP116 SP539	Safeguarding Concerns to Enquiry Conversion Rate set against the London Benchmark	High	46	Priority Number 3
Community & Housing	CRP127 SP588	% of customers that are fully or partially satisfied that 'Making Safeguarding Personal' outcomes were achieved	High	95%	Priority Number 5
Community & Housing	CRP128 SP589	Proportion of placement in homes that are CQC rated as Requires Improvement	Low	10%	Priority Number 3
Community & Housing	CRP056 SP054	No. of carers receiving services and/or information and advice	High	1250	Priority Number 3
Community & Housing	CRP057 SP274	% of people receiving "long term" community services	High	72%	Priority Number 3
Community & Housing	CRP061 SP036	Number of households in temporary accommodation	Low	240	Priority Number 3
Community & Housing	CRP062 SP035	Number of homelessness preventions	High	450	Priority Number 3
Community & Housing	CRP060 SP009	Number of people accessing the library service online	High	250,000	Priority Number 2
Community & Housing	CRP059 SP008	No. of people accessing the library by borrowing an item or using a people's network terminal at least once in previous 12 months	High	56,500	Priority Number 2
Community & Housing	CRP129 SP590	New service users matched with volunteers for befriending service	High	80	Priority Number 3
Community & Housing	CRP130 SP504	% of young people (under 25) leaving treatment where substance misuse has reduced or client has become drug free	High	85%	Priority Number 3

Dept	Code	Indicator Description	Polarity	2022/23 Target	Merton 2030 Priority/ Principle
Corporate Services	CRP117 SP545	% Ombudsman investigations answered in time	High	90%	Principle Number 4
Corporate Services	CRP083 SP428	% Ombudsman complaints partially or fully upheld	Low	60%	Principle Number 4
Corporate Services	CRP041 SP192	% FOI requests dealt with in time	High	90%	Principle Number 4
Corporate Services	CRP098 SP193	% complaints dealt with in time	High	90%	Principle Number 4
Corporate Services	CRP037 SP352	% complaints progressed to Stage 2	Low	9%	Principle Number 4
Corporate Services	CRP118 SP548	Digital take up (CRM Services)	High	60%	Principle Number 5
Corporate Services	CRP107 SP474	Number of volunteers recruited through MVSC	High	385	Priority Number 2
Corporate Services	CRP013 SP431	% positive and neutral media coverage tone	High	75%	Principle Number 1
Corporate Services	CRP102 SP402	First contact resolution (Merton Link)	High	76%	Principle Number 5
Corporate Services	CRP080 SP413	No. of working days per FTE lost to sickness absence excluding schools	Low	8.5	Principle Number 4
Corporate Services	CRP109 SP477	Voluntary turnover rate (the rate of resignations)	Low	12%	Principle Number 4
Corporate Services	CRP131 SP439	No. of apprenticeship starts excluding schools (Govt Apprenticeship Levy Scheme)	High	60	Priority Number 1
Corporate Services	CRP132 SP506	No. of apprenticeship starts in schools (Govt Apprenticeship Levy Scheme)	High	30	Priority Number 1
Corporate Services	CRP099 SP226	First time fix rate for IT Service Desk	High	75%	Principle Number 5
Corporate Services	CRP100 SP339	% System Availability	High	99%	Principle Number 5
Corporate Services	CRP018 SP154	% Council tax collected	High	97.5%	Principle Number 3
Corporate Services	CRP036 SP155	% Business rates collected	High	97%	Principle Number 3
Corporate Services	CRP086 SP411	Number of processing days for new Housing Benefit claims	Low	14	Priority Number 5
Environment & Regeneration	CRP051 SP114	Major planning applications processed within 13 weeks	High	81%	Priority Number 2
Environment & Regeneration	CRP052 SP115	% of minor planning applications determined within 8 weeks	High	73%	Priority Number 2
Environment & Regeneration	CRP053 SP116	% of "other" planning applications determined within 8 weeks	High	84%	Priority Number 2
Environment & Regeneration	CRP045 SP118	Income (Development & Building Control)	High	1.966m	Principle Number 3
Environment & Regeneration	CRP044 NO SP	Parking services estimated revenue	High	твс	Principle Number 4
Environment & Regeneration	CRP119 SP558	Average Performance Quality Score (Litter and Cleansing Standards)	High	4.95	Priority Number 4

Dept	Code	Indicator Description	Polarity	2022/23 Target	Merton 2030 Priority/ Principle
Environment & Regeneration	CRP120 SP562	% of Regulatory Services service requests with an initial response within the "defined timescale"	High	90%	Priority Number 4
Environment & Regeneration	CRP111 SP497	% of ASB cases acknowledged within the service timescale	Within range	90- 100%	Priority Number 2
Environment & Regeneration	CRP123 SP567	Sites surveyed on local street inspections for litter that meet the required standard (monthly) and quarterly in line with NI195 reporting	High	87%	Priority Number 4
Environment & Regeneration	CRP125 SP570	Sites surveyed that meet the required standard for detritus	High	80%	Priority Number 4
Environment & Regeneration	CRP097 SP065	% of household waste recycled and composted (Monthly)	High	50%	Priority Number 4
Environment & Regeneration	CRP126 SP573	Number of refuse collections including recycling and kitchen waste (excludes garden waste) missed per 100,000	Low	80	Priority Number 4
Environment & Regeneration	CRP103 SP454	% of flytips removed within 24 hours	High	95%	Priority Number 4
Environment & Regeneration	CRP124 SP568	% of street cleansing reports rectified within the contract standard time frame	High	90%	Priority Number 4

Performance Reported Annually

Dept	Code	Indicator Description	Polarity	2022/23 Target	Merton 2030 Priority/ Principle
Children, Schools & Families	CRP069 SP078	% outcome of Ofsted schools inspections good or outstanding	High	95%	Priority Number 1
Children, Schools & Families	CRP090 SP433	Merton pupil average Attainment 8 score	Bench mark	Top 10% of country	Priority Number 1
Children, Schools & Families	CRP091 SP434	Merton pupil average Progress 8 score	Bench mark	Top 10% of country	Priority Number 1
Community & Housing	CRP104 SP462	% learners from deprived wards	High	33%	Priority Number 5
Community & Housing	CRP133 SP360	Annual number of housing enforcement / improvement notices issued	High	100	Priority Number 5
Corporate Services	CRP016 SP401	The level of CO2 emissions from the Council's buildings	Low	2,947	Priority Number 4
Environment & Regeneration	CRP101 SP389	Carriageway condition - unclassified roads defectiveness condition indicator	High	75%	Priority Number 2
Environment & Regeneration	CRP096 SP020	New Homes	High	918	Priority Number 5
Environment & Regeneration	CRP108 SP475	Number of publically available Electric Vehicle charging points	High	250	Priority Number 4
Environment & Regeneration	CRP121 SP565	Number of monitoring stations that meet annual Particulate air quality objectives	High	1	Priority Number 4
Environment & Regeneration	CRP122 SP566	Number of monitoring stations measuring below the Nitrogen Dioxide air quality objectives	High	50	Priority Number 4

Section E

Service Planning

E. SERVICE PLANNING 2022-26

Our Service Plans and Commissioning Plans are set out in the following pages. As well as Service Plans, we have three Commissioning Plans for our commissioned services delivered by third parties:

- Merton Adult Education
- Parks and Green Spaces
- Waste Management and Cleansing

Service Plans and Commissioning Plans were developed by service departments during the 2022/26 Business Planning process. During this process, the Service Plans were considered by Cabinet on 17 January 2022 and scrutinised by the Overview and Scrutiny Commission and Panels during the January 2022 cycle of meetings. They will be considered for approval by Council on 2 March 2022.

The Service Plans have five sections:

1. Overview – setting out the key outcomes for the service, links to the Council's ambition and contextual information.

- 2. Where we are now a summary of progress from the previous year.
- 3. Delivery plan objectives, activities and performance measures
- 4. People, Technology and Improvement a summary of each area
- 5. Financial summary budgets and forecasts

We have undertaken a 'light-touch' refresh of service plans this year because we are developing a new approach to service planning to align with a new corporate ambition for Merton. This ambition – Merton 2030 - will set out a clear set of priorities for the Council and all our future planning will be aligned to achieving this ambition.

Children, Schools and Families	Community and Housing	Corporate Services	Environment and Regeneration
Children's Social Care and Youth Inclusion	Adult Social Care – Commissioning and Market Development	Corporate Governance	Development & Building Control
Education	Adult Social Care – Direct Provision	Customers, Policy and Improvement	Future Merton
	Adult Social Care – Learning Disabilities	Human Resources	Leisure & Cultural Development
	Adult Social Care - Operations	Infrastructure & Transactions	Parking
	Housing Needs & Enabling	Resources	Parks & Green Spaces*
	Library and Heritage Service	Revenues & Benefits	Property
	Merton Adult Education*		Regulatory Services Partnership
	Public Health		Safer Merton
		-	Transport
			Waste Management and Cleansing *

Children, Schools & Families

Service Manager:		Plan for: Children's So Director (Children's Social Care & Youth Inclusic				
0		Overview of				
	•	& YI) Division delivers a range of legal and statutory f				
adults and children under the supervision of youth justice services (YJS). The Division is registered with Ofsted as a Fostering Agency and an Adoption Agency.						
contacts resulted in ro who met the care exp carers. The Adoption Resources Team over	eferrals to children's social perienced young adult eligi Agency works in partnersh	d for statutory social work assessments and interven care. At the 31st March 2019, 142 children were lo bility criteria (as at 31 March 2021). There were 33 fi ip with Adopt London South to secure forever famili nissioning for children in our care and care experien in-house foster carers.	oked after and 186 children were subject to a Child irst-time entrants to the YJS. The Fostering Service ies for children who are unable to safely remain in	Protection plan. There were 166 young adu recruits, assesses and supports Merton fost the care of their birth family. The Access To		
		tionally with services and partners in the regional ar safeguarding and Early Help arrangements for Mert				
	us to promote the strengt	ns and resilience of Merton families and communitie	es in safely caring for their children, minimising the			
Our Youth Inclusion S	us to promote the strengt ervice provides a range of	ns and resilience of Merton families and communitie targeted services to support vulnerable young peopl tion and contextual harms as well as those children	es in safely caring for their children, minimising the le and their families. We work with young people w who have left care.	use of costly statutory interventions.		
Our Youth Inclusion S	us to promote the strengt ervice provides a range of	ns and resilience of Merton families and communitie targeted services to support vulnerable young peopletion and contextual harms as well as those children Merton's a	es in safely caring for their children, minimising the le and their families. We work with young people w who have left care. Ambitions	use of costly statutory interventions.		
Our Youth Inclusion S	us to promote the strengt ervice provides a range of	ns and resilience of Merton families and communitie targeted services to support vulnerable young peopletion and contextual harms as well as those children Merton's a Support our most vulnera	es in safely caring for their children, minimising the le and their families. We work with young people w who have left care. Ambitions able residents of all ages	use of costly statutory interventions.		
Our Youth Inclusion S	us to promote the strengt ervice provides a range of	ns and resilience of Merton families and communitie targeted services to support vulnerable young peopletion and contextual harms as well as those children Merton's a Support our most vulnera Maintain a clean and	es in safely caring for their children, minimising the le and their families. We work with young people w who have left care. Ambitions able residents of all ages d safe environment	use of costly statutory interventions.		
Our Youth Inclusion S	us to promote the strengt ervice provides a range of	ns and resilience of Merton families and communitie targeted services to support vulnerable young peopletion and contextual harms as well as those children Merton's a Support our most vulnera Maintain a clean and Create a great place to	es in safely caring for their children, minimising the le and their families. We work with young people w who have left care. ambitions able residents of all ages d safe environment o grow up and live in	use of costly statutory interventions.		
Our Youth Inclusion S	us to promote the strengt ervice provides a range of	ns and resilience of Merton families and communitie targeted services to support vulnerable young peopletion and contextual harms as well as those children Merton's a Support our most vulnera Maintain a clean and Create a great place to Build resilient	es in safely caring for their children, minimising the le and their families. We work with young people w who have left care. ambitions able residents of all ages d safe environment o grow up and live in communities	use of costly statutory interventions.		
Our Youth Inclusion S	us to promote the strengt ervice provides a range of	ns and resilience of Merton families and communitie targeted services to support vulnerable young peopletion and contextual harms as well as those children Merton's a Support our most vulnera Maintain a clean and Create a great place to Build resilient Bridge the gap and p	es in safely caring for their children, minimising the le and their families. We work with young people w who have left care. ambitions able residents of all ages d safe environment o grow up and live in communities reduce inequalities	use of costly statutory interventions.		
Our Youth Inclusion S	us to promote the strengt ervice provides a range of	ns and resilience of Merton families and communitie targeted services to support vulnerable young peopletion and contextual harms as well as those children Merton's a Support our most vulnera Maintain a clean and Create a great place to Build resilient Bridge the gap and to Continuous	es in safely caring for their children, minimising the le and their families. We work with young people w who have left care. ambitions able residents of all ages d safe environment o grow up and live in communities reduce inequalities ly improve	use of costly statutory interventions.		
Our Youth Inclusion S	us to promote the strengt ervice provides a range of	ns and resilience of Merton families and communitie targeted services to support vulnerable young peopletion and contextual harms as well as those children Merton's a Support our most vulnera Maintain a clean and Create a great place to Build resilient Bridge the gap and p	es in safely caring for their children, minimising the le and their families. We work with young people w who have left care. ambitions able residents of all ages d safe environment o grow up and live in communities reduce inequalities ly improve	use of costly statutory interventions.		
Our Youth Inclusion S their offending, those	us to promote the strengt ervice provides a range of	ns and resilience of Merton families and communitie targeted services to support vulnerable young peopletion and contextual harms as well as those children Merton's a Support our most vulnera Maintain a clean and Create a great place to Build resilient Bridge the gap and to Continuous	es in safely caring for their children, minimising the le and their families. We work with young people w who have left care. ambitions able residents of all ages d safe environment o grow up and live in communities reduce inequalities ly improve	use of costly statutory interventions.		
Our Youth Inclusion S their offending, those	us to promote the strengt ervice provides a range of who are at risk of exploita	ns and resilience of Merton families and communities targeted services to support vulnerable young peopletion and contextual harms as well as those children Merton's a Support our most vulnera Maintain a clean and Create a great place to Build resilient Bridge the gap and to Continuous What do we	es in safely caring for their children, minimising the le and their families. We work with young people w who have left care.	use of costly statutory interventions. vho require statutory intervention to address		
Our Youth Inclusion S their offending, those	us to promote the strengt ervice provides a range of who are at risk of exploita mer Insight	ns and resilience of Merton families and communities targeted services to support vulnerable young peopletion and contextual harms as well as those children Merton's a Support our most vulnera Maintain a clean and Create a great place to Build resilient Bridge the gap and to Continuous What do we Data and intelligence	es in safely caring for their children, minimising the le and their families. We work with young people w who have left care.	use of costly statutory interventions. vho require statutory intervention to address		

We actively seek feedback from children and	I	as well as the children and families with whom	In November 2021, we refreshed our self-
families about their experiences. We use			evaluation. The SEF is underpinned by an
	has remained consistent with previous years		action plan containing key actions to focus our
improve our practices and services through our		Outside of Covid, the government is considering	
Learning & Improvement Board.	number of children being supported by CSC & YI and	-	furthermore adjusted practices during the
	the complexity of their needs. This is evidenced by a		Covid pandemic to ensure the most
We encourage our children in care and our care	22% increase in child in need plans; a 32% rise child	impact on our commissioning and placement	vulnerable children and those with social
experienced young adults to express their views	protection investigations and a doubling in the	processes.	workers could continue to access education.
and contribute to service improvements	number children with a child protection plan		
through Children in Care Council activities and	between 2020 and 2021.	The government is also considering changes to	An Ofsted assurance visit in September 2020
attendance at the Corporate Parenting Board.		the responses to unaccompanied asylum	confirmed that 'the most vulnerable children
	We know that children and their families have not	seeking children with specific changes to the	and families in Merton have benefited from a
The introduction of tri-annual practice weeks	been able to access the support and resources of	way in which children entering the UK are	high level of protection and support
and a monthly audit cycle, as part of our quality	their wider families and communities during the	dispersed.	throughout, and despite, the Covid-19
assurance framework captures regular	pandemic restrictions. For some families this has		emergency'. Furthermore, 'children and young
feedback from children and families about how	negatively impacted on their mental wellbeing,	At regional level, the Metropolitan Police is in	people in Merton's care have continued to
they experience their interventions.	parenting and family relationships.	the process of updating a number of multi-	make good progress and have been
		agency protocols and agreements. In some	protected'. Ofsted provided further positive
			feedback during an annual meeting in
			November 2021.
		The CCG has also aligned and re-configured	We continue to focus our improvement
		services. During the Covid pandemic, we have	activities on a small number of key areas in
			anticipation of a full inspection once the
1			inspection regime re-starts.
		visiting Merton children and their families.	
		visiting interton children and their fallilles.	

Objectives from the last service plan refresh:	Progress made against objectives:	Close / carry forward?
	Re-structure in support of the Early Help reforms has been	
Early Help and Family Wellbeing Service	completed, and new structures went live in September 2021.	
- implementation and mobilisation of new Family		
wellbeing service	Following the re-structure, teams are now in place to support the	Close
- review of allied teams and services with CSC& YI and	new, integrated approach to Early Help.	Close
the Education Division to support improved ways of		
working.	CSF has put in place structures to monitor the effectiveness of these	
	new arrangements.	
	As part of our ongoing contextual narm project (in partnership with	
	the University of Bedfordshire) we have improved safety planning	
	processes which sit alongside statutory safeguarding processes. This	
	will strengthen practice and enhance the young person's voice as	
	part of the planned intervention. We have strengthened practice	
	oversight by introducing a specialist 'Independent Reviewing Officer'	
	(IRO) post with a focus on ensuring plans address extra-familial	
	harm.	
Contextual Safeguarding	We have strengthened our operational processes by replacing the	
	Multi-Agency Risk and Vulnerability Panel (MARVE) processes with a	
	'Missing and Child Exploitation' (MACE) panel. This brings us in line	
	with pan-London procedures, adopting the same approach and	
	process as our neighbouring Local Authorities and ensures a more	
	agile approach to addressing children and young people at the	
	highest risk of extra-familial harm. It also enables us to address all	
	forms of exploitation in one forum, reporting on themes, trends and	
	locations to strengthen future planning and interventions with key	
	partners.	
	Strategically, the MSCP 'Promote and Protect Young People' sub-	
	group has strengthened its overview processes and now receives	

		Strategically, the MSCP 'Promote and Protect Young People' sub- group has strengthened its overview processes and now receives regular quantitative and qualitative information. During 2021, the PPYP launched the multi-agency Contextual Safeguarding Strategy and Action Plan which outlines the current actions we are taking to expand our response to safeguard young people from risks outside of their family home.	
Page	Supporting Technology and Infrastructure	Having commissioned a diagnostic report into the existing case management system (Mosaic), CSF successfully secured corporate investment to make the necessary repairs. The delivery of a programme of work is taking place as planned, and we are currently predicting to deliver this work within budget and timescale. We have put in place revised and stronger cross-directorate governance and oversight arrangements.	-
je 191	CSC&YJ Workforce - review existing structures to better align delivery to need and priorities - recruitment and retention strategy - development of Practice Model	The re-structure has been delivered and the new service structure went live in September 2021. Recruitment and Retention: There has been an updated recruitment and retention strategy policy and approach. This includes efforts to improve our external branding and advertising via the web. Frontline and Academy approach support the development of in-house social workers. Practice Model: Learning from quality assurance and auditing processes have informed future amendments to the existing practice model. We are in the process of promoting this with our staff and partners underpinned a committment to relationship- based practice and associated tools.	Carry forward

Page 192	Innovation work streams - Mockingbird Programme - Family Networking - Emotional wellbeing in children in care service -improve semi-independent accommodation offer - Frontline training programme - Social Workers in Schools Project	Mockingbird Programme: launched earlier this year. One constellation now in place consisting 8 forster homes supported by a Hub Home Carer. Family Networking: staff training completed. practice guidance drafted. Processes have been amended and now fully operational across Children and Families Hub and Assessment Teams. Semi-independent accommodation offer: Following completion of a needs assessment we are now exploring better and more efficient ways of commissioning. This may include establishing a framework for accommodation and support, including repurposing Merton assets for in-house provision. Frontline Training Programme: We continue to deliver Frontline training opportunities. Social Workers in Schools Project: We secured DfE funding in the summer of 2020 for Social Workers in Schools pilot. We were ablet to fund 6 social workers attached to 6 secondary schools with a view to identify emerging problems early. We are exploring the sustainability of this work when central funding comes to an end in the summer of 2022.	Carry forward
	Early Help (Front Door/Thresholds) - review current wellbeing model (thresholds document) - put in place integrated responses based on shared understanding of risk and need	A Task and Finish Group comprising of multi-agency professionals developed the refreshed threshold document which has been approved by the MSCP and has been published. Developed a combined 'request for services' to provide a single pathway for residents and professionals.	Close

Supported living for care experienced young people	Initial proposals developed with input from across the council and from housing providers. These have been considered at Corporate Parenting Board. Detailed business case being compiled based on this scoping work. Shared Lives project is being extended to care experienced young people on the edge of adult services. Consultation period with young people scheduled early 2020.	CLOSE and remove (not captured in the innovation workstream)
NEW ACTIONS: CONTEXTUAL SAFEGUARDING		
 - improving processes to gather feedback from children and young people - embed new practice approaches including peer assessments, locality assessments, the CSE Assessment Tool and Missing Tools 	In 2022/23, our focus will remain on strengthening operational and strategic responses to Contextual Harm.	Carry forward

Semiles Objective 1				ow will we get		t fuene duen desur	a ah ahiaatiwa a		bleest one of the			
Service Objective 1				-	orate ambitions	t from arop down) - (each objective s	should contribute to a	t least one of the			
Embed the council's approach to Early Help	and the interfaces with	n the Family \	Nellbeina	Support our me	Support our most vulnerable residents of all ages							
Service		,			and reduce ineq	J J						
				-	Create a great place to grow up and live in							
Performance Measures					0 1							
Indicator	2020 / 21 Actual	RAG	2021/22 Target	2022/23 Target	2023/24 Target	2024/25 Target	2025/26 Target	Frequency	Polarity			
Number of contacts to the front door	Not reported corporately		n/a	n/a	n/a	n/a	n/a	Quarterly	Low			
% of contacts into referrals to children's social care	Not reported corporately		n/a	n/a	n/a	n/a	n/a	Quarterly	High			
Number of CIN Plans	Not reported corporately		n/a	n/a	n/a	n/a	n/a	Monthly	Low			
Number of two-year olds who are accessing two-year old funding per term	Not reported corporately							Annually	High			
% of total 0-5 year population from areas of deprivation (IDACI 30%) whose families have accessed children's centre services	43.40%	Red	55-65%	55-65%				Quarterly	Within Range			
% of single assessments completed within 45 days	95.17%	Red	100%	100%				Quarterly	High			
% children who become subject of Child Protection Plan for a second or subsequent time	19%	Green	12-20%	12-20%				Quarterly	Within Range			
Project / activity name	Description						Proposed star	t date	Proposed end date			
Multi-agency approach to Early Help	Following the agreem in Merton as outlined training on the new a	l in the 'Effec	tive Support' do	ocument which i	ncludes roll-out			Apr-22	Mar-23			
Embedding combined front door	Embedding the proce services which meet o				ionals to access	help, advice and		Jan-22	Jan-23			
Effective interface between statutory and Early Help services	Further develop and	embed robus	st step-up and st	tep-down proces	ses particularly	from Family Support a		Apr-22	Mar-23			
Potential barriers to achieving objective	ł								L			
Description of barrier							Mitigating Acti	ions				
Capacity of the wider partnership to provide managing a pandemic.	effective early help in	terventions p	articularly while				rity of remit of I	FWB. Work with partne	ers to strengthen			

		•	changing ne	eds of children an					itioner Guidance and s	tep-up and step-down
	Impact on the customer/end user				•					
	Focus on three key outcomes: - better outcomes for all children - reduction in statutory interventions - receiving the right service, at the right time	e and the right place								
	Partners / interdependencies									
	pact on the customer/end user process on three key outcomes: peter outcomes for all children decicion in stutuory interventions receiving the right service, at the right place receiving the right service at the right place received blacetion and Early Help Division who run the Family Wellbeing Service a the Meeton Safeguarding aptroaches across the CSC & YI system and structures. Support our most vulnerable residents of all ages Create a great place to grow up and live in Build resilient communities received a great place to grow up and live in Build resilient communities received a prior place to grow up and live in Build resilient communities received a brief description of any projects / key pieces of work that will enable you to meet the objective) roject / activity name Peroposed start date received in right place in the service and with partners to further develop safeguarding responses to contextual harm. received harm. received harm. received harm. Apr-22 Sep-22 received harm.									
	Via the Merton Safeguarding Partnership Bo	(Education, vol sector).							
	families particularly whilst managing a pandemic. Impact on the customer/end user Focus on three key outcomes: - better outcomes for all children - reduction in statutory interventions - reduction in statutory interventions - reduction and Early Help Division who run the Family Wellbeing Service Via the Merton Safeguarding Partnership Board, link with statutory partners (Police, Health) as well Service Objective 2 Cor Core Cor Embed Contextual Safeguarding approaches across the CSC & YI system and structures. Sug Performance Measures Indicator Number of children known to the authority Not reported who are at risk of Child Sexual Exploitation, Not reported Child Criminal Exploitation or Serious Youth Not reported Violence Projects / key activities to support the objective (provide a brief description of any projects / key programe Further embed contextual harm strategy and tool kit. Work with partners to further develop safeguarding re Further embed the changes made to panels Work with the service and with partners to further ense Further embed the changes made to panels Work with the service and with partners to further ense Further embed the changes made to panels W									
	Embed Contextual Safeguarding approaches	s across the CSC & YI sy	stem and str							
							and live in			
	Performance Measures	whilst managing a pandemic. mer/end user itcomes: all children ry interventions ervice, at the right time and the right place indencies and Early Help Division who run the Family Wellbeing Service uarding Partnership Board, link with statutory partners (Police, feguarding approaches across the CSC & YI system and structur res 2020 / 21 Actual RAG 202 nown to the authority Id Sexual Exploitation, ation or Serious Youth Not reported corporately ies to support the objective (provide a brief description of any ne Description stual harm strategy Work with partners to further develop anges made to panels Work with the service and with partners Further develop and implement improv achieving objective		Sullu resilien	t communities					
S U	Indicator	ly whilst managing a pandemic. tomer/end user voutcomes: for all children utory interventions int service, at the right time and the right place pendencies ion and Early Help Division who run the Family Wellbeing Servic feguarding Partnership Board, link with statutory partners (Poli 2 Safeguarding approaches across the CSC & YI system and struct isures 2 Safeguarding approaches across the CSC & YI system and struct isures 2 Software Service (provide a brief description of across the textual harm strategy Work with partners to further develop and to panels Work with the service and with partners to achieving objective	2021/22 Target	2022/23 Targe	t 2023/24 Target	2024/25 Target	2025/26 Target	Frequency	Polarity	
19	Number of children known to the authority who are at risk of Child Sexual Exploitation, Child Criminal Exploitation or Serious Youth Violence	Νοι τεροπεά		n/a	n/a	n/a	n/a	n/a	Monthly	Low
	Projects / key activities to support the obje	ective (provide a brief a	lescription of	f any projects / key	y pieces of w	ork that will enab	le you to meet the obj	iective)		
	Project / activity name	Description						Proposed start	date	Proposed end date
	Further embed contextual harm strategy and tool kit.	Work with partners to	o further dev	elop safeguarding	g responses t	o contextual harm	۱.		Apr-22	Mar-23
	Further embed the changes made to panels for contextual harm.	Work with the service	and with pa	rtners to further e	ensure clear	partnership overs	ight through the MAC		Jan-22	Sep-22
	Scale-up programme	Further develop and i	mplement in	nproved contextu	ial safeguard	ing practice			Jan-22	Sep-22
	Potential barriers to achieving objective									
	Description of barrier							Mitigating Acti		
	Partnership understanding and adopting co	ntextual harm tools co	nsistently - e.	g. Young Person's		fective consultatic	on and advice alongsic	de training and c	hampions supporting	change across CSC & YI

Impact on the customer/end user	Impact on the customer/end user													
Improved safeguarding for adolescents a	t risk of contextual harm													
Partners / interdependencies	Partners / interdependencies													
This is a multi-agency strategy. Input from	n Police, Education, heal	th partners a	nd voluntary org	ganisations.										
Service Objective 3							Corporate Ambition link (select from drop down) - each objective should contribute to at least one of the council's corporate ambitions							
To have in place effective IT infrastructur	re that supports the deliv	ery of social	work practice											
and youth justice interventions.		, ,												
Performance Measures														
Indicator	2020 / 21 Actual	RAG	2021/22 Target	2022/23 Targe	t 2023/24 Target	2024/25 Target	2025/26 Target	Frequency	Polarity					
n/a														
Projects / key activities to support the o	bjective (provide a brief	description o	of any projects / I	key pieces of w	ork that will enab	le you to meet the obj	iective)							
Project / activity name	Description						Proposed star	t date	Proposed end date					
Oversee a programme of restorative wor to repair existing Case Management System (Mosaic)	k Based on findings fro	om diagnostic	c work, impleme	ent key projects	s to repair Mosaic.			Nov-20	Nov-22					
Introduce and embed Early Help workflow in support of the introduction of the combined front door.	vs Case recording on M	osaic needs t	to be enabled to	ensure Early H	lelp work is captu	red and overseen.		Mar-21	Apr-22					
Effective statutory and performance data reporting	Ongoing improveme	nts to the eff	ectiveness and a	ability to repor	t data by identifyi	ng software solutions		Jan-22	Sep-22					
Potential barriers to achieving objective	-													
Description of barrier							Mitigating Acti	ons						
Not completing the work in time					-	prioritisation via Mos	-							
Lack of ongoing development resource to			repair work					n Mosaic Change Board	1					
Absence of reporting tools impact on abi	ity to use data effectively	y		Ex	plore options for	piloting and investing	in service's exis	ting IT infrastructure.						
Impact on the customer/end user														
Better user environment for social worke. Improved ability to oversee and scrutinise														
Partners / interdependencies														
Input from across the directorate is requi	red.													

Service Objective 4		lana and the				Corporate Ambition link (select from drop down) - each objective should contribute to at least one of the Support our most vulnerable residents of all ages						
Supporting our workforce to deliver ef	fective interventions to child	iren ana the	ir families									
				Create a great place to grow up and live in								
				Continuously improve								
Performance Measures								-	I- · ·			
Indicator	2020 / 21 Actual	RAG	2021/22 Target	2022/23 Target	2023/24 Target	2024/25 Target	2025/26 Target	Frequency	Polarity			
Number of vacancies	Not reported corporately		n/a	n/a	n/a	n/a	n/a	Annually	Low			
Average Caseloads	Not reported corporately		n/a	n/a	n/a	n/a	n/a	Annually	Low			
Proportion of agency staff	Not reported corporately		n/a	n/a	n/a	n/a	n/a	Annually	Low			
Projects / key activities to support th	l	rk that will enable	e you to most the al									
Project / activity name	Description		j uliy projects / k	ley pieces of wo		e you to meet the of	Proposed start date		Proposed end date			
Recruitment and Retention	-	Reviewing the recruitment and retention plan and launching strategy to better recruit and retain staf Ensuring ongoing CPD.						Mar-				
Launch revised practice model	The practice model is consistent understan	-	•		• •			Sep-				
Potential barriers to achieving object	ive						•					
Description of barrier							Mitigating Actions					
Market availability of qualified experie	enced social workers to recru	uit to existing	g and forecasted	vacancies.	cancies. Recruitment and retention plan being further developed to ensure we are broadening ou							
Increased social worker caseloads will workers seeking transfer to permanen		nt and the n	umber of agency	social Rec	cruitment and rete	ention plan being fu	rther developed t	o ensure we are broad	lening our offer and i			
Retention of staff will depend upon the available.	e training, development and	career prog	ression opportun	ities being Fur	thering our offer	via CPD and Appren	ticeship opportur	nities as part of the rev	vised recruitment and			
Impact on the customer/end user												
Children and Families experience redu	ced number of change of so	cial worker										
Service is more cost-effective due to le	ess reliance on agency staff.											
	more effective intervention	s with childre	en and families									
increased workforce stability provides												

Service Objective 5				-		t from drop down) -	each objective s	hould contribute to a	t least one of the		
					porate ambitions						
Deliver service innovations to improve	service delivery			Continuously improve							
I				Create a grea	at place to grow up	and live in					
Performance Measures		1									
Indicator	2020 / 21 Actual	RAG	2021/22 Target	2022/23 Targe	et 2023/24 Target	2024/25 Target	2025/26 Target	Frequency	Polarity		
% foster children living in in-house											
provision.	48%	Red	60%	60%	60%	60%	60%	Quarterly	High		
Projects / key activities to support the	e objective (provide a brief d	escription of a	iny projects / I	key pieces of v	vork that will enable	e you to meet the ob	jective)				
Project / activity name	Description			•					Proposed end date		
Mockingbird	Further roll out of and	embedding o	f the Mocking	ngbird model to support foster care recruitment. Jan-22					Mar-23		
Social Workers in Schools	The SWIS pilot is conti considered with the W	-		a view to extending this. Evaluation options being Apr-22				Mar-23			
Potential barriers to achieving object	ive										
Description of barrier							Mitigating Acti				
Future DFE funding with regards to SW	V in Schools				/ork with partners (nancially sustainab		hat Works centre	e and explore ways of	making this service		
Market availability of foster carers par	rticularly following the pande	mic.		C	ontinued focus on I	recruitment through	innovative solut	ions such as Mockingt	vird programme, closel		
Impact on the customer/end user											
The SWIS project identifies vulnerable	e teenagers early where there	e may be conce	erns / needs a	nd therefore	by seeing the young	g people at school, th	ne SW is viewed	as a supportive memb	er of the school staff		
team, increasing confidence in the role	e of the SW and increases the	e potential to	alleviate prob	lems before tl	ney escalate to stat	utory involvement.					
Mockingbird will ensure improved sta	bility and support for care ex	perienced chi	dren and you	ng people the	reby improving lon	ger term outcomes a	and the care they	/ experience from thei	r corporate parents.		
Partners / interdependencies											
				Corporato A	mhition link (select	t from drop down) -	each obiective s	bould contribute to a	t least one of the		
Service Objective 6				-		,	,				
	ty and cost-effective accomm	odation for ch	ildren in care	council's cor	porate ambitions		,				
Service Objective 6 Increase the availability of good qualit and care experienced adults for whom			ildren in care	council's cor	porate ambitions ap and reduce inequ						

Indicator	2020 / 21 Actual	RAG	2021/22 Target	2022/23 Target	2023/24 Target	2024/25 Target	2025/26 Target	Frequency	Polarity
% of care leavers in suitable accommodation	79%	Red	95%	95%	95%	95%	95%	Monthly	High
Percentage of children in our care who are placed more than 20 miles away	18%	Green	Better than London average	Better than London average	Better than E London average	Better than London average	Better than London average	Quarterly	Benchmark
Projects / key activities to support the obje	ective (provide a brief a	escription of	any projects / k	key pieces of wo	ork that will enab	le you to meet the ob	jective)		• •
Project / activity name	Description						Proposed star	t date	Proposed end date
Diagnostic work	A review of existing p in care and care leave	•	•					Apr-22	Mar-23
Commissioning Strategy	Further explore new of accommodation provi		ng processes and	d frameworks v	vith a view to bro	oaden pool of		Apr-22	Mar-23
Shared Lives	Expansion of existing	shared lives	project to incluc	le children with	n care experience	2.		Apr-21	Mar-22
Potential barriers to achieving objective									
Description of barrier							Mitigating Acti	ons	
Corporate ownership to develop robust cost	-benefit analysis.			E	nsure corporate l		g corporate stru on's Covid recov	-	ing the case as part of
Local housing strategies and sufficiency doe those with care experience.	s not focus on the hous	ing needs of	children in our d	care and	Ensure	the housing needs of a	children in our co	are are captured and r	eported on.
Impact on the customer/end user									
Children in our Care and adults with experie	nce of care access high	quality acco	mmodation in t	he borough					
Partners / interdependencies									
Housing and Housing providers Corporate Parenting Board									
corporate ratenting bourd									

People

- CSC&YI has delivered a re-structure. This will enable the delivery of effective social work services within allocated funding envelopes.

- Training budgets for children social care are devolved and will remain so. As part of training innovation, CSC&YI has launched a 'Social Work Academy'.

CSF is in the process of developing a workforce strategy to underpin these innovations.

- Remote working is likely to continue beyond the end of the pandemic, with workers utilising the flexibility that working from home brings. Training about the use of various communication platforms will be required.

- Access to personal protecting equipment is likely to continue so that social workers are enabled to carry out their duties safely.

Technology

Following a diagnostic report into the existing Mosaic system, a programme of extensive repair work has been launched. This is likely to remain the main focus of this division until autumn 2022.

As a division, we want to learn and retain from the way in which we have utilised technology during lock-down. Where safe and commensurate with the child/families wishes, we have developed our practice around new virtual communication platforms. We have used technology to assist with visits (rather than conducting these face-to-face). We will continue to use a variety of communication platforms to speak to each other and our service users. This will require ongoing investment and training.

This will require continued support and effective joint working with the IT team and external service providers.

Service improvement

Our existing Improvement Plan will be updated to reflect the recent findings from the Ofsted visit. We continue to prepare for the full ILACS inspection and Youth Justice Inspection and have in place governance and processes to do so One area we are focusing our attention on is improving professional Children's Social advice in support of the EHCP assessment process.

Financial Summary Key uncertainties moving forward within Children's Social Care will be the continued uncertain impact of the Covid19 outbreak and the need to increase contributions towards the Dedicated Schools Grant as part of the Safety Valve work to deal with the DSG deficit. DEPARTMENTAL BUDGET AND RESOURCES 2022/23 Expenditure 2022/23 Income Forecast Final Budget Actual Budget Budget Budget Budget Budget Revenue £'000s Variance 2020/21 2020/21 2021/22 2022/23 2023/24 2024/25 2025/26 Employees 2021/22 P8 Expenditure 23,278 23,869 23.685 24,958 24,767 24,916 25,065 1: Employees 11,159 9,787 10,195 469 11,245 11,245 11,245 11,245 Premises Premises 14 13 13 13 1 1: Transport 204 206 207 212 215 218 221 Supplies & Services 573 339 347 358 496 353 363 Transport 10,293 10,140 9,393 10,019 9,819 9,960 10,100 3rd party payments Government grants Transfer payments 0 0 0 Support services 2.387 2.810 2.575 3.122 3.122 3.122 3.122 Supplies & Services Reimbursements Depreciation 20 20 0 0 Forecast Customer & client receipts Final Budget Actual Budget Budget Budget Budget Budget Revenue £'000s Variance 3rd party payments 2020/21 2020/21 2021/22 2022/23 2023/24 2024/25 2025/26 2021/22 P8 Income 1.038 731 704 381 704 **704** 381 704 704 381 381 381 538 381 Government grants Transfer payments Reimbursements 230 218 203 120 203 203 203 203 Customer & client receipts 121 282 121 121 121 121 121 Reserves 0 0 Support services Capital Funded 0 0 0 0 0 0 Council Funded Net Budget 22,546 22.830 22,981 339 24.254 24.063 24.212 24.361 Forecast Capital Budget £'000s Final Budget Actual Budaet Budaet Budget Budaet Budaet Summary of major budget etc. changes Variance 2020/21 2020/21 2021/22 2022/23 2023/24 2024/25 2025/26 2021/22 P8 5 2022/23 Ð Savings Growth - £160k UASC Placements and formally UASC that are now care placements. N $\mathbf{\Theta}$ 2023/24 Growth - £160k UASC Placements and formally UASC that are now care placements. Saving - £340k CSC Placements - demand management and commissiong. 2024/25 2025/26

Service Manager:	Elizabeth Fitzpatrick (Asst Directo	- Education & Early Help)	Cabinet Member:	Cllr Eleanor Stringer
		Overview	of the service	
Merton School Impro	vement (MSI)			
monitor, analyse, e	valuate and improve pupil & school perfo	mance		
develop skills of sch	ool staff in planning, teaching, assessmei	t, leadership & management		
work with schools t	o reduce inequality & improve achieveme	nt for vulnerable groups		
strengthen partner	hip working and school to school support			
ensure best educat	onal outcomes for children in care, and c	nildren with a social worker		
strengthen safegua	rding practice in schools			
	eds & Disabilities Integrated Service (SEN			
	acity in schools & settings, families and t	-		
	ng, early intervention & prevention as we			
	irements of the Children and Families Act	ensuring that families are centre	al	
specialist provision	for pupils with SEND			
	/ellbeing and Early Help			
	f good funded quality early education pro			
	years sector to improve quality, reduce i		-	
-	r's network of Children's Centres for famil	es with children under the age o	f 5, with a focus on early	childhood development and parental attachment for babies and una
3s. Daliyar aarly yaars	and childcare services to families includin	a high volume of places for vul	arabla 2 year olds	
	-			e, Inclusion Service, Shortbreaks and Specialist Out of School provisio
-	nformation, Young People and Local Offe			e, inclusion service, shortbreaks and specialist out of school provisio
				renting groups, evidenced based early learning groups and Information
	work for vulnerable families with the ain			chang groups, concrect based carry rearning groups and injoinnaid
-	s partnership across the Early help system		iting	
	m of early years funding to the sector, in	•		
Education Inclusion				
	targeted in-house and commissioned ser	vices for YP & schools		
•	prevent bullying, substance misuse & teer	-	ndance	
	education offerings to enable young peo	• • • •		ires Service)
lead on the council	s partnership with the police & CAMHS fo	r education		
improve attendanc	and reduce the use of exclusion in Merte	on schools		
ensure participatio	n of young people in local democracy and	service design		

Contracts and School Organisation

- pupil place planning & schools admissions

- school expansion & capital programme management

- contract management - including SEN Transport commissioning and PFI

Performance, Policy and Partnerships

Page

203

- co-ordinate and support the directorate's service improvement activities

- produce performance data and analytical insight to the Directorate

- responsible for the submission of statutory data returns

- business support function for the statutory Merton Safeguarding Children Partnership

- co-ordinate and monitor agreed multi-agency strategies with particular responsibilities for the Children's Trust Board and SEND Reform Implementation Board.

- oversee corporate business planning and risk management functions on behalf of the directorate

Merton's ambitions

		Support our most vulner	able residents of all ages						
		Maintain a clean an	d safe environment						
J		Create a great place t	o grow up and live in						
	Build resilient communities								
5	Bridge the gap and reduce inequalities								
5		Continuous	ly improve						
Ś		What do we	need to do?						
	Customer Insight	Data and intelligence	National / Regional policy implications	Working to be London's Best Council					
ľ	The annual school standards report provides an	Having experienced an increase over the last	During the pandemic, we have witnessed	In line with the majority of services delivered					
	overview of educational outcomes broken	decade, we are predicting that Merton's school-	changes to school opening. Schools have had to	by the council, the Education Division works					
		age population will remain stable at 14,500	respond to regular changes to Government	almost exclusively remotely. This is likely to					
	, 5 ,		guidance as new evidence about the virus	continue during the recovery from the Covid					
	inequalities and is scrutinised by the Children's		emerges.	pandemic.					
		still noticeable in the number of secondary							
ŀ	services and actions taken by schools and is		Ofsted's school inspection framework has been	One of the key areas of focus for the Division					
	discussed in the Attain forum as well as other	increase from currently 17,000 to around	paused for the duration of the pandemic.	will be the use of analytics to inform service					
	schools fora.	19,500 by 2024/25.	However, some schools have been visited under	design and delivery. We are already using					
			the section 8 framework. Schools have faced	insights to drive activity to address					
	In response to the Black Lives Matter	One of the biggest demand pressures has been	additional health and safety checks during the	disproportionality in educational outcomes.					

movement, the School Improvement Team have focussed on equalities issues in relation to this increase to continue from currently 2200

95% of our schools are rated aood or

	nuve joeusseu on equanties issues in relation to	and morease to continue from currently 2200	1	Joro of our schools are rated good of
	pupil outcomes by ethnicity. In autumn, Head	plans to approx. 2600 by 2024/25. The	During the pandemic, Ofsted introduced a	outstanding. This proportion is above the
	Teachers discussed data from the previous 3	increase in the number of EHCSPs means that	regime of assurance visits. This focussed on the	London and national averages. All of the
	years and are now considering actions to take	we need to consider the existing provision of	interface between children's social care and	Council's secondary schools continue to be
	in response to identified inequalities.	special school places.	education teams - with a particular focus on	judged goo with the proportion judged to be
			vulnerable learners.	outstanding rising to 63% (well above
	The service receives regular feedback via	Since September 2020, Merton has also		national and local averages).
	surveys by customers. The SENDIS services	witnessed an increase in the number of children	School exams were suspended in the academic	National rankings in relation to pupil
	hears directly from parents, and also receives	who are elected home educated. This is in line	year 19/20 and 20/21.	outcomes continue to be strong in the
	feedback via an established parent forum.	with national trends, and we continue to		progress measures at KS2 and GSCE.
		monitor this with interest.		outstanding.
	Our Early Years service receives regular			
	feedback and conducts surveys.			We do well for our vulnerable learners. The
				proportion of young people who are not in
	The Education Division hosts the Participation			Education, Employment or Training (NEET)
	Team on behalf of the wider Directorate. The			are significantly better than national averages
_	Participation Team has been working on a			and Merton continues to be in the top quintile
Pa	revised Participation Strategy to replace the			of performance nationally.
õ	existing User Voice Framework.			
ወ				

	Where are we now?	
Objectives from the last service plan refresh:	Progress made against objectives:	Close / carry forward?
Implementation and mobilisation of new Family Wellbeing Service Review of allied teams and services with CSC& YI and the Education Division to support improved ways of working.	The new service is established. Objective met. The re-organisation included a review of allied teams and services across early help, aiming in improved ways of working. Objective met.	Close
Improve pupil outcomes at KS5 & School Improvement through partnership with schools	During 19/20, the school's partnership, Attain, funded a project involving The Prince's Trust, designed to support the improvement of teachers' pedagogy and subject knowledge in the 6th form. In addition, masterclasses from A level examining boards were set up, and Merton teachers were encouraged to become examiners themselves (to develop clarity about what was being asked of students in the A level exams). Five out of the eight Merton secondary worked on this project. Merton School Improvement facilitated this project, and the sixth forms in four out of the eight schools had reviews of their provision. There were no examinations in summer 2020 nor summer 2021 because of the pandemic, and so it is not possible to measure the ipmact of this work yet. In 2021-2022, MEP Inspectors are again visiting schools and working with school leaders to review and evaluate sixth form provision.	Close
SENDIS IT Infrastructure programme - Introduction of an EHCP Hub - Introduction of an electronic case management system -Migrate existing EHCPs to the portal agree approaches for the migration of existing SEN, Sensory and Ed Psych team documents	The SEN Team went live with Synergy case management system in September 2021. The EHCP Hub is phase 2 of the IT Infrastructure Plan and will carry over in the financial year 21/22. Case Management System - Sensory and Education Psychology are not in this IT infrastructure programme and will be part of Phase 3 which will require a new business case and will also include the LBM SALT services.	Carry forward

Implement SEND Action Plan and DSG recovery plan		Carry forward
- widen local offer	As part of our work to prepare for re-inspection and the wider	
- preparation of adult and early identification	discussions with the DfE around additional funding to support	
pathways	local SEND services, we are in the process of updating SEND	
- strengthen governance of SEND Implementation	strategy. The strategy is supported by an action plan the	
Plan	delivery of which is overseen by a multi-agency board with	
	representation from across the council and health services.	
	The partnership continues to focus on DSG recovery through	
	engagement with the DfE about the council's engagement with	
	their 'Safety Valve' programme.	
Implementation of Secondary & Special School	Completed expansion of Cricket Green School in summer 2020;	Carry forward
(SEN) Places Strategy	expansion at Melrose school completed in September 2021. As	
- provide additional state school places in Merton	part of our SEND strategy, two primary school ARPS will also be	
with a focus on Melrose expansion and an	expanded for September 2022. Further plans for increased	
additional site for children with ASD	special school places being created in line with the council's	
	strategy.	
SEN Transport commissioning review	Now one of the council's transportation projectes with a series	Carry forward
	of workstreams being delivered. A public consultaiton on	
	transport policy and practice commenced in November and	
	completes on 5 January 2022.	
Early Help (Front Door/Thresholds)	The new Family Wellbeing Service has been established and	Close
- review current wellbeing model (thresholds	went live in April 2020.	
document)		
- put in place integrated responses based on shared	Over the course of this year, we have worked with partners to	
understanding of risk and need	refresh the existing wellbeing model. This has now been agreed	
	by the Merton Safeguarding Children Partnership.	
	The development of a new 'front door' based on the revision of	
	thresholds has begun. The task for next year will be to embed	
	these processes across partners.	

,								inges can be noted alor	ig with the reasons		
Service Objective 1		le chunge. W	nen you review	<i>w</i> this, look for opportunities, insights, or risks that have emerged.							
Embed the council's approach to Early Help	and Family Wallhaing			Corporate Ambition link (select from drop down) - each objective should contribute to at least one of the Support our most hulporable residents of all ages							
Embed the council's approach to Early Help (unu runniy wenberny			Support our most vulnerable residents of all ages Create a great place to grow up and live in							
						p and live in					
Performance Measures				Build resilient communities							
Indicator	2020 / 21 Actual	RAG	2021/22 Target	2022/23 Target	2023/24 Target	2024/25 Target	2025/26 Target	Polarity			
indicator	2020 / 21 Actual	NAU		, , , , , , , , , , , , , , , , , , , ,	,			Frequency	loancy		
Number of contacts to the front door	Internal Measure	Does Not Apply	n/a	n/a	n/a	n/a	n/a	Quarterly	Low		
% of contacts becoming referrals to children's social care	Internal Measure	Does Not Apply	n/a	n/a	n/a	n/a	n/a	Quarterly	High		
Number of CIN Plans	Internal Measure	Does Not	n/a	n/a	n/a	n/a	n/a	Monthly	Low		
		Apply	.,	, -		.,					
Number of two-year olds who are accessing	Internal Measure	Does Not Apply	n/a	n/a	n/a	n/a	n/a	Annually	High		
two-year old funding per term Projects / key activities to support the obje	ative (provide a brief d	accrimtion of	anu proiosta //		rk that will anab	la vav ta maat th	a abiastival				
Project / activity name	Description	escription of	uny projects / k	ey pieces of wo	ik that will enab	ie you to meet th	Proposed star	t data	Proposed end dat		
Multi-agency approach to Early Help		ont of throch	olde work with	narthors to om	artners to embed our approach to Family			Apr-22	Ma		
	Support in Merton as							Αρι-22	ivia.		
	agency training on the										
Embed Supporting Families Framework	Data alignment and sy	/stem change	e in line with su	oporting familie	s model		Apr-22				
Potential barriers to achieving objective											
Description of barrier							Mitigating A	Actions			
Capacity in the system to re align services w	hilst managing panden	nic		Tir	nescales for supp	porting familes re	alignment may	need to be delayed			
Willingness of wider partnership to provide a	effective early help inte	erventions an	d understandin	g of the		n of thresholds a Help services in	, ,	nit of FWB. Work with p	artners to strength		
early help thresholds.	Processes to share information quickly and seamlessly in support of step-up and step-down proc					ccesses not Clear thresholds articulated in the Effective Support document and step-up and step-down processes agreed across services					
Processes to share information quickly and s	eamlessly in support oj			p							
Processes to share information quickly and s embedded effectively	seamlessly in support of										
Processes to share information quickly and s embedded effectively Impact on the customer/end user		ry interventio	n is not reuqire	d.							
Processes to share information quickly and s embedded effectively Impact on the customer/end user Children and their families are supported eff		ry interventio	n is not reuqire	d.							
early help thresholds. Processes to share information quickly and s embedded effectively Impact on the customer/end user Children and their families are supported eff Partners / interdependencies Children's Social Care; wider partners within	fectively where statutor		n is not reuqire	d.							

Commissioning Group /Comprehensive res							Support our most vulnerable residents of all ages							
	Statutory requirement													
documented elsewhere and not repeated he	ere)													
Performance Measures			2024 (22 -	2022 (22 -	2022/24	2024/25 7	2025 /26 7	1_	I- · ·					
Indicator	r 2020 / 21 Actual RAG 2021/22 Target 2022/23 Target		2022/23 Target	2023/24 Target	2024/25 Target	2025/26 Target	Frequency	Polarity						
% of new EHCP requests completed within		-	Within range	Within range 50%	argets reviewed	Targets reviewed	Targets reviewed	Quarterly	Within a range					
20 weeks	32.75%	Red	50% - 60%	- 60%	anually	anually	anually							
Projects / key activities to support the obje	ctive (provide a brief de	escription of	any projects / k	ey pieces of wo	rk that will enabl	e you to meet th	e objective)							
Project / activity name	Description						Proposed start	date	Proposed end date					
Deliver SEND Strategy Action Plan	Embed the 'outcome c	hampion' ap	proach and pro	vide robust scru	utiny against agre	eed action.		Apr-22	Mar					
Potential barriers to achieving objective														
Description of barrier							Mitigating A	ctions						
Partnership buy-in reduces and actions are r	not delivered.				-	arrangements (v g Board where re	-	Escalation to Children	's Trust Board and					
Continued rising number of EHCPs puts pres. way. Impact on the customer/end user						and streamline p		g board is focussing or ce.						
Improved partnership working to support ch	ildren with additional e	ducational r	needs.											
Partners / interdependencies														
Partners / interdependencies Partnership with CCG and Health Providers o	crucial. Link to adult soc	ial care to e	stablish transitio	n pathway.										
	crucial. Link to adult soc	ial care to e	stablish transitic	on pathway.										
Partnership with CCG and Health Providers of	crucial. Link to adult soc	ial care to e:	stablish transitic		hition link (selec	t from dron dou	(n) - each object	ive should contribute	to at least one of th					
Partnership with CCG and Health Providers of Service Objective 3				Corporate Am		t from drop dow	vn) - each object	ive should contribute	to at least one of th					
Partnership with CCG and Health Providers of				Corporate Am Continuously	mprove			ive should contribute	to at least one of th					
Partnership with CCG and Health Providers of Service Objective 3				Corporate Am Continuously Support our m	mprove lost vulnerable re	esidents of all age		ive should contribute	to at least one of th					
Partnership with CCG and Health Providers of Service Objective 3 Maximise pupil outcomes following the pane				Corporate Am Continuously Support our m	mprove	esidents of all age		ive should contribute	to at least one of th					
Partnership with CCG and Health Providers of Service Objective 3 Maximise pupil outcomes following the pane Performance Measures	demic to improve pupil	progress and	d attainment.	Corporate Am Continuously Support our m Bridge the gap	mprove lost vulnerable re and reduce inec	esidents of all ag qualities	25							
Partnership with CCG and Health Providers of Service Objective 3 Maximise pupil outcomes following the pano Performance Measures				Corporate Am Continuously Support our m	mprove lost vulnerable re	esidents of all age		ive should contribute Frequency	to at least one of the second se					
Partnership with CCG and Health Providers of Service Objective 3 Maximise pupil outcomes following the pano Performance Measures Indicator % outcome of Ofsted schools inspections	demic to improve pupil	progress and	d attainment.	Corporate Am Continuously Support our m Bridge the gap	mprove lost vulnerable re and reduce inec	esidents of all ag qualities	25		1					
Partnership with CCG and Health Providers of Service Objective 3 Maximise pupil outcomes following the pano Performance Measures Indicator % outcome of Ofsted schools inspections good or outstanding	demic to improve pupil 2020 / 21 Actual	progress and	2021/22 Target 95% Top 10% of the country (average top	Corporate Am Continuously Support our m Bridge the gap 2022/23 Target 95%	mprove ost vulnerable re and reduce inec 2023/24 Target 95%	esidents of all agr qualities 2024/25 Target	2025/26 Target	Frequency	Polarity					
Partnership with CCG and Health Providers of Service Objective 3 Maximise pupil outcomes following the pane	demic to improve pupil 2020 / 21 Actual 95%	progress and RAG Green	d attainment. 2021/22 Target 95% Top 10% of the	Corporate Am Continuously Support our m Bridge the gap 2022/23 Target 95% Top 10% of the	mprove ost vulnerable re and reduce inec 2023/24 Target 95% Top 10% of the country	2024/25 Target 95% Top 10% of the	2025/26 Target 95% Top 10% of the	Frequency Annually	Polarity High					

% 16 - 17 year olds Not in Education, Employment or Training (NEETs)	1.3%	Green	To be below London average	To be below London average	To be below London average	To be below London average	To be below London average	Quarterly	Benchmark			
Projects / key activities to support the obje	ective (provide a brief de	scription of	any projects / k	ey pieces of work	that will enable	e you to meet the	e objective)					
Project / activity name	oject / activity name Description											
Work with schools to re-focus on school improvement activities	Description Proposed start date Pr The MEP programme will ensure that school leaders are supported and challenged to focus on school improvement priorities, as well as responding to the ongoing pandemic. Support and Challenge Groups will support the most vulnerable schools. Apr-22 Apr-2											
Work with schools to support implementation using catch-up funding	The MEP programme will monitor how schools are implementing catch up programmes, including Apr-22 those funded by the DfE. Impact will also be monitored. Schools will be encouraged to set appropriately challenging expectations for pupil outcomes following learning loss during lockdown.											
Monitor the delivery of remote learning offer if required	Building on the remote offer will be monitored	-			ols, schools' ren	note learning		Apr-22	Mar			
Support staff wellbeing particularly for leaders	Officers will offer ongo broader school issues. MEPs will monitor and will facilitate the meet	Apr-22	Mar									
Support schools to prepare for Summer 2022 exams	Officers will provide sc briefings about what th		••• • •	re for the exams	. Schools will be	e provided with		Sep-22	Jul			
Support schools for resumption of Ofsted inspections	Schools will be regular support schools to be school reviews, to prep	eady for ins	pection. The sc					Apr-22	Jul			
Potential barriers to achieving objective												
Description of barrier							Mitigating A	ctions				
Pandemic will interrupt resumption of normal school activity for some schools					Support schools to ensure control measures are in place to minimise the risk of in school infection, and to manage cases well, including maintaining good provision remotely and in person.							
Pupils' access to online remote learning is ir	mpeded by lack of digital	devices and	d access to Wi-Fi	Sup	Support schools to access devices from DfE and local charities.							
Ongoing impact of the pandemic on staffing	g and leadership			Reg	Regular feedback with schools collectively and individually to support school capacity							
Impact on the customer/end user												
Pupils will achieve to the best of their ability	y, as a result of at least g	ood educati	ion in their scho	ol								
Partners / interdependencies												
Schools												
Service Objective 4				Corporate Amb council's corpo		t from drop dow	vn) - each object	tive should contribute	to at least one of th			

	Support our most vulnerable residents of all ages								
Performance Measures									
Indicator	2020 / 21 Actual	RAG	2021/22 Target	2022/23 Target	2023/24 Target	2024/25 Target	2025/26 Target	Frequency	Polarity
	2020 / 22 / 0100							requertey	lolanty
% of new EHCP requests completed within			Within range	Within range 50%	Targets reviewed	Targets reviewed	Targets reviewed	Quarterly	Within a range
20 weeks	32.75%	Red	50% - 60%	60%	anually	anually	anually		
Projects / key activities to support the obje	ective (provide a brief d	escription of	any projects / k	ey pieces of wor	k that will enabl	e you to meet the	e objective)		
Project / activity name	Description						Proposed start	date	Proposed end date
Synergy	Migrate the Sensory to				•			Apr-22	2 Sep-23
	Embed Synergy system	n and ensure	it allows clear r	monthly reportir	ng on finance as	well as case			
	management.								
EHCP hub	Scope system to allow	contributior	ns to EHCNAs/EI	HCPs to be centr	ally coordinated	1		Apr-22	Sep-23
Potential barriers to achieving objective									
Description of barrier							Mitigating A	ctions	
Roll-out is not supported by partner agencie	25			Stro	ong communicat	ion via project te	am.		
Synergy cannot provide reports required				set	up alternative sy	ystems			
Impact on the customer/end user									
Greater ownership of EHCP, and improved E	HCP process.								
Partners / interdependencies									
Parents/Carers, IT, health commissioners an	ad providers schools ac	acc all nhace	s Inrimary seco	ndary and spec	alist) childron's	cocial caro			
. a. eo, carero, rr, neurar commissioners ar	ia providers, senoois dei	USS un priuse	s (primary, see	indury and speed	unst, chiuren s	sociul cure.			
	iu providers, senoois der	oss un priuse	.s (primary, see	maary and spee	unstj, chinaren s	social care.			
		oss un phase	s (printery, see	, ,	"				to at least one of the
Service Objective 5		un phuse	s (printing, see	Corporate Am	pition link (selec		n) - each objecti	ve should contribute	to at least one of the
Service Objective 5				Corporate Ami council's corpo	pition link (selec		m) - each objecti	ve should contribute	to at least one of the
			s (primary, seco	Corporate Am	pition link (selec		m) - each objecti	ve should contribute	to at least one of the
Service Objective 5	erspend		· · · ·	Corporate Aml council's corpo Statutory requi	pition link (selec prate ambitions rement	t from drop dow	· · ·		to at least one of the
Service Objective 5 Implement the Safety Valve plan re DSG ove		RAG	2021/22 Target	Corporate Ami council's corpo	pition link (selec		m) - each objecti 2025/26 Target	ve should contribute Frequency	to at least one of the Polarity
Service Objective 5 Implement the Safety Valve plan re DSG ove Performance Measures	erspend 2020 / 21 Actual	RAG	2021/22 Target	Corporate Aml council's corpo Statutory requi	pition link (selector prate ambitions rement 2023/24 Target	t from drop dow	2025/26 Target		
Service Objective 5 Implement the Safety Valve plan re DSG ove Performance Measures Indicator	erspend	RAG Does Not	· · · ·	Corporate Aml council's corpo Statutory requi	pition link (selec prate ambitions rement	t from drop dow	· · ·	Frequency	Polarity
Service Objective 5 Implement the Safety Valve plan re DSG ove Performance Measures Indicator Number of children supported by an EHCP	erspend 2020 / 21 Actual 2252	RAG Does Not Apply	2021/22 Target	Corporate Am council's corpo Statutory requi	pition link (selectorate ambitions rement 2023/24 Target 3045	2024/25 Target 3305	2025/26 Target 3565	Frequency Quarterly	Polarity Within a range
Service Objective 5 Implement the Safety Valve plan re DSG ove Performance Measures Indicator	erspend 2020 / 21 Actual	RAG Does Not	2021/22 Target	Corporate Aml council's corpo Statutory requi	pition link (selector prate ambitions rement 2023/24 Target	t from drop dow	2025/26 Target	Frequency Quarterly	Polarity
Service Objective 5 Implement the Safety Valve plan re DSG over Performance Measures Indicator Number of children supported by an EHCP	erspend 2020 / 21 Actual 2252 24983406	RAG Does Not Apply Does Not Apply	2021/22 Target 2525 37597219	Corporate Ami council's corpo Statutory requi 2022/23 Target 2785 44582689	pition link (selectore ambitions) rement 2023/24 Target 3045 49821293	2024/25 Target 3305 47687912	2025/26 Target 3565 41691837	Frequency Quarterly	Polarity Within a range
Service Objective 5 Implement the Safety Valve plan re DSG ove Performance Measures Indicator Number of children supported by an EHCP DSG deficit	erspend 2020 / 21 Actual 2252 24983406	RAG Does Not Apply Does Not Apply	2021/22 Target 2525 37597219	Corporate Ami council's corpo Statutory requi 2022/23 Target 2785 44582689	pition link (selectore ambitions) rement 2023/24 Target 3045 49821293	2024/25 Target 3305 47687912	2025/26 Target 3565 41691837	Frequency Quarterly Quarterly	Polarity Within a range
Service Objective 5 Implement the Safety Valve plan re DSG over Performance Measures Indicator Number of children supported by an EHCP DSG deficit Projects / key activities to support the objective	erspend 2020 / 21 Actual 2252 24983406 ective (provide a brief detection)	RAG Does Not Apply Does Not Apply escription of	2021/22 Target 2525 37597219 any projects / k	Corporate Ami council's corpo Statutory requi 2022/23 Target 2785 44582689 ey pieces of wor	pition link (selectorate ambitions) rement 2023/24 Target 3045 49821293 k that will enable	2024/25 Target 3305 47687912 e you to meet the	2025/26 Target 3565 41691837 e objective)	Frequency Quarterly Quarterly	Polarity Within a range Within a range Proposed end date
Service Objective 5 Implement the Safety Valve plan re DSG ove Performance Measures Indicator Number of children supported by an EHCP DSG deficit Projects / key activities to support the obje Project / activity name	erspend 2020 / 21 Actual 2252 24983406 ective (provide a brief de Description	RAG Does Not Apply Does Not Apply escription of eveloped in I	2021/22 Target 2525 37597219 any projects / ke	Corporate Aml council's corpo Statutory requi 2022/23 Target 2785 44582689 ey pieces of wor	pition link (selectorate ambitions) rement 2023/24 Target 3045 49821293 k that will enable	2024/25 Target 3305 47687912 e you to meet the	2025/26 Target 3565 41691837 e objective)	Frequency Quarterly Quarterly date	Polarity Within a range Within a range Proposed end date
Service Objective 5 Implement the Safety Valve plan re DSG ove Performance Measures Indicator Number of children supported by an EHCP DSG deficit Projects / key activities to support the obje Project / activity name Delivering further state school specialist	erspend 2020 / 21 Actual 2252 24983406 ective (provide a brief de Description Additional provision d	RAG Does Not Apply Does Not Apply escription of eveloped in I t of borough	2021/22 Target 2525 37597219 any projects / ki line with the Saf	Corporate Aml council's corpo Statutory requi 2022/23 Target 2785 44582689 ey pieces of wor fety Valve plan in ool placements	pition link (selectorate ambitions) rement 2023/24 Target 3045 49821293 k that will enable n ARPs and Spec	2024/25 Target 3305 47687912 e you to meet the ial schools to	2025/26 Target 3565 41691837 e objective)	Frequency Quarterly Quarterly date	Polarity Within a range Within a range Proposed end date Mar-27

Improve focus on EHCP outcomes an spend	d Reduced case loads f	Reduced case loads for SENDIS workers allowing for more granular focus on outcomes and spend.Apr-22Mar-23								
Potential barriers to achieving object	ctive						1		1	
Description of barrier					Mitigating Actions					
Support from schools/colleges does r	not develop as expected			Saj	fety valve action:	s and partnership	engagement			
Parental perception and confidence	does not support actions			En	gagement with k	ids First, and thr	ough schools, wi	th parents collectively	and individually	
Therapy provision from health partne	ership does not support action	IS		Go	vernance from C	YP Integrated Co	mmissioning Boo	ard		
Safety Valve objectives not achieved	1			Go	vernance from S	END board				
Impact on the customer/end user										
Childre and young people with SEND provision.) supported well at appropriate	e level of sup	port; schools an	d colleages ena	bled to support r	nore children and	l young people a	it SEND support; paren	ts have confidence in	
Partners / interdependencies										
CCG, commissioned health providers,	s, Children's Social Care, early y	vears provide	rs, schools and c	colleges.						
Service Objective 6				-	bition link (sele orate ambitions	ct from drop dow	vn) - each object	ive should contribute	to at least one of the	
Contribute to the delivery of the corp	porate recovery and modernise	ation program	nme	Continuously	mprove					
- <i>(</i>))										
Performance Measures	2020 / 24 A	240	2021/22 Target							
Indicator	2020 / 21 Actual	RAG	2021/22 Target	2022/23 Target	2023/24 Target	2024/25 Target	2025/26 Target	Frequency	Polarity	
n/a Projects / key activities to support t										
Projects / key activities to support t	the objective (provide a brief o	lescription of	any projects / k	ey pieces of wo	rk that will enab	le you to meet th	e objective)			
Project / activity name	Description				Proposed start date Proposed en				Proposed end date	
SEN Transport commissioning	Implement the oucto transport tranformat		ansport consult	ation and delve	on and delver other efficiencies as part of the Jan-22 Me					
Potential barriers to achieving object	ctive								1	
Description of barrier							Mitigating A	ctions		
Uncertain budget				Wa	Work with finance colleagues to understand budget envelope					
Impact on the customer/end user					2	5	5	•		
Children and families with special ed	lucational needs									
Partners / interdependencies										
Transport Team in E&R										
Adult Social Care										
Service Objective 7				-	bition link (seleo orate ambitions	ct from drop dow	n) - each object	ive should contribute	to at least one of the	
Improve support for children and you	ung people's mental health in	schools and c	colleges	Support our m	ost vulnerable r	esidents of all age	es			
				Create a great	place to grow u	p and live in				
				Build resilient	communities					
				1						

Indicator	2020 / 21 Actual	RAG	2021/22 Target	2022/23 Target	2023/24 Target	2024/25 Target	2025/26 Target	Frequency	Polarity			
Percentage of Merton schools accessing a		_			Targets	Targets	Targets					
getting help school mental health team and	Reported internally	Does not	Local measure	Local measur	-	reviewed	reviewed	Annual	High			
implementing a whole school model		apply			anually	anually	anually					
Projects / key activities to support the obje	ctive (provide a brief de	escription of	any projects / k	ey pieces of wo		le you to meet th	e objective)		•			
Project / activity name	Description	Proposed star	t date	Proposed end date								
Develop the Wimbledon mental helath	Develop the last cluste	er so all scho	Apr-22	Mar								
Partership		ental Helath in schools partnership										
Respond to the findings of the youth survey	Mental health leads ne	etwork - bet	ter align the net	work with the	work of the clust	ers: with CCG ru	n	Apr-22	Mar			
with regards to mental health support	multi agency mental h		0			•		I-				
	Collaborate to develop					.,						
I thrive - improve risk support	Work involving CAMH			_	rton schools to i	mprovo rick		Apr-22	Mar			
	support in line with I T					inprove lisk		Api 22	iviui			
Improve the Neuro pathways	Work with the CCG an			nathway avaa	riance of childre	n and familias		Apr-22	Mar			
improve the Neuro pathways	and reduce diagnosis t		prove the Neuro	o patriway expe	inence of childre	n and families		Api-22	iviur			
Potential barriers to achieving objective	and reduce diagnosis (.ime.										
Description of barrier							Mitigating A	Actions				
CCG funding limits re Covid restrictions				0	versight by CAMF	15 hoard	Initigating Actions					
Non engagement of partners due to panden	nic				3 /	ership board led	hy CCG across 5	horoughs				
School capacity to meet demand and change							age the change program over time					
Neuro pathway has a high dependancy on S						ind CAMHS board						
Impact on the customer/end user	WEST & delivery			101	craight by cco u							
Improved skills and capacity to identify and	support children and vo	una neonle	with mental her	ulth needs in sci	hools Schools an	d Colleges under	standing of you	na neonles needs will ir	nnrove and he nlanr			
for. Access to mental helath support to be ed						a concyco anach	standing of your		iprove and be plain			
Partners / interdependencies												
CCG , schools, South West London and St Ge	oraes Mental Health Tr	ust (SW/ISTG) 5 horough ((Gs Sutton Sch	ools' cluster. Sou	th Thames Colleo	e FE aroun Rich	mond College Crovdor	College Off the			
Record, Children's Social Care. I thrive implei	-	131 (3112310	, , o borough ce	.os, sutton sen		in manies concy	e i E group, men	intona concyc, croyaol	r concyc. Ojj the			
Service Objective 8				Corporate Am	nbition link (sele	ct from drop dov	vn) - each obiec	tive should contribute	to at least one of th			
				-	orate ambitions	•	,,					
Short-breaks review				-		esidents of all ag	es					
						-						
				Create a great place to grow up and live in Build resilient communities								
Performance Measures				- una resment	contrainties							
Indicator	2020 / 21 Actual	RAG	2021/22 Target	2022/23 Target	2023/24 Target	2024/25 Target	2025/26 Target	Frequency	Polarity			
n/a												
n/a Projects / key activities to support the obje	ctive (provide a brief de	escription of	any proiects / k	ey pieces of wo	ork that will enab	le you to meet th	e objective)					

	Carry out a review of short breaks with key stakeholders and young people and children	Apr-22	Sep-22				
	Deliver the new and revised local offer of short breaks		Sep-22	Mar-23			
findings from the review with available							
budgetary envelopes							
Potential barriers to achieving objective							
Description of barrier		Mitigating Actions					
Meeting savings challenge of £200k		Evidence based decision-making based on comprehensive review of need					
Securing effective engagement from key par	tners in health and education	Robust governance arrangements and early engagement with colleagues in finance					
Complexity of current model and capacity to	support the review in light of pandemic pressures	Additional apacity to support the review					
Impact on the customer/end user							
Improved access to a range of short break pr	ovider services within the local offer (self-serve) and within fin	ancial envelopes. Easier navigation/po	athways to services without need for no	on-statutory			
assessment.							
Partners / interdependencies							
Children's Social Care							

People

Staff are supported to access training as appropriate.

We continue to support remote working where appropriate to service deliver/in line with national/local Covid measures and have offered support for this to happen safely.

The SEND service will be supported by further investment from the Council, and recruitment to new roles has begun.

Ongoing review of our SENDIS and SALT services will impact on the configuration of these teams, to enable us to best meet the needs of children and their families, and of schools, in line with our SEND strategy.

We have rolled out joint training with health partners (National Development Team - Inclusion).

As part of wider Early Help reforms, we are prioritising the roll-out of training which aligns to the practice model used in children's social care. This will support effective alignment between statutory and non-statutory work with families.

Technology

The SENDIS service is benefitting from the introduction of an electronic case management system, and of an EHCP hub. This will make workflows more efficient and increase our information governance processes.

As part of the Early Help Reforms, workflows are being introduced on Mosaic Case management system. This will make case management processes more efficient and will also enable better performance reporting and service management.

As part of wider Early Help reforms, we are using the Supported Families Grant to explore how we can better link data held across the council to understand need and risk of our most vulnerable families. The 'Insight to Intervention' project will provide the council with a clear road-map to enhance digital maturity.

As part of improvements to the way in which we support children and young people into adulthood, new workflows and systems are being developed in Mosaic. This work is led by Adult Social Care and we are contributing.

As a division, home working will remain more common and we are equipping our staff to make sure they can work at home where it is safe to do so. This will require ongoing engagement with colleagues in IT to facilitate access to effective communication technology.

Service improvement

The DSG overspend continues to be an area of focus for the education division. As part of 'safety valve' negotiation with the DfE we have put forward an ambitious programme of co-ordinated work to adress the DSG overspend. This will be a key focus for our division in 2021/22 and beyond. As part of this work, we have already strengthened governance arrangements. The CYP Joint Commissioning Board (jointly chaired by the CCG and LBM) now receives more regular updates, and provides closer oversight, and there will be a new SEND Board chaired by the Chief Executive.

As part of council-wide recovery and transformation actions, we continue to monitor and improve our SEN Transport offer. This continues to be an area of focus.

We are also aware of funding pressures regarding the use of short breaks. In response we are continuing the review started in 21/22 to better understand need, and to better match our service offer to identified need and existing budgetary envelopes.

In 2021/22, we have continued to embed our integrated Early Help service. This work has been underpinned by the delivery of a multi-agency strategy overseen by the Merton Safeguarding Children Partnership. The council continues to play a lead role and our focus for the next financial year will be the engagement with delivery partners in education and the voluntary / faith sector.

Financial Summary

Financial Summary
The medium term impact of the Covid19 pandemic is still not completely certain within this service. The biggest challenge will be im[lementing the recommendations of the proposed Safety Valve Plan which will present significant delivery challenges this year.

DEPARTMENTAL BUDGET AND	RESOURCES								2022/23 Expenditure 2022/23 Income
Revenue £'000s	Final Budget 2020/21	Actual 2020/21	Budget 2021/22	Forecast Variance 2021/22 P8	Budget 2022/23	Budget 2023/24	Budget 2024/25	Budget 2024/25	
Expenditure	44,098	54,631	45,239	10,540	45,160	45,541	45,703	45,864	■Employees
Employees	14,299	13,030	14,596	(1,186)	14,837	14,891	14,896	14,900	Premises
Premises	974	891	960	(638)	917	932	947	961	
Transport Supplies & Services	6,140	4,817	6,396	(34)	6,704	6,982	7,080	7,178	■ Transport
3rd party payments	4,179 15,405	6,896 26,095	3,793 16,414	3,152 9,246	3,546 16,415	3,572 16,423	3,609 16,431	3,645 16,439	
Transfer payments	15,405	26,095	16,414	9,246	16,415	16,423	16,431	16,439	Supplies & Services Government grants
Support services	2,664	2,465	2,644	0	2,305	2,305	2,305	2,305	
Depreciation	436	436	436	0	436	436	436	436	arr payments Reimbursements
Revenue £'000s	Final Budget 2020/21	Actual 2020/21	Budget 2021/22	Forecast Variance 2021/22 P8	Budget 2022/23	Budget 2023/24	Budget 2024/25	Budget 2024/25	Transfer payments Customer & client receipts
Income	6,543	6,492	5,992	(1,421)	5,845	5,845	5,845	5,845	
Government grants	1,399	1,887	1,059	670	1,059	1,059	1,059	1,059	■ Support services
Reimbursements	2,902	3,129	2,774	(1,378)	2,774	2,774	2,774	2,774	
Customer & client receipts	2,243	1,475	2,159	(713)	2,012	2,012	2,012	2,012	Depreciation
Interest	0	0	0	0	0	0	0	0	
Reserves	0	0	0	0	0	0	0	0	
Capital Funded Council Funded Net Budget	0	0	0	0	0	0	0	0	
	37,555	48,139	39,247	11,961 Forecast	39,315	39,696	39,858	40,020	
Capital Capital E'000s	Final Budget 2020/21	Actual 2020/21	Budget 2021/22	Variance 2021/22 P8	Budget 2022/23	Budget 2023/24	Budget 2024/25	Budget 2024/25	Summary of major budget etc. changes
Primary Schools Secondary Schools		829	2,923	0	3,178	2,500	2,500	2,500	2022/23
		13		0	198	0	0	0	
Special schools		1,121	3,506	0	2,658	0	0	0	Savings
Other O		350	396	0	407	0	0	0	2200k Early Years and Children's Centres - staffing and building maintenance.
									£78K office efficiency within serive (£50k) and £28k raionalisation with Education Inclusion
									£100k School Meal PFI - ot within this service area but identified for completeness.
									Growth
									£174k EHCP Taxi Transport
									£50k SEN Additional
									An additional £1.1m has been added to the Senior management area (not Education) which relates to Safety Valve ongoing costs for staffing within the service.
	0	2,312	7,236	0	6,441	2,500	2,500	2,500	2023/24
									Growth - £180K EHCP Taxi Transport, £50k SEN additional staffing
									2024/25
1									
									2025/26

Community & Housing

Service	Plan for : Commission	ing and Ma	arket Develo	opment
Service Manager: Keith Burns		Cabinet Member:	Cllr Rebecca Lanning	
	Overview of			
 Analysing current and likely future deman Council; Supporting the delivery of a range of Courting. Procuring, in compliance with the Council Managing contracts and provider relation Maintaining oversight of the whole social Supporting individuals choosing to use a Dand the Council's Financial Standing Orders; Undertaking assessments of individuals' a relevant Council policies; Brokering individual placements or package these placements / packages of care and support 	ervice supports the delivery of Adult Social Care in d for adult social care and commissioning service ncil and Departmental strategies; 's Contract Standing Orders and other relevant po ships; care market in compliance with our Care Act man Direct Payment to purchase their care and suppor	n Merton in a range of the to meet that demand olicy and guidance, sup rket oversight responsi t and ensuring that Dir pport provided to then uired by individual care tanding Orders;	d in a way that delivers qu opliers to deliver required ibilities; rect Payments are manage n in compliance with the C e and support plans. Ensur	services; ed and monitored in compliance with legislation Care Act, related legislation and guidance and ing that contractual arrangements in respect of
	m the development and delivery of Departmenta Merton's a	_	s and plans.	
It is important that the activity in your service pl	an has a clear link to helping achieve the council's activity and projects are			ons when developing your plan and ensure that
	Support our most vulner	able residents of a	III ages	
	Maintain a clean an	d safe environmer	nt	
	Create a great place t	o grow up and live	e in	
	Build resilient	communities		
	Bridge the gap and	reduce inequalitie	S	
	Continuous	ly improve		
	What do we	need to do?		
Customer Insight	Data and intelligence	National / Region	nal policy implications	Working to be London's Best Council
All ASC Customers eligible for a service will	Our primary role, from a Commissioning and		ss London and nationally	Our approach to the commissioning of
receive person centred support. For all new	Market Development perspective, is to	are encouraged to pro	-	services and our wider market facilitation role
ASC Customers who have been discharged from hospital we aim to have them return to	facilitate, either through our commissioning activity or our market influencing activities, the	person centred suppo using direct payments		is based around an expectation of continuous improvement, both in terms of the quality,

heir own homes and be supported to remain	maintenance of sufficient capacity in the social	choose their own care and support. The	effectiveness and value for money of the
s independent as possible, this is under our	care market to ensure that as the population of	organised activities which are in place are often	services we contract for and of the processe
Home First" framework of delivering care and	the borough changes (increasing numbers of	commissioned from voluntary sector partners	and procedures we follow in our
upport and includes a period of reablement,	older residents and changes in the profile of	and are based in local community settings.	commissioning and contract management
ngoing assessment and review. All ASC	working age adults and young people requiring	Furthermore, during the pandemic and moving	practice.
ustomers in receipt of care and support are	care and support) sufficient services of good	forward, key expectations of LAs and CCGs in	
ntitled to an annual review carried out by the	quality remain available to meet needs. During	their delivery of direct payments and personal	Our operational services (Direct Payment,
ocial Work / Occupational Therapy teams, the	2022 we will be developing longer term	health budgets are to support people's	Brokerage and Financial Assessment teams
are and support plan is also reviewed with the	commissioning strategies that set out in more	continuing care and support needs and to	have a similar continuous improvement foc
ndividual, their family /carers and updated	detail the demographic changes we expect to	manage and mitigate the impacts of COVID-19	in terms of processes and customer service
ccordingly.	see and how our commissioning response will	via increasing the take up of (and allowing	
	adapt to those changes.	flexibility) the use of Direct payments.	Our Performance Team support the
rom a Commissioning and Market			Department in driving up service quality by
Development perspective our primary role in		The Commissioning Strategies to be developed	providing the necessary reporting and anal
lelivering against these requirements is in		during 2022 will also set out how we intend	of performance and quality assurance data
nsuring that a range of commissioned services		responding to the 'People at the Heart of Care'	
ppropriate to meeting assessed need are in		White Paper published in December 2021, and	The key objectives and projects set out in t
lace; that there is a broad and vibrant social		in particular Chapters 4 and 6 of that document	plan include a number specifically intended
are market locally for use by individuals using		(Providing the Right Care in the Right Place, at	support delivery of the Department's Reset
Direct Payments or managing their own care.		the Right Time; and Our Strategy for the Social	and Recovery programme.
		Care Workforce). Work on implementing	
		arrangements for managing Care Accounts, and	
		in respect of new requirements for fair funding	
		will also be key priorities for 2022/23.	

	Where are we now?	
Objectives from the last service plan refresh:	Progress made against objectives:	Close / carry forward?
(Service Plan 2020-24) We will develop the commissioning, contract management and quality assurance functions necessary to ensure Merton has sufficient supply of diverse and sustainable care provider markets to meet the care and support needs of borough residents either through direct commissioning activity or indirect market shaping activity. This project will also incorporate current commissioning and procurement activity for a range of services provided by third party suppliers.	 A new structure for the Commissioning and Market Development service has been developed and the restructure process completed. A small number of posts remain vacant following the restructure and are being recruited to. A work programme covering the period 2020 to 2024 and encompassing the recommissioning of all existing ASC contracts with providers has been developed and lead commissioners / contract managers have been identified for each element of the work programme. This approach will be widened to cover all of C&H by the end of April 2022. Relationships with the care sector in Merton have been considerably strengthened as a result of our response to the challenges of COVID19. 	Carry forward
(TOM ASC8) Work with partners and stakeholders to develop a framework for supported living for people with physical and learning disabilities and mental health issues, to promote choice and independence.	In progress and scheduled to be complete by Summer 2022 (delayed as a result of continuing focus on COVID-19 related activities).	Carry forward
(TOM ASC10) Develop an adults commissioning model.	In progress and refined into a number of specific projects detailed in the delivery plan section of this service plan.	Carry forward
(Service Plan 2021/22) Delivery Plan Objectives	There have been some delays in progressing actions under individual Service Plan objectives, primarily as a result of delays in recruitment and the continuing impact of COVID-19 related activity. Where actions remain to be completed these have been re-profiled in the Delivery Plan and new actions added as appropriate. Completed actions have been removed.	Carry forward

			How	/ will we get	there?							
Service Objective 1				-	mbition link (sele porate ambitions	•	n) - each obje	ective should contribute	to at least one of the			
Develop and deliver a new commissioni	ing and market facilitation	/ oversight m	odel for adult	Support our	most vulnerable r	residents of all age	S					
social care			2	Build resilier	Build resilient communities							
				Continuously improve								
Performance Measures				•								
Indicator	2020 / 21 Actual	RAG	2021/22 Target	2022/23 Target	2023/24 Target	2024/25 Target	2025/26 Target	Frequency	Polarity			
n/a			<u> </u>									
Projects / key activities to support the	objective (provide a brief	description of	any projects / k	ey pieces of w	ork that will enab	ole you to meet the	objective)					
Project / activity name	Description		,,,,,,,,,,,,,,,,,,,,,,,,,,,,,,,,,,,,,,,			,	Proposed sta	art date	Proposed end date			
Commissioning Strategy development	Development of a d	describes our c	overall approad	ch to commissioni	ing for excellence		Sep-21	. Apr-22				
Refreshed Market Position statements	et Position statements Development of a suite of Market Position Statements that provide clarity to the market a future commissioning plans and the rationale underpinning them.							Jan-22	! Jun-22			
Care at home 2023 (Home Care recommissioning)	Development and			ch to the futur	of home care in		Sep-21	. Aug-23				
Bed-based care strategy 2021 – 2030 (Sustainability and change)	A strategy setting				d based care mar ported housing set			Dec-21	Jun-22			
			, and residential	care and supp	for ted housing set	ttings.						
Potential barriers to achieving objective	/e											
Description of barrier							Mitigating	Actions				
Continuing impact of COVID19 on prior	ities and capacity					Rescheduling	g of project st	art dates where feasible.				
Impact on the customer/end user												
Improved quality of service for service u	users; better value for cour	ncil tax payers	and increased	clarity for serv	ice providers.							
Partners / interdependencies												
Operational teams across ASC; Housing	Needs; Future Merton											
Service Objective 2				-	mbition link (sele porate ambitions		n) - each obje	ective should contribute	to at least one of the			
Supporting delivery of the Learning Disc	abilities Recovery and Rese	t programme		Support our	most vulnerable r	residents of all age	S					
,, , , , , , , , , , , , , , , , , , , ,	,	1 5			at place to grow u							
				Bridge the gap and reduce inequalities								
Performance Measures												
Indicator	2020 / 21 Actual	RAG	2021/22 Target	2022/23 Target	2023/24 Target	2024/25 Target	2025/26 Target	Frequency	Polarity			
n/a												
- 1 -												

Project / activity name	Description						Proposed start date	Proposed end date
Expanding the availability of	Development of n	ew procureme	ent and contrac	tual arrangem	ents for accomm	odation, care and	In progres	s Jul-
accommodation based care and support	support (supported	housing) and r	residential care	. Market deve	lopment activitie	s to encourage new		
options			providers inte	o the borough				
	Ensuring that an	v necessarv ext	ternal support	or expertise re	auired for progra	amme delivery is	In progres	s Ongoing throu
Delivering the right programme support	0.000			•	t effective way.	· · · · · , ·		2022/2
		·						-
Enabling the re-modelling and re-provision	-	•	•	••	-	processes. Enabling	Jan-2	0 0
of in-house services	del	ivery of all nec	essary commis	sioning and pi	rocurement activ	vity.		2022/
Potential barriers to achieving objective								
Description of barrier							Mitigating Actions	
Lack of available market options					Market		programme referenced in service obj	
Political / community concern				Programme co	mmunication and engagement strate	gy		
Impact on the customer/end user	11 1							
Improved quality of service for customers an	id better value for co	uncil tax payer	5.					
Service users and carers; Learning Disability	service; Direct Servic	e Provision tea	ım; Future Mer		-	lect from drop dow	n) - each obiective should contribute	to at least one of th
Partners / interdependencies Service users and carers; Learning Disability Service Objective 3				Corporate A council's co	Ambition link (se rporate ambition	ns	n) - each objective should contribute	to at least one of the
Service users and carers; Learning Disability Service Objective 3 To ensure that new Direct Payment custome	ers can be signed up o	as quickly and e	efficiently as	Corporate A council's co Support our	Ambition link (se rporate ambition most vulnerable	•	· · ·	to at least one of the
Service users and carers; Learning Disability Service Objective 3	ers can be signed up o	as quickly and e	efficiently as	Corporate A council's co Support our Continuous	Ambition link (se rporate ambition most vulnerable ly improve	ns	· · ·	to at least one of the
Service users and carers; Learning Disability Service Objective 3 To ensure that new Direct Payment custome possible and that existing customers continu	ers can be signed up o	as quickly and e	efficiently as	Corporate A council's co Support our	Ambition link (se rporate ambition most vulnerable ly improve	ns	· · ·	to at least one of the
Service users and carers; Learning Disability Service Objective 3 To ensure that new Direct Payment custome possible and that existing customers continu Performance Measures	ers can be signed up o le to receive a unifori	as quickly and e nly high qualit	efficiently as y of service.	Corporate A council's co Support our Continuous Statutory re	Ambition link (se rporate ambition most vulnerable ly improve equirement	ns e residents of all age	S	
Service users and carers; Learning Disability Service Objective 3 To ensure that new Direct Payment custome possible and that existing customers continu Performance Measures	ers can be signed up o	as quickly and e	efficiently as y of service. 2021/22	Corporate A council's co Support our Continuous Statutory re 2022/23	Ambition link (se rporate ambition most vulnerable ly improve equirement 2023/24	ns	s 2025/26 Frequency	to at least one of the
Service users and carers; Learning Disability Service Objective 3 To ensure that new Direct Payment custome possible and that existing customers continu Performance Measures Indicator	ers can be signed up o le to receive a uniforn 2020 / 21 Actual	as quickly and a mly high qualit RAG	efficiently as y of service. 2021/22 Target	Corporate A council's co Support our Continuous Statutory re 2022/23 Target	Ambition link (se rporate ambition most vulnerable ly improve equirement 2023/24 Target	ns e residents of all age 2024/25 Target	s 2025/26 Frequency Target	Polarity
Service users and carers; Learning Disability Service Objective 3 To ensure that new Direct Payment custome possible and that existing customers continu Performance Measures Indicator (LI) Time from referral to account set up	ers can be signed up o le to receive a unifori	as quickly and a mly high qualit RAG Not Yet	efficiently as y of service. 2021/22	Corporate A council's co Support our Continuous Statutory re 2022/23	Ambition link (se rporate ambition most vulnerable ly improve equirement 2023/24	ns e residents of all age	s 2025/26 Frequency	Polarity
Service users and carers; Learning Disability Service Objective 3 To ensure that new Direct Payment custome possible and that existing customers continu Performance Measures Indicator (LI) Time from referral to account set up completed	ers can be signed up o le to receive a uniforn 2020 / 21 Actual	as quickly and e mly high qualit RAG Not Yet Known	efficiently as y of service. 2021/22 Target TBC	Corporate A council's co Support our Continuous Statutory re 2022/23 Target TBC	Ambition link (se rporate ambition most vulnerable ly improve equirement 2023/24 Target	ns e residents of all age 2024/25 Target	s 2025/26 Frequency Quarterl	Polarity y Lc
Service users and carers; Learning Disability Service Objective 3 To ensure that new Direct Payment custome possible and that existing customers continu Performance Measures Indicator (LI) Time from referral to account set up completed	ers can be signed up o le to receive a uniforn 2020 / 21 Actual	as quickly and e mly high qualit RAG Not Yet Known Not Yet	efficiently as y of service. 2021/22 Target	Corporate A council's co Support our Continuous Statutory re 2022/23 Target	Ambition link (se rporate ambition most vulnerable ly improve equirement 2023/24 Target	ns e residents of all age 2024/25 Target	s 2025/26 Frequency Target	Polarity y Lo
Service users and carers; Learning Disability Service Objective 3 To ensure that new Direct Payment custome possible and that existing customers continu Performance Measures Indicator (LI) Time from referral to account set up completed (LI) Compliments recorded	ers can be signed up of the to receive a uniform 2020 / 21 Actual TBC TBC	as quickly and a mly high qualit RAG Not Yet Known Not Yet Known	efficiently as y of service. 2021/22 Target TBC TBC	Corporate A council's co Support our Continuousi Statutory re 2022/23 Target TBC TBC	Ambition link (se rporate ambition most vulnerable quirement 2023/24 Target <i>TBC</i> TBC	ns e residents of all age 2024/25 Target TBC TBC	S 2025/26 Frequency Cuarterl Quarterl Annual	Polarity y Lo
Service users and carers; Learning Disability Service Objective 3 To ensure that new Direct Payment custome cossible and that existing customers continu Performance Measures Indicator (LI) Time from referral to account set up completed (LI) Compliments recorded	ers can be signed up o the to receive a uniform 2020 / 21 Actual TBC	as quickly and a mly high qualit RAG Not Yet Known Not Yet Known Not Yet	efficiently as y of service. 2021/22 Target TBC	Corporate A council's co Support our Continuous Statutory re 2022/23 Target TBC	Ambition link (se rporate ambition most vulnerable y improve quirement 2023/24 Target <i>TBC</i>	ns e residents of all age 2024/25 Target TBC	s 2025/26 Frequency Quarterl	Polarity y Lo
Service users and carers; Learning Disability Service Objective 3 To ensure that new Direct Payment custome possible and that existing customers continu Performance Measures Indicator (LI) Time from referral to account set up completed (LI) Compliments recorded	ers can be signed up of the to receive a uniform 2020 / 21 Actual TBC TBC	as quickly and a mly high qualit RAG Not Yet Known Not Yet Known	efficiently as y of service. 2021/22 Target TBC TBC	Corporate A council's co Support our Continuousi Statutory re 2022/23 Target TBC TBC	Ambition link (se rporate ambition most vulnerable quirement 2023/24 Target <i>TBC</i> TBC	ns e residents of all age 2024/25 Target TBC TBC	S 2025/26 Frequency Cuarterl Quarterl Annual	Polarity y Lo
Service users and carers; Learning Disability Service Objective 3 To ensure that new Direct Payment custome possible and that existing customers continu Performance Measures Indicator (LI) Time from referral to account set up completed (LI) Compliments recorded (LI) Number of DP Forums held per annum	ers can be signed up of the to receive a uniform 2020 / 21 Actual TBC TBC TBC	as quickly and a mly high qualit RAG Not Yet Known Not Yet Known Not Yet Known	efficiently as y of service. 2021/22 Target TBC TBC 4	Corporate A council's co Support our Continuous Statutory re 2022/23 Target TBC TBC 6	Ambition link (se rporate ambition most vulnerable quirement 2023/24 Target 7BC TBC 6	ns e residents of all age 2024/25 Target TBC TBC 6	s 2025/26 Frequency Target Quarterl Annuall Annuall	Polarity y Lc y Hi
Service users and carers; Learning Disability Service Objective 3 To ensure that new Direct Payment custome possible and that existing customers continu Performance Measures Indicator (LI) Time from referral to account set up completed (LI) Compliments recorded (LI) Number of DP Forums held per annum Projects / key activities to support the obje	ers can be signed up of the to receive a uniform 2020 / 21 Actual TBC TBC TBC	as quickly and a mly high qualit RAG Not Yet Known Not Yet Known Not Yet Known	efficiently as y of service. 2021/22 Target TBC TBC 4	Corporate A council's co Support our Continuous Statutory re 2022/23 Target TBC TBC 6	Ambition link (se rporate ambition most vulnerable quirement 2023/24 Target 7BC TBC 6	ns e residents of all age 2024/25 Target TBC TBC 6 able you to meet the	2025/26 Frequency Target Quarter Annual Annual Annual	Polarity y Lc y Hi
Service users and carers; Learning Disability Service Objective 3 To ensure that new Direct Payment custome possible and that existing customers continu Performance Measures Indicator (LI) Time from referral to account set up	ers can be signed up of the to receive a uniform 2020 / 21 Actual TBC TBC TBC TBC ctive (provide a briej Description	as quickly and a mly high qualit RAG Not Yet Known Not Yet Known G Gescription of	efficiently as y of service. 2021/22 Target TBC TBC 4 any projects /	Corporate A council's co Support our Continuousi Statutory re 2022/23 Target TBC TBC 6 key pieces of v	Ambition link (se rporate ambition most vulnerable quirement 2023/24 Target 7BC TBC 6 vork that will ence	ns e residents of all age 2024/25 Target TBC TBC 6 able you to meet the	s 2025/26 Frequency Target Quarterl Annuall Annuall	Polarity y Lc y Benchma y Proposed end date

Quality Assurance review	Review QA processe		-		-	ers and deliver		Jan-22	Jun-		
			ements where								
Restart Direct Payment Forum meetings	Restart programme of	-				ant issues, suggest		Jan-22	Ongoing throu		
		impro	ovements and t	o share inforn	nation.				2022,		
Improve knowledge and awareness of	Develop and deliver a		0			•			Ongoing throu		
Direct Payments	other relevant profession	ionals to en	isure that the b	enefits of DPs	are understood	and factored in to		Mar-21	2022		
		daily prac	tice as a positi	ve option for a	customers.				2022,		
Potential barriers to achieving objective							•				
Description of barrier							Mitigating	Actions			
Resources available to complete review / rea	lesign work					Support fr	om Continuou	ıs Improvement team			
Impact on the customer/end user											
Improved quality and responsiveness of servi	ice										
Partners / interdependencies											
Farthers / Interdependencies											
							· · · ·				
Service Objective 4					•	•	n) - each obje	ective should contribute	to at least one of th		
					ouncil's corporate ambitions						
To answer that Financial Assocsments conting		timely and	accurate	Support our	Support our most vulnerable residents of all ages						
To ensure that Financial Assessments continu				Support our	most vumerable	e residents of all age	.5				
fashion and that new and existing customers				Continuousl	y improve	residents of all age					
fashion and that new and existing customers service.					y improve						
fashion and that new and existing customers service. Performance Measures	s experience consistently	ı high qualit	y customer	Continuousl Statutory re	y improve						
fashion and that new and existing customers service. Performance Measures	s experience consistently	high qualit	y customer 2021/22	Continuousl Statutory re 2022/23	y improve quirement 2023/24	2024/25 Target	2025/26	Frequency	Polarity		
fashion and that new and existing customers service. Performance Measures Indicator	s experience consistently	r high qualit	y customer	Continuousl Statutory re	y improve quirement						
fashion and that new and existing customers service. Performance Measures Indicator (LI) Time from referral to assessment	s experience consistently	nigh qualit RAG Does Not	y customer 2021/22	Continuousl Statutory re 2022/23	y improve quirement 2023/24		2025/26	Frequency Quarterly	Polarity Low		
fashion and that new and existing customers service. Performance Measures Indicator (LI) Time from referral to assessment completed	s experience consistently a second state of the second state of th	RAG Does Not Apply	y customer 2021/22 Target	Continuousl Statutory re 2022/23 Target	y improve quirement 2023/24 Target	2024/25 Target	2025/26	Quarterly	Low		
fashion and that new and existing customers service. Performance Measures Indicator (LI) Time from referral to assessment	s experience consistently a second state of the second state of th	RAG Does Not Apply Does Not	y customer 2021/22 Target	Continuousl Statutory re 2022/23 Target	y improve quirement 2023/24 Target	2024/25 Target	2025/26				
fashion and that new and existing customers service. Performance Measures Indicator (LI) Time from referral to assessment completed (LI) Compliments recorded	s experience consistently a 2020 / 21 Actual R n/a n/a n/a	RAG Does Not Apply Does Not Apply	y customer 2021/22 Target TBC	Continuousl Statutory re 2022/23 Target TBC	y improve quirement 2023/24 Target 7BC	2024/25 Target	2025/26	Quarterly Annually	Low		
fashion and that new and existing customers service. Performance Measures Indicator (LI) Time from referral to assessment completed	2020 / 21 Actual R n/a n/a	RAG Does Not Apply Does Not Apply Does Not	y customer 2021/22 Target TBC	Continuousl Statutory re 2022/23 Target TBC	y improve quirement 2023/24 Target 7BC	2024/25 Target	2025/26	Quarterly	Low		
fashion and that new and existing customers service. Performance Measures Indicator (LI) Time from referral to assessment completed (LI) Compliments recorded	s experience consistently a 2020 / 21 Actual R n/a n/a n/a	RAG Does Not Apply Does Not Apply	y customer 2021/22 Target TBC TBC	Continuousl Statutory re 2022/23 Target TBC TBC	y improve quirement 2023/24 Target 7BC TBC	2024/25 Target TBC TBC	2025/26	Quarterly Annually	Low		
fashion and that new and existing customers service. Performance Measures Indicator (LI) Time from referral to assessment completed (LI) Compliments recorded (LI) Debt as proportion of income collected	2020 / 21 Actual R n/a n/a n/a	RAG Does Not Apply Does Not Apply Does Not Apply	y customer 2021/22 Target TBC TBC TBC	Continuousl Statutory re 2022/23 Target TBC TBC TBC	y improve quirement 2023/24 Target 7BC TBC TBC	2024/25 Target TBC TBC TBC	2025/26 Target	Quarterly Annually	Low		
fashion and that new and existing customers service. Performance Measures Indicator (LI) Time from referral to assessment completed (LI) Compliments recorded (LI) Debt as proportion of income collected Projects / key activities to support the object	2020 / 21 Actual R n/a n/a n/a	RAG Does Not Apply Does Not Apply Does Not Apply	y customer 2021/22 Target TBC TBC TBC	Continuousl Statutory re 2022/23 Target TBC TBC TBC	y improve quirement 2023/24 Target 7BC TBC TBC	2024/25 Target TBC TBC TBC	2025/26 Target	Quarterly Annually Quarterly	Low High Low		
fashion and that new and existing customers service. Performance Measures Indicator (LI) Time from referral to assessment completed (LI) Compliments recorded (LI) Debt as proportion of income collected Projects / key activities to support the object Project / activity name	s experience consistently i 2020 / 21 Actual R n/a n/a n/a ctive (provide a brief deso Description	RAG Does Not Apply Does Not Apply Does Not Apply scription of a	y customer 2021/22 Target TBC TBC TBC any projects / I	Continuousl Statutory re 2022/23 Target TBC TBC TBC TBC tBC	y improve quirement 2023/24 Target 7BC TBC TBC vork that will ena	2024/25 Target TBC TBC TBC tble you to meet the	2025/26 Target	Quarterly Annually Quarterly Quarterly art date	Low High Low Proposed end date		
fashion and that new and existing customers service. Performance Measures Indicator (LI) Time from referral to assessment completed (LI) Compliments recorded (LI) Debt as proportion of income collected Projects / key activities to support the object	2020 / 21 Actual R n/a n/a n/a ctive (provide a brief desc	RAG Does Not Apply Does Not Apply Does Not Apply scription of a th Debt Reco	y customer 2021/22 Target TBC TBC TBC any projects / /	Continuousl Statutory re 2022/23 Target TBC TBC TBC TBC TBC TBC exey pieces of w	y improve quirement 2023/24 Target 7BC TBC TBC vork that will ena	2024/25 Target TBC TBC TBC tble you to meet the	2025/26 Target	Quarterly Annually Quarterly	Low High Low Proposed end date Ongoing throw		
fashion and that new and existing customers service. Performance Measures Indicator (LI) Time from referral to assessment completed (LI) Compliments recorded (LI) Debt as proportion of income collected Projects / key activities to support the object Project / activity name Debt recovery	s experience consistently i 2020 / 21 Actual R n/a n/a n/a ctive (provide a brief desc Description Continue working with	RAG Does Not Apply Does Not Apply Does Not Apply scription of a th Debt Reco	y customer 2021/22 Target TBC TBC TBC any projects / I proportion of in	Continuousl Statutory re 2022/23 Target TBC TBC TBC TBC TBC educe the over come collected	y improve quirement 2023/24 Target 7BC TBC TBC vork that will ena erall level of debt	2024/25 Target TBC TBC TBC toutstanding as a	2025/26 Target	Quarterly Annually Quarterly Quarterly In progress	Low High Low Proposed end date Ongoing throu 2022/		
fashion and that new and existing customers service. Performance Measures Indicator (LI) Time from referral to assessment completed (LI) Compliments recorded (LI) Debt as proportion of income collected Projects / key activities to support the object Project / activity name Debt recovery Review Financial Assessment Policy and	2020 / 21 Actual R n/a n/a n/a n/a ctive (provide a brief desc Description Continue working with Review and update point	RAG Does Not Apply Does Not Apply Does Not Apply scription of o th Debt Reco policy and p	y customer 2021/22 Target TBC TBC TBC any projects / I proportion of in rocedures to e	Continuousl Statutory re 2022/23 Target TBC TBC TBC TBC TBC equice the over come collecter insure up to da	y improve quirement 2023/24 Target 7BC TBC TBC vork that will ena erall level of debt ed.	2024/25 Target TBC TBC TBC toutstanding as a TBC TBC	2025/26 Target	Quarterly Annually Quarterly Quarterly art date	Low High Low Proposed end date Ongoing throu 2022/		
fashion and that new and existing customers service. Performance Measures Indicator (LI) Time from referral to assessment completed (LI) Compliments recorded (LI) Debt as proportion of income collected Projects / key activities to support the object Project / activity name Debt recovery Review Financial Assessment Policy and Procedures	2020 / 21 Actual R n/a n/a n/a n/a n/a ctive (provide a brief desc Description Continue working with Review and update podeliverin deliverin	RAG Does Not Apply Does Not Apply Does Not Apply scription of o th Debt Recc policy and ping consister	2021/22 Target TBC TBC TBC TBC TBC	Continuousl Statutory re 2022/23 Target TBC TBC TBC TBC TBC come collecte nsure up to da y and respons	y improve quirement 2023/24 Target 7BC TBC TBC vork that will ena erall level of debt ed.	2024/25 Target TBC TBC TBC TBC toutstanding as a rpose in terms of vice	2025/26 Target e objective) Proposed sta	Quarterly Annually Quarterly Quarterly Quarterly In progress Sep-21	Low High Low Proposed end date Ongoing throu 2022/ Apr-		
fashion and that new and existing customers service. Performance Measures Indicator (LI) Time from referral to assessment completed (LI) Compliments recorded (LI) Debt as proportion of income collected Projects / key activities to support the object Project / activity name Debt recovery Review Financial Assessment Policy and Procedures Review approach to Disability Related	2020 / 21 Actual R n/a n/a n/a n/a ctive (provide a brief desc Description Continue working with Review and update point	RAG Does Not Apply Does Not Apply Does Not Apply scription of o th Debt Reco policy and p ng consister Centre for In	y customer 2021/22 Target TBC TBC TBC any projects / I proportion of in proportion of in procedures to e ntly high qualit dependent Livi	Continuousl Statutory re 2022/23 Target TBC TBC TBC TBC TBC TBC cey pieces of w reduce the ove come collecter nsure up to da y and responsi ng to review of	y improve quirement 2023/24 Target 7BC TBC TBC vork that will ena erall level of debt d. the and fit for pur ive customer serv pur approach to D	2024/25 Target TBC TBC TBC TBC toutstanding as a rpose in terms of vice	2025/26 Target e objective) Proposed sta	Quarterly Annually Quarterly Quarterly In progress	Low High Low Proposed end date Ongoing throu 2022/ Apr-		
fashion and that new and existing customers service. Performance Measures Indicator (LI) Time from referral to assessment completed (LI) Compliments recorded (LI) Debt as proportion of income collected (LI) Debt as proportion of income collected Projects / key activities to support the object Project / activity name Debt recovery Review Financial Assessment Policy and Procedures Review approach to Disability Related Expenditure	2020 / 21 Actual R n/a n/a n/a n/a n/a n/a ctive (provide a brief desc Description Continue working with Review and update podeliverin Working with Merton Cere	RAG Does Not Apply Does Not Apply Does Not Apply scription of a th Debt Reco policy and p ng consister Centre for In	y customer 2021/22 Target TBC TBC TBC any projects / I overy team to r proportion of in rocedures to e ntly high qualit dependent Livi is effectively o	Continuousl Statutory re 2022/23 Target TBC TBC TBC TBC TBC TBC TBC come collecter nsure up to da y and responsi ng to review communicated	y improve quirement 2023/24 Target 7BC TBC TBC tork that will ena erall level of debt d. te and fit for pur ive customer serv pur approach to D	2024/25 Target TBC TBC TBC TBC to utstanding as a rpose in terms of vice DRE and ensure this	2025/26 Target e objective) Proposed sta	Quarterly Annually Quarterly Quarterly art date In progress Sep-21 In progress	Low High Low Proposed end date Ongoing throu 2022/ Apr- Apr-		
fashion and that new and existing customers service. Performance Measures Indicator (LI) Time from referral to assessment completed (LI) Compliments recorded (LI) Debt as proportion of income collected (LI) Debt as proportion of income collected Projects / key activities to support the object Project / activity name Debt recovery Review Financial Assessment Policy and Procedures Review approach to Disability Related	2020 / 21 Actual R n/a n/a n/a n/a n/a n/a ctive (provide a brief desc Description Continue working with Review and update podeliverin Working with Merton Cere	RAG Does Not Apply Does Not Apply Does Not Apply scription of a th Debt Reco policy and p ng consister Centre for In	y customer 2021/22 Target TBC TBC TBC any projects / I overy team to r proportion of in rocedures to e ntly high qualit dependent Livi is effectively o	Continuousl Statutory re 2022/23 Target TBC TBC TBC TBC TBC TBC TBC come collecter nsure up to da y and responsi ng to review communicated	y improve quirement 2023/24 Target 7BC TBC TBC vork that will ena erall level of debt d. the and fit for pur ive customer serv pur approach to D	2024/25 Target TBC TBC TBC TBC to utstanding as a rpose in terms of vice DRE and ensure this	2025/26 Target e objective) Proposed sta	Quarterly Annually Quarterly Quarterly Quarterly In progress Sep-21	Low High Low Proposed end date Ongoing throu 2022, Apr		

Description of barrier							Mitigatin	ig Actions			
Team capacity						Ensure recruitme	nt to remain	ing vacant posts is comple	eted.		
Impact on the customer/end user											
Improved service quality for customers and I	better value for council	l tax payers.									
Partners / interdependencies											
Service users and carers; ASC Operational Te	ams; Debt Recovery; Sl	LLP									
Service Objective 5				-	Ambition link (se rporate ambition	•	n) - each ob	jective should contribute	to at least one of th		
Ensure that existing and new contracts are e	Support our	· most vulnerable	e residents of all age	S							
Contract Standing Orders and best practice.	Continuous	ly improve									
	Statutory re	quirement									
Performance Measures				•							
Indicator	2020 / 21 Actual	RAG	2021/22	2022/23	2023/24	2024/25 Target	2025/26	Frequency	Polarity		
			Target	Target	Target		Target				
(SPI) Proportion of placement in homes that	No in dianton for	Data Nat						Quarterly	Low		
are CQC rated as Requires Improvement	New indicator for 2022-23	Does Not Apply	N/A	10%	ТВС	ТВС					
Projects / key activities to support the object Project / activity name	ctive (provide a brief d Description	escription of	any projects /	key pieces of v	vork that will end	able you to meet the	e objective) Proposed s	tart date	Proposed end dat		
	Develop and implem	ent a consist	tent system fo	r the managen	nent of all ASC co	ntracts team files	FTOPOSEU S		Floposed end da		
Contract File management		W	hich is used b	y the whole te	am		Jan-21	'			
Implementation of new Council Contract	Review current pr	•	-		-	Handbook, and	Ongoing		Ongoing thre		
Management Handbook	i	mplement ne	ecessary chang	ges to ensure f	ull compliance.			Sugonia	202		
Minimise 'off-contract' spend.	Ensure that all con			spot purchasin ontract registe		ents, is properly		In progress	Ongoing thr 202		
Potential barriers to achieving objective				<u>.</u>							
Description of barrier					Mitigating Actions						
Team capacity					Ensure any vacancies are filled as quickly as possible.						
Spot purchasing difficult to record via contra	ct register				ļ.	Agree methodology	for recording	g spend with Commercial	Services		
Impact on the customer/end user											
Reduced risk of poor quality care being provi	ided.										
Partners / interdependencies											

ice Objective 6					Corporate Ambition link (select from drop down) - each objective should contribute to at least one of the council's corporate ambitions							
quality of Brokerage s	services pro	vided.	Support our most vulnerable residents of all ages									
			Continuously improve									
2020 / 21 Actual	RAG	2021/22 Target	2022/23 Target	2023/24 Target		-	Frequency	Polarity				
ctive (provide a brief c	lescription	of any projects ,	/ key pieces of w	vork that will end	able you to meet the	objective)						
Description						Proposed st	art date	Proposed end date				
Complete implemer	ntation of C	areCubed cost	calculator and u	se for all new pla	acements (initially		Dec-21	Apr-22				
		working	age adults)									
Review existing Ind	lividual Serv	vice Agreement	template; ident	ify improvement	ts and implement		Nov-21	Apr-22				
		new	template									
Development and	d implemer	ntation of a proc	ess for recordir	ng services provid	ded to carers on		Sep-21	Apr-22				
<u> </u>		M	losaic									
						Mitigatin	g Actions					
d better value for cou	ncil tax pay	/ers.										
	ctive (provide a brief o Description Complete implemen Review existing Inc Development and d better value for cou	ctive (provide a brief description of Description Complete implementation of C Review existing Individual Serv Development and implement	Target Target Complete implementation of CareCubed cost of working Review existing Individual Service Agreement new to Development and implementation of a procommute of the process of the proces of the process of the proces of the proces of the pro	2020 / 21 Actual RAG 2021/22 2022/23 Target Target Target Complete implementation of any projects / key pieces of we working age adults) Description Complete implementation of CareCubed cost calculator and unworking age adults) working age adults) Review existing Individual Service Agreement template; ident new template Development and implementation of a process for recording to the model of the model o	2020 / 21 Actual RAG 2021/22 Target 2022/23 Target 2023/24 Target Complete implementation of any projects / key pieces of work that will end Description Image: Complete implementation of CareCubed cost calculator and use for all new pl working age adults) Review existing Individual Service Agreement template; identify improvemen new template Image: Complete implementation of a process for recording services provi Mosaic d better value for council tax payers. Image: Complete implementation implementation	2020 / 21 Actual RAG 2021/22 Target 2022/23 Target 2023/24 Target 2024/25 Target ctive (provide a brief description of any projects / key pieces of work that will enable you to meet the Description Enable you to meet the Description Complete implementation of CareCubed cost calculator and use for all new placements (initially working age adults) Review existing Individual Service Agreement template; identify improvements and implement new template Development and implementation of a process for recording services provided to carers on Mosaic Mosaic	2020 / 21 Actual RAG 2021/22 2022/23 2023/24 2024/25 Target 2025/26 Target <	2020 / 21 Actual RAG 2021/22 Target 2022/23 Target 2023/24 Target 2024/25 Target 2025/26 Target Frequency ctive (provide a brief description of any projects / key pieces of work that will enable you to meet the objective) Proposed start date Description Proposed start date Complete implementation of CareCubed cost calculator and use for all new placements (initially working age adults) Dec-21 Review existing Individual Service Agreement template; identify improvements and implement new template Nov-21 Development and implementation of a process for recording services provided to carers on Mosaic Mitigating Actions				

People

During 2022/23 we will continue work to embed the new service structure following the delayed completion of the restructure process during 2021/22.

Specific people development activities to be undertaken include:

1. Maintaining the schedule of regular team meetings (at least monthly) and whole service meetings (via Teams) which was put in place during 2021;

2. Head of Service to attend two team meetings per year for each team within the service;

3. Fortnightly all service emails from Head of Service;

4. Completion of a learning and development plan for the restructured service based on individual learning and development audits;

5. Through development of a more project based approach to work we aim to provide opportunities for individuals to develop via membership of project teams in areas of work outside of their day to day roles.

Technology

Projects planned for 2022/23 that include specific technology related requirements include:

1. Completion of the roll out of the new Electronic Care Monitoring (ECM) solution to a wider group of home care providers (no new software or hardware required, but technical support likely to be needed);

2. Exploration of software solutions to support better contract file management;

4. Completion of the Robotic Process Automation project with Financial Assessment team;

5. Continued development of a Power BI framework for performance management and other reporting requirements.

6. Development of a solution for the management of Care Accounts (by April 2023).

Service improvement

The key service and process improvements activities planned for 2022/23 are identified as projects under the objectives in the Delivery Plan section of this service plan.

	DEPA	RTMENTAL	BUDGET	AND RESO	URCES		1	1	2022/23 Expenditure
Revenue £'000s	Final Budget 2020/21	Actual 2020/21	Budget 2021/22	Forecast Variance 2021/22 P8	Budget 2022/23	Budget 2023/24	Budget 2024/25	Budget 2025/26	Employees Premises
xpenditure	86,283	86,116	85,093	774	89,648	90,689	94,469	96,481	
mployees	17,820	17,791	18,275	(759)	19,627	19,579	19,596	19,613	
Premises	416	92	366	(97)	398	403	409	414	
ransport	1,327	1,055	1,347	90	1,404	1,424	1,444	1,464	Transport Supplies & Services
Supplies & Services	3,817	3,965	3,189	913	4,669	4,738	4,785	4,833	Transport Supprise & Services
ard party payments	45,896	46,723		956	48,525	48,061	48,740	49,417	
ransfer Payments	10,195	9,514	8,429	(330)	6,432	7,889	10,901	12,146	
Support services Depreciation	6,669	6,833	7,027		8,452	8,452	8,452		
Revenue £'000s	Final Budget 2020/21	143 Actual 2020/21	143 Budget 2021/22	Forecast Variance 2021/22 P8	143 Budget 2022/23	143 Budget 2023/24	143 Budget 2024/25	143 Budget 2025/26	■3rd party payments ■Transfer Payments
ncome	23,798	26,320	22,861	(2,497)	25,900	25,925	25,925	25,925	
Government grants	1,280	3,714	607	(2,918)	1,640	1,640	1,640	1,640	
Reimbursements	10,080	14,402	9,759	(2,670)	10,129	10,154	10,154	10,154	Support services Depreciation
Customer & client receipts	9,197	5,059	9,185	3,091	9,197	9,197	9,197	9,197	
Recharges	3,241	3,145	3,310	-	4,934	4,934	4,934	4,934	
Reserves	-		-	-	-	-	-	-	
Capital Funded	-		-	-	-	•	-	-	
Council Funded Net Budget	62,485	59,796	62,232	(1,723)	63,748	64,764	68,544	70,556	Summary of major budget etc. changes
Capital Budget £'000s	Final Budget 2020/21	Actual 2020/21 -	Budget 2021/22 -	Forecast Variance 2021/22 P8 -	Budget 2022/23 -	Budget 2023/24 -	Budget 2024/25	Budget 2025/26	Budget includes writeback of savings of £988k, precept £1m, additional grants for market sustainability £505k and social care £1.6m. Savings £1.7m. Concessionary Fares adjustment of (£2.7m)
	0	0		0		0	0		2023/24
	U	0	. 0	. 0	. 0	. 0	. 0		2023/24
									Includes growth of £1.5m for concessionary fares and savings of £800k.
									2024/25
									Includes growth of £3m for concessionary fares.
									2025/26
									Includes growth of £1.2m for concessionary fares.

Financial Summary

		Direct Provision (A	Adult Social Care)	
Service Manager:	Andy Ottaway-Searle		Cabinet Member: Cllr Rebecca Lanning	
		Overview of		
Pro	ovide a brief overview of y	our service and the outcomes it seeks to provide J	for residents/service users, including any statutory	v duties that impacts on this
people and a small nun the provision is part of skills which ensure that	nber of people with a phys a package designed to m t they can participate in co	ical disability. Apart from self funding customers eet that person's assessed needs. The aim is to en mmunity life and remain as independent as they	e majority of service provision is for people with a (mainly in Mascot Telecare) customers are referen- sure that people are supported in an individual w can be and in their own home for as long as possi eme , Mascot Telecare and an employment team.	ed by Social Workers following a review, and ay and they can learn, develop or maintain
This could include	e survey results, consul	tations, complaints/compliments and set ho	ow the way in which you are planning to del	iver your service reflects feedback from
It is important that the	e activity in your service p	an has a clear link to helping achieve the council' activity and projects are	s overall ambitions. Please consider these ambitio matched against them:	ns when developing your plan and ensure that
		Create a great place t Build resilient Bridge the gap and Continuous What do we	communities reduce inequalities sly improve need to do?	
In developing your plar	future demands on you		ne council operates. Please refer to Merton Data a rs. This should be combine d with local intelligence The Mert	e held by your service.
Custor	ner Insight	Data and intelligence	National / Regional policy implications	Working to be London's Best Council
annual review organ teams. Following this c	ASC Customers have an hised by the social work a care and support plan is s updated regularly.	In LD day services we have already seen a change in demand, with most young people leaving transition and taking up community activities supported by Direct Payments. The remaining cohort are young people with additional needs such as challenging behaviour or complex care needs. This is a continuing trend. Based on recent experience older people are less likely to choose to attend a day centre.	The trend for local authorities across London and further afield is to move towards individual support for ASC customers, using Direct Payments to enable people to choose their own care and support. The organised activities which are in place are often commissioned from voluntary sector partners and are based in local community settings.	Direct Provision aims to provide good quality services to local people which are relevant and best suited to their needs, and to provide these services in a way which is cost effective and good value. All services interact in a positive way with their local communities

	Where are we now?	
Objectives from the last service plan refresh:	Progress made against objectives:	Close / carry forward?
Learning Disability Day Services - move from High Path to Leyton Road.	The service successfully moved to a newly renovated Leyton Road and formally reopened in January 2019.	Close
Refine the supported living offer, ensuring more community presence.	All tenants in supported living have an individual support programme, reviewed annually which includes their chosen activities and what is required to facilitate this.	Close
Develop Mascot Telecare, using more assistive technology.	The service continues to keep abreast with developments in technology and prescribe equipment appropriately. Most customers are content with standard offering but more could be done to work with teams to encourage innovation.	Carry forward
Employment - work with wider range of customers.	The team works with referrals from the LD Team and also Job Centre Plus; these referrals are required to have an assessment by the LD Team. The range of customers is limited by the eligibility criteria but does cover a wide area of need.	Carry forward
Upgrade the Mascot Telecare Hub.	Installation of updated hub completed in August 2019.	Close

			How v	vill we get the	re?							
Try to limit this to no more than around 5-7					-			nges can be noted	along with the reasons			
Service Objective 1	and implications of t	he change. Wh	ien you review t						ihuta ta at laast oo af			
Service Objective 1				council's corpo	-	•	wn) - each obje	ctive should contr	ibute to at least one of			
Review and remodel LD day services to fit w	ith the offer being deve	loped across A	ASC. Ensure	Support our most vulnerable residents of all ages								
that services meet the needs of younger peo		•		Bridge the gap and reduce inequalities								
moving towards employment and training. S	Staff will also need to s	upport custom	ers and carers	Continuously in	nprove							
who have accessed day centres for a long pe	eriod. There is a need to	o achieve savin	gs by 2022/23									
in this area as part of the MTFS.												
Performance Measures				Į								
Indicator	2020 / 21 Actual	RAG	2021/22 Target	2022/23 Target	2023/24 Target	2024/25 Target	2025/26 Target	Frequency	Polarity			
(LI) Review usage of centres	ТВС	Does Not Apply	ТВС	ТВС	ТВС	ТВС		Annually	High			
(LI) Work with Social work teams to assess each customer	ТВС	Does Not Apply	ТВС	ТВС	ТВС	ТВС		Annually	High			
(LI) Participate in LD Engagement	TBC	Does Not Apply	TBC	ТВС	TBC	TBC		Quarterly	High			
(LI) Work with Adult Learning and LD Team to revise employment pathway	ТВС	Does Not Apply	TBC	ТВС	ТВС	ТВС		Quarterly	High			
(LI) Identify community settings suitable for use by individuals and small groups	ТВС	Does Not Apply	TBC	ТВС	ТВС	ТВС		Annually	Within a range			
(SPI) No of Carers receiving services and /or information and advice	1893	Green	1,200	1250	1300	1500		Monthly	High			
(SPI) % people receiving "long term" community services	75%	Green	72%	72%	72%	72%		Monthly	High			
(S P I) No. of DTOCs - Adult Social Care delays only	suspended due to COVID19	Does Not Apply	suspended due to COVID19	TBC by NHSE	TBC by NHSE	TBC by NHSE		Monthly	Low			
(SPI) % of older people (65 and over) still at home 91 days after discharge from hospital into reablement/rehabilitation services	81.8%	Green	78.80%	ТВС	ТВС	ТВС		Annually	High			
(SPI) % of MASCOT calls answered in 60 seconds	96.92%	Red	97.50%	97.50%	97.50%	97.50%		Monthly	High			
(SPI) Safeguarding Concerns to Enquiry Conversion Rate <u>set against</u> the London benchmark <i>(new approach</i> <i>for 2022-23)</i>	46%	Green	31%	46	TBC	TBC		Monthly	Benchmark			

(LI) Proportion of adults with a learning disability known to us in paid employment	TBC	Does Not Apply	TBC	TBC	ТВС	TBC		Monthly	High	
Projects / key activities to support the obj	ective (provide a brief d	escription of a	ny projects / ke	y pieces of wor	k that will enable	you to meet the	objective)	*	•	
Project / activity name	Description						Proposed star	t date	Proposed end date	
LD Engagement programme	Work with LD professi what this population v			er agencies e.g.	Merton Mencap	to ascertain		Oct-19	Ongoin	
Day service review	Reassess the needs of service delivery	current custor	mers, review cu	rrent offer and	the effects of CC	WID-19 on		Apr-2		
Employment review	Work with LD Team ar employment	nd Adult Learn	ing to create a r	nore streamline	ed pathway towa	rds training and		Initial project ending		
Potential barriers to achieving objective										
Description of barrier			Mitigating A	Actions						
Customers and families have been used to a change will cause anxiety and uncertainty.	ives. Increasingly ities.	younger people	necessary and this will e are showing a prefere	ence to access more						
COVID-19 has slowed the pace of engagem facilitate. However the 'Big Conversation' p The results of this work are currently being	roject started in May 20		-	e summer. res	A mixture of face to face meetings, workshops, video calls and a full survey, which attracted 380 responses took pleace between May and July. Survey results were published in September and work is now takina place with evaluatina these results and beainnina to plan for any chanae to					
Impact on the customer/end user										
Customers should end up with a personalise	ed service with clear out	comes and op	portunities to e.	xplore their con	nmunity. People	who need higher	levels of care a	nd support will continu	ie to receive this in th	
Partners / interdependencies										
Direct Provision staff will work closely with _l			-	-	-				will work with	
customers and families to ensure a smooth	transition to any new se	ervice which m	ight be agreed.	We will also w	ork with E&R col	leagues to agree	a new transpor	rt offer (see below).		
Service Objective 2				Corporate Am	bition link (sele	ct from drop dov	vn) - each obied	ctive should contribute	e to at least one of th	
Review Transport arrangements for Direct F	Provision customers, ens	uring that eac	ch person has			esidents of all ag	· · · ·			
an individual travel plan most suitable for t					and reduce ine					
required, contributing to Merton's cleaner of	-				an and safe envi					
Performance Measures										
Indicator	2020 / 21 Actual	RAG	2021/22 Target	2022/23 Target	2023/24 Target	2024/25 Target	2025/26 Target	Frequency	Polarity	
(LI) Number of people using Merton Transport to attend day services	40 (COVID affected)	Not Yet Known	90	90	ТВС	TBC	ТВС	Monthly	High	

(LI) Number of people taking part in trave training	2	Not Yet Known	3	12	ТВС	ТВС	ТВС	Quarterly	High		
(LI) Number of fleet vehicles in use	9	Not Yet Known	9	7	ТВС	ТВС	ТВС	Annually	High		
Projects / key activities to support the ol	jective (provide a brief a		ny projects / ke	y pieces of worl	that will enable	you to meet the	objective)		ı		
Project / activity name	Description						Proposed start	date	Proposed end date		
Edge Transport Review	Corporate review und ideas to enable ASC to different departments	o take a differe	nt approach, it p	produced some	-				E&R led project		
Focused look at ASC transport/assisted travel needs	Forecast future capac transition, look at cur	•	·	independent tr	avel for young pe	eople in		Oct-21	Jun-22		
Potential barriers to achieving objective							•		L		
Description of barrier							Mitigating A	ctions			
COVID-19 has disrupted normal service de to normal operation.				l not back W fo	for those with highest needs. We will also seek where appropriate for people to attend venues near to their homes to reduce the length of journey times.						
	resources between depo	artments to ach	nieve greater fle.	xibility	All depa	rtments need to	review their acti	vities and cost base go	ing forward		
N											
Impact on the customer/end user											
We would aim to have each person feelin	g confident that they hav	ve the correct ti	ravel support ap	propriate to th	eir needs and su	itable for their pr	ogramme of act	tivities.			
Partners / interdependencies We will work with E&R who currently pro	vide vehicles and drivers.	DP staff will w	ork with the LD	Team, Commis	sioning and pote	ntially other part	tners in areas su	ch as Travel training.			
Service Objective 3				Corporate Am	bition link (sele	ct from drop dov	vn) - each objec	tive should contribute	to at least one of the		
LD Accommodation - as part of LD offer re	view all residential and	supported living	g units in Direct			esidents of all ag	es				
Provision ensuring that they are fit for pu	•	•		Bridge the gap	and reduce ine	qualities					
Team to ensure that progression towards											
cases. Support residents, tenants and fam											
might follow. Each site will need to ensure											
possible improved to meet the standards		•									
Good. Supported Living sites will need to											
tenants who can move to more independ needs to be of a move through model.	ent properties can ao so.	The Gables off	er in particular								
Performance Measures Indicator	2020 / 21 Actual	RAG	2021/22 Target	2022/23 Target	2023/24 Target	2024/25 Target	2025/26 Target	Froquency	Polarity		
mulalu	2020 / 21 Actual	NAG	-ser, ee ranget	is inget	Loco, La ranget	-JE-7 ES Target	-ses, to raiget	Frequency	rolanty		

(LI) Work with LD Team to reassess each	8	Not Yet	20	25	TBC	ТВС		Annually	High		
customer in Residential/Supported Living		Known							11.1.1.		
(LI) Number of people moved from home/residential to Supported Living	2	Not Yet Known	4	6	TBC	ТВС		Quarterly	High		
(LI) Number of people moved from	1	Not Yet	2	2	ТВС	ТВС		Annually	Within a range		
Supported Living to own full tenancy		Known	2	2	TBC	ТВС					
Projects / key activities to support the object	e ctive (provide a brief	description of a	ny projects / ke	y pieces of work	that will enable	e you to meet th	e objective)				
Project / activity name	Description						Proposed star	t date	Proposed end da		
Learning Disability Offer	This workstream is lo disability and their fa	-	ole range of se	rvices/activities	linked to people	e with a learning		Oct-19	Ongoing		
Housing Strategy A major piece of work looking at housing and accommodation requirements across Merton Oct-19 Ongoing											
Potential barriers to achieving objective											
Description of barrier Mitigating Actions											
There is a shortage of suitable property in N	Aerton for developing :	sites, and a sho	rtage of existing	7	The Housing	g Strategy is seel	king to address t	he issue of identifying s	suitable sites for		
Impact on the customer/end user											
Residents and tenants would get the opport	tunity to live as indepe	ndently as poss	ible in good qu	ality accommode	ation.						
Partners / interdependencies											
Merton's Housing services, Commissioning of	and Housing Associatic	ons are key part	ners.								
								ctive should contribute	e to at least one o		
	e that the service mod	lel is able to inc	rease the			ct from drop do residents of all a		ctive should contribute	e to at least one o		
Service Objective 4 Review and develop Mascot Telecare; ensul number of self funding customers and to su					ost vulnerable r			ctive should contribute	e to at least one o		
Review and develop Mascot Telecare; ensu				Support our m	ost vulnerable r			ctive should contribute	e to at least one of		
Review and develop Mascot Telecare; ensuin number of self funding customers and to su				Support our m Build resilient	ost vulnerable r communities			ctive should contribute	e to at least one of		
Review and develop Mascot Telecare; ensurn number of self funding customers and to su range of assistive technologies. Performance Measures Indicator				Support our m	ost vulnerable r			ctive should contribute	e to at least one o		
Review and develop Mascot Telecare; ensurn number of self funding customers and to su range of assistive technologies. Performance Measures Indicator	pport colleagues acros	s ASC in utilisin	g the widest	Support our m Build resilient	ost vulnerable r communities	esidents of all a	ges				
Review and develop Mascot Telecare; ensur number of self funding customers and to su range of assistive technologies. Performance Measures Indicator (LI) Number of self funding Mascot customers	pport colleagues acros 2020 / 21 Actual 1433	s ASC in utilisin RAG Not Yet	g the widest 2021/22 Target 1550	Support our m Build resilient 2022/23 Target 1600	2023/24 Target	2024/25 Target	ges	Frequency	Polarity		
Review and develop Mascot Telecare; ensur number of self funding customers and to su range of assistive technologies. Performance Measures Indicator (LI) Number of self funding Mascot customers	pport colleagues acros	s ASC in utilisin RAG Not Yet Known	g the widest 2021/22 Target	Support our m Build resilient	ost vulnerable r communities 2023/24 Target	2024/25 Target	ges	Frequency Monthly	Polarity High		
Review and develop Mascot Telecare; ensur number of self funding customers and to su range of assistive technologies. Performance Measures Indicator (LI) Number of self funding Mascot customers (LI) Ensure Telecare is considered at every customer review and assessment	pport colleagues acros 2020 / 21 Actual 1433 TBC	s ASC in utilisin RAG Not Yet Known Not Yet Known	g the widest 2021/22 Target 1550 200	Support our m Build resilient 2022/23 Target 1600 200	ost vulnerable r communities 2023/24 Target 1650 200	2024/25 Target 1700 200	2025/26 Target	Frequency Monthly	Polarity High		
Review and develop Mascot Telecare; ensur number of self funding customers and to su range of assistive technologies. Performance Measures Indicator (LI) Number of self funding Mascot customers (LI) Ensure Telecare is considered at every	pport colleagues acros 2020 / 21 Actual 1433 TBC	s ASC in utilisin RAG Not Yet Known Not Yet Known	g the widest 2021/22 Target 1550 200	Support our m Build resilient 2022/23 Target 1600 200	ost vulnerable r communities 2023/24 Target 1650 200	2024/25 Target 1700 200	2025/26 Target	Frequency Monthly Quarterly	Polarity High		

Marketing exercise linked to Winter Warm programme	Leaflets and letters	ncluded in Wir	iter warm packa warm ma	-	aff involved in dis	stributing Winter	-	Nov-2	1 Feb-2
Review of Mascot operation	Continue a wider m	arketing campa	aign – Work with	community pa	r marketing and p artners, teams ac continuously prop	ross Adult Social		Jan-2	2 Jun-2
Continue a wider marketing campaign following the Winter exercise. Enable Mascot staff to actively attend events, forums once society resumes more social activities post COVID. Look at more								Sep-2	2 Ongoin
Potential barriers to achieving objective									
Description of barrier							Mitigating A	Actions	
Mascot's service includes a full response to capacity for development work or wider end Previously staff attended community events activities have stopped. Impact on the customer/end user A wider take up of Telecare and other assist Partners / interdependencies Close working with teams across ASC includ	aggement. s to promote the Masc	ot service. Duri nable more pe	ng the pandemi ople to live at he	c these	Find othe	er forums for acc	essing communi	ty groups including vi	. ,,
							\ ·		
Service Objective 5 Review the day service offer for older people	e with dementia - the	number of neo	nle utilisina dav		nost vulnerable r			ctive should contribu	te to at least one of th
centres has steadily dropped in the past thr people with dementia and their families an continue their current role in carrying out h families.	ee years. Merton is re d this work will be pai	viewing care an t of that work.	nd support to Staff will		p and reduce ine		<u></u>		
Performance Measures									
Indicator	2020 / 21 Actual	RAG	2021/22 Target	2022/23 Target	2023/24 Target	2024/25 Target	2025/26 Target	Frequency	Polarity
(LI) Number of people supported with alternative packages	ТВС	Not Yet Known	ТВС	ТВС	ТВС	ТВС		Quarterly	High
(LI) Link with other groups working towards	ТВС	Not Yet	TBC	ТВС	TBC	TBC		Quarterly	High

1 Ongoing 1 Ongoing				
1 Ongoing				
Staff from centres have worked differently during COVID and have provided home visits and some social outings to some day service customers. This model can continue along with developing other interventions.				
home for longer an				

People

Most Direct Provision staff have gained experience in working across the services and have proved to be able to work flexibly with a range of customers of varying needs. During the COVID-19 pandemic day service staff have worked to support colleagues in residential, supported living and Mascot. Staff have also adapted to deliver sessions via Skype and Zoom, carrying out home visits and accessing community spaces where possible. This flexibility will be required as services evolve. It is likely that the staff team will decrease in size over time. There will almost certainly be a changed work experience for many staff, working for example in the evenings and at weekends when customers want to socialise. Staff might also work from more than one base and spend more time on their own or with a smaller group of colleagues. Residential staff are faced with similar changes and if the number of homes reduces then the staff team will inevitably decrease.

Technology

Direct Provision staff mainly work directly with customers, apart from a small group of admin staff who have successfully worked from home during the COVID-19 pandemic. Care staff have learnt to carry out remote sessions with customers at home by using Skype/Zoom and similar. Most staff who need them have smart phones and we will where necessary equip staff with tablets to give further flexibility to work across various sites and from home. Mascot staff will need to continue to explore all assistive technologies to support a wider range of customers.

Service Improvement offer

As noted we are reviewing all of our services to ensure they are relevant for the customers we support and for potential customers. In terms of service improvement Mascot Telecare was due to be the subject of a LGA Challenge which was deferred due to COVID-19. The issue with Mascot is more about the delivery model than the actual service; could it be outsourced, run as a Community Interest Company/Social Enterprise or similar? There are savings attached to both day services and residential which will result in a changed service offer. The aim is to ensure that less resources are spent on areas such as buildings and transport to ensure that more is left to focus on service delivery to customers.

Addit Social care future budget in	includes agreed sa	Viligs 101 2022/1	2023 & 2023/ 24	. The service wi	il continue to have	te many chanen	iges, such as uch	inana pressures	to services, the presentation of themes with more complex needs requiring services. Each provider markets remain volatile to change and increases in provider costs such as pay and pensions.
		DEPART	MENTAL BUDG	ET AND RESO	URCES				2022/23 Expenditure 2022/23 Income
Revenue £'000s	Final Budget 2020/21	Actual 2020/21	Budget 2021/22	Forecast Variance 2021/22 P8	Budget 2022/23	Budget 2023/24	Budget 2024/25	Budget 2025/26	Employees
Expenditure	86,283	86,116	85,093	774	89,648	90,689	94,469	96,481	Premises
Employees	17,820	17,791	18,275	(759)	19,627	19,579	19,596	19,613	
Premises	416	92	366	(97)	398	403	409		Government grants
Transport	1,327	1,055	1,347	90		1,424	1,444		■ Transport
Supplies & Services	3,817	3,965	3,189	913		4,738	4,785		
3rd party payments	45,896	46,723	46,317	956		48,061	48,740		Supplies & Services Reimbursements
Transfer Payments	10,195	9,514	8,429	(330)	6,432	7,889	10,901		
Support services	6,669	6,833	7,027	-	8,452	8,452	8,452		
Depreciation	143	143	143		143	143	143	143	■3rd party payments ■Customer & client receipts
Revenue £'000s	Final Budget 2020/21	Actual 2020/21	Budget 2021/22	Forecast Variance 2021/22 P8	Budget 2022/23	Budget 2023/24	Budget 2024/25	Budget 2025/26	Transfer Payments Recharges
Income Government grants	23,798	26,320	22,861	(2,497)	25,900	25,925	25,925		
Reimbursements	1,280	3,714	607 9,759	(2,918)	1,640	1,640	1,640		Support services
Customer & client receipts	10,080 9,197	14,402 5,059	9,759 9,185	(2,670) 3,091	10,129 9,197	10,154 9,197	10,154 9,197	10,154 9,191	
Recharges	9,197 3,241	5,059	9,185	3,091	9,197 4,934	9,197 4,934	9,197 4,934		Depreciation
Reserves	3,241	3,145	3,310	-	4,934	4,934	4,934	4,934	
Capital Funded			-	-	-	-			
					_	_			
Council Funded Net Budget	62,485	59,796	62,232	(1,723)	63,748	64,764	68,544	70,556	Summary of major budget etc. changes
		1		1					2022/23
Capital Burget £'000s	Final Budget 2020/21	Actual 2020/21	Budget 2021/22	Forecast Variance 2021/22 P8	Budget 2022/23	Budget 2023/24	Budget 2024/25	Budget 2025/26	
Telehealth		-	-	-	30	-	-	0	
<u>N</u>									
μ									Budget includes writeback of savings of £988k, precept £1m, additional grants for market sustainability £505k and social care £1.6m. Savings od £1.7m. Concessionary Fares adjustment of (£2.7m)
					1				
					1				
	0	0	0	0	30	0	0	0	2023/24
									Includes growth of £1.5m for concessionary fares and savings of £800k.
									2024/25
									Includes growth of £3m for concessionary fares.
									2025/26
									Includes growth of £1.2m for concessionary fares.

Adult Social Care future budget includes agreed savings for 2022/2023 & 2023/24. The service will continue to have many challenges, such as demand pressures for services, the presentation of clients with more complex needs requiring services. Local provider markets remain volatile to change and increases in provider costs such as pay and pensions.

Financial Summary

	Service Plan for : Learning Disabilities Services											
Service Manager:	Gillian Moore		Cabinet Member: Rebecca Lanning									
		Overview of the	e service									
		service and the outcomes it seeks to provide for re										
learning disability (wh Disability when there range of health staff o people who live in the following core functio	The Merton Community Learning Disabilities Team (CLDT) form one service area within Community and Housing directorate. The team sits in Adult Social Care and works with adults with a diagnosed learning disability (who may also have a diagnosis of Autism Spectrum Disorder). In exceptional circumstances the team works with adults who have Autism Spectrum Disorder without a Learning Disability when there are clearly identified Care Act eligible needs and the person is at current risk if they do not receive a service. The team is an integrated health and social care team consisting of a range of health staff and social workers. The team's primary purpose is to provide specialist health and social care services to people with learning disabilities and their carers/families. These are people who live in the community and whose lives and needs are so complex that universal services alone are unable to meet their needs. The CLDT is a fully inter-disciplinary team delivering on the following core functions as outlined below. The CLDT is constituted as three fully inter-disciplinary functional teams which include specialist health and social care professionals who have developed expertise in Mental Health and Challenging Behaviour, Complex Physical Health or Preparing for Adult (Transition) services. The team operate a Single Point of Access receiving referrals directly from a range of sources.											
The team aim to build a culture based on strong community support service planned around people's environments and are focussed on person centred and strength based when looking at individual needs. The service embraces principles of values, rights, inclusion independence and choice and will work with all individuals who have learning disabilities and or autism equally despite any difficulties experienced in meeting their needs.												
5	e activity in your service plan has c	a clear link to helping achieve the council's overall and projects are matche		n developing your plan and ensure that activity								
		Support our most vulnerable	e residents of all ages									
		Maintain a clean and sa	afe environment									
		Create a great place to g	row up and live in									
		Build resilient co	mmunities									
		Bridge the gap and red	luce inequalities									
		Continuously i	•									
		What do we nee	•									
In developing your		the wider context in which the service and the co rvice and the views and needs of its customers. Th										
	Merton Da	<u>ata</u>	The Mert	on Story								
Cu	stomer Insight	Data and intelligence	National / Regional policy implications	Working to be London's Best Council								
engagement work people with Learning	Customer InsightData and intelligenceNational / Regional policy implicationsWorking to be London's Best CouncilThis plan takes into consideration a series of engagement work that has been undertaken with people with Learning Disabilities (LD), their carers and families Outcomes from previous engagement workData from 2017/18, records that the LD population in LBM stood at 708 (0.3%) this is data based on the numbers of people who were registered as having a LD by their GP. This was lower than England (0.5%), and LondonNational recovery plans related to the Covid- 19 pandemic are unknown at this time. Government led inquiries and reflections on the response to Covid may result inOur vision is to ensure that people with learning disabilities in Merton live ordinary lives. For those with LD this should translate to increased accessibility, reduced stiama											

	carried out indicated that residents with LD want the LD team to work in a coordinated way. They would like the team to move away from traditional ways of working to a more co-ordinated approach that is focussed on the impact of life long conditions that many people are living with and that require ongoing care to cope with. Co-ordination with the concept of "I statements" should drive the manner in which professionals relate to people with Learning Disabilities. Many people with LD live with complex life long conditions and they are often very dependent on others to meet their day to day needs. They remain one of the most marginalised groups in society and therefore it is always good practice when planning,	(0.4%) . The Merton story indicates that not all people with LD are registered by their GPs, the estimate suggest that there is approximately 3,900 people with LD in Merton, meaning only 18% are registered. The most recent population census (PANSI) estimates that there were 763 people with moderate and severe LD aged 18 to 64 listed as living in Merton in 2020. However, there are only 546 of them known to the Integrated Health and Social Care Community Team.	associated legislative and policy changes, any such change will need to be considered in our own plans and service configuration and will need to factor in the specific needs of residents with LD. The Disability Discrimination Act promotes the rights of people with learning disabilities amongst other groups. The main aim is to ensure that people with LD are afforded the same rights as everyone else. Service configuration should factor in accessibility and reasonable adjustments in all aspects of life; including healthcare, job opportunities, the right to independent living and the right to access a range of community services.	and cultural and social change to make appropriate adjustments to enable people with LD to live a full and meaningful life. This must include asking people with a learning disability to produce future service adjustments to make things better. Every effort must be made to ensure that they have a real say about what they want to see happening and changing. The Council must ensure that all people with LD, autism, or both and their families and carers are empowered to be partners in the care they receive. The health component of the team are registered by CQC and therefore subject to review in accordance CQC KLOE. The team
	developing and making changes to council services that affects them that an EIA is undertaken specifically		Transforming care and recent report from LeDer reviews have highlighted significant	need to operate in a manner that will demonstrate compliance with the terms of
DAUG	for this population to understand the impact such activities are likely to have on them.		health and social inequalities for people with learning disabilities.	their registration, to offer a more all round service.

		Where are we now?	
Objectives from th	e last service plan refresh:	Progress made against objectives:	Close / carry forward?
Prevention and Early I	ntervention	The professional staff (Nurses, Psychologist, Occupational Therapist, Physiotherapist, Speech and Language Therapists, Social Workers and Assessment Officers) make up the CLDT service. Professionals are allocated to work with a range of service providers where the CLDT staff deliver link worker support to them. The purpose of the link worker offer is to promote positive access to universal services and to enable them to have effective responses when working with people with learning disabilities and Autism. This also stimulates the development of capabilities and confidence of people working in learning disabilities and mainstream services. The team undertake targeted work with individuals, carers and services enabling them to provide effective person- cantered support in a timely manner, to delay the need for longer term multiple service responses. Link workers offer families/carers and other professional agencies/ teams support to promote independence, health and wellbeing. The staff deliver health and social care that is based on specialist knowledge and skills to meet the unique needs of people with LD and or Autism who use services or to people who support them.	Carry forward
	c assessment. A strengths- e and support planning	Responding positively and effectively to crisis presentations and urgent demands. Application of positive risk taking principles, seeing people's strengths as opposed to their deficits. The team will work to deliver person centred practice around the person and in the environment they are in. Focusing on joint working to ensure the best professional is working with the individual. Integrated assessments and care pathways requiring ongoing care co-ordination approach to avert different professionals from the same team going in on separate occasions. Staff must be trained and supported to deliver community based intensive support to people with LD.	Carry forward

Positive behavioural support	Specialist direct clinical therapeutic interventions and support for people with complex behavioural and health support needs. Working to support individuals with learning disabilities and their families to manage behaviours that are challenging. Professionals provide specialist assessments/ diagnosis and different interventions and strategies to support individuals with their challenging behaviour, and or mental health, needs to manage independent community living. Work across the system to reduce the number of people living/ detained in mental health institutions. Establish a PBS framework based on intensive support. The intensive support must include intervention to those who are at risks of being involved in the criminal justice system.	Carry forward
Workforce development	Reviewing working practices to develop strength based practice across health and social care. The recently published capabilities framework is being reviewed and mapped against the workforce development plan.	Carry forward
Monitoring quality	The activities of the team are under monthly scrutiny by the quality assurance processes in Adult Social Care (ASC). The activities of the LD team are therefore subject to regular monitoring of quality. There will be a need to compile performance indicators of a good service, identifying areas for improvement, and a set of defined KPIs for health interventions and smart outcomes to measure / assess outcomes of the workforce interventions and to gauge the service user experience .	Carry forward
Transitions Model	Work with key stakeholders involved in transitioning young people between services and enable early planning for young people with EHC and complex needs to move between children and adult services. The Team will maintain a transitions register and design the operating model and work across the systems (CSF,CCG,CAMH, Education and AMH) to agree the pathways. Improve understanding and awareness of the needs of young people with disabilities and care leavers.	Carry forward

				we get there?					
Try to limit this to no more than around 5-7 key obje								can be noted along with t	the reasons for and
Service Objective 1	plications of the chang	je. when you	review this, loc	Corporate Am		ct from drop dov		jective should contribute	e to at least one of t
Clearly define the offer for people with learning disabiliti Integrated team work and ending with the offer of servio	· · · · -			Support our m	ost vulnerable r	esidents of all ag	es		
This will also include a drive for access to universal servic within partner services. A review of the existing offer of s	es and a change in cul	ture across t	he council and	Statutory requ					
and housing.				Continuously i	mprove				
Performance Measures						T			
Indicator	2020 / 21 Actual	RAG	2021/22 Target	2022/23 Target	2023/24 Target	2024/25 Target	2025/26 Target	Frequency	Polarity
(SPI) No of Carers receiving services and/or information and advice	1893	Green	1,200	1250	1300	1500		Monthly	High
(SPI) % people receiving "long term" community services	75%	Green	72%	72%	72%	72%		Monthly	High
(SPI) No. of DTOCs - Adult Social Care delays only	Suspended due to Covid	Does Not Apply	S uspended due to C ovid	TBC by PHSE	TBC by PHSE	TBC by PHSE		Monthly	Low
(SPI) % of older people (65 and over) still at home 91 days after discharge from hospital into reablement/rehabilitation services	81.8%	Green	78.80%	78.8% but TBC by BCF	78.8% but TBC by BCF	78.8% but TBC by BCF		Annually	High
(SPI) % of MASCOT calls answered in 60 seconds	96.92%	Red	97.50%	97.50%	97.50%	97.50%		Monthly	High
(S P I) S afeguarding C oncerns to E nquiry C onversion R ate <u>set against the London</u> <u>benchmark <i>(new approach to target for 2022-23)</i></u>	46%	Green	31%	46	ТВС	твс		Quarterly	Benchmark
(LI) Proportion of adults with a learning disability known to us in paid employment	N/A	Does Not Apply	Suspended due to Covid	ТВС	ТВС	ТВС		Monthly	High
Projects / key activities to support the objective (provid	le a brief description o	f any project	s / key pieces of	work that will e	enable you to m	eet the objective)	•		-
	Description						Proposed st	tart date	Proposed end date
	A clear care co-ordina principle being to ado care for people with le and challenging behav research on the use or challenge services an positive access to resp	pt a single in earning disat viour, anyone f Positive Bel d integrating	tegrated health vilities, people w e requiring inter navioural Suppo this approach i	and social care vith Profound ar vention and Ion rt (PBS) models nto the way the	process to delive ad multiple composition g-term support. to respond to be team operate.	er continuity of plex health needs Making use of ehaviours that Supporting		Jan-21	May

Design the operating model for Transitions		•		del for Transition. The team in its current format holds Oct-20					Mar-22
	the register of all you young people requiri model) to be establis	ng transition	•		-				
Transitions Protocol	Work with Partners in management Pathw pathways as defined	ays for prepa	aration for adult	hood, with p	articular attention	paid to the PFA		Oct-20	Mar-22
Potential barriers to achieving objective									
Description of barrier							Mitigating A	Actions	
Staffing levels remaining consistent to be able to realise	e these objectives.				Agree the esta	blishment for the s	service and ensu	5 1	rmanency of the health I social care staff team
Establishment of a workforce that is adequately required skills and techniques when responding to		ining to ens	ure they have t	the	source and work with the CCG to identify resources locally or across SWL to respond using PBS methods/approaches. Mandatory inductions and foundation training.				
Impact on the customer/end user				<u> </u>					
information systems. Having a clear PBS model will ens challenging behaviour needs and mental health needs									
Partners / interdependencies The health functions of the team need to be subject to	CCG health delivery plo	ıns. Influenci	ng commissioni	ing intentions	s of health(CCG) es	specially in develop	oing the PBS Fra	mework locally.	
Service Objective 2				Corporate Ambition link (select from drop down) - each objective should contribute to at least one of the council's corporate ambitions					
Supported employment using strength based assessme	nt approaches to identi	fy the people	with LD who	Create a gre	eat place to grow	up and live in			
are able and could benefit from being in employment. and be supported to do so, commissioned service to ass				Build resilie	ent communities				
with LD have.				Bridge the g	gap and reduce ine	equalities			
Indicator	2020 / 21 Actual	RAG	2021/22 Target	2022/23 Target	2023/24 Target	2024/25 Target	2025/26 Target	Frequency	Polarity
(LI) Proportion of people with Learning disabilities and Autism in paid or voluntary employment	ТВС	Not Yet Known	ТВС	ТВС	ТВС	TBC		Annually	Within a range
Projects / key activities to support the objective (prov	ide a brief description o	of any project	ts / key pieces of	f work that w	vill enable you to n	neet the objective)			
Project / activity name	Description						Proposed star	rt date	Proposed end date

options	To work with key stake employment pathway assessments.		Apr-21	l Apr-2						
Where people live	Where people live, sta greater control over th placed out of area by o to ensure it meets the available in settings ch they are able to influe options locally. Take a housing much like the	heir lives and ensure that e need of a ra lose to public ence and pro an approach	d where they wa housing is develo ange of people w c amenities close ovide information to housing that		Apr-21	l Apr-2				
Moving to adulthood		Apr-21	1 Mar-2							
Potential barriers to achieving objective										
Description of barrier							Mitigating	Actions		
Availability of a range of options for people in terms of where they work and live.	where they receive the	eir social and	d recreational ac	tivities	more community based options and less building based options.					
securing cross agency working can be a barrier if the w respective agencies.	ork is not driven via a cl	lear governa	nce process with	th the Regular interface and designing sessions with a range of key stakeholders , driven at senior levels in stakeholder agencies, carers and service users.						
This will address barriers to community access will assi prevent the gaps in service delivery, remove personal ris health and provide carers and families with much neede Partners / interdependencies	sks to residents and miti	igate risks to	o the council rep							
· · · · ·										
This wil need to be linked to the housing strategy, a sep and capacity planning. Consideration of partners longe				ne based on c	capacity and demo	and modeling wou	ld be advisab	le. Local JSNA data to p	redict future demand	
				Corporate A		ct from drop dow		le. Local JSNA data to p ective should contribut	-	
and capacity planning. Consideration of partners longe	a more coordinated ap ervice user should there one care and support pla d documentation. This w	pproach is ta efore be offe lan and one	aken, to achieve ered one review process,	Corporate An council's corp Build resilien Bridge the ga	mbition link (sele porate ambitions t communities ap and reduce iner	ct from drop dow	n) - each obj		-	
and capacity planning. Consideration of partners longer Service Objective 3 Strengtening the teams operational practices to ensure the objective of greater access to universal services. S integrated assessment process with one main contact, of including combined health and social care workflow and the service users experience work smartly and are more	a more coordinated ap ervice user should there one care and support pla d documentation. This w	pproach is ta efore be offe lan and one	aken, to achieve ered one review process,	Corporate An council's corp Build resilien Bridge the ga	mbition link (sele porate ambitions t communities ap and reduce iner	ct from drop dow	n) - each obj		-	
and capacity planning. Consideration of partners longer Service Objective 3 Strengtening the teams operational practices to ensure the objective of greater access to universal services. S integrated assessment process with one main contact, of including combined health and social care workflow and	a more coordinated ap ervice user should there one care and support pla d documentation. This w	pproach is ta efore be offe lan and one	aken, to achieve ered one review process,	Corporate An council's corp Build resilien Bridge the ga	mbition link (sele porate ambitions t communities ap and reduce iner	ct from drop dow	n) - each obj		-	

(LI) Numbers of people with an integrated care and support plan	n/a	Not Yet Known	50%	75%	100%	100%		Monthly	High		
Projects / key activities to support the objective (prov	uide a brief description	of any project	ts / key nieces o	of work that w	vill enable you to n	neet the objective)					
Project / activity name	Description	oj uny project	sy key pieces o	y work that w			Proposed sta	rt date	Proposed end date		
Annual health checks	annual health	Commenced		Ongoing							
Project / activity 2											
Project / activity 3											
Potential barriers to achieving objective											
Description of barrier							Mitigating	Actions			
We do not have local measure for assessing how t targets based on corporate measures. COVID-19 has disrupted routined health care such as an		ming, we nee	ed to set indiv	vidual ^v	Agree individual s	taff targets based	on wider corp	orate measures .			
Impact on the customer/end user strengthening the teams operations will ensure that ser risks from Judicial Reviews and other legal challenges.	rvice user have a bette	r experience o	of receiving socio	al services and	d health intervent	ions. Less need for	complaints ar	nd preserve council re	putation. reduction in		
Partners / interdependencies											
Service Objective 4					Ambition link (sel prporate ambition		/n) - each obje	ective should contrib	ute to at least one of the		
Determine the Future demand for housing accomn	nodation for Adults w	vith Learning	disabilities in	Create a gre	eat place to grow	up and live in					
Merton, this will include working with the Housing				Build resilie	esilient communities						
ensuring that the strategy reflects the accommode					gap and reduce in	equalities					
Performance Measures											
Indicator	2020 / 21 Actual	RAG	2021/22 Target	2022/23 Target	2023/24 Target	2024/25 Target	2025/26 Target	Frequency	Polarity		
(LI) Numbers of people who are living in a independent setting with their own tenancy	твс	Not Yet Known	30%	ТВС	твс	твс		Quarterly	High		
(LI) Numbers of people with LD who are on the housing register.	ТВС	ТВС	ТВС		Annually	Low					
(LI) Numbers of people Living in setting outside of Merton, who could otherwise be local	ТВС	TBC Not Yet Known		ТВС	ТВС	ТВС		Annually	Low		
Projects / key activities to support the objective (prov	vide a brief description	of any project	ts / kou nieces o	f							
	lae a silej acceliption	oj uny project	s / Key pieces 0	ij work that w	ull enable you to n	neet the objective)	•				

Review existing service usage, availability and scop future demand as part of recovery and reset work programme.								Mar-21	Apr-22
Expand the Transitions Tracking align to performan workstreams/capacity, use data intelligence to determine future demand.	e development.		Mar-21	Ongoing					
Potential barriers to achieving objective									
Description of barrier							Mitigating	Actions	
scale and priority of capital and regeneration build	ling programmes.				Develop the ma		ommissioning programn	nes	
Availability of data from Childrens Services		Impro			and data collection and i				
The lack of appropriate and affordable housing in N		P	,	÷ 1	tify sites/opportuntiies	, j			
Impact on the customer/end user						51			
Availability of a range of accommodation options in	ncluding expanding shelte	red scheme fo	or elderly people	e with learning	disabilities.				
Partners / interdependencies									
Dependent upon movements in the council housir	ng and building programm	es locally. Infl	uenced by the g	eneral housing	g market and prov	vider developmer	nt including the	e rental market locally .	
Service Objective 5 Making safeguarding personal- ensure that at all ti				council's cor	porate ambition	s		ective should contribute	e to at least one of the
Making safeguarding personal- ensure that at all ti						residents of all age	es		
learning disabilities to feel safe and where suspecte					ap and reduce ine	equalities			
in the decision making and choice based support th information that assist with enquiries.	nat they need to maintain	their safety a	and contribute	Statutory rec	quirement				
Performance Measures				•					
Indicator	2020 / 21 Actual	RAG	2021/22 Target	2022/23 Target	2023/24 Target	2024/25 Target	2025/26 Target	Frequency	Polarity
(LI) making safeguarding personal KPI	ТВС	Not Yet Known	ТВС	ТВС	ТВС	ТВС		Monthly	High
Projects / key activities to support the objective ()	nrovide a brief description	of any projec	ts / kev nieces o	f work that wil	ll enable vou to m	neet the objective)			
Project / activity name	Description		,, p	,	,,		Proposed sta	art date	Proposed end date
Safeguarding audits		feguarding au	idits take place	Ensuring that t	the voice of the r	erson is heard	Commenced		Ongoing
Safeguarding auditsEnsuring that safeguarding audits take place. Ensuring that the voice of the person is heardCommencedProject / activity 2								Chigoling	
Project / activity 3									
Potential barriers to achieving objective	I						•		I
Description of barrier							Mitigating	Actions	
							witigating	Actions	
Impact on the customer/end user									
Please highlight the anticipated impact on the custo	omer/end user of carrying	out the activity	ty in your servic	e nlan					
Partners / interdependencies	Sincipenta aser oj carrying		ty in your servic	c plutt					
Highlight any interdependencies where other counc	il ceruices or partner area	nisations are	linked to the dal	ivery of this of	iective If referrir	a to another cour	cil convico pla	ase include the name of	the team and
department.	in services of purtiler orgu	insutions are i	ווווגבע נט נוופ עצו	ivery of this OD			ich sei vice, pie	use include the nume of	

Service Objective 6	Corporate Ambition link (select from drop down) - each objective should contribute to at least one of the																		
				council's corporate ambitions															
Improve on the assessment and the services we offer to	mprove on the assessment and the services we offer to our carers						es												
		Bridge the ga	ap and reduce in	equalities															
Performance Measures																			
Indicator	2020 / 21 Actual	RAG	2021/22 Target	2022/23 Target	2023/24 Target	2024/25 Target	2025/26 Target	Frequency	Polarity										
proportion of carers who have had an assessment (LI)	ТВС	Not Yet Known	ТВС	твс	ТВС	ТВС		Monthly	High										
numbers of people with LD who have had a annual health check (LI)	ТВС	Not Yet Known	ТВС	ТВС	ТВС	ТВС		Monthly	High										
Projects / key activities to support the objective (provide	le a brief description	of any project	ts / key pieces a	of work that wil	l enable you to n	neet the objective)													
Project / activity name	Description	<u> </u>		•	•	· · ·	Proposed start date Proposed end of												
Strengthening the integration of the MCLDT service	To ensure that hea		are team coord nolistic and sea	e users to have a	Mar-21		Sep-21												
Design a model for preparations for adult hood	To work across Childrens, Adults, Health & Education to design a preparation for adulthood operating model, including determination of resources required to manage transfer of cases between services/teams							Apr-20	Apr-22										
Potential barriers to achieving objective				r															
Description of barrier				Mitigating Actions															
Commitment from all partners and resourcing of the tear	Co- production across the system & senior management governance across all partners/agencies																		
Impact on the customer/end user																			
Seamless and avoidable cliffedge, Improvement in young	peoples experience a	nd early inte	rvention and pr	evention. Co-pr	roduction of the l	PFA/transitions pla	n and service	model within Merton											
Partners / interdependencies																			
Childrens Schools & Families, Health, Service Users, Carel Placing this work as proirity for senior management acro									Partners / interdependencies Childrens Schools & Families, Health, Service Users, Carers, Voluntary Sectors, Trust										

People

A recently published Capabilities Framework for professionals working with people with Learning Disabilities and Autism was launched in 2019. It is now mandatory for all staff to work in accordance with these guidelines and therefore training of all staff in the LD service and wider ASC will be required in 2021. The framework will help to ensure that staff working across health, social care and other sectors have the right training to understand the needs of autistic people and people with a learning disability, and make reasonable adjustments to support them. Training is a key element of improving statutory responses, especially to people who have multiple complex disabilities. The LD offer work stream project, that is focused on the integrated team, will undertake to identify training and upskill staff so that they meet the competencies, and professional standards, expected of them in all disciplines that form part of a comprehensive integrated community learning disability team. The team will need to be equipped to appropriately discharge statutory functions and empower other service areas to make reasonable adjustments and apply accessible standards.

Technology

The team will need the means to work remotely and in an agile manner. This will involve them having devices and mobile capabilities enabling them to work more effectively and smartly whilst on the go. Mosaic will need to be revised to ensure that the health staff are able to accurately record their activities. Existing Mosaic systems will need to be developed to link with Children's Schools and Families (CSF) to ensure sharing of key records of young people move between services. Through the departmental change programme, there will be a co-ordinated effort to make use of available technologies and technological advances that enhance the services delivered to residents. Use of assistive technology to support daily living and independence will be central to this.

The team are currently working to establish new ways of working, this involves a strengthening of the front door service, and the duty processes. It also extends to establishing named worker roles and case co-ordination as new ways of working.

-						. ,	,		services, the presentation of cherits with more complex needs requiring services. Local provider markets remain voldule to change and incleases in provider costs such as pay and pensions.
		DEPART	IENTAL BUDG	ET AND RESO	URCES				2022/23 Expenditure 2022/23 Income
Revenue £'000s	Final Budget 2020/21	Actual 2020/21	Budget 2021/22	Forecast Variance 2021/22 P8	Budget 2022/23	Budget 2023/24	Budget 2024/25	Budget 2025/26	Employees
Expenditure	86,283	86,116	85,093	774	89,648	90,689	94,469	96,481	Premises
Employees	17,820	17,791	18,275	(759)	19,627	19,579	19,596	19,613	
Premises	416	92	366	(97)	398	403	409	414	Government grants
Transport	1,327	1,055	1,347	90	1,404	1,424	1,444	1,464	■Transport
Supplies & Services	3,817	3,965	3,189	913		4,738	4,785	4,833	
3rd party payments	45,896	46,723	46,317	956	48,525	48,061	48,740	49,41	Supplies & Services
Transfer Payments	10,195	9,514	8,429	(330)	6,432	7,889	10,901	12,146	
Support services	6,669	6,833	7,027	-	8,452	8,452	8,452	8,452	
Depreciation	143	143	143	•	143	143	143	143	■3rd party payments ■Customer & client receipts
Revenue £'000s	Final Budget 2020/21	Actual 2020/21	Budget 2021/22	Forecast Variance 2021/22 P8	Budget 2022/23	Budget 2023/24	Budget 2024/25	Budget 2025/26	Transfer Payments Recharges
Income Government grants	23,798	26,320	22,861	(2,497)	25,900	25,925	25,925	25,925	■ rœulayes
Government grants	1,280	3,714	607	(2,918)	1,640	1,640	1,640	1,640	Support services
Reimbursements	10,080	14,402	9,759	(2,670)	10,129	10,154	10,154	10,154	
Customer & client receipts	9,197	5,059	9,185	3,091	9,197	9,197	9,197	9,197	Depreciation
Recharges Reserves	3,241	3,145	3,310	-	4,934	4,934	4,934	4,934	
Capital Funded	-	-	-	-	-	-	-	-	
	-	-	-	-	-	-	-	1	
Council Funded Net Budget	62,485	59,796	62,232	(1,723)	63,748	64,764	68,544	70,556	Summary of major budget etc. changes 2022/23
<u></u>				Forecast					
Capital Burget £'000s	Final Budget 2020/21	Actual 2020/21	Budget 2021/22	Variance 2021/22 P8	Budget 2022/23	Budget 2023/24	Budget 2024/25	Budget 2025/26	
	-	-	-	-	-	-	-	0	
N									Budget includes writeback of savings of £988k, precept £1m, additional grants for market sustainability £505k and social care £1.6m. Savings od £1.7m. Concessionary Fares adjustment of (£2.7m
49									
$\dot{\mathbf{O}}$									
	0	0	0	0	0	0	0	0	
	-	-	-	-	-	-	-	-	
									Includes growth of £1.5m for concessionary fares and savings of £800k.
									2024/25
									Includes growth of £3m for concessionary fares.
									2025/26
									Includes growth of £1.2m for concessionary fares.

Adult Social Care future budget includes agreed savings for 2022/2023 & 2023/24. The service will continue to have many challenges, such as pay and pensions.

Financial Summary

		Adult Social Ca	are - Opera	tions
Service Manager:	Claire Migale		Cabinet Member:	Cllr Rebecca Lanning
		Overview	of the service	
services is to provide ac Illness Old age Disability and/ or At risk of losing their We provide short term either long term health informed by an Assessr ensuring good persona such as a carer providin care or by us as the loc We provide our statuto 2005, The Mental Heal We also have initiative. discharged following a home (that enables the In Merton Adult Social and how they fund it. N or delaying people's ne	lvice and support to people ag independence due to their phy support - intensive support als conditions, that impacts on the nent of Need under The Care A l hygiene and help with getting ag support in the persons own al Council. ry duties (adult social care) to th Act 2007 the Human Rights is that ensure that we work in i stay in hospital is considered f im to regain their confidence a Care, we also provide information and ed for care and support. We have	ged 18 years and over who are in need of a sical or health conditions o known as reablement, available for a m eir physical and mental wellbeing or peop ct 2014 and could be for personal care, su d dressed or for domestic routines such as home or support with moving to a care ho the standards set out under The Care Act Act 1998 and Equalities Act 2010. This len ntegrated ways with Health to ensure bet or our successful Reablement service. We nd skills), no longer needs significant care advice help to promote people's wellbeing	assistance due to: aximum of 6 weeks and ole with physical disabilit uch as ensuring people has shopping. Support from ome. Support services we 2014. Along with the Co gislation sets out how pe ter care for everyone in I have found that 70% of and support from Adult rs and families to take co of by increasing their abili mmunity based Services	ns comprises of various social care teams. The role of the Council's adult longer term support - ongoing support to adults and older people with ries, learning disabilities, or mental illnesses. The support we provide is ave sufficient nutrition (eating), maintaining a habitable home, and a Adult social care can be provided through commissioned care services e provide are usually paid for by either the private funds of the recipient of are Act our main legislative framework, includes the Mental Capacity Act cople's care and support needs should be met. hospital, in a care home or receiving care at home. Everyone being people who are provided with a period of reablement support in their own Social Care. ontrol of, and make well-informed choices about their care and support ity to exercise choice and control, it is also a vital component of preventing with the aim of helping people to access information about local services
		Merton'	s ambitions	
		Support our most vulne	erable residents of	all ages
			ind safe environme	-
		Create a great place	e to grow up and liv	re in
		Build resilier	nt communities	
		Bridge the gap an	d reduce inequaliti	es
			usly improve	
		What do w	ve need to do?	

Customer Insight	Data and intelligence	National / Regional policy implications	Working to be London's Best Council
All ASC Customers eligible for a service, will receive person centred support. For all new ASC Customers who have been discharged from hospital we aim to have them return to their own homes and be supported to remain as independent as possible, this is under our "Home First" framework of delivering care and support and includes a period of reablement, ongoing assessment and review. All ASC customers in receipt of care and support are entitled to annual review carried out by the Social Work / Occupational Therapy teams, the care and support plan is also reviewed with the individual, their family /carers and updated	The teams within ASC Operations are adapting the way in which we deliver services to meet demand and to meet the needs of local residents. We are moving to increased integrated working with Health colleagues to provide a rapid response in order to prevent people from being admitted to hospital. We have also found that whilst many older people enjoy attending lunch clubs and groups, many more people and their carers are realising the benefits of organising flexible support and respite for example, accessing community activities via by Direct Payments. We shall be increasing the number of people being supported through Direct Payments. Significant	The Health and Care Bill is currently passing through the houses of parliament and this will set the future direction of integration legislation and Local authorities. Locally this is interpreted by the SWL ICS Transitions team, with the Merton DASS part of that team. The new governance arrangements will be in place from April 2022 and Local Authorities, in particular Adult Social Care, along with Public Health are critical stakeholders in the delivery of integrated care at place. We have also received the Government White Paper on Adult Social Care reforms and this reflects implementation of a lot of Care part 2. Further responsibilities for self funders, establishing	Working to be London's Best Council – Adult Social Care Operations aims to provide good quality services to local people to enable them to remain safely in their own homes for as long as possible with the right care and support. We aim to provide support to people to enable them to continue to care for their loved ones. We aim to provide this in a cost effective and ethical manner; in partnership with local residents, their families and carers. In an way that helps people to identify their individual strengths and support networks, in order to support them self or their loved ones and
	supported through Direct Payments. Significant improvements have been made to our safeguarding data quality and the data sub- group of the board conitnue to work on the quality and depth of multi-agency safeguarding information and intelligence. Equally, and set up as a conequence of the Hosoitla discharge model implemented through COVID-19, we have rich data in relation to our discharge activity across the established national pathway definitions.	responsibilities for self junders, establishing care accounts for all and lifetime caps on the individual costs contributed towards one's care. Having been implemented in April 2020, the national discharge policy and guidance and discharge to assess pathways will become a local policy and funding arrangement from April 2022. Merton is working as part of the SWL regional group to develop the local pathways, processes and funding mechanisms to continue to achieve good outcomes for hospital discharges. Across London and nationally are encouraged to promote and encourage person centred support for ASC	support them self or their loved ones and upholds their rights We aim to have a workforce that have the right tools and infrastructure to embrace agile working. We aim to have a range of ways of working, assisted by mobile technology, that promotes productivity and enables workers to have flexible choices about where and how they work, seamlessly mobile within the office environment and away from the office.

customers, using Direct Payments to enable people to choose their own care and support. The organised activities which are in place are often commissioned from voluntary sector partners and are based in local community settings. Furthermore, during the pandemic and moving forward, key expectations of LAs and CCGs in their delivery of direct payments and personal health budgets, are to support people's continuing care and support needs and to manage and mitigate the impacts of COVID-19 via increasing the take up (and allowing the flexibility) of using direct payments.

	Where are we now?	
Objectives from the last service plan refresh:	Progress made against objectives:	Close / carry forward?
of the Care Act Principles of Wellbeing and Prevention and within the context of the principles of Merton Health and Care Together (the former being the main driver for better management of demand for more formal adult social care services).	In Progress: Following the consultation (delayed due to the COVID-19 Pandemic) transferring people into their expressed postshas been completed through 2021. There is residual recruitment required to fill all vacancies and this forms business as usual recruitment. Effective delivery of the agreed ASC pathways is now the focus of the next phase of the work in 2022. Progress has been made in implementing and embeding the national discahrge to assess and hospital discharge policy framework ahead of these being determined locally at place, from April 2022	Carry forward
and helping them to identify their assets or	In progress: Programme being developed with the SWL Teaching Partnership -draft programme is completed. Procuring and delivering training across the workforce. Developing the policy, procedural guidance and system changes required to support strengths based practice.	Carry forward
Refresh the skills and knowledge of all ASC staff in relation to the Care Act, strengths based practice and the wider legislative framework. In particular ensuring a personalised not punitive response to Safeguarding Adults and Making Safeguarding Personal. Develop a training and development plan in line with the needs of the department	Training needs analysis completed. Ongoing CPD programme has been developed with the SWL Teaching Partnership - draft programme is completed	Carry forward

Establishing a learning organisation approach.	Upskilling staff, continuous & ongoing learning and development, via a variety of means of learning opportunities and not just with standardised training.	Carry forward
Develop an online community directory and self assessment document	In Progress: - research underway to build the product.	Carry forward
Digital Transformation - Develop and streamline agile working opportunities for all service areas	In progress:- Mosac upgrade will be completed in Jan 2022. Further scoping can then take place to maximise the use of systems through remote and movbile working to increase opportunities for field based working, productivty and timeliness of outcomes for residents. Engaged in a SWL initiative in relation to tech enabled care, telecare & telehealth. Financial ASsessment is the first Proof of Capability project	Carry forward
Increase the take up of Direct Payments, including accessing DP for one off bespoke equipment provision for younger people with sensory impairments and ability for the individual to "top up" the DP in order to procure enhanced / personalised technological equipment.	In progress: Targeted DP take up with individuals and carers	Carry forward
Update the offer of Assistive Technology with an increased catalogue containing products found on the general market -	In Progress to offer technological support for people who may have dementia with equipment that is on the open market or via Mascot telecare. Customers appear to be content with standard offering however, a wider offer would be more responsive to future recipients. Need to explore opportunities to exploit mainstream assistive and smart technology to support independent living. i.e. Internet of Things approach. To work with health partners on implementing telehealth.	Carry forward

Investing in staff skills; Increase resource and capacity for undertaking specialist business support roles e.g. a Safeguarding minute taker and training in Safeguarding Minute taking in order to meet our statutory duties	In progress: Working with L& D	Carry forward
Responding to upcoming demands.	With regard to COVID-19 Pandemic, Initiatives and pilots are underway to be reviewed in March 2021 (TADD and D2A, Rapid Response and community champions) In particular for people from under represented groups.	Carry forward

<t< th=""><th>Convice Objective 1</th><th></th><th></th><th></th><th>e get there?</th><th>hitian link (color</th><th>t from dron dou</th><th>m) aash ahias</th><th>tivo chould contri</th><th>huta ta at laast ana a</th></t<>	Convice Objective 1				e get there?	hitian link (color	t from dron dou	m) aash ahias	tivo chould contri	huta ta at laast ana a		
Bridge the gap and reduce inequalities Statutory requirement Statutory requirement Statutory requirement Statutory requirement Statutory requirement Statutory requireme					Corporate Ambition link (select from drop down) - each objective should contribute to at least one o council's corporate ambitions							
Statutory requirement Performance Measures Statutory requirement Stat	Improve quality of Practice with timely interventions. D	evelop and embed a q	uality assurance	framework.	Continuously improve							
Performance Measures Value RAG 2022/21 Target 2022/23 Target 2022/23 Target 2022/23 Target 2022/25 Target					Bridge the gap	and reduce ine	qualities					
Indicator2020 / 21 ActualRAG2021/22 Target2022/23 Target2022/24 Target72%<					Statutory requ	irement						
Indication<	Performance Measures											
Information and advice1.893Green1.2,001.2,001.3,001.5,00InclusionInclusionInclusion(SPI) % people receiving "long term" community75%Green72%72%72%72%72%72%MonthlyHigh(SPI) % of older people (65 and over) still at home polder discharpe from hospital into reablement/fehabilitation servicesTBCDoes Not ApplySuspended 	Indicator	2020 / 21 Actual	RAG	2021/22 Target	2022/23 Target	2023/24 Target	2024/25 Target	2025/26 Target	Frequency	Polarity		
Clar Diagnetization de la probleme		1893	Green	1,200	1,250	1,300	1,500		Monthly	High		
(S PI) No. of DTOCs - Adult Social Care delaysSuspende due to C OVID19TBC by NHSETBC by NHSE <t< td=""><td></td><td>75%</td><td>Green</td><td>72%</td><td>72%</td><td>72%</td><td>72%</td><td></td><td>Monthly</td><td>High</td></t<>		75%	Green	72%	72%	72%	72%		Monthly	High		
(S P I) % of older people (65 and over) still at home reablement/rehabilitation servicesTBCNot Yet Known78.8% but 78.80%78.8% but TBC by BCF78.8% but TBC78.8% but TBC78.8% but TBC78.8% but TBC78.8% but TBC78.8% but TBC <td></td> <td>•</td> <td></td> <td>due to</td> <td>TBC by NHSE</td> <td>TBC by NHSE</td> <td>TBC by NHSE</td> <td></td> <td>Annually</td> <td>Low</td>		•		due to	TBC by NHSE	TBC by NHSE	TBC by NHSE		Annually	Low		
US P1 % of customers that are fully of partainly outcomes were achievedNew for 2022-23Does Not ApplyN/A95%TBCTBCTBCQuarterlyWithin a(L1) Timely Intervention - Completion time from allocation to completed assessment.TBCNot Yet KnownTBCTBCTBCTBCQuarterlyWithin a(L1) Increase % the take up of direct payments and personalised support - (benchmark against London to agree % increase)TBCNot Yet KnownTBCTBCTBCTBCMonthlyHigh(SP1) Safeguarding Concerns to E nquiry Conversion Rate set against the London benchmark (<i>new approach to target for 2022-23</i>)46%Green31%466TBCTBCTBCMonthlyBenchmar(L1) Increase d improvement on the quality of our intervention - via increased number of compliments recorded which indicate customerTBCNot Yet KnownTBCTBCTBCTBCTBCMonthlyHigh	91 days after discharge from hospital into	TBC	Not Yet Known	78.80%					Annually	High		
L1) Timely Intervention - Completion time from allocation to completed assessment.TBCNot Yet KnownTBCTBCTBCTBCTBCMonthlyHigh I(L1) Increase % the take up of direct payments and personalised support - (benchmark against London to agree % increase)TBCNot Yet KnownTBCTBCTBCTBCMonthlyHigh(SPI) Safeguarding Concerns to Enquiry Conversion Rate set against the London benchmark <i>(new approach to target for 2022-23)</i> 46%Green31%46TBCTBCTBCMonthlyBenchmark Point in the contrast of the contr	satisfied that 'Making Safeguarding Personal'	New for 2022-23		N/A	95%	твс	твс		Quarterly	High		
(L1) Increase % the take up of direct payments and personalised support -(benchmark against London to agree % increase)TBCNot Yet KnownTBC		TBC	Not Yet Known	TBC	твс	ТВС	твс		Quarterly	Within a range		
Conversion Rate set against the London benchmark (new approach to target for 2022-23)46%Green31%46T BCT BCT BCAnnuallyHigh(L1) Broaden the offer of provision of community resources, support, advice and guidance in the voluntary sector to meet current demandT BCNot Yet KnownT BCT BCT BCT BCAnnuallyHigh(L1) Increased improvement on the quality of our intervention - via increased number of compliments recorded which indicate customerT BCNot Yet KnownT BCT BCT BCT BCMonthlyHigh	and personalised support -(benchmark against	TBC	Not Yet Known	TBC	твс	твс	твс		Monthly	High		
TBCNot Yet KnownTBC<	(S P I) Safeguarding Concerns to Enquiry Conversion Rate set against the London	46%	Green	31%	46	ТВС	ТВС		Monthly	Benchmark		
(LI) Increased improvement on the quality of our intervention - via increased number of compliments recorded which indicate customer TBC Not Yet Known TBC TBC TBC TBC TBC TBC TBC TBC	resources, support, advice and guidance in the	TBC	Not Yet Known	ТВС	твс	ТВС	ТВС		Annually	High		
saustaction	(LI) Increased improvement on the quality of our intervention - via increased number of	TBC	Not Yet Known	TBC	ТВС	ТВС	твс		Monthly	High		
Projects / key activities to support the objective (provide a brief description of any projects / key pieces of work that will enable you to meet the objective)	Projects / key activities to support the objective (provident	de a brief description of	f any projects / k	ey pieces of wo	rk that will enab	le you to meet t	he objective)	•	•	•		

Timely, good quality intervention	Embed within the Q/ assessment as a mea		recommended	l completion	time from allocatio	on to completed		Jan-21	ongoing
Voluntary Sector Offer	-	RAG 2021/22 Target 2022/23 Target 2023/24 Target 2023/24 Target 2023/26 Target Frequency Not Yet Known T BC T BC					Dec-20	ongoing	
Increased usage of direct payments and increased flexible support for carers	No of Carers receivir payments	ng services and/or	information a	nd advice an	d increased take up	of Direct		Jan-21	ongoing
Potential barriers to achieving objective									
Description of barrier							Mitigating /	Actions	
Impact on the customer/end user									
	service. One that mee	ets their identified	needs. Custom	er may also j	feel well informed,	supported and sa	ıfeguarded agai	nst further incidences o	f abuse or harm. Thus
increasing confidence in the Council ASC Department.									
Partners / interdependencies									
Working jointly with Business Intelligence.									
Service Objective 2		Corporate Ambition link (select from drop down) - each objective should contribute to at least one of the council's corporate ambitions							
Increase the take up of Direct Payments for adults and	older people			Support ou	ır most vulnerable	residents of all ag	jes		
				Bridge the	gap and reduce ine	equalities			
				Statutory r	equirement				
Performance Measures	1	- 1	ł		-		i		•
Indicator	2020 / 21 Actual	RAG	2021/22 Target	2022/23 Targ	et 2023/24 Target	2024/25 Target	2025/26 Target	Frequency	Polarity
(LI) Improved experience of adults customer journey for the individual - Ensure the right intervention, carried out by the right team, at the right time.	ТВС	Not Yet Known	TBC	ТВС	TBC	ТВС		Quarterly	High
(LI) Improved Quality Assurance - increased quality of work ensuring person centered and strengths based	твс	Not Yet Known	ТВС	твс	ТВС	ТВС		Quarterly	High
	:								
		of any projects / k	key pieces of wo	ork that will o	enable you to meet	the objective)	Ducus and show		Duou and and data
Project / activity name Review take up of Direct Payments	Description	are carors other	r agoncias ag t	o accortain t	he type of support	our citizons wont		Dec-20	Proposed end date
	Eligage with custon	ners, carers, other	agencies eg t			our citizens want		Dec-20	Ongoing
Potential barriers to achieving objective									
Description of barrier							Mitigating A	Actions	
Currently Direct Payments are delivered via commission creative approach to service delivery.	ned agencies, this can	impact of the flexi	ible and persor	n centered /	use of Direct Paym considered and fol	ents to support p lowed. https://w	e has been disse eople during the ww.gov.uk/gov		oronavirus-covid-19-
					receiving-direct-pa	-			

Currently unsure of the capability to develop a PA dir values and cultural matching. Potential workforce				i the nynt	nixture of face to	o face meetings, o	questionnaires a to contin	-	vill enable engagement
Impact on the customer/end user									
Customers should have a person centered service with a setting for their needs.	clear outcomes and op	portunities to exp	lore their com	nunity. People v	vho need higher	levels of care and	d support will co	ontinue to receive this in	the most appropriate
Partners / interdependencies									
Work closely with Business Intelligence Team, Direct Pa	iyment Team as well a	is colleagues in he	alth with regar	d to personal he	alth budgets as	well as partners	in the voluntary	/ sector (Carers center).	
Service Objective 3					nbition link (sele porate ambitions		wn) - each objec	ctive should contribute	to at least one of the
Increased integrated working with Health Colleagues				Support our r	nost vulnerable r	residents of all ag	ges		
				Bridge the ga	p and reduce ine	equalities			
				Statutory req	uirement				
Performance Measures			2021/22 Target	2022/23 Target	2023/24 Target	2024/25 Target	2025/26 Target	-	
Indicator	2020 / 21 Actual	RAG	2021/22 Target	2022/23 Target	2023/24 Target	2024/25 Target	2025/26 Target	Frequency	Polarity
(LI) Maintain 7 day working arrangements until spring 2021 to reduce the number of delays attributed to	ТВС	Not Yet Known	n TBC	ТВС	твс	ТВС		Quarterly	High
social care. (LI) Develop pathway to reduce hospital admissions	ТВС	Not Yet Known	n TBC	ТВС	твс	ТВС		Quarterly	High
(LI) Maintain Reablement offer and pathway	ТВС	Not Yet Known	n TBC	ТВС	ТВС	ТВС		Quarterly	Within a range
Projects / key activities to support the objective (prov		of any projects / k	key pieces of wo	ork that will end	ble you to meet	the objective)			Duran and and data
Project / activity name Home First Project	Description Project focusing sup	porting people to	return to their	own homes, ra	ther than reside	ntial or nursing	Proposed star	rt date Sep-19	Proposed end date Ongoin
	care								
Blue Bird Project	Project with Health o	colleagues to prev	vent admission	into hospital			1	Aug-20	Ongoin
Increase Reablement Capacity	Evaluate the Team N improved service str people who make us	ructure. Resulting	-		-	-		Feb-21	Ongoin
Potential barriers to achieving objective	<u>.</u>						-		<u></u>
Description of barrier							Mitigating A	Actions	
Organisational barriers and challenges between Health investment into the new services.	and Social Care Colle	agues. Funding co	nstraints hinde	r.	Following r	e-evaluation, fun	nding the uplift t	to the Reablement Tean	ו Manager role.
	,			L					
Impact on the customer/end user									
Customers are able to remain in their own homes for as Partners / interdependencies	s long as possible, thu:	s reducing the den	nand on resider	ntial and nursin	្វ care, ensuring (availability for the	ose who are mo	ost vulnerable.	

Service Objective 4			Corporate Ambition link (select from drop down) - each objective should contribute to at least one of the council's corporate ambitions						
Increase take up of flexible and person centered support	for carers particular	y those from BAM	1E Communities	Support our m	nost vulnerable r	esidents of all ag	ges		
				Bridge the gap	and reduce ine	qualities			
				Statutory requ	uirement				
Performance Measures									
Indicator	2020 / 21 Actual	RAG	2021/22 Target	2022/23 Target	2023/24 Target	2024/25 Target	2025/26 Target	Frequency	Polarity
(LI) Increased number of carers making / receiving contact and taking up support (at different levels)	ТВС	Not Yet Known	твс	твс	твс	твс		Monthly	High
(LI) Increased number of carers accessing Direct Payments	ТВС	Not Yet Known	ТВС	ТВС	ТВС	ТВС		Monthly	High
(LI) Increased number of carers from BAME Communities accessing support	ТВС	Not Yet Known	ТВС	TBC	ТВС	ТВС		Monthly	Within a range
Projects / key activities to support the objective (provi	de a brief description	of any projects / k	key pieces of wo	ork that will ena	ble you to meet	the objective)			
	Description						Proposed star	t date	Proposed end date
Review of Carers Strategy	Ensure carers strate	gy contains meetii	ng the needs of	carers from BA	ME Communitie	s	•	Dec-20	Jul-27
Review support for individuals and carers from BAME Communities	Review community a the people and cost		er for carers, fo	r effectiveness,	accessibility, me	ets the needs of	F	Mar-21	Ongoing
Review Direct Payment PA database	Review of the Datab backgrounds, in orde		-			cultural		Jan-21	ongoing
Improve & promote the Direct Payments service within local communities, also targetting BAME communities	Focused publicity ca	mpaign						Sep-21	ongoing
Potential barriers to achieving objective									
Description of barrier							Mitigating A	Actions	
PA database may require improvement/development							Improve/develo	p systems	
Impact on the customer/end user									
Provide more diverse and representative personal assist	ance, and imporveme	ent to social capito	al and more dive	erse recruitment	t.				

People

Most Direct Provision staff have gained experience in working across the services and have proved to be able to work flexibly with a range of customers of varying needs. During COVID we have been able to have in place flexible working with staff, not only from venues (home and office based) but also across teams. We have been able to respond to demand by workers being placed where they are most needed, for example hospital to home team or safeguarding. Having a flexible approach has meant that service delivery has evolved, for example 7 day working for hospital discharges.

Reablement - most staff are office based due to the system and process including the demand and unpredictability of working during the pandemic. Staff mostly come into the office on allocated days to undertake administrative duties. Going forward, we aim to provide smarter working methods for all staff including the ability to update electronic case recordings " on the go."

Technology

Staff work directly with customers to undertake assessment of need, prescribe equipment, create support plans and carry out reviews. Teams have successfully worked on a rota basis either from home and in the office during the pandemic. Social Workers, Occupational Therapists and Social Care workers are able to undertake assessments remotely with customers, using variety of online platforms such as Skype or Zoom. Workers were provided with smart phones and or laptops, depending on their role and needs, to give further flexibility to work agilely across various sites and from home. An increase in PI terminals in the office is necessary to ensure desktop usage and to compliment existing laptops. In particular for reablement, as due to the nature of their roles, workers return to the office to undertake administrative tasks.

Workers

As previously set out, in terms of service improvement we are in the midst of a reorganisation this was halted due to the COVID 19 pandemic. This is due to restart and will now incorporate staff working from home to ensure they have the right tools and support to do the job well. Paying particular consideration to work / life balance and managing overall staff wellbeing. Regular online meetings and platforms such as WhatsApp groups have been well utilised to provide peer support and in order to maintain staff wellbeing and to ensure timely information is disseminated. During the height of the pandemic, managers and workers reported that they benefited from daily online meetings to share information.

Adult Social Care future budget in	cludes agreed sa	vings for 2022/2	2023 & 2023/24	. The service wi	Il continue to hav	ve many challen	ges, such as der	nand pressures	for services, the presentation of clients with more complex needs requiring services. Local provider markets remain volatile to change and increases in provider costs such as pay and pensions.
		DEPART	IENTAL BUDG	ET AND RESO	URCES				2022/23 Expenditure 2022/23 Income
Revenue £'000s	Final Budget 2020/21	Actual 2020/21	Budget 2021/22	Forecast Variance 2021/22 P8	Budget 2022/23	Budget 2023/24	Budget 2024/25	Budget 2025/26	Employees
Expenditure	86,283	86,116	85,093	774	89,648	90,689	94,469	96,481	Premises
Employees	17,820	17,791	18,275	(759)	19,627	19,579	19,596	19,613	Sovernment grants
Premises	416	92	366	(97)	398	403	409	414	
Transport	1,327	1,055	1,347	90	1,404	1,424	1,444	1,464	■Transport
Supplies & Services	3,817	3,965	3,189	913	4,669	4,738	4,785	4,833	
3rd party payments	45,896	46,723	46,317	956	48,525	48,061	48,740	49,417	Supplies & Services
Transfer Payments	10,195	9,514	8,429	(330)	6,432	7,889	10,901	12,146	
Support services	6,669	6,833	7,027	-	8,452	8,452	8,452	8,452	
Depreciation	143	143	143	-	143	143	143	143	Guide and the second seco
Revenue £'000s	Final Budget 2020/21	Actual 2020/21	Budget 2021/22	Forecast Variance 2021/22 P8	Budget 2022/23	Budget 2023/24	Budget 2024/25	Budget 2025/26	Transfer Payments Recharges
Income	23,798	26,320	22,861	(2,497)	25,900	25,925	25,925	25,925	
Government grants	1,280	3,714	607	(2,918)	1,640	1,640	1,640	1,640	Support services
Reimbursements	10,080	14,402	9,759	(2,670)	10,129	10,154	10,154	10,154	
Customer & client receipts	9,197	5,059	9,185	3,091	9,197	9,197	9,197	9,197	UDepreciation
Recharges	3,241	3,145	3,310	-	4,934	4,934	4,934	4,934	Deprecation
Reserves	-	-	-	-	-	-	-	-	
Capital Funded	-	-	-	-	-	-	-	-	
Council Funded Net Budget	62,485	59,796	62,232	(1,723)	63,748	64,764	68,544	70,556	Summary of major budget etc. changes 2022/23
<u>ل</u> و				Forecast	1	1			
Capital Burget £'000s	Final Budget 2020/21	Actual 2020/21	Budget 2021/22	Variance 2021/22 P8	Budget 2022/23	Budget 2023/24	Budget 2024/25	Budget 2025/26	
		-	-	-	-	-	-	0	
N									Budget includes writeback of savings of £988k, precept £1m, additional grants for market sustainability £505k and social care £1.6m. Savings od £1.7m. Concessionary Fares adjustment of (£2.7m)
ଁ									
<u> →</u>									
	0	0	0	0	0	0	0	0	2023/24
									Includes growth of £1.5m for concessionary fares and savings of £800k.
									2024/25
									Includes growth of £3m for concessionary fares.
									2025/26
									Includes growth of £1.2m for concessionary fares.

Financial Summary

	S	ervice Plan for : Housi	ng Needs a	and Enabling	5				
Service Manager:	Elliot Brunton		Cabinet Member:	Councillor Martin Wh					
		Overview of	the service						
	ponse to changes in natio	e prevention and relief of homelessness and the nal policies and in the housing market, and to devi							
The purpose of this se	rvice is to:								
 Provide homes to performulate and delivered and delivered and delivered and delivered and the housing Maximise supply of here and house and	ople in housing need er statutory homelessness g register and choice base nomes with private landlor using support to vulnerable duty to enforce Environm grant assistance for improvinitor Housing Related and	e adults via Shared Lives iental Health (Housing) legislation rements and adaptations		-					
n N		Merton's a	ambitions						
		Support our most vulner	able residents of al	ll ages					
		Maintain a clean an	d safe environmen	t					
		Create a great place t	o grow up and live	in					
		Build resilient	communities						
		Bridge the gap and	reduce inequalities	S					
	Continuously improve								
		What do we	need to do?						
Custor	ner Insight	Data and intelligence	National / Regiona	al policy implications	Working to be London's Best Council				
Our customers are res who are:		Rough sleeping remains an issue post lockdown and during the pandemic and the team continues to see new reports of rough sleepers	The service is subject to unprecedented change	-	 C&H Recovery and reset programme Increased Digital working new housing software system, digital scanning and 				
 Threatened with a h Are homeless 	omeless episode	which require support and assistance.	practice.		archiving Working towards elimination Rough 				

Are the Council's Housing register and	Whilst there was a small but temporary		Sleeping in Merton.
vaiting for a social housing tenancy	increase in private sector accommodation in	during the pandemic and whilst these have	 Maintain position of having lowest number
Households in temporary accommodation	the pandemic due to lack of demand due	now returned to pre-pandemic notice periods	of homeless households in London
Facing harassment or illegal eviction	people temporarily leaving London, this has	we should should be mindful that there could	 Tackle poor housing condition through
Are experiencing disrepair in their homes (this	now had returned to pre-pandemic levels of	be further changes depending on how the	enforcement, including prosecutions and Civ
xtends to the private sector and housing	activity.	pandemic.	Penalties
ssociation tenants)			 Build upon Shared Lives to provide
Experiencing insanitary conditions	Whilst additional cases were admitted to	It is clear that the pandemic has led higher	accommodation and support to a wider
Require major adaptions to their home as	temporary accommodation under the	demand for accommodation and support,	cohort of vulnerable individuals - including
art of a disabled facilities grant	'everybody in' principle, this took place against	particularly for those groups who are the most	young people
Are rough sleeping, or at risk of rough	the backdrop of a fall in family admissions due	vulnerable members of our society and has had	• Continue to deliver housing support and
leeping	to the moratorium on private sector evictions.	an effcet of the supply of housing. It is also the	support services and protecting vulnerable
In need of care and support in shared lives	This meant there was not a drastic increase in	case that the housing service through changes	people in their homes.
ccommodation	the overall number of cases.	to national policy has been supporting NRTPF	 Use service insight to inform Housing
Gypsies and travellers in need of housing		cases which ordinarily would not be eligible for	Strategy by Future Merton
ssessment or a permanent pitch	The end of the moratorium on evictions has not	support. Housing enforcement law continues	
Landlords with properties in the borough	seen the dramatic increase in the use of	to be relatively unchanged at this time,	
	temporary accommodation as may have been	however, given that the private sector will	
	expected. This may be due to pragmatic	increasingly be the main form of supply for our	
	decision on the part of landlords and tenants,	residents and for this service will increase.	
	but it is too early to say whether or not there		
	whether there are cases still waiting to be	Through the 'Everyone In' programme during	
	processed through the court system.	the first lock down, we have placed 150 rough	
		sleepers into temporary accommodation to	
	As a final point a Homelessness and Housing	date.	
	Need is not just driven by people's behaviours		
	but socio-economic factors which at the		
	present time are largely unknown.		

	Where are we now?	
Objectives from the last service plan refresh:	Progress made against objectives:	Close / carry forward?
Private Sector Housing Enforcement: Develop and implement a range of Housing Enforcement measures to protect private tenants in Merton, including exploring teh introduction of selective licencing/additional licencing	Ongoing service delivery. 3 prosecutions and 1x CPN.	Carry forward
Rough Sleeper initiatives: Deliver a range of Rough Sleeper initiatives so as to halve the number of rough sleepers in Merton by 2022.	Ongoing service delivery, supported by a range of grants to the value of £1.5m to support this work.	Carry forward
Public Protection Technology Upgrade: Work with IT / E&R on re-procurement / replacement of M3PP, cloud hosting and subsequent upgrade of M3PP to Assure.	This is led by the Business System Manager in IT BST. Minimal Housing involvement in 2020/21. Project ongoing.	Carry forward
Housing IT software re-procurement: Re-procure all IT Sofware solutions for Housing Needs (Homelessness, Temporary Accommodation & Rent Accounts, Housing Register and Choice Based Lettings).	Procurement process completed, supplier selected. Currently implementing. core application delivered by Qtr. 4 2020/21. Additional features being delivered throughout 2021/22. 2022/23 likly to see a series of system change requests. Project ongoing.	Carry forward
Homelessness Strategy Implementation: Work with stakeholders to deliver the strategy and monitor the completion of the actions arising from the Homelessness Strategy.	Draft Strategy being revised to reflect current operating environment. The final draft will be subject to funding stream and sign off through the political process.	Carry forward

			HOW V	vill we get the						
Service Objective 1				Corporate Ambition link (select from drop down) - each objective should contribute to at least one of council's corporate ambitions						
Prevent homelessness in the borough				Support our m	ost vulnerable r	esidents of all a	Jes			
revent nomelessness in the borough				Statutory requ			200			
Performance Measures				<u>lotatato: , i equ</u>						
Indicator	2020 / 21 Actual	RAG	2021/22 Target	2022/23 Target	2023/24 Target	2024/25 Target	2025/26 Target	Frequency	Polarity	
Number of homelessness preventions annually	455	Green	450	450	450	450	450	Monthly	High	
No. of households in temporary accommodation (monthly average)	204.4	Red	240	240	240	240	240	Monthly	Low	
Average length of stay (nights) of Families in non-self-contained B&B	13.9	Green	21 nights	21 nights	21 nights	21 nights	21 nights	Quarterly	Low	
Projects / key activities to support the objective	ve (provide a brief des	scription of a	ny projects / key	pieces of work	that will enable	you to meet the				
Project / activity name	Description						Proposed star	t date	Proposed end da	
New Housing Software utilisation	Embed use of ne	-	CRM" system, inc udes Business Su			engagement,	2020/21		ongoing	
Housing Options Toolkit	Staff guidance on be	st practice in	plementing our	homeless duties	s. Kept under re	eview.	2020/21		ongoing	
Potential barriers to achieving objective	-	•					-			
Description of barrier							Mitigating A	Actions		
Evolving demand for services during C19 pande	emic					Mo	ximise supply fro			
Government guidance changes rapidly in respo					Maintair		1111	nd London Council	s Directors aroun	
Loss of Homelessness grants									stand importance	
Impact on the customer/end user					maintain	regular contact		enoure ency under	stand importance	
Prevention of homelessness										
Partners / interdependencies										
Will require support of landlords and Governme	ent support and grant	funding								
Service Objective 2				-	bition link (sele prate ambitions	•	wn) - each objeo	ctive should contr	ibute to at least one o	
Deliver on Housing Enforcement Policy	Statutory requirement									
•			Support our most vulnerable residents of all ages							
				Bridge the gap and reduce inequalities						
Performance Measures						2024/25 7	2025 /26 Tanat			
	2020 / 21 Actual	RAG	2021/22 Target	2022/23 Target	2023/24 Target	2024/25 Target	2025/26 Target	Frequency	Polarity	

No. of cases resulting in a Prosecution or Civil Penalty Notice of a Landlord	0	Green	4	4	4	4	4	Annually	High
Projects / key activities to support the objective	1	cription of a	ny projects / key	pieces of wo	rk that will enable	you to meet the			
Project / activity name	Description						Proposed star	t date	Proposed end date
Issue Civil Penalty Notices/ Prosecutions	Contir	nue to build	-		prosecutions / CPI	Ns	2019/20		ongoin
explore the introduction of selective/additional licencing			As per agreed	l project plan			21/22		202
Potential barriers to achieving objective									
Description of barrier							Mitigating A	ctions	
Disruption to enforcement due to Covid 19							PPE and risk as		
Polical support/data supporting the introductio	on of selective licencing	7					none		
Impact on the customer/end user	<u> </u>	,							
Delays to problem resolution.									
Partners / interdependencies									
Legal Services, Planning, Landlords									
Service Objective 3				•	Ambition link (sele	•	wn) - each objeo	tive should contr	ibute to at least one of th
Eliminate Rough sleeping by 2025 as per GLA si	trateav				most vulnerable r		zes		
	in a tegy			Statutory re			500		
Performance Measures				Jotatatory re	quiteriterit				
Indicator	2020 / 21 Actual	RAG	2021/22 Target	2022/23 Targe	t 2023/24 Target	2024/25 Target	2025/26 Target	Frequency	Polarity
To halve the number of Rough Sleepers by	13	Green	14	10	_		0	Annually	Low
2022, and reduce to zero by 2025	15	C reen		10	7	3	Ŭ		
<i>i i</i>			ny projects / key	_	_	_	_		
2022, and reduce to zero by 2025 Projects / key activities to support the objectiv Project / activity name			ny projects / key	_	_	_	_	t date	Proposed end date
Projects / key activities to support the objection	ve (provide a brief des	cription of an	pers and partne	rs to ensure r	rk that will enable ough sleepers do r	you to meet the	objective) Proposed star		Proposed end date subject to ongoin
Projects / key activities to support the objectiv Project / activity name	ve (provide a brief des Description Continue to work wit streets and their tena	cription of an h rough slee	pers and partne stained. This inc	pieces of wo rs to ensure r ludes health i	rk that will enable ough sleepers do n nitiaves , debt ma	you to meet the	objective) Proposed star Already starte	d	
Projects / key activities to support the objective Project / activity name RS pathway to settled accommodation	ve (provide a brief des Description Continue to work wit streets and their tena mediation.	cription of an h rough slee	pers and partne stained. This inc	pieces of wo rs to ensure r ludes health i	rk that will enable ough sleepers do n nitiaves , debt ma	you to meet the	objective) Proposed star Already starte	d	Proposed end date subject to ongoin fundin subject to ongoin
Projects / key activities to support the objective Project / activity name RS pathway to settled accommodation RS access to training and employment	ve (provide a brief des Description Continue to work wit streets and their tena mediation.	cription of an h rough slee	pers and partne stained. This inc	pieces of wo rs to ensure r ludes health i	rk that will enable ough sleepers do n nitiaves , debt ma	you to meet the	objective) Proposed star Already starte	d d	Proposed end date Subject to ongoin fundin subject to ongoin
Projects / key activities to support the objective Project / activity name RS pathway to settled accommodation RS access to training and employment Potential barriers to achieving objective	ve (provide a brief des Description Continue to work wit streets and their tena mediation. Assist clients to becom	th rough sleet ancies are sum	pers and partne stained. This inc ependent by as	r pieces of wo rs to ensure r ludes health i sisting them t evicted	rk that will enable ough sleepers do n nitiaves , debt ma o access training a	you to meet the not return to the nagment and and employment	objective) Proposed star Already starte Already starte Mitigating A ed entrenched cl	d d Actions ients e.g. through	Proposed end date Subject to ongoin fundin subject to ongoin fundin RSI 2022/25 funding, and
Projects / key activities to support the objective Project / activity name RS pathway to settled accommodation RS access to training and employment Potential barriers to achieving objective Description of barrier	ve (provide a brief des Description Continue to work wit streets and their tena mediation. Assist clients to becom	th rough sleet ancies are sum	pers and partne stained. This inc ependent by as	r pieces of wo rs to ensure r ludes health i sisting them t evicted	rk that will enable ough sleepers do n nitiaves , debt ma o access training a Geek continuation j	you to meet the not return to the nagment and and employment	objective) Proposed star Already starte Already starte Mitigating A ed entrenched cl	d d Actions ients e.g. through	Proposed end date subject to ongoir subject to ongoir <t< td=""></t<>
Projects / key activities to support the objective Project / activity name RS pathway to settled accommodation RS access to training and employment Potential barriers to achieving objective Description of barrier Entrenched clients either refusing to go into acc	ve (provide a brief des Description Continue to work wit streets and their tena mediation. Assist clients to becon	th rough slee ancies are sum me more ind	pers and partne stained. This inc ependent by as nodation or get	pieces of wo rs to ensure r ludes health i sisting them t evicted	rk that will enable ough sleepers do n nitiaves , debt ma o access training a Seek continuation j vork with partner	you to meet the not return to the nagment and and employment funding for name agencies to prov	objective) Proposed star Already starte Already starte Mitigating A ed entrenched cl ide bespoke sup	d Actions ients e.g. through port for these clier	Proposed end date subject to ongoir fundir subject to ongoir fundir Subject to ongoir fundir RSI 2022/25 funding, and nts

We rely on intelligence provided by our partner agencies to help locate rough sleepers and to help persuade them to go into accommodation. Partner agencies include the Police, Clarion Housing, Faith in

Action, Merton Street Pastors, YMCA, Love Wimbledon and council teams such as Public Spaces, Parks, Environmental Patrol etc.

Service Objective 4				-	bition link (seleo prate ambitions		wn) - each objeo	ctive should contribut	e to at least oi	ne of the
Maximica Housing supply for residents in hou	sina noodo				ost vulnerable re		~~~			
Maximise Housing supply for residents in hou	sing needs						ges			
Performance Measures				Create a great	place to grow up	p and live in				
Indicator	2020 / 21 Actual	RAG	2021/22 Target	2022/23 Target	2023/24 Target	2024/25 Target	2025/26 Target	Frequency	Delority	
Successful Nominations to HA homes (let)	Not reported	Does Not	2021/22 Turget	2022/25 Talget	2023/24 Target	2024/25 Target	2023/20 Tanget	Frequency Annually	Polarity High	
	corporately	Apply	250	225	225	225	_	,	0	
Rent Deposit / Private Sector lettings	Not reported corporately	Does Not Apply	40	150	150	150	150	Annually	High	
Projects / key activities to support the objec	tive (provide a brief des	cription of an	ny projects / key	pieces of work t	hat will enable	you to meet the	objective)			
Project / activity name	Description						Proposed star	t date	Proposed en	d date
Greater collaboration with Future Merton	Maximise affordable	housing in th	e borough					ongoing		ongoing
Monitor Capital Letters Performance	monitor delivery of p	rivate sectors	s in line with ag	reed targets				2020/21		ongoing
Empty Homes	Consider pros and co	ns of implem	enting an Empt	y Homes Strateg	у.			2020/21		2022/23
Potential barriers to achieving objective										
Description of barrier							Mitigating A	Actions		
DDs somelige as with a sector stice server							enforce nominat	tions rights		
RPs compliance with nomination agreement										
RPs compliance with nomination agreement Impact on the customer/end user										
Impact on the customer/end user Reduced periods in Temporary Accommodation	on and improved suitabi	ility of proper	ties							
Impact on the customer/end user Reduced periods in Temporary Accommodation Partners / interdependencies	on and improved suitabl	ility of proper	ties							
Impact on the customer/end user Reduced periods in Temporary Accommodation	on and improved suitabl	ility of proper	ties							
Impact on the customer/end user Reduced periods in Temporary Accommodation Partners / interdependencies	on and improved suitabi	ility of proper	ties		=	•	wn) - each objec	ctive should contribut	e to at least or	ne of the
Impact on the customer/end user Reduced periods in Temporary Accommodation Partners / interdependencies Future Merton, GLA, Housing Associations Service Objective 5		ility of proper	ties	council's corpo	orate ambitions			ctive should contribut	e to at least of	ne of the
Impact on the customer/end user Reduced periods in Temporary Accommodatio Partners / interdependencies Future Merton, GLA, Housing Associations		ility of proper	ties	council's corpo Support our mo	orate ambitions			ctive should contribut	e to at least or	ne of the
Impact on the customer/end user Reduced periods in Temporary Accommodation Partners / interdependencies Future Merton, GLA, Housing Associations Service Objective 5		ility of proper	ties	council's corpo	orate ambitions			ctive should contribut	e to at least or	ne of the
Impact on the customer/end user Reduced periods in Temporary Accommodation Partners / interdependencies Future Merton, GLA, Housing Associations Service Objective 5 Diversify Shared Lives portfolio to include you		ility of proper	ties 2021/22 Target	council's corpo Support our me Continuously in	orate ambitions			ctive should contribut	e to at least or	ne of the
Impact on the customer/end user Reduced periods in Temporary Accommodation Partners / interdependencies Future Merton, GLA, Housing Associations Service Objective 5 Diversify Shared Lives portfolio to include you Performance Measures	ng people			council's corpo Support our me Continuously ir 2022/23 Target	orate ambitions ost vulnerable re mprove	esidents of all a	ges			ne of the
Impact on the customer/end user Reduced periods in Temporary Accommodation Partners / interdependencies Future Merton, GLA, Housing Associations Service Objective 5 Diversify Shared Lives portfolio to include you Performance Measures Indicator	ng people 2020 / 21 Actual Not reported corporately	RAG Does Not Apply	2021/22 Target	council's corpo Support our me Continuously ir 2022/23 Target Plan complete	orate ambitions ost vulnerable re mprove 2023/24 Target Plan complete	2024/25 Target	ges 2025/26 Target			ne of the
Impact on the customer/end user Reduced periods in Temporary Accommodation Partners / interdependencies Future Merton, GLA, Housing Associations Service Objective 5 Diversify Shared Lives portfolio to include you Performance Measures Indicator Go Live with portfolio for young people	ng people 2020 / 21 Actual Not reported corporately	RAG Does Not Apply	2021/22 Target	council's corpo Support our me Continuously ir 2022/23 Target Plan complete	orate ambitions ost vulnerable re mprove 2023/24 Target Plan complete	2024/25 Target	ges 2025/26 Target	Frequency		
Impact on the customer/end user Reduced periods in Temporary Accommodatio Partners / interdependencies Future Merton, GLA, Housing Associations Service Objective 5 Diversify Shared Lives portfolio to include you Performance Measures Indicator Go Live with portfolio for young people Projects / key activities to support the objec	ng people 2020 / 21 Actual Not reported corporately tive (provide a brief des	RAG Does Not Apply cription of an	2021/22 Target n/a ny projects / key	council's corpo Support our me Continuously ir 2022/23 Target Plan complete	orate ambitions ost vulnerable re mprove 2023/24 Target Plan complete	2024/25 Target	ges 2025/26 Target cobjective)	Frequency	Polarity	
Impact on the customer/end user Reduced periods in Temporary Accommodatio Partners / interdependencies Future Merton, GLA, Housing Associations Service Objective 5 Diversify Shared Lives portfolio to include you Performance Measures Indicator Go Live with portfolio for young people Projects / key activities to support the objec Project / activity name	ng people 2020 / 21 Actual Not reported corporately tive (provide a brief des Description	RAG Does Not Apply cription of an	2021/22 Target n/a ny projects / key	council's corpo Support our me Continuously ir 2022/23 Target Plan complete	orate ambitions ost vulnerable re mprove 2023/24 Target Plan complete	2024/25 Target	ges 2025/26 Target cobjective)	Frequency t date	Polarity	d date
Impact on the customer/end user Reduced periods in Temporary Accommodatio Partners / interdependencies Future Merton, GLA, Housing Associations Service Objective 5 Diversify Shared Lives portfolio to include you Performance Measures Indicator Go Live with portfolio for young people Projects / key activities to support the objec Project / activity name Housing Opportunities for Young People	ng people 2020 / 21 Actual Not reported corporately tive (provide a brief des Description	RAG Does Not Apply cription of an	2021/22 Target n/a ny projects / key	council's corpo Support our me Continuously ir 2022/23 Target Plan complete	orate ambitions ost vulnerable re mprove 2023/24 Target Plan complete	2024/25 Target	ges 2025/26 Target cobjective)	Frequency t date 2020/21	Polarity	d date
Impact on the customer/end user Reduced periods in Temporary Accommodatio Partners / interdependencies Future Merton, GLA, Housing Associations Service Objective 5 Diversify Shared Lives portfolio to include you Performance Measures Indicator Go Live with portfolio for young people Projects / key activities to support the objec Project / activity name Housing Opportunities for Young People Potential barriers to achieving objective	ng people 2020 / 21 Actual Not reported corporately tive (provide a brief des Description	RAG Does Not Apply cription of an	2021/22 Target n/a ny projects / key	council's corpo Support our me Continuously ir 2022/23 Target Plan complete	orate ambitions ost vulnerable re mprove 2023/24 Target Plan complete that will enable	2024/25 Target you to meet the	ges 2025/26 Target 2025/26 Target Proposed star Mitigating A	Frequency t date 2020/21	Polarity Proposed en	d date
Impact on the customer/end user Reduced periods in Temporary Accommodation Partners / interdependencies Future Merton, GLA, Housing Associations Service Objective 5 Diversify Shared Lives portfolio to include you Performance Measures Indicator Go Live with portfolio for young people Projects / key activities to support the object Project / activity name Housing Opportunities for Young People Potential barriers to achieving objective Description of barrier	ng people 2020 / 21 Actual Not reported corporately tive (provide a brief des Description	RAG Does Not Apply cription of an	2021/22 Target n/a ny projects / key	council's corpo Support our me Continuously ir 2022/23 Target Plan complete	orate ambitions ost vulnerable re mprove 2023/24 Target Plan complete that will enable	2024/25 Target you to meet the	ges 2025/26 Target 2025/26 Target Proposed star Mitigating A	Frequency t date 2020/21	Polarity Proposed en	d date
Impact on the customer/end user Reduced periods in Temporary Accommodation Partners / interdependencies Future Merton, GLA, Housing Associations Service Objective 5 Diversify Shared Lives portfolio to include your Performance Measures Indicator Go Live with portfolio for young people Projects / key activities to support the object Project / activity name Housing Opportunities for Young People Potential barriers to achieving objective Description of barrier Lack of Shared Lives carers	ng people 2020 / 21 Actual Not reported corporately tive (provide a brief des Description	RAG Does Not Apply cription of an	2021/22 Target n/a ny projects / key	council's corpo Support our me Continuously ir 2022/23 Target Plan complete	orate ambitions ost vulnerable re mprove 2023/24 Target Plan complete that will enable	2024/25 Target you to meet the	ges 2025/26 Target 2025/26 Target Proposed star Mitigating A	Frequency t date 2020/21	Polarity Proposed en	d date
Impact on the customer/end user Reduced periods in Temporary Accommodation Partners / interdependencies Future Merton, GLA, Housing Associations Service Objective 5 Diversify Shared Lives portfolio to include your Performance Measures Indicator Go Live with portfolio for young people Projects / key activities to support the object Project / activity name Housing Opportunities for Young People Potential barriers to achieving objective Description of barrier Lack of Shared Lives carers Impact on the customer/end user	ng people 2020 / 21 Actual Not reported corporately tive (provide a brief des Description	RAG Does Not Apply cription of an	2021/22 Target n/a ny projects / key	council's corpo Support our me Continuously ir 2022/23 Target Plan complete	orate ambitions ost vulnerable re mprove 2023/24 Target Plan complete that will enable	2024/25 Target you to meet the	ges 2025/26 Target 2025/26 Target Proposed star Mitigating A	Frequency t date 2020/21	Polarity Proposed en	d date

People

- 31 staff (23 permanent and 8 agency staff)
- 2.31 days sickness per employee (rolling period) Permanent staff
- BAME staff 35% non BAME 56% not known 9% (permanent)
- Age Range of Employees (permanent)
 - 30 & Under 8.70%, 40 50 17.39%, 50 60 52.2%, Over 60 21.7%

The Head of Housing is retiring and and interim Head of Housing has been appointed for 6 months. This may impact future workforce and team planning.

Workforce planning – the department has an ageing workforce, with many long serving members of staff, which brings a risk that when key staff leave, it may be difficult to fill their roles. Succession planning is vital to ensure we are confident that plans are in place to grow our own, through development, mentoring, apprentices, training etc. or recruiting pro-actively to ensure key roles. 5 posts are funded via MHCLG grants, which are subject to review and renewal. Currently some of these grants are single year and therefore forward planning , assessing delivery options and service continuity planning is restricted.

Recruitment and retention – It is becoming increasingly difficult to recruit to Housing Options Advisor posts and Housing Enforcement / Environmental Health officers.

Morale, health and wellbeing – Sickness levels in the department are significantly below the corporates target of 7 days per FTE. Public Health are responsible for rolling out the Healthy Workplace programme throughout the Council. Regular updates on action arising from the staff survey are provided to staff through annual staff seminar, Director Briefings and divisional meeting.

Leadership – The leadership of the department is key to the successful implementation of this plan.

The key issues faced include:

- Specialist / hard to recruit posts
- Discuss, engage and consult on all aspects of service delivery and planning
- Managing sickness levels
- Ensuring all staff have the right IT skills to utilise our IT fully and to support of flexible and home working.

Technology

The Housing Needs service has completed the procurement of a new hosted Housing System and this is being delivered by Home Connections and is ongoing. This has the full support of IT. The new system combines three systems into one - incorporating the Home Connections Choice Based Lettings and Hope systems and the Housing Register and Temporary Accommodation functionality from Capita Housing. This has been on the IT implementation plan.

Our Housing Enforcement team use M3PP. The lead department for this is E&R Shared Regulatory Services. The system moved to a cloud-based environment last year, provided by Northgate. The system will upgrade to the latest iteration, Assure.

housing documents have been scanned and will be placed onto share point. Post scanning to be implemented.. The service will contribute its priorities for mobile and remote working, that enables greater efficiency in completion of processes and procedures.

Service improvement

The Housing Team is currently in the midst of the largest ever change to work processes and procedures. We have worked with the Business Improvement Team in order to map our processes for the existing workflow. Will continue to engage and seek their support to process map how we work with the new technology, with regards to the both Home Connections and Sharepoint.

The new Home Connections system with provide an improved customer experience by the use of on-line forms and a customer portal. Additionally, the implementation of this new technology should bring improved service delivery and benefit customers and staff.

We are currently working through a procurement process for HIA for the DFG that is due for completion 2022.

Financial Summary

The housing needs and enabling service also encompasses prevention, rough sleepers and temporary accommodation. There are many challenges in this service such as the increase in demand for temporary accommodation and availability of properties in the borough. It is expected that the budget pressures experience during the current financial year will continue in future years until additional funding is identified either nationally or locally and more properties becomes available in the borough. Financial pressures is further compounded by the COVOID-19 restrictions which has affected the services' ability to effectively preform all its duties around Homes in Multiple Occupations and the licencing thereof.

		DEPART	MENTAL BUDG	ET AND RESOU	RCES				2022/23 Expenditure 2022/23 Income
Revenue £'000s	Final Budget 2020/21	Actual 2020/21	Budget 2021/22	Forecast Variance 2021/22 P8	Budget 2022/23	Budget 2023/24	Budget 2024/25	Budget 2025/26	Employees
Expenditure	5,547	8,137	6,548	2,475	6,470	6,532	6,593	6,657	■Premises
Employees	1,515	1,497	1,457	5	1,471	1,472	1,472	1,473	
Premises	63	68	64		65	66	67		
Transport	30	19	31	(16)	31	32	32	33	■Transport
Supplies & Services	172		220		223	226	230	233	
Transfer Payments	696	1,876	530		3,713	3,769	3,825	3,883	
3rd party payments	2,661	4,055	3,815	1,165	530	530	530		Supplies & Services
Transfer Payments Support services	0	0	0	0	0 369	0	0 369		
Depreciation	342 68		363 68		369	369 68	369		Transfer Payments Reimbursements
Revenue £'000s	Final Budget 2020/21	Actual 2020/21	Budget 2021/22	Forecast Variance 2021/22 P8	Budget 2022/23	Budget 2023/24	Budget 2024/25	Budget 2025/26	Gustomer & client receipts
Income	3,058	5,124	2,609	2,123	2,609	2,610	2,609	2,610	
Government grants	585	1,687	136		136	136	136	136	Transfer Downant
Reimbursements	2,108	2,978	2,108		2,108	2,108	2,108	2,108	■Transfer Payments
Customer & client receipts	365	459	365	53	365	365	365	365	
Recharges	0	0	0	0	0	0	0	0	Support services
Reserves	0		0	0	0	0	0	0	
Capital Funded	0		0	0	0	0	0	0	
Council Funded Net Budget	2,489	3,013	3,939	352	3,861	3,922	3,984	4,047	
Capital Budget £'000s	Final Budget 2020/21	Actual 2020/21	Budget 2021/22	Forecast Variance 2021/22 P8	Budget 2022/23	Budget 2023/24	Budget 2024/25	Budget 2025/26	Summary of major budget etc. changes 2022/23
Disabled Facilities Grant		589	1,212	-	827	827	520	280	
LD Affordable Housing		0	0	0	1,533	145	0	0	
– – –			Ŧ	-	.,		Ţ	Ŧ	
<u> </u>									Service expects that grant allocations will continue
Q									
Ō									
									2023/24
N	0	589	1,212	0	2,360	972	520	280	Service expects that grant allocations will continue
70									
									2024/25
									Service expects that grant allocations will continue
									2025/26

Service Manager:	Anthony Hopkins		Cabinet Member:	Councillor Brenda Fra	ser
		Overview of	the service	•	
profile projects that h service and to suppor	ave received national atter t the objectives of the Cour	orming and low cost service. It has some of the hi ntion. It is a statutory service governed by the 196 ncil by delivering excellent customer service in all hem at the forefront of library technology; make	54 Public Libraries and that it does; integrating	Museums Act. The service g services and providing a	aims to remain a high performing and low c
		Merton's	ambitions		
		Support our most vulner	able residents of a	all ages	
		Maintain a clean an	d safe environme	nt	
		Create a great place t	o grow up and live	e in	
		Build resilient	communities		
		Bridge the gap and	reduce inequalitie	s	
		Continuous	•		
		What do we	/ /		
Custo	mer Insight	Data and intelligence	National / Regior	nal policy implications	Working to be London's Best Council
The last customer sur	vey was conducted in	Usage of Merton's libraries has seen a steady	There a number of na	tional and regional policy	Merton's Library & Heritage Service has
November 2019 and µ	performance is	increase year-on-year. In 2006 only 18% of the	documents that have	implications for the	played an important role in making Mertor
summarised as follow	s:	resident population regularly used their library	service. The main doc	uments to note are:	great place to live, work and study and are
		service and this has now increased to 36% in			important service as highlighted in the rece
		March 2020. Figures have dropped off a little	- Public Libraries & M		Your Merton consultation. It does this by
	h 97% of respondents	due to the current Covid-19 pandemic and the		-	working in a collaborative manner and in
rating the library as v increase on the previo		enforced closure of buildings. Whilst online services such as e-books and online reference	In England' - DCMS co strategy for public libi	,	delivering on corporate objectives. The objectives in this Service Plan are aligned t
•	s were satisfied with the	materials have seen a significant increase in	- 'Libraries Covid-19 R	-	making Merton's Library & Heritage Service
	ice they experienced with	their usage they are a small but increasing	Libraries Connected		an important part of the Council's ongoing
	good/good, a 4% increase	element of the overall service offering.	- 'Levelling Up Our Co	mmunities' - Dannie	continuous improvement plans and all
since the previous sur			Kreuger MP. The repo		objectives sit within the strategic themes of
- 95% respondents rai		66% of Merton residents are library members		r community and high	the Council's business planning documents
-	lood, up from 91% since	and usage is at its highest amongst children	street recovery.	, 5	, , ,
		and young people. Diversifying the service offer	,		The impact of the Covid-19 pandemic has
the last survey.		and young people. Diversifying the service offer			The impact of the covia 15 panaenne has

libraries to be a safe place with 95% of increasing usage. A focus is also on improving respondents rating the safety of the library as the way that services report the impact of what very good/good, an increase of 4% from the they provide and demonstrating how they previous survey. impact on wider agendas such as health, - 83% of respondents rated the choice of books community resilience and employability. as very good/good, a 6% increase in satisfaction since the last survey. - 100% of respondents were satisfied with staff helpfulness with 96% rating it as very good/good, a 2% increase from the previous survey. - 88% of all respondents said that the library had helped them in some way, a 20% increase since the previous survey. The service is highly regarded and receives more compliments than complaints in an τ average year. The main areas for complaint are ۵Ū ge usually regarding public toilet and IT facilities. N Libraries hold a unique place within the community as a public space that is open to all. N Where customers cannot make it to libraries a Home Visits Library Service provides books and other materials to people's homes. Increasingly Library Connect (pop-up library solution) is also used as a way of engaging with underrepresented groups. Residents from BAME backgrounds make the most effective use of libraries with high proportions in particular of Asian and Black British people.

Impact on the way that customers have traditionally accessed services . During lockdowns the service played an important role in supporting the Council's community response to the pandemic including playing an active role in the Community Response Hub, Shielding Service and food distribution. The partnerships developed during this work has enabled new projects to be developed, which are outlined in the Delivery Plan. The service also has trained and knowledgeable staff available to support any additional corporate pressures with regards to the Covid-19 response, should they be needed.

	Where are we now?	
Objectives from the last service plan refresh:	Progress made against objectives:	Close / carry forward?
Continue to develop partnership approach to delivering services in libraries. Increase health partnerships and lead on key actions agreed within the C&H TOM relating to prevention.	Enhanced suite of health services available in libraries and delivering prevention programs in partnership with local organisations.	Carry forward
Promote the Heritage Strategy and increase community participation in heritage activities. Continue to draw in external funding, improve income streams and undertake work to revise the Heritage Strategy.	Consultation has been completed and the new Heritage Strategy has been published. Some additional funding bids have been approved and more are in the process of being developed	Carry forward
Continue to enhance the new library management system and make improvements to the customer website and app. Procure and install new self-service technology in 2021.	New library management system has been implemented along with some new technological developments including the library customer app. A further development of customer facing services is expected to be released in 2022. Self-service technology has been procurred and implemented. Libraries Plus technology is currently being piloted at 4 branch libraries before the new self-service offer is launched in April 2022.	Carry forward
Continue to develop the Schools and Libraries Membership schemes for primary and high schools. Deliver the Arts Council England funded 'Project Sense' to enhance the offer for SEND children and to make physical improvements to the children's libraries at all sites.	Libraries and Schools Membership Scheme is embedded across all primary, SEND and high schools and digital elements of the offer are being expanded. The majority of the 'Project Sense' project deliverables have been achieved but some activity elements have been delayed due to the impact of the pandemic.	Carry forward

Undertake customer surveys to gain user views and consult on any significant changes to service delivery. Continue to develop e-marketing services and undertake promotional activities such as Library Connect.	Customer Survey completed in October 2019 and showed high levels of customer satisfaction. Consultation has also recently been completed regarding developing the new Heritage Strategy. Online resources and e-marketing has been enhanced throughout the pandemic and further work is currently being undertaken to develop personalisation elements linked to customer accounts as part of the library services platform project. Review of promotional materials and web content also ongoing.	Carry forward
Implement agreed savings from the rollout out of coffee shops in libraries and further develop income sources such as Merton Arts Space whilst identifying new opportunities.	The service achieved its increased income targets for 2020/21 and had a good plan of activity for the following year. The pandemic has had an impact on income collection but this is slowly starting to recover and new opportunities are being developed to increase income collection.	Carry forward
Increase volunteer numbers and skills in supporting customers with more complex IT needs and promote 'channel shift' to online services.	Volunteer review completed and new roles drawn up to reflect current needs. Volunteer policies and procedures have also been revised. Ongoing work is being undertaken to further support residents into improving their digital skills.	Carry forward
Embed the new security services contract in libraries and monitor performance of the contract so that security guards play an active role in supporting services.	New contractor started in April 2020. Ongoing monitoring of performance continues. Changing in guarding arrangements linked to Libraries Plus rollout is scheduled for April 2022.	Close
Progress redevelopment opportunities for West Barnes Library and work collaboratively with partners to look at potential opportunities for other sites.	West Barnes Library redevelopment plans are being progressed subject to adequate resources being made available to project manage the procurement. Other integration opportunities regarding libraries with other services continues. Merton Arts Space has been a particular success in drawing in new audiences and developing the boroughs cultural offer.	Carry forward

			How	will we get th	ere?						
Service Objective 1				-	nbition link (sel corporate ambi		own) - each ob	jective should contrib	ute to at least one of		
Covid-19 Recovery Planning				Build resilient	communities						
				Bridge the ga	o and reduce in	equalities					
				Statutory requirement							
Performance Measures											
Indicator	2020 / 21 Actual	RAG	2021/22 Target	2022/23 Target	2023/24 Target	2024/25 Target	2025/26 Target	Frequency	Polarity		
Visitor figures	153,849	Red	1,200,000	1,200,000	1,200,000	1,200,000	1,200,000	Monthly	High		
No. of people accessing library by borrowing item or using a peoples network terminal at least once in previous 12 months	28,761	Red	56,500	56,500	56,500	56,500	56,500	Monthly	High		
Active volunteers in libraries (rolling 12 month fig)	37	Red	230	230	230	230	230	Monthly	High		
Projects / key activities to support the obje	ective (provide a brief a	lescription o	f any projects / k	/ key pieces of work that will enable you to meet the objective)							
Project / activity name	Description						Proposed star	t date	Proposed end date		
Library Opening Hours	Configure library ope	ning hours t	o odopt new Lib	raries Plus tech	nology			Oct-21	Apr-		
Library Income	Analyse the impact o	f library inco	me and develop	plans for trying	to regain incor	ne somewhere		Mar-			
Site Reconfigurations	Configure library buil in using them							Apr-21	Ongo		
Potential barriers to achieving objective											
Description of barrier							Mitigating	Actions			
Further national or local pandemic restriction	ns				•		-	fety colleagues to ensu f any closures and miti	-		
Customer confidence in using the spaces					oactive marketi rvices provided	ng and engager	nent plans to de	emonstrate the safety o	of the spaces and the		
Impact on the customer/end user											
Recovery of services to levels that customers	are used to pre-pande	emic whilst a	lso developing n	ew approaches	to service delive	ery					
Partners / interdependencies	• •					-					
The plans are dependent upon Public Health,											

Service Objective 2					nbition link (sel corporate ambi	•	own) - each ob	jective should contribu	ite to at least one		
Improving residents health outcomes with a	particular focus on the	most vulner	able in our	Support our n	nost vulnerable	residents of all	ages				
communities				Bridge the gap and reduce inequalities							
				Build resilient communities							
Performance Measures											
Indicator	2020 / 21 Actual	RAG	2021/22 Target	2022/23 Target	2023/24 Target	2024/25 Target	2025/26 Target	Frequency	Polarity		
% of participants reporting positive impact											
on their health and wellbeing as a result of	Not reported	Does Not	Not applicable	60%	65%	70%	70%	Annually	High		
attending a health focussed session	corporately	Apply	Not applicable	00%	05%	70%	70%	Annually	i ligii		
Number of health sessions delivered in	Not reported	Does Not	Not applicable	360	360	360	360	Annually	High		
libraries	corporately	Apply		500	500	300	500				
Number of health partnerships developed	Not reported corporately	Does Not	Not applicable	10	11	12	12	Annually	High		
Projects / key activities to support the obje		Apply	any projects / k	l	rk that will one	hla vau ta maat	the objective)				
Project / activity name	Description	escription of	uny projects / K	ey pieces of wo	irk that will end	ole you to meet	Proposed star	t data	Proposed end da		
Prevention offer	Continue to enhance	the health nr	evention offer i	n libraries wor	king collaborativ	vely with	Floposed star	Apr-19	Ma		
	partners. Improve tec				-						
	Mind Space health an		-	-		5. Edunen new					
Campaigns and Events	Ensure that key public		ages and event	s are well prom	noted and delive	ered both		Apr-19	Ong		
	online and in libraries	i									
Information Offer	Ensure that there are Deliver training to en:	-				gh libraries.		Apr-19	Ong		
Potential barriers to achieving objective											
Description of barrier							Mitigating	Actions			
Restrictions on access to using libraries and l	limits on events			0	Continue to close	ely follow and a	oply governmen offe	rt guidance. Use other c r	hannels to deliver		
Capacity amongst health colleagues to supp	ort programmes				Set out cl	ear and realistic	objectives that	take into account pote	ential scenarios		
Impact on the customer/end user											
Improved health and wellbeing of customers	and better joined up a	pproach to p	romoting health	n services in the	e borough						
Partners / interdependencies	-										

Service Objective 3							lown) - each ob	jective should contribu	ute to at least one	e of	
				the council'	s corporate ambi	itions					
ncrease community participation in herit	age services and raise aw	areness amo	ngst residents	Create a gre	at place to grow	up and live in					
of Merton's rich heritage.				Build resilient communities							
Performance Measures											
Indicator	2020 / 21 Actual	RAG	2021/22 Target	2022/23 Targe	et 2023/24 Target	2024/25 Target	2025/26 Target	Frequency	Polarity		
Merton Memories web visits	Not reported	Does Not	Natangliashla	52,000	56,000	60,000	60,000	Monthly	High	_	
	corporately	Apply	Not applicable	52,000	56,000	60,000	60,000				
Heritage Centre volunteer numbers	Not reported	Does Not	Not applicable	30	22	32	32	Monthly	High		
	corporately	Apply	Not applicable	50	32	32	32				
Projects / key activities to support the o	bjective (provide a brief a	lescription of	any projects / k	ey pieces of w	ork that will ena	ble you to meet	the objective)				
Project / activity name	Description						Proposed star	t date	Proposed end da	ate	
Heritage Strategy	Publ	ish the new s	strategy and mor	nitor the deliv	very action plan.			Jan-21	D	Dec-25	
Community Involvement	Increase volunteering	ng numbers f	or heritage servi	ices and incre	ase community p	participation in		Apr-21	M	/ar-23	
			service	es							
Funding	Continue to app	ly for extern	al funding to imp	prove the ser	vices available fo	r residents		Apr-21	On	ngoing	
Potential barriers to achieving objective											
Description of barrier							Mitigating	Actions			
Limited resources to deliver outcomes					Apply for external Council resources	funding to sup	oort projects an	d be clear on what can	be delivered with	finite	
Impact on the way customers access serv	ice due to pandemic			Expand digital channels further and develop marketing and engagement plans to support the							
Impact on the customer/end user											
Increased access and understanding of th	e borough's rich heritage										
										-	

Service Objective 4				-	-	•	lown) - each ob	jective should contribu	ute to at least one of		
· · · · · · · · · · · · · · · · · · ·					corporate ambi						
Improving residents economic and employme	ent prospects				nost vulnerable		ages				
				Bridge the gap and reduce inequalities Create a great place to grow up and live in							
				Create a grea	t place to grow	up and live in					
Performance Measures			2024 /22 7	2022/22 7	2023/24 Target	2024/25 7	2025 /26 7-1-1	1-	- • •		
Indicator	2020 / 21 Actual	RAG	2021/22 Target	2022/23 Target	2023/24 Target	2024/25 Target	2025/26 Target	Frequency	Polarity		
Number of employability events /	Not reported	Not Yet	Neteralizable	96	0.0	00	06	Annually	High		
workshops delivered	corporately	Known	Not applicable	90	96	96	96				
Number of participants attending IT training	Not reported	Not Yet		1050				Annually	High		
sessions	corporately	Known	Not applicable	1850	1900	1950	1950				
% of participants reporting improved skills	Not reported	Not Yet						Annually	High		
as a result of attending an employability	corporately		Not applicable	80%	80%	80%	80%				
and / or IT session		Known									
Projects / key activities to support the object	ctive (provide a brief a	lescription of	any projects / ke	ey pieces of wo	ork that will ena	ble you to meet	the objective)				
Project / activity name	Description						Proposed star	t date	Proposed end date		
Adult Learning offer	Enhance the ad	ult learning o	offer in libraries	working collab	oratively with a	ll partners		Apr-19	Mar-2		
Library Space	Reconfigure space	e to facilitate	residents in thei	r search for ne	ew employment	or to reskill.		Apr-21	Mar-2		
	Develop more servic	es in partner	ship with other o	organisations t	o support this a	ind launch new					
Digital Offer	Enhance the digital o	offer through	libraries and pro	ovide focussed	support sessior	ns for residents		Sep-20	Mar-2		
	to get	online. As pa	rt of this provide	an IT equipm	ent loan scheme	е.					
Potential barriers to achieving objective							•				
Description of barrier							Mitigating	Actions			
Capacity to be able to host events / activities				Be clear with partners what can be hosted. Reconfigure spaces where necessary							
Funding to deliver anticipated changes				Be	e clear on what a	can be delivered	l within existing	budgets and apply for	external funding whe		
				ac	lditional funds a	ire required					
Impact on the customer/end user											
Improved range of services available to help	improve residents eco	nomical and	educational outo	omes							
Partners / interdependencies											

Service Objective 5				Corporate Ar	nhition link (sel	act from drop d	own) - each obi	ective should contribu	its to at least one of		
Service Objective 5				-	corporate ambi		owiij - each obj		le to at least one of		
Enhance the Library & Heritage Service digite	al offer			Continuously	•	10115					
Lindice the Library & Henrage Service aga					t place to grow	up and live in					
					Support our most vulnerable residents of all ages						
Performance Measures											
Indicator	2020 / 21 Actual	RAG	2021/22 Target	2022/23 Target	2023/24 Target	2024/25 Target	2025/26 Target	Frequency	Polarity		
Number of visitors accessing the library service online	236,897	Green	240,000	250,000	260,000	270,000	270,000	Monthly	High		
Number of e-book / e-magazine items borrowed	New indicator for 2021-22	Does Not Apply	100,000	112,000	125,000	135,000	135,000	Monthly	High		
% of self-service transactions	85%	Red	97%	97%	97%	97%	97%	Monthly	High		
Projects / key activities to support the obje	ctive (provide a brief de	escription of	any projects / k	ey pieces of wo	ork that will ena	ble you to meet	the objective)	·			
Project / activity name	Description						Proposed start	date	Proposed end date		
Self-Service libraries	Implement new self-se	ervice offer a	and provide staf	fless library of	fer at the 4 bran	ch libraries		Jan-21	Jun-22		
Library Services Platform Merton Memories	Launch and further de	evelop the LS	P to provide an	enhanced cust	omer online exp	perience		Jan-21	Ongoing		
Merton Memories	Enhance the Merton N	Memories we	ebsite and conti	nue to provide	more content c	online		Apr-21	Ongoing		
Potential barriers to achieving objective							·•				
Description of barrier							Mitigating J	Actions			
Budgetary constraints to implement new sys	stems			En	nsure that budge	ets are profiled o	and in place. The the Capital Pro		re currently included in		
Capacity to maintain and improve systems in	ncluding independencie	s with other	departments		Be clear on reso	ources required o	and ensure that a Plans	all projects are incorpo s	rated into IT Delivery		
Supplier dependencies				E	Ensure robust co	ontract managei	ment is in place v performa		ce penalties for under		
Impact on the customer/end user											
Maintain access to library buildings whilst de	eveloping new technolo	gical platfor	ms to improve t	he customer ex	<i>(perience</i>						
Partners / interdependencies											
The projects highlighted rely on close collabo	oration with internal an	d external IT	providers								

Service Objective 6				Corporate Ambition link (select from drop down) - each objective should contribute to at least one of							
				the council's	corporate ambit	tions					
Children and young people's offer				Create a grea	at place to grow ι	up and live in					
				Bridge the ga	ap and reduce ine	equalities					
				Continuously improve							
Performance Measures											
Indicator	2020 / 21 Actual	RAG	2021/22 Target	2022/23 Target	2023/24 Target	2024/25 Target	2025/26 Target	Frequency	Polarity		
Number of schools participating in Schools and Libraries Membership Scheme	Not reported corporately	Does Not Apply	Not applicable	46	46	46	46	Annually	High		
% of Merton school children regularly accessing library services	Not reported corporately	Does Not Apply	Not applicable	72%	74%	76%	76%	Annually	High		
Number of SEND tailored events and activities delivered	Not reported corporately	Does Not Apply	Not applicable		168	168	168	Annually	High		
Projects / key activities to support the object	c tive (provide a brief d	escription of	any projects / ke	ey pieces of wo	ork that will enat	ble you to meet	the objective)				
	Description						Proposed start	t date	Proposed end date		
	Enhance space availab support with their edu			ple for studyir	for studying and provide services to			Sep-20	Ongoing		
Schools and Libraries Membership Scheme	Provide a membership enhance the digital as		ment offer for a	Ill Merton scho	ool children. Refi	ine the offer to		Sep-20	Ongoing		
	,										
Project Sense	Complete activities ou for SEND children and			l project and c	continue to impro	ove the offer		Apr-20	Ongoing		
Project Sense	Complete activities ou			l project and c	continue to impro	ove the offer		Apr-20	Ongoing		
Project Sense	Complete activities ou			l project and c	continue to impro	ove the offer	Mitigating		Ongoing		
Project Sense Potential barriers to achieving objective	Complete activities ou				·		5 5				
Project Sense Potential barriers to achieving objective Description of barrier	Complete activities ou			Co	·	nce engagement	plans with scho	Actions			
Project Sense Potential barriers to achieving objective Description of barrier Take up from schools	Complete activities ou			Co Or Be	ontinue to enhan Ingoing marketing	nce engagement ng and engagem can be delivered	plans with scho ent plans	Actions	dback given		
Project Sense Potential barriers to achieving objective Description of barrier Take up from schools Customer confidence in accessing spaces	Complete activities ou			Co Or Be	ontinue to enhan Ingoing marketin e clear on what c	nce engagement ng and engagem can be delivered	plans with scho ent plans	Actions ools and act on any feed	dback given		
Project Sense Potential barriers to achieving objective Description of barrier Take up from schools Customer confidence in accessing spaces Funding	Complete activities ou for SEND children and	l young peopl	le	Co Or Be sh	ontinue to enhan Ingoing marketin e clear on what c	nce engagement ng and engagem can be delivered	plans with scho ent plans	Actions ools and act on any feed	dback given		

People

The Library & Heritage Service has a comparable gender make up to other parts of the Council but is lower than most services in terms of overall age. Staff development will focus on providing staff with the skills in order to progress either through the service or develop transferable skills to make them more employable. Significant training will put into place for library staff to support the anticipated digital and operational changes highlighted in the Delivery Plan. A long standing developmental need of the service is to continue to improve staff commercial skills and this has been further highlighted due to the anticipated income challenges of the next few years.

All staff have now moved across to using Office 365 and ongoing support and training is required for some staff. The majority of staff work solely frontline but are all now set up to be able to work remotely should they need to. The Service operates 7 public libraries and a Heritage and Local Studies Centre. Some adaptations to the buildings will be required and are included in future capital plans to modernise the service offering and to adapt to resident feedback through exercises such as Your Merton. Plans to redevelop the West Barnes Library site are currently under way subject to appropriate resourcing being allocated to manage the project.

Technology

Page 281

All staff computer solutions have recently been upgraded and are fit for purpose for the foreseeable future. The most significant changes will focus on our customer facing technology and in particular the implementation of new self-service technology and staffless libraries. There is also ongoing work to enhance the customer facing online offer. The majority of IT projects identified are included in the Capital Funding programme and IT resources have been agreed. Mind Space digital elements are currently being developed in consultation with IT and procurement colleagues.

Service improvement

Consideration for further enhancing the services processes focusses on the digital elements identified and improving the commercial skills of staff to generate additional income.

The service currently shares a number of its ICT elements such as the Library Management System with other authorities as part of The Libraries Consortium (TLC). It also shares some procurement contracts with other authorities too. It has explored further shared service options and presented various options for outsourcing previously. The decision of previous reviews was to continue to maintain the service in house and considering the additional volatility in the outsourced library market at present it is recommended that the service continues to be delivered by an in house team. The service will continue to explore options to share services to improve outcomes and efficiencies for residents.

Financial Summary

Merton has one of the most effective library services in London. Due to the current pandemic a number of the income generation elements such as hire of spaces and PC printing have had a negative impact on budgets. In order to achieve a balanced budget libraries will need to work creatively to attempt to bring people back into using the spaces, which is a challenge facing many sectors. Further deployment of technology will also enable the service to work in a more efficient way and as outlined in future savings plans.

		DEPARTM	IENTAL BUDGE	ET AND RESOU	RCES			_	2022/23 Expenditure 2022/23 Income	
Revenue £'000s	Final Budget 2020/21	Actual 2020/21	Budget 2021/22	Forecast Variance 2021/22 P8	Budget 2022/23	Budget 2023/24	Budget 2024/25	Budget 2025/26	Employees	
Expenditure	3,591	3,683	3,626	14	3,651	3,687	3,723	3,761		
Employees	1,139	1,113	1,138		1,156	1,156	1,156	1,156	Premises	
Premises	523	595	523		536	544		560		
Transport	4	0	4		4	4	4	4	Transport	
Supplies & Services 3rd party payments	586 35	581 0			563 36	591 37				
Transfer payments	0	0	0		30		0	38		Reimbursements
Support services	683	773	725		733	733		733	Supplies & Services	teimbursements
Depreciation	621	621	621		621	621	621	621		
Revenue £'000s	Final Budget 2020/21	Actual 2020/21	Budget 2021/22	Forecast Variance 2021/22 P8	Budget 2022/23	Budget 2023/24	Budget 2024/25	Budget 2025/26	Grid party payments	Customer & client receipts
Income	460	268	426		438	498	498	498	Transfer payments	
Government grants Reimbursements	0	58 36	0	(00)	0	0	0	0		
Customer & client receipts	119 341	36 173				85 413	85 413	85 413	Support services	
Recharges	0	0	341			413	413	413		
Reserves	0	0	0	0		0	0	0		
Capital Funded Council Funded Net Budget	0	0	0			0	0	0	Depreciation	
Council Funded Net Budget	3,131	3,416	3,200	32	3,213	3,189	3,225	3,263		
Capital B (dget £'000s	Final Budget 2020/21	Actual 2020/21	Budget 2021/22	Forecast Variance 2021/22 P8	Budget 2022/23	Budget 2023/24	Budget 2024/25	Budget 2025/26	Summary of major budget etc. changes	
Libraries Eukengs		0	0	-	0	0	200			
Libraries I		174	200	0	140	0	0	350		
N										
									1	
									Revenue savings of £60k	
	0	174	200	0	140	0	200	410	2023/24	
									Capital: Library Management System £140k.Bevenue includes savings of £60k.□	
									2024/25	
									2025/26	

Service Manager:	Anthony Hopkins		Cabinet Member:	Councillor Brenda Fra	ser
		Overview of	the service		
-		oroviding high quality and sustainable adult learn ch: commissioning provision to the best providers			
The service aims to rea opportunities to devel		e borough by focussing investment on those most	t socially and / or econc	omically disadvantaged wh	nilst providing a broad range of learning
		Merton's a	ambitions		
		Support our most vulner	able residents of a	ll ages	
		Maintain a clean an	d safe environmer	nt	
		Create a great place t	o grow up and live	e in	
		Build resilient			
		Bridge the gap and		c	
				5	
		Continuous			
		What do we	need to do?		T
Custor	ner Insight	Data and intelligence	National / Region	al policy implications	Working to be London's Best Council
learners. Learner feed	ion is gathered from all back is very high with teaching and learning as	1,843 learners enrolled on adult learning courses in the last academic year. This figure is expected to increase as services are redesigned to support residents to learn new skills in response to the Covid-19 pandemic. The service	grants to provide its p 2019/20 academic yec grants are now admin		Merton's Adult Learning service has transformed since becoming a commissioni service in 2016. It now provides excellent value for money, has a curriculum that addresses residents skills needs and provide
2019 was rated as 'Go		has also been successful in receiving additional grant funding from the Greater London	ESFA for any learners w London area.		excellent outcomes for learners.
Education Inspection H comments that:	ramework. Ofsted	Authority (GLA)to deliver new provision.	The main policy docun	nents for the sector are:	The recently agreed strategic objectives set out the ambition for the service. As part of
	e of benefits from their e subjects they study.	The new strategic objectives for the service were agreed by Cabinet in January 2020 and they align with the emerging themes of the	• 'Skills for Londoners' London Authority	Strategy' - Greater	improvement plans the service has a Quali Improvement Plan (QIP) with its providers that sets out plans for continuous
Those facing social iso	lation build their self-	Your Merton consultation exercise. They focus in particular on improving the social, economic	'Education Inspection	n Framework' - Ofsted	improvement.
	- , , , , , , , , , , , , , , , , , , ,	,	1		

help increase their self-esteem and play a more on supporting residents from more deprived active role in the community. Learners who are wards. not confident with English improve their speaking and comprehension.

Tutors create a positive work-ethic among learners. It helps learners to develop the behaviours they need to go on to study at a higher level or increase their prospects of employment.

Learners receive a range of advice and quidance that enable them to make the right career and study choices. Specialist careers advisors know what learners who have been out of work for some time need to help them seek employment. Tutors help learners with *learning difficulties and/or disabilities and their* families find the right next step for them.

U

Learners appreciate the high-quality accommodation at the community venues in which lessons take place. They make productive use of the resources at the various community settings. Learners feel safe and know whom to approach should they have any concerns.

Tutors are experienced, knowledgeable and well qualified in their subjects. They have high expectations for their learners.

Leaders and managers ensure that learners benefit from high-quality courses. They pay close attention to planning a curriculum that

The new objectives fit well with local and national strategies and the curriculum will evolve to reflect the job and skills market of Merton residents and will utilise specialist providers to enable these changes. The borough relies significantly on local data intelligence to inform future curriculum decisions.

the recovery of the borough by providing high quality learning to resident's to support them into improving their social, health and economic outcomes. Impact is key to demonstrating this and the service will continue to further develop its quality processes to better record and demonstrate this.

_			
	meets the social, economic and health priorities		
	of the borough.		
	Leaders and managers work well with local		
	partners to shape and deliver the curriculum		
	offer. They work with subcontractors who offer		
	courses that meet their curricular ambitions.		
	Effective governance has resulted in leaders		
	working well together to improve the quality of		
	the curriculum.		
	Leaders and managers place a suitable priority		
	on safeguarding. Leaders are thorough in		
	checking the safeguarding arrangements at		
	subcontractors before working with them. Staff		
	are appropriately trained in safeguarding and		
	the 'Prevent' duty. When they need to act to		
	safeguard learners and promote their welfare		
U	they do so promptly."		
g	they do so promptly.		
ЭС			
age 285			
S			

Where are we now?								
Objectives from the last service plan refresh:	Progress made against objectives:	Close / carry forward?						
Continue to improve quality across the provision and respond to issues identified in the last Ofsted inspection. Complete annual Self-Assessment Reports and Quality Improvement Plans and work collaboratively with providers to drive up performance.	The service has been Ofsted inspected and has moved to the status of 'Good' across all judgment areas. Significant progress has been made in improving the quality of the provision and Self- Assessment Reports are produced annually and Quality Improvement Plans updated regularly.	Carry forward						
Deliver against the 3-year strategic objectives outlined in the Merton Adult Learning Strategy.	New Adult Learning Strategy agreed by Cabinet in January 2020 and all projects identified are underway. The Strategy gives a good basis to continually transform the offer to respond to resident needs especially as a result of the impact from the Covid-19 pandemic.	Carry forward						
Working with providers develop robust systems for the collection of progression and destination data to better inform curriculum development and the tracking of learner's development.	Improvements have been made in the capture and analysis of progression and destination data but further work still needs to be done and the service is working closely with its providers to achieve this.	Carry forward						
Deliver a range of community and family learning initiatives in the borough to increase take up and proactively market services to residents with the greatest needs.	New contracts are in place to support this with a particular focus on provision in the east of the borough. Take up on courses has increased but could be higher as providers adapt to delivering course provision in new ways.	Carry forward						
Make more effective usage of learner and community data to inform the commissioning of adult learning courses whilst retaining a healthy breadth of provision.	Evidence base continues to be developed to make the most effective use of service and wider community data. This data has been used extensively to influence curriculum decisions.	Carry forward						
Embed new contractor arrangements under new framework and procure main supplier contract whilst continuing to develop the provider market in the borough.	Multi-provider contracts are in place and have resulted in a more diverse curriculum offer that is improving reach into priority community groups. The main supplier contract was awarded to South Thames Group and the contract started in August 2021. Reprocurement of some of the smaller provider contracts has started for the new contracts to start in 2022/23 academic year.	Carry forward						

			How v	vill we get the	ere?						
				Corporate Ambition link (select from drop down) - each objective should contribute to at least one of the council's corporate ambitions							
											,
					p and reduce in						
				Create a grea	t place to grow	up and live in					
Performance Measures											
Indicator	2020 / 21 Actual	RAG	2021/22 Target	2022/23 Target	2023/24 Target	2024/25 Target	2025/26 Target	Frequency	Polarity		
Number of new learners per annum	Not yet provided (available end of academic year)	Not Yet Known	2,200	1,985	1,985	1,985	1,985	Annually	High		
% overall success rate of accredited courses per annum	Not yet provided (available end of academic year)	Not Yet Known	90%	90%	90%	90%	90%	Annually	High		
% of learners from deprived wards	Not yet provided (available end of academic year)	Known	32%	33%	34%	35%	35%	Annually	High		
Projects / key activities to support the ob	jective (provide a brief de	escription of	^r any projects / k	ey pieces of wo	ork that will ena	ble you to meet					
Project / activity name	Description						Proposed star	t date	Proposed end date		
GLA Level 3 and new curriculum areas	Implement new curric	Implement new curriculum areas now permitted by GLA funding Sep-21							Ongo		
Provider Engagement	Work with providers to increase curriculum offer in the community and deliver a blended offer Apr-20 of physical and online courses to meet resident demand Apr-20							Арг			
Equipment loan scheme	advantaged lea	arners have acce	ess to good	Aug-20		Aug					
Potential barriers to achieving objective											
Description of barrier							Mitigating	Actions			
Ability for providers to respond swiftly to c	Ability for providers to respond swiftly to changing priorities					Work closely with providers and agree scope of what needs to be achieved					
Covid-19 Government Restrictions					Monitor government guidance closely and work collaboratively with Public Health and Healt & safety colleagues						
Impact on the customer/end user											
This objective will mean that learners have	access to a more diverse	curriculum	offer that is offe	red through di	fferent formats	(e.g. class room	n, online) to assi	ist them with improving	g their life chances		
Partners / interdependencies									-		
The projects are dependent on governmen	t guidance and will follow	advice from	n colleagues in P	Public Health ar	nd Health & Safe	ety. The service	is fully funded b	y the Greater London A	Authority and the		
Education and Skills Funding Agency. As a	result there are particular	requiremen	nts of the fundin	g that need to	be met when de	livering provisio	on.				

					Corporate Ambition link (select from drop down) - each objective should contribute to at least one of						
					the council's corporate ambitions						
Embed new contractual arrangements	Continuously										
		ap and reduce ine	equalities								
- /				Build resilier	t communities						
Performance Measures			2024 /22 7	2022 (22 T		2024/25 7	2025 (26 7	1-			
Indicator	2020 / 21 Actual	RAG	2021/22 Target	2022/23 Target	2023/24 Target	2024/25 Target	2025/26 Target	Frequency	Polarity		
Number of new learners per annum	Not yet provided (available end of academic year)	Not Yet Known	2,200	1,985	1,985	1,985		Annually	High		
Total enrolment numbers	Not yet provided (available end of academic year)	Not Yet Known	3,800	3,500	3,500	3,500		Annually	High		
Cost per learner	Not yet provided (available end of academic year)	Not Yet Known	£375	£375	£375	£375		Annually	High		
Projects / key activities to support the obj	jective (provide a brief de	escription of	any projects / k	ey pieces of w	ork that will enal	ble you to meet	the objective)				
Project / activity name				Proposed star	t date	Proposed end date					
Main Services Contract	Award new contract for	or main serv	ices contract and	d embed new	arrangements			Aug-21	Ongoir		
Contract Monitoring	Continue to embed ne	w contract a	arrangements w	ith other prov	providers and develop the offer Apr-20			Apr			
Potential barriers to achieving objective							-		*		
Description of barrier							Mitigating	Actions			
Choice of suppliers available				Continue strategy of market development to encourage a more diverse range of providers to be able to deliver services							
Capacity				Be clear on what can be achieved within funding available and set realistic timescales							
Customer expectations of provision	Be clear on the priority curriculum areas whilst seeking to provide a broad course offer										
Impact on the customer/end user											
By improving the provider base learners sho	ould expect a higher qual	ity and mor	e diverse range o	of courses ava	ilable that more	effectively mee	t residents need	ds whilst providing goo	d value for money.		
Partners / interdependencies											

Service Objective 3				-	mbition link (sel corporate ambi	•	down) - each ol	ojective should contrib	ute to at least one of				
Continue to drive up the performance and	quality of the service			Continuously improve Bridge the gap and reduce inequalities									
				Support our most vulnerable residents of all ages									
Performance Measures													
Indicator	2020 / 21 Actual	RAG	2021/22 Target	2022/23 Target	2023/24 Target	2024/25 Target	2025/26 Target	Frequency	Polarity				
% overall success rate of accredited courses per annum	Not yet provided (available end of academic year)	Not Yet Known	90%	90%	90%	90%		Annually	High				
% of learners progressing onto another learning opportunity or career path	Not applicable - new 2021-22 indicator	Does Not Apply	60%	62%	65%	67%		Annually	High				
Retention rate of students on courses	Not applicable - indicator re-activated for 2021-22	Not Yet Known	95%	96%	97%	98%		Annually	High				
Projects / key activities to support the ob	jective (provide a brief de	escription of	any projects / k	ey pieces of w	ork that will ena	ble you to meet	t the objective)						
Project / activity name	Description						Proposed star	t date	Proposed end date				
Quality Improvement Plan	Embed Quality Improv within providers.	ement Plans	s across the pro	vision and driv	e up performan	ce and quality		Sep-20	Ongoin				
Learning & Development	Ensure that Adult Lear development plans	ning team a	nd providers re	ceive appropri	ate training to su	upport with		Apr-21	Ongoin				
Self-Assessment Report (SAR)	Publish annual SAR to improving	demonstrat	e the impact of	the service an	d how performa	nce is		Ongoin					
Potential barriers to achieving objective	-						•						
Description of barrier							Mitigating	Actions					
Ability of providers to adapt to increased a	lemands						•	e closely aligned to the nal and local strategies	•				
Impact on performance due to current pan	demic restrictions				dapt provision to hese new arrang		e new approach	es and work closely wit	h providers to embed				
Impact on the customer/end user				I									
Improving the quality of the provision will	mean that learners have a	a more diver	se and tailored	offer that will	better to suppor	t them to achie	eve their outcom	es					
					-								

Service Objective 4				Corporate An	nbition link (sel	ect from drop	down) - each ol	ojective should contrib	ute to at least one o			
				the council's corporate ambitions								
Improve data quality and capture to better i	inform decision making			Continuously improve								
				Bridge the ga	o and reduce in	equalities						
				Create a grea	t place to grow	up and live in						
Performance Measures					•			<u>.</u>	•			
Indicator	2020 / 21 Actual	RAG	2021/22 Target	2022/23 Target	2023/24 Target	2024/25 Target	2025/26 Target	Frequency	Polarity			
% monthly data returns submitted within	Not reported	Does Not	Not applicable	99%	100%	100%		Monthly	High			
deadlines	corporately	Apply	Not applicable	5570	10078	100%						
Accuracy of monthly data reports	Not reported corporately	Does Not Apply	Not applicable	99%	100%	100%		Monthly	High			
Projects / key activities to support the obj	· · · · ·		any projects / k	ev pieces of wo	rk that will ena	ble vou to meet	the obiective)					
Project / activity name	Description		,,	-,		,	Proposed star	t date	Proposed end date			
Management Information System	Embed new managen	nent informa	ition system acro	oss the whole o	f the provision		Apr-20	Aug				
Data Reporting	Improve the timeline	ss of perform	nance reporting t	to support with	i improving qua	lity judgments		Ongo				
Progression and Destination Data	Improve systems for t better demonstrate in		g and monitoring	g of progression	n and destinatio	n data to		Apr-20	Ongo			
Potential barriers to achieving objective							•		•			
Description of barrier							Mitigating	Actions				
Provider unable to deliver the required tech	nical solution				bust contract m e sector	nanagement pr	ocedures and se	eek to learn from best p	ractice elsewhere in			
Single person dependencies				De	velop the skills	and knowledge	of all service st	aff to better support th	is			
Impact on the customer/end user												
Not having up-to-date and qualitative data	means that the service	will struggle	to monitor learn	ner progress an	d quickly identij	^f y any improver	ment actions rea	quired				
Partners / interdependencies												

Service Objective 5				Corporate Am	bition link (sel	ect from drop	down) - each ol	ojective should contrib	ute to at le	east one of			
				the council's	corporate ambi	tions							
Deliver against the strategic objectives of the	e Merton Adult Learning	g Strategy		Bridge the gap and reduce inequalities									
				Continuously improve									
				Build resilient	communities								
Performance Measures													
Indicator	2020 / 21 Actual	RAG	2021/22 Target	2022/23 Target	2023/24 Target	2024/25 Target	2025/26 Target	Frequency	Polarity				
Number of new learners per annum	Not yet provided (available end of academic year)	Not Yet Known	2,200	1,985	1,985	1,985		Annually	High				
% overall success rate of accredited courses per annum	Not yet provided (available end of academic year)	Not Yet Known	90%	90%	90%	90%		Annually	High				
% of learners from deprived wards	Not yet provided (available end of academic year)	Not Yet Known	32%	33%	34%	35%		Annually	High				
Projects / key activities to support the object	ctive (provide a brief de	escription of	any projects / k	ey pieces of wo	rk that will ena	ble you to meet	the objective)						
Project / activity name	Description						Proposed start date Proposed end date						
Adult Learning Strategy	Embed new Adult Lear	rning Strate	gy across whole	provision				Jan-20		Sep-2			
Reporting	Produce annual scrutin strategy	ny reports a	nd updates to th	e Advisory Pan	el on the delive	ery of the		Apr-20		Ongoir			
Curriculum Development	Utilise the services evi	dence base	to better inform	commissionin	g and curriculur	n decisions.		Apr-21		Ongoin			
	Evolve the curriculum	so that it ad	lapts to the need	ds of Merton re	sidents					5			
Potential barriers to achieving objective			•										
Description of barrier							Mitigating	Actions					
Ability of providers to respond to the Strategy				En	bed the Strate	gy as a key part	<u> </u>	nd provider Quality Imp	rovement P	Plans. Adap			
Ability of providers to respond to the Strateg	У			pla	ans in the event	of priorities ch	anging						
Impact on the customer/end user													
A clear strategy for improving the quality of a	adult learning means th	nat learners	will benefit from	n a more tailore	d provision in h	igh quality sett	ings with high o	uality tutors					

Merton Adult Learning has a Quality Improvement Plan (QIP) that incorporates all key training required by the commissioning team and its providers. Key to the QIP is keeping abreast of all developments from Ofsted and our funders the GLA and the ESFA. Training is incorporated into the plan to reflect this and individual CPD plans are in place for all staff, including those managed by providers. Core training around safeguarding is delivered annually.

Due to the Covid-19 pandemic providers are working in a more dynamic way delivering a blended mix of provision both online and in the classroom. Staff, and in particular tutors, are being supported to adapt to these new ways of working and funding from the GLA has been received to support with these changes. This is also a key feature of the QIP.

Staff development will also be undertaken within the team to reduce the dependency on individuals. An example of this is the work being undertaken with the MIS provider to provide more automated and timely performance information.

The commissioning team predominantly work remotely and these arrangements are working well. Regular monitoring visits to providers and classroom obervations are important to ensure that quality standards are being met.

Technology

The services' IT requirements broadly meet the standard corporate ICT offer. The one exception is the specialist software used to manage learner data and for submissions to funders, which is the MIS system provided by Tribal.

Whilst already deployed a key element of that will be further work this year with the MIS. The work being undertaken will be by the commissioning team with the supplier and in collaboration with providers. This is to ensure that timely reports and performance information are produced and more fit for purpose. Work will also be undertaken to better report and analyse progression and destination data of learners. No other significant technological updates have been identified apart from ongoing staff use of online platforms.

Service improvement

The service has good plans in place to continually drive up improvement within the provision and as demonstrated via the recent Ofsted inspection that moved the overall status of the service to 'Good'. Building on these platforms the service is now working towards 'Outstanding' in some of its areas of work and these will be clearly demonstrated in the QIP and SAR.

Key areas for improvement are in improving the way the service uses data to inform the curriculum and adapts to the new requirements of residents in a post Covid-19 skills world. Other areas include the better use of management information and reducing one person dependencies within the team.

A full service review was concluded in 2016 with the move to the current commissioning model. This move has achieved the main aims of achieving financial sustainability and in developing a more dynamic curriculum that better meets the needs of Merton residents. The model is continually reviewed and best practice is viewed from across the sector.

Financial summary

This is a commissioning model which has proved to be successful in delivering an efficient service to Merton residents and was rated as good by OFSTED in 2019. In class delivery has been impacted by the pandemic but providers have become creative in blending in class and online provision. The service has recently been successful in receiving significant grants from the GLA to support residents with retraining and to develop their employability skills in a post-Covid environment.

	DEP	PARTMENTAL	BUDGET AND	RESOURCES	i				Additional Expenditure Information
Revenue	Final Budget 2020/21	Actual 2020/21	Budget 2021/22	Forecast Variance 2021/22 P8	Budget 2022/23	Budget 2023/24	Budget 2024/25		An annual grant anticipated that grant receivable from the GLA (Greater London Authority) of 2022/23 will be the same as $2021/22 \pm 1.47m$.
Expenditure	1,893	1,353	1,498	0	1,501	1,501	1,501	1,501	
	1,538	1,051	1,228	3	1,228	1,228	1,228	1,228	
Contractor's Fee Commissioning Team) Employees (LDD Curriculum Manager)	200	200	200	(3)	201	201	201	201	
Entropyees (LDD Curriculum Manager)	0	0	0	0	0	0	0	0	
Support Service	32	35	32	0	33	33	33	33	
N Other Costs	122	67	38	0	38	38	38	38	
CO CO Revenue	Final Budget 2020/21	Actual 2020/21	Budget 2021/22	Forecast Variance 2021/22 P8	Budget 2022/23	Budget 2023/24	Budget 2024/25	Budget 2025/26	
Income	1,861	1,382	1,466	0	1,468	1,468	1,468	1,468	
Adult Education Block Grant	1,861	1,382	1,466	0	1,468	1,468	1,468	1,468	
Adult Apprenticeships Grant	0	0	0	0	0	0	0	0	
Other Income	0	0	0	0	0	0	0	0	
Council Funded Net Budget	32	(29)	32	0	33	33	33	33	
Capital Expenditure	Final Budget 2020/21	Actual 2020/21	Budget 2021/22	Forecast Variance 2021/22 P8	Budget 2022/23	Budget 2023/24	Budget 2024/25	Budget 2025/26	
		0	0	0	0	0	0	0	

	Service Plan for : Public Health												
		Service Plan for	1	1									
Service Manager:	Dagmar Zeuner		Cabinet Member:	Cllr Rebecca Lanning									
Peer review date:	01-Dec-21		Name of peer:	Phil Howell									
Date created:	Dec-21		Date of next review:	Dec-22									
		Overview of	f the service										
Main statutory duties	for Public Health in Local .	Authority comprise:											
• -Strategy/system lea	adership for health – Healt	h and Wellbeing Board, JSNA and Health and We	llbeing Strategy, indepen	dent Annual Public Heal	th Report (all mandatory).								
	• • • •	d range of Public Health Services (including the fo ommissioning support to the NHS (mandatory) a	- ,	ices: sexual health, NHS l	nealth checks, healthy child 0-5 services,								
• -Health protection o	versight (mandatory), incl	uding screening, infection control, emergency pre	eparedness and immunisc	ations.									
• COVID-19 Pandemic	response and recovery is	the major public health priority in Merton, includi	ing:										
	- Outbreak control and containment/living with COVID - active outbreak control will continue until at least end of Spring 2022; living with COVID, including vaccination, will continue for the foresseable future and recovery from COVID may require focussed work over a number of years												
SoRecovery/learning fr	rom COVID - including ada	lressing the disproportionate impact of COVID, th	is will apply to all statuto	pry public health duties o	utlined above.								
		Merton's	ambitions										
			Merton's ambitions										
		Support our most vulnerable residents of all ages											
Maintain a clean and safe environment													
		Maintain a clean an	d safe environment										
		Maintain a clean an Create a great place t	d safe environment to grow up and live										
		Maintain a clean an Create a great place t Build resilient	d safe environment to grow up and live t communities										
		Maintain a clean an Create a great place t	d safe environment to grow up and live t communities										
		Maintain a clean an Create a great place t Build resilient	d safe environment to grow up and live communities reduce inequalities										
		Maintain a clean an Create a great place t Build resilient Bridge the gap and	d safe environment to grow up and live communities reduce inequalities sly improve										
Custon	ner Insight	Maintain a clean an Create a great place t Build resilient Bridge the gap and Continuous	d safe environment to grow up and live t communities reduce inequalities sly improve need to do?		Working to be London's Best Council								
Custon The service plan is info		Maintain a clean an Create a great place t Build resilient Bridge the gap and Continuous What do we	d safe environment to grow up and live t communities reduce inequalities sly improve need to do?	in I policy implications	Working to be London's Best Council The Public Health service plan will contribute								
The service plan is info insights from a progra	ormed by customer Imme of community	Maintain a clean an Create a great place t Build resilient Bridge the gap and Continuous What do we Data and intelligence The Joint Strategic Needs Assessment/Merton Story provides evidence on demographic trends	d safe environment to grow up and live c communities reduce inequalities sly improve need to do? National / Regiona Rapidly changing Natio guidelines on COVID-19	in I policy implications anal policy and will have a significant	The Public Health service plan will contribute to continuous improvement and								
The service plan is info insights from a progra engagement on COVIE	ormed by customer Imme of community D, including COVID	Maintain a clean an Create a great place t Build resilient Bridge the gap and Continuous What do we Data and intelligence The Joint Strategic Needs Assessment/Merton Story provides evidence on demographic trends and will focus on the impact of COVID in	d safe environment to grow up and live communities reduce inequalities sly improve need to do? National / Regiona Rapidly changing Natio guidelines on COVID-19 impact on how the publ	in I policy implications Inal policy and will have a significant lic health service will	The Public Health service plan will contribute to continuous improvement and implementation of public health strategies								
The service plan is info insights from a progra	ormed by customer Imme of community D, including COVID S; BAME Voice and	Maintain a clean an Create a great place t Build resilient Bridge the gap and Continuous What do we Data and intelligence The Joint Strategic Needs Assessment/Merton Story provides evidence on demographic trends	d safe environment to grow up and live c communities reduce inequalities sly improve need to do? National / Regiona Rapidly changing Natio guidelines on COVID-19	I policy implications nal policy and will have a significant lic health service will ines through the London	The Public Health service plan will contribute to continuous improvement and								

organisation outreach engagement. In	groups, and health inequalities. This will inform	regional work across SW London will also be	services, to deliver improved outcomes.
addition, young people and parent	the objective for COVID recovery.	important.	
engagement on commissioned services and			The service plan will contribute to
strategy development, including surveys, focus	Public health intelligence contributes to LBM	National changes in the NHS will have an	modernisation and recovery through its
group and young inspectors.	modernisation, through the development of	impact including the development of	objective on COVID recovery, which includes
	intelligence streams and data sets.	Integrated Care Systems (ICS) and changes to	prevention, early help and healthy places.
Equality impact assessment will be undertaken		strategic commissioning across the NHS, and	
on any service developments, including 0-19		the embedding of United Kingdom Health	
Healthy Child services.		Security Agency (UKHSA) and Office for Health	
		Improvement and Disparities (OHID) following	
		disestablishment of Public Health England.	

	Where are we now?	
Objectives from the last service plan refresh:	Progress made against objectives:	Close / carry forward?
Objective 1: Service integration and transformation - support SID and MHCT boards to further develop and implement their respective programmes including: integrated community health and care services (children and adults); a personal prevention offer for adults; whole system approach to diabetes and potentially other long- term conditions; life-course sexual health strategy.	The impact of COVID-19 pandemic has resulted in a change to the timelines of integrated commissioning. NHS providers have been fully engaged in COVID response; staff have been redeployed to acute NHS roles; some services were halted and others adapted and shifted on-line, as providers worked under NHS command and control. In response to this, service integration and transformation of community services was postponed by 12 months. This objective will be taken forward under new Service Objective 2 in 2022/23 with the ambition of further service integration and transformation, including links to C&H Recovery and Reset Programme, by 2022.	Carry forward
Objective 2: Deliver Health and Wellbeing Strategy - embed health & wellbeing into council and partner business; with a focus on implementing healthy workplaces programme linking health and climate change; supporting whole system approach to tackling childhood obesity and diabetes (see above); strengthen CYP leadership for healthy place, i.e. through school neighbourhood action plans (SNAP).	Progress towards the delivery of the Health and Wellbeing Strategy has been adapted in light of the impact of the COVID- 19 pandemic, including the disproportionate impact on BAME groups, older people, young people, carers and people with learning disabilities. Work on childhood obesity shifted to focus on food poverty; schools based activity was paused due to lockdown. Work on healthy workplaces focused of mental wellbeing, ensuring staff had flu vaccination and engagement of businesses in our Business Improvement Districts. There is a refreshed suicide prevention strategy. This objective will be taken forward under new Service Objective 2 in 2022/23.	Carry forward

Objective 3: Strengthen commissioning and commissioning support – develop integrated commissioning for children; public health strategic commissioning (end-to-end) & public health support to commissioning for health and wellbeing outcomes in order to deliver integrated service models.	The impact of COVID-19 pandemic has meant that commissioning and commissioning support has focused on supporting providers in adapting service models in response to COVID, to deliver safe services, shifting to on-line where appropriate and continuing to support most vulnerable service users. The long term nature of the pandemic and winter pressures increase the risks to service quality and safety. This objective will be taken forward under new Service Objective 3 in 2022/23.	Carry forward
---	---	---------------

			How will we	e get there?									
Service Objective 1: COVID-19 Response				Corporate Ambition link (select from drop down) - each objective should contribute to at least one of the council's corporate ambitions									
COVID 19 - Effective Outbreak Control and developing the future, in collaboration with Public Protection: inc NHS , UKHSA and OHID; providing the underpinning ir Outbreak ManagementPlan; developing scalable loca	luding strategic leadership, w telligence function; delivery o	vorking in pa of the Merto	rtnership with n Local										
backwards tracing); testing (including symptomatic a				Bridge the gap	and reduce inec	qualities							
engaging residents, including BAME communities, old learning disabilities.				Statutory requi	rement								
Performance Measures													
Indicator	2020 / 21 Actual	RAG	2021/22 Target	2022/23 Target	2023/24 Target	2024/25 Target	2025/26 Target	Frequency	Polarity				
Service Objective 1. will be performance measured through local programme governance.													
Projects / key activities to support the objective (pro	vide a brief description of an	y projects / k	ey pieces of wo	rk that will enab	le you to meet t	he objective)							
Project / activity name	Description			Proposed start	date	Proposed end date							
Project / activity 1: Support Care Homes, Schools and High Risk settings.	Provide outbreak managem schools and other education				on-going	Mar-23							
Project / activity 2: Delivery of community engagement activity.	with COVID-19 restrictions; the disproportionate impac	Continue programme of proactive community engagement to build community trust and compliance with COVID-19 restrictions; to understand lived experience of residents; to understand and respond to the disproportionate impact of COVID. Building on COVID community champions; small grants to Voluntary sector; youth engagement, to support communities role in outbreak control.							Mar-23				
Project / activity 3: Support the development of infrastructure to contain COVID.	targeted local testing appropriation of the second se	Working in close collaboration with Public Protection (RSP), support the scalable development of cargeted local testing approach and capacity (symptomatic and asymptomatic) and contact tracing partnership with NHS T&T, including case finding and backward tracing; support to NHS on preparation and delivery of COVID vaccination.							Mar-23				
Project / activity 4: Development of COVID intelligence and surveillance functions.	Continue to develop COVID intelligence to stakeholders				ce, and dissemir	nate key		on-going	Mar-23				
Project / activity 5: Ensure Effective Governance of the Outbreak Control Plan.	Maintain effective Governance through Merton Outbreak Control Officers Group (MOCOG), Borough Resilience COVID Core Group and Health and Wellbeing Board community sub-group.							on-going	Mar-23				
Potential barriers to achieving objective:	1												
Description of barrier							Mitigating Ad	ctions					
Impact of increase in COVID on NHS provider capacity	(Command and control)			Wor	rk in partnership	with SWL CCG							
Lack of Contain Outbreak Management Fund (COMF) to support Merton response, including community engag				gement Raising impact of lack of funding at CMT, London and National level.									
and outbreak control staffing			Close liaison with HR, ongoing recruitment										

-Residents supported to understand and comply with -High-risk settings and Voluntary Organisations enabl -Schools able to respond effectively to quidance and u	ed to manage risk, comply wi	th guideline	es and communi	cate with stakeh	olders effectivel	y			
Partners / interdependencies									
PH works in strong collaboration with public protectio Adult Social Care Team, C&H, School Improvement Te				ary Sector/Merto	n Connected, Sc	hools and Educa	tion settings, Hou	sing providers	
Service Objective 2: COVID-19 Recovery				Corporate Amb council's corpo	•	t from drop dow	vn) - each objectiv	ve should contribut	e to at least one of th
COVID Recovery - Healthy, fair and green in context of have been exacerbated by the disproportionate impac		5.		Bridge the gap	and reduce inec	qualities			
healthy and green place (focus on interventions with c		,	5	Create a great	place to grow up	o and live in			
travel); staff wellbeing.		, .		Build resilient o	communities				
Performance Measures							_		
Indicator	2021 / 22 Actual	RAG	2021/22 Target	2022/23 Target	2023/24 Target	2024/25 Target	2025/26 Target	Frequency	Polarity
Number of NHS health checks delivered by primary care Percentage of dependent drinkers who have	409 (Q2 2021/22)	Red	2754	pending new contract	pending new contract	pending new contract		Quarterly	High
Percentage of dependent drinkers who have engaged in treatment (New indicator replacing the one on residents dependent on alcohol but not in treatment system)	27.3% (Q2, 2021/22)	Green	20%					Quarterly	High
Proportion of all in treatment, who successfully completed treatment and did not re-present within 6 months - Alcohol	49% (Q2 2021/22)	Amber	50%					Quarterly	High
Gap in childhood obesity between east and west Merton at Y6 (to halt then reduce the gap by levelling up in east)	10.4% (2017/18-2019/20)	Green	12%	11%	10%	9%		Annually	Low
Projects / key activities to support the objective (pro	vide a brief description of any	/ projects /	key pieces of wo	rk that will enab	le you to meet t	he objective)	· · · · ·		
Project / activity name	Description						Proposed start d	late	Proposed end date

Impact on the customer/end user

	C&H Recovery and Reset Programme and Health and Care Togethe	r Board priorities. Implement the '5		
	Prevention Priorities' model which focuses on: directory of services	s; network of connectors; staff		
	training; healthy settings and embedding prevention into health an	nd care pathways. Enhance this work		
	with added focus on tobacco, physical activity, healthy diet, alcoho	l & other behaviours. Expanding		
	priorities to include prehabilitation and early intervention and prev	vention. Delivery will be aligned with		
	C&H Recovery and Reset and MHCT themes, with PH leads to support support and do-once tasks.	ort delivery planning, co-ordination,		
Project / activity 2: Delivery of public health trategies including whole system approach to liabetes and childhood obesity; Sexual health	Work with partners to implement public health strategies, which w recovery, including:	vill be adapted for COVID-19	Ongoing	Mar-23
trategy implementation; substance misuse and neural health.	 Whole systems Diabetes Action Plan in context of COVID-19 - 3 ke service improvement; holistic individual care; and healthy place. 	ey themes: clinical oversight and		
	Child Healthy Weight Action Plan - 3 key themes: making childho	od obesity everybody's business;		
	supporting children young people and their families; and healthy p and the physical environment.			
	• Sexual health strategy - 3 priorities: education and training; easy	access to sexual health and		
	wellbeing services; comprehensive sexual health and wellbeing, inc	cluding support for vulnerable		
	groups.			
	Substance misuse and mental health.			
Project / activity 3: Healthy place, including	Working with partners to scale up healthy places and healthy work		Ongoing	Mar-23
vorkplaces and staff wellbeing.	the Health in All Policies action plan to consolidate the alignments	o .		
	and post COVID challenges, embedding equity. Particular areas of f			
	schemes, air quality and active travel in collaboration with E&R. We the Workforce Strategy. Continue work of the Dementia Action Alli			
Project / activity 4: Addressing health and social mpacts of COVID-19 in Merton	Building on insights from the JSNA/ Merton Story, to address health disproportionate impact of COVID in Merton.	h inequalities and the	Ongoing	Mar-23
otential barriers to achieving objective				
Description of barrier		Mitigating		
mpact of increase in COVID on capacity in LA and N	VHS	Work in partnership with	E&R, CSF and SWL ICS	
mpact on the customer/end user		at af the harmonic		
	ecovery plans and services, with a focus on addressing inequalities in eas	st of the borough.		
artners / interdependencies	tion (Regulatory Services Partnership, E&R),Adult Social Care Team, C&			

Service Objective 3: Strengthen commissioning and co	ommissioning support			Corporate Amb council's corpo	•	t from drop dow	/n) - each object	ive should contribut	te to at least one of the			
Strengthen commissioning and commissioning support				Support our mo	ost vulnerable re	sidents of all ag	es					
integrated commissioning with partners: develop integ strategic commissioning (end-to-end) & public health s				Build resilient communities								
outcomes in the context of NHS integrating care agena	la and strategic commissioni	ng reforms.	2	Continuously improve								
Performance Measures (these are from last year)				- -								
Indicator	2021 / 22 Actual	RAG	2021/22 Target	2022/23 Target	2023/24 Target	2024/25 Target	2025/26 Target	Frequency	Polarity			
Health Visiting - % of New Birth Reviews in 14 days of birth	95% (May 2021/22)	Green	90%	90%	95%	95%		Monthly	High			
Breastfeeding at the 6-8 weeks review (partially or totally)	82.5% (May 2021/22)	Green	70%	70%	70%	70%		Monthly	High			
% of participation in National Child Measurement Programme at age 10-11 years (Year 6) for the academic year	Data collection paused due to COVID	Does not apply	95%	95%	95%	95%		Annually	High			
% young people (under 25) leaving treatment where substance misuse has reduced or client become drug free.	92% (Q2 2021/22)	Green	85%	85%	85%	85%		Quarterly	High			
Percentage of total attendances of eligible service users within the 15-24 age group who accepted and received a Chlamydia test	58.9% (Q1 2021/22)	Red	80%	80%				Quarterly	High			
New Dementia action alliance members (cumulative)	9 (Q2 2021/22)	Red	30	30				Quarterly	High			
New service users matched with volunteers for befriending service (New indicator replacing the one on falls)	20 (Q2 2021/22)	Green	80	80				Quarterly	High			
% of eligible people offered an HIV test and who accept the test	86.7% (Q1 2021/22)	Amber	90%	pending new contract	pending new contract	pending new contract		Quarterly	High			
Projects / key activities to support the objective (prov	vide a brief description of any	∙ projects / k	ey pieces of wo	rk that will enab	le you to meet ti	he objective)		• •	·			
Project / activity name	Description						Proposed start	date	Proposed end date			
Community Services	Support the long term ambit contributing to the NHS inte Health England reforms. Cor level.	grating care	agenda and sti	rategic commissi	ioning reforms a	ind Public	Ongoing		Mar-			

Project / activity 2: Development of CYP Integrated Commissioning	Continue the development of CYP Integrated commissioning, acro jointly to secure quality services and value for money in context o include community health services 0-19; risk and resilience; and e	f financial pressures. Priorities	Ongoing	Mar-23		
Project / activity 3: Sexual Health Services:	Extend contract for integrated sexual health services from Sept 20 an approach to the commissioning of integrated sexual health ser improve outcomes and secure value for money.	Ongoing	Mar-23			
Project / activity 4: C&H Commissioning Review	Input to the C&H review of commissioning, identifying lessons fro changes.	m elsewhere and implement agreed	Ongoing	Mar-23		
Potential barriers to achieving objective						
Description of barrier			Mitigating Actions			
Ongoing impact of COVID on provider capacity and s	ervices including NHS	Work in partnership with SWL CCG,	Prioritise high risk services for quality a	issurance		
Ongoing impact of COVID on SWL ICS		Careful review of options around inte	egrated community services			
Financial pressures		Work with CCG and providers to maximise efficiency				
Impact on the customer/end user						
Improved quality and access to services for residents						
Improved health outcomes						
Partners / interdependencies						
	are Team, C&H, CSF, SWL CCG, and Voluntary Sector/Merton Conne	cted				

Additional staff have been funded from the COVID-19 Outbreak control funds to expand capacity to deliver the Merton Outbreak Control Plan, support mapping and risk assessment of high risk settings, undertake Infection Prevention and Control, undertake surveillance and engage with residents and vulnerable groups. The ability to recruit and retain interim staff has been challenging and lack of clear direction of COMF, means that staff may find alternative employment.

The core Public Health team workforce numbers have remained static (add WTE) however there are a number of new staff members and staff have taken on additional roles in response to COVID-19 requirements, including enhanced health protection ; increase staff management etc. Like many other teams, the PH team have performed admirably througout the pandemic and have a general feeling of exhaustion, which will be closely watched by PH SLT.

The whole Public Health Team is mostly remotely which adds pressures on management and team development needs. In particular a number of new and interim posts find creation of new partnerships difficult remotely and need effective remote management and support, and efficient HR processes.

Technology

In the move to remote working all staff in the PH team have been provided with Laptops, and mobile phones as appropriate. This enables the team to work collaboratively using Office 365; skype, Microsoft teams; access to I-Trent and E5.

The main technology need is to ensure that remote working is effectively supported by efficient technology, in particular virtual meetings via skype and teams, to ensure productivity. Skype is often not working. We have a need for easy syncing with the cloud. We require additional support and training around Sharepoint, E5, corporate procurement systems. We also are seeing new technology needs as part of population health management, for example our analysts are learning to use R (an open source analytics tool) as part of a regional capacity building programme.

For commissioned services COVID-19 has resulted in a move to greater use of technologies, through an increase on-line virtual service delivery, and increase use of London e-service for sexual health. This will remain under review to assess which virtual approaches should be adapted in the longer term.

Service improvement

The main area of service improvements is the management of COVID-19 and COVID-19recovery, which includes outbreak prevention and control, surveillance and intelligence and working with partners to support the development of infrastructure to contain COVID.

Service improvements in commissioned services include increase use of digital and remote technology, including addressing digital exclusion, to improve service access; and service modernisation through innovation and development of service models, such as development of skill mix.

Financial Summary Public Health has many challenges and an increased role as a result of the COVID pandemic. The current grant allocation is insufficient to meet the increasing demands on this service coupled with the annual pressures from to the increases in cost as a result agenda for change, pension costs and commissioned contracts. 2022/23 Income DEPARTMENTAL BUDGET AND RESOURCES 2022/23 Expenditure Forecast Budget Actual Budget Budget Budget Budget Budget Revenue £'000s Variance 2020/21 2020/21 2021/22 2022/23 2023/24 2024/25 2025/26 2021/22 P8 Expenditure 10,350 12,154 11,007 11,007 11,007 10,766 6,643 11,007 Employees 1,299 1,298 1,298 1,298 2,331 1,298 3,601 1,298 remises 86 31 3 Employees ransport 1 2 0 2 Supplies & Services 2.584 3,001 2.605 2.545 2.607 2.607 2.607 2,607 Premises 6.696 6.936 6.936 6.936 6,936 Brd party payments 6.305 465 Government grants Transport ransfer payments 157 174 163 162 162 162 Support services 162 Supplies & Services Depreciation 0 0 0 Reimbursements 3rd party payments Forecast Budget 2020/21 Actual 2020/21 Budget 2021/22 Budget 2022/23 Budget 2023/24 Budget 2024/25 Budget 2025/26 Revenue £'000s Variance Transfer payments 2021/22 P8 17,627 **11,007** 10,786 Support services 15,823 10,766 6,643 11,007 11,007 10,786 11,007 Government grants 15,597 17,366 10,546 10,786 10,78 6,572 227 260 220 221 71 221 221 221 Customer & client receipts Recharges 0 0 0 0 0 0 Reserves D Capital Funded 0 (5.47 (5.473) 0 0 0 0 0 apital Budget £'000s Forecast Budget Actual Budaet Budaet Budaet Budget Budaet Summary of major budget etc. changes Variance 2023/24 2024/25 2020/21 2020/21 2021/22 2022/23 2025/26 ω 2021/22 P8 2022/23 $\overline{O}^{n/a}$ 4 Please Note: Public Health includes Covid-19 Public Health grants. Assuming same level of funding as in years 2020/21 and 2021/22, pending confirmation from Government on funding distribution or business rates retention scheme. Underpend in 2020/21 relates to Covid-19 relates grants 2023/24 0 0 0 0 0 2024/25 2025/26

Corporate Services

Service Manager:	Louise Round		Cabinet Member:	Councillor Tobin Byer.	s
		Overview of	the service		
lesigned to assist it in	upholding the highest star	vices underpinning the democratic functions of th ndards of governance, as well as some outward fo legal services for the 5 South West London Counc	acing services, namely	-	
		Merton's a	ambitions		
		Support our most vulner	able residents of a	II ages	
		Maintain a clean an	d safe environmer	nt	
		Create a great place t	o grow up and live	e in	
		Build resilient	communities		
		Bridge the gap and	reduce inequalitie	S	
		Continuous			
		What do we	need to do?		Γ
Custon	ner Insight	Data and intelligence	National / Regior	al policy implications	Working to be London's Best Council
partner councils, t satisfaction questionne each matter. They co	ho are officers in the five o complete customer aires at the completion of nsistently return ratings nod across all categories.	The demand in most parts of Corporate Governance is driven by the demands on other council teams. In SLLP there has been a large increase in requests for employment and procurement advice and the backlogs in the courts will keep pressure on the social care and litigation teams for the foreseeable future. The significant increase in land charges searches seems likely to continue well into next year. The local elections will be run on new ward boundaries, it is as yet unknown to what extent safeguards will need to be put in place to run the poll in a Covid secure way.	changes attributable other policy reform, i	main alive to legislative e to Covid-19, Brexit and ncluding to the planning istem.	The provision of high quality proactive leg advice across the whole range of local authority functions will enable Merton to forward looking and efficient in the delivery its business plan. That plan is underpinned the democratic accountability of elected members so the support provided to them crucial. When things do go wrong, it is important that residents receive an empathetic and swift response to their concerns and that lessons are learned. Th Complaints team has a critical role to play improving customer experience.

Where are we now?						
Objectives from the last service plan refresh:	Progress made against objectives:	Close / carry forward?				
Efficiency Programme: To further reduce spend on printing committee agendas by moving CMT members to paperless agendas for LSG, Council, Cabinet and other committees. To encourage Cabinet Members and level 2 managers to follow suit. To encourage the Mayor and Group Leaders to produce electronic Christmas cards to save money on print and postage. To continue to monitor and review the impact of the Service Level Agreement in the Mayor's office, in particularly in relation to the spend on drivers, and negotiate further changes as required to achieve manageable levels of activity and further reduction in spend. To promote online event bookings to save staff time and improve service for customers.	Achieved paperless agendas for officers, some progress made with members but limitations in the modern.gov application make this a little difficult.	Close				
Scrutiny Improvement Programme: To build on the recommendations of the review carried out by the Centre for Public Scrutiny in order to improve effectiveness and impact of the scrutiny function and to engage all non-executive councillors in scrutiny activities. The action plan will be developed by a cross party councillor working group and agreed by the Overview and Scrutiny Commission and reviewed each year when it receives the Annual Member Survey. Increase public involvement and use of external expert witnesses.	Protocol for external scrutiny has been revised and will be in place for the next municipal year.	Close				
Creation of centralised Local Land Charges Register: Review of LLC service delivery; dependent on national directive.	Ongoing- scoping work just beginning on project work to put in place foundations for transfer to HM Land Registry - preparation stage 22/23. Migration 23/24.	Carry forward				

2018/22 Administer statutory elections, referendums and ballots. Administer full borough council elections in 2022, Mayor of London and London Assembly elections in 2020, and the next parliamentary General Election (currently scheduled for 2024) together with any other referendums and ballots that may be required.	Mayoral election run successfully in 2021 in a Covid Secure way. Preparations on going for full borough council elections in May 2022. These elections will be run on new ward boundaries.	Carry forward
Work with Local Government Boundary Commission on planned Electoral Review of Merton - implementation for 2022 Council elections	Polling district review completed and agreed by SGP Committee in November 2021. Register of electors will be re-published on new ward boundaries on 1 Feb 2022 in preparation for local elections in May.	Close
Data Protection Act (DPA18) / General Data Protection Regulation (GDPR) Refresh of all information governance related policies and strategies and promote to all staff.	Ongoing.	Carry forward
Increase 3rd party income To increase income from fees and charges of 3rd parties across all partner councils and explore generating income from providing legal advice and support to other authorities. Target: £230k.	Target reduced mid-year but looks likely to be achieved GB agreed increase in s106 chargres in October .	close
Further expansion of SLLP To provide an expanded legal support and advice service to Achieving for Children. Income target for 2019/20 - £50k; target for 2020/21: £80k.	Royal Borough Windsor & Maidenhead work did not proceed.	Close
Develop Transactional Team To establish a transactional team for high volume routine matters to deliver efficiency savings.	Partially complete. Property notices being dealt with by PM team.	Carry forward

			-	I we get there?					
Service Objective 1				Corporate Am	bition link (select	t from drop down) - each objective	e should contrib	oute to at least one of	the council's corpora
				ambitions					
To implement the boundary commission review in t	me for the May 2022 elections and to p	repare to run tl	hose elections	Continuously in	mprove				
in a safe and efficient manner				Statutory requi	irement				
Performance Measures			-						
Indicator	2020/12 Actual	RAG	2021/22	2022/23	2023/24	2024/25 Target	2025/26	Frequency	Polarity
			Target	Target	Target		Target		
Projects / key activities to support the objective (p	rovide a brief description of any project	s / key pieces o	f work that will	enable you to m	eet the objective)			
Project / activity name	Description			•		-	Proposed sta	rt date	Proposed end date
Project / activity 1	Work with the G	IS team to revi	ew the ward bo	undaries, carry o	out a polling dist	rict review allocate polling places	•	Jun-21	Feb
Project / activity 2					is and implement			Nov-21	May
Potential barriers to achieving objective							•		
Description of barrier						Mitigo	ating Actions		
Re-emergence of Covid restrictions						Use lessons learnt from re-sched	- Juled 2020 elect	ions for running of nol	
Impact on the customer/end user						ose lessons learne point e senea	0100 2020 01000		•
Process is accessible for electors and candidates, ele	ction is perceived to be well run								
Partners / interdependencies									
				Corporate Amb	bition link (select	t from drop down) - each objective	should contrib	oute to at least one of	the council's corpora
All council staff Service Objective 2 Prepare the local land charges function for migratic	n to the Land registry in 23/24			ambitions Continuously in	mprove	t from drop down) - each objective	e should contrib	oute to at least one of	the council's corpora
Service Objective 2	n to the Land registry in 23/24			ambitions	mprove	t from drop down) - each objective	should contrib	oute to at least one of	the council's corpora
Service Objective 2 Prepare the local land charges function for migratic	n to the Land registry in 23/24			ambitions Continuously in	mprove	t from drop down) - each objective	e should contrib	oute to at least one of	the council's corpora
Service Objective 2		RAG	2021/22	ambitions Continuously ir Statutory requi	mprove irement				· · · · · · · · · · · · · · · · · · ·
Service Objective 2 Prepare the local land charges function for migratic Performance Measures	on to the Land registry in 23/24 2020-21 Actual	RAG	2021/22 Target	ambitions Continuously in	mprove	t from drop down) - each objective 2024/25 Target	e should contrib 2025/26 Target	Frequency	the council's corpora
Service Objective 2 Prepare the local land charges function for migratic Performance Measures Indicator		RAG Green		ambitions Continuously ir Statutory requi	mprove irement 2023/24		2025/26		· · · · · · · · · · · · · · · · · · ·
Service Objective 2 Prepare the local land charges function for migratic Performance Measures Indicator	2020-21 Actual 99.24%	Green	Target 95%	ambitions Continuously ir Statutory requinations 2022/23 Target 95%	mprove irement 2023/24 Target 95%	2024/25 Target 95%	2025/26 Target	Frequency	Polarity
Service Objective 2 Prepare the local land charges function for migratic Performance Measures Indicator LLC Official searches completed within 5 days Projects / key activities to support the objective (p	2020-21 Actual 99.24% rovide a brief description of any projects	Green	Target 95%	ambitions Continuously ir Statutory requinations 2022/23 Target 95%	mprove irement 2023/24 Target 95%	2024/25 Target 95%	2025/26 Target 95%	Frequency Monthly	Polarity High
Service Objective 2 Prepare the local land charges function for migratic Performance Measures Indicator LLC Official searches completed within 5 days Projects / key activities to support the objective (p Project / activity name	2020-21 Actual 99.24% rovide a brief description of any projects Description	Green s / key pieces oj	Target 95% f work that will	ambitions Continuously ir Statutory requinations 2022/23 Target 95%	mprove irement 2023/24 Target 95%	2024/25 Target 95%	2025/26 Target	Frequency Monthly rt date	Polarity High Proposed end date
Service Objective 2 Prepare the local land charges function for migratic Performance Measures Indicator LLC Official searches completed within 5 days Projects / key activities to support the objective (p Project / activity 1	2020-21 Actual 99.24% rovide a brief description of any projects Description Carry out data qua	Green s / key pieces oj lity assurance r	Target 95% f work that will	ambitions Continuously ir Statutory requinations 2022/23 Target 95%	mprove irement 2023/24 Target 95%	2024/25 Target 95%	2025/26 Target 95%	Frequency Monthly rt date	Polarity High Proposed end date
Service Objective 2 Prepare the local land charges function for migratic Performance Measures Indicator LLC Official searches completed within 5 days Project / key activities to support the objective (p Project / activity name Project / activity 1 Project / activity 2	2020-21 Actual 99.24% rovide a brief description of any projects Description Carry out data qua Transfer function to	Green s / key pieces op lity assurance r o E&R	Target 95% f work that will review	ambitions Continuously ir Statutory requi 2022/23 Target 95% enable you to m	mprove irement 2023/24 Target 95%	2024/25 Target 95%	2025/26 Target 95%	Frequency Monthly rt date Jan-22 Dec-22	Polarity High Proposed end date
Service Objective 2 Prepare the local land charges function for migratic Performance Measures Indicator LLC Official searches completed within 5 days Project / key activities to support the objective (p Project / activity name Project / activity 1 Project / activity 2 Project / activity 3	2020-21 Actual 99.24% rovide a brief description of any projects Description Carry out data qua Transfer function to Draw up project pl	Green s / key pieces oj lity assurance r o E&R an in conjunctic	Target 95% f work that will review on with the Land	ambitions Continuously ir Statutory requi 2022/23 Target 95% enable you to m	mprove irement 2023/24 Target 95%	2024/25 Target 95%	2025/26 Target 95%	Frequency Monthly rt date Jan-22 Dec-22 Spring 22	Polarity High Proposed end date
Service Objective 2 Prepare the local land charges function for migratic Performance Measures Indicator LLC Official searches completed within 5 days Project / key activities to support the objective (p Project / activity name Project / activity 1 Project / activity 2 Project / activity 3 Project / activity 4	2020-21 Actual 99.24% rovide a brief description of any projects Description Carry out data qua Transfer function to	Green s / key pieces oj lity assurance r o E&R an in conjunctic	Target 95% f work that will review on with the Land	ambitions Continuously ir Statutory requi 2022/23 Target 95% enable you to m	mprove irement 2023/24 Target 95%	2024/25 Target 95%	2025/26 Target 95%	Frequency Monthly rt date Jan-22 Dec-22	Polarity High Proposed end date
Service Objective 2 Prepare the local land charges function for migratic Performance Measures Indicator LLC Official searches completed within 5 days Project / key activities to support the objective (p Project / activity name Project / activity 1 Project / activity 2 Project / activity 3 Project / activity 4 Potential barriers to achieving objective	2020-21 Actual 99.24% rovide a brief description of any projects Description Carry out data qua Transfer function to Draw up project pl	Green s / key pieces oj lity assurance r o E&R an in conjunctic	Target 95% f work that will review on with the Land	ambitions Continuously ir Statutory requi 2022/23 Target 95% enable you to m	mprove irement 2023/24 Target 95%	2024/25 Target 95%	2025/26 Target 95% Proposed sta	Frequency Monthly rt date Jan-22 Dec-22 Spring 22	Polarity High Proposed end date
Service Objective 2 Prepare the local land charges function for migratic Performance Measures Indicator LLC Official searches completed within 5 days Project / key activities to support the objective (p Project / activity 1 Project / activity 2 Project / activity 3 Project / activity 4 Potential barriers to achieving objective Description of barrier	2020-21 Actual 99.24% rovide a brief description of any projects Description Carry out data qua Transfer function to Draw up project plana	Green s / key pieces oj lity assurance r o E&R an in conjunctic	Target 95% f work that will review on with the Land	ambitions Continuously ir Statutory requi 2022/23 Target 95% enable you to m	mprove irement 2023/24 Target 95%	2024/25 Target 95%) Mitige	2025/26 Target 95% Proposed sta	Frequency Monthly rt date Jan-22 Dec-22 Spring 22 Spring 22	Polarity High Proposed end date
Service Objective 2 Prepare the local land charges function for migratic Performance Measures Indicator LLC Official searches completed within 5 days Project / activities to support the objective (p Project / activity 1 Project / activity 2 Project / activity 3 Project / activity 4 Potential barriers to achieving objective Description of barrier Quality of current data	2020-21 Actual 99.24% rovide a brief description of any projects Description Carry out data qua Transfer function to Draw up project plana	Green s / key pieces oj lity assurance r o E&R an in conjunctic	Target 95% f work that will review on with the Land	ambitions Continuously ir Statutory requi 2022/23 Target 95% enable you to m	mprove irement 2023/24 Target 95%	2024/25 Target 95%) Mitige Commission date	2025/26 Target 95% Proposed sta	Frequency Monthly rt date Jan-22 Dec-22 Spring 22 Spring 22 support	Polarity High Proposed end date
Service Objective 2 Prepare the local land charges function for migratic Performance Measures Indicator LLC Official searches completed within 5 days Project / key activities to support the objective (p Project / activity 1 Project / activity 2 Project / activity 3 Project / activity 4 Potential barriers to achieving objective Description of barrier	2020-21 Actual 99.24% rovide a brief description of any projects Description Carry out data qua Transfer function to Draw up project plana	Green s / key pieces oj lity assurance r o E&R an in conjunctic	Target 95% f work that will review on with the Land	ambitions Continuously ir Statutory requi 2022/23 Target 95% enable you to m	mprove irement 2023/24 Target 95%	2024/25 Target 95%) Mitige	2025/26 Target 95% Proposed sta	Frequency Monthly rt date Jan-22 Dec-22 Spring 22 Spring 22 support	Polarity High Proposed end date
Service Objective 2 Prepare the local land charges function for migratic Performance Measures Indicator LLC Official searches completed within 5 days Project / activity source the objective (p Project / activity 1 Project / activity 2 Project / activity 3 Project / activity 4 Potential barriers to achieving objective Description of barrier Quality of current data Skills and capacity to oversee the project	2020-21 Actual 99.24% rovide a brief description of any projects Description Carry out data qua Transfer function to Draw up project plana	Green s / key pieces oj lity assurance r o E&R an in conjunctic	Target 95% f work that will review on with the Land	ambitions Continuously ir Statutory requi 2022/23 Target 95% enable you to m	mprove irement 2023/24 Target 95%	2024/25 Target 95%) Mitige Commission date	2025/26 Target 95% Proposed sta	Frequency Monthly rt date Jan-22 Dec-22 Spring 22 Spring 22 support	Polarity High Proposed end date
Service Objective 2 Prepare the local land charges function for migratic Performance Measures Indicator LLC Official searches completed within 5 days Project / activities to support the objective (p Project / activity 1 Project / activity 2 Project / activity 3 Project / activity 4 Potential barriers to achieving objective Description of barrier Quality of current data Skills and capacity to oversee the project Impact on the customer/end user	2020-21 Actual 99.24% rovide a brief description of any projects Description Carry out data qua Transfer function t Draw up project pl. Monitor turnaroun	Green s / key pieces oj lity assurance r o E&R an in conjunctio nd time for land	Target 95% f work that will review on with the Land I charges search	ambitions Continuously in Statutory requi 2022/23 Target 95% enable you to m d Registry es	mprove irement 2023/24 Target 95%	2024/25 Target 95%) Mitige Commission date	2025/26 Target 95% Proposed sta	Frequency Monthly rt date Jan-22 Dec-22 Spring 22 Spring 22 support	Polarity High Proposed end date
Service Objective 2 Prepare the local land charges function for migratic Performance Measures Indicator LLC Official searches completed within 5 days Project / activity source the objective (p Project / activity 1 Project / activity 2 Project / activity 3 Project / activity 4 Potential barriers to achieving objective Description of barrier Quality of current data Skills and capacity to oversee the project	2020-21 Actual 99.24% rovide a brief description of any projects Description Carry out data qua Transfer function t Draw up project pl. Monitor turnaroun	Green s / key pieces oj lity assurance r o E&R an in conjunctio nd time for land	Target 95% f work that will review on with the Land I charges search	ambitions Continuously in Statutory requi 2022/23 Target 95% enable you to m d Registry es	mprove irement 2023/24 Target 95%	2024/25 Target 95%) Mitige Commission date	2025/26 Target 95% Proposed sta	Frequency Monthly rt date Jan-22 Dec-22 Spring 22 Spring 22 support	Polarity High Proposed end date

Service Objective 3				Corporate Am ambitions	bition link (seled	ct from drop down) - each objective	e should contrib	ute to at least one of t	he council's corporate
Develop Members Induction Programme for new intake of ClIrs in Mo	y 2022.			Continuously in	mprove				
				Statutory requ	irement				
Performance Measures				•					
Indicator	2020-21 Actual	RAG	2021/22	2022/23	2023/24	2024/25 Target	2025/26	Frequency	Polarity
			Target	Target	Target	_	Target		-
High member satisfaction with induction programme	Apply						N/A	Annually	High
Projects / key activities to support the objective (provide a brief des	work that will a	enable you to m	eet the objective	e)		•	•		
Project / activity name					Proposed star	t date	Proposed end date		
roject / activity 1 Members m				d into fully pape	erless environme	ent		May-22	May-23
Project / activity 2	Wor	king group es	stablished to pr	oduce high qua	lity members inc	duction programme		Dec-21	May-22
Potential barriers to achieving objective						· ·			
Description of barrier						Mitig	ating Actions		
Poor cooperation between partners						Regular work	king group meeti	ings	
Impact on the customer/end user								·	
Members receive a good quality induction programme enabling then	n to perform their role of	Cllr to a hiah	standard. Men	bers use of pap	er is reduced in	line with environmental taraets.			
Partners / interdependencies						· · · · · · · · · · · · ·			
HR, ICT, Policy, Scrutiny, Facilities									
Service Objective 4				Corporate Aml ambitions	bition link (seled	ct from drop down) - each objective	e should contrib	ute to at least one of t	he council's corporate
				Continuously in	mprove				
				Select					
Performance Measures									
Indicator	2020/21 Actual	RAG	2021/22	2022/23	2023/24	2024/25 Target	2025/26	Frequency	Polarity
% FOI requests dealt with in time (20 days)	85.81%	Red	90%	90%	90%	90%	90%	Monthly	High
No formal reports issued by the LGO	N/A	Does Not Apply	0	0	0	0	0	Annually	Low
Subject Access Requests which are answered in time or given an extended deadline	NEW FOR 2021-22	Does Not Apply	90%	90%	90%	90%	90%	Monthly	High
Projects / key activities to support the objective (provide a brief des		key pieces of	work that will a	enable you to m	eet the objective	e)			1
Project / activity name	Description						Proposed star		Proposed end date
Project / activity 1		-		-	p knowledge in s	-	26th JUly 2021		Ongoing
Project / activity 2	Pilot of	using Visual	Files as a case r	nanagement sy	stem to manage	FOI/EIR/SAR requests		Jan-22	Mar-22
Project / activity 3		Im	plementing usi	ng VF as a case	management sys	stem		Apr-22	ongoing
Potential barriers to achieving objective									
Description of barrier						Mitigo	ating Actions		
If VF proves not to be as useful as first expected						Procure a bespoke	case manageme	ent sytem	
Impact on the customer/end user									
Faster response time to FOI/EIR/SAR requests									
Partners / interdependencies									
Highlight any interdependencies where other council services or part	ner organisations are link	ed to the del	livery of this ohi	ective. If referri	na to another co	uncil service, please include the par	me of the team of	and department	

Service Objective 5				Corporate Ambition link (select from drop down) - each objective should contribute to at least one of the council's corporat ambitions							
Ensureing compliance Re: IG/Data Protection				Statutory requirement							
				Continuously improve							
Performance Measures											
Indicator	2020-21 Actual	RAG	2021/22 Target						Polarity		
n/a			Ŭ		Ŭ		Ŭ				
Projects / key activities to support the objective (provide a brief description of any projects /	nable you to m	eet the objective)	•	•	•				
Project / activity name	ct / activity name Description						Proposed star	t date	Proposed end date		
Project / activity 1	ctivity 1 Reviewing & streng				& output of the I	G board		Nov-21	ongoing		
Project / activity 2	R	Reviewing & updating council				privacy notices		Aug-21	Mar-22		
Project / activity 3	m	naking more u	use of key comp	liance documer	nts/processes IAI	R and IG register		•	ongoing		
Project / activity 4		-	crea	te a user friend				Nov-21	Jan-22		
Project / activity 5		re	view and apply	council records	retention sched	ules		Jan-22	Jul-22		
							1		1		
Potential barriers to achieving objective						Miti	gating Actions				
Lack of understanding of IG issues, differing levels	of engageement aross the council, small te	eam				•					
	, , , , , , , , , , , , , , , , , , , ,										
Impact on the customer/end user:											
better awareness of information security requirement	ents. fewer data breaches.										
better awareness of information security requireme Partners / interdependencies	ents, fewer data breaches.										
better awareness of information security requireme Partners / interdependencies	ents, fewer data breaches.										
	ents, fewer data breaches.										
	ents, fewer data breaches.			•	bition link (select	t from drop down) - each objectiv	ve should contrib	ute to at least one of t	he council's corporate		
Partners / interdependencies Service Objective 6				ambitions		t from drop down) - each objectiv	ve should contrib	ute to at least one of t	he council's corporate		
Partners / interdependencies				•		t from drop down) - each objectiv	ve should contrib	ute to at least one of t	he council's corporate		
Partners / interdependencies Service Objective 6 Implement SLLP Audit/Service Plan agreed by the G				ambitions		: from drop down) - each objectiv	ve should contrib	ute to at least one of t	he council's corporate		
Partners / interdependencies Service Objective 6		RAG	2021/22 Torret	ambitions Continuously in 2022/23	mprove 2023/24	: from drop down) - each objectiv 2024/25 Target	2025/26	ute to at least one of t Frequency	he council's corporate Polarity		
Partners / interdependencies Service Objective 6 Implement SLLP Audit/Service Plan agreed by the G Performance Measures Indicator	Governance Board	RAG	2021/22 Target	ambitions Continuously in	mprove						
Partners / interdependencies Service Objective 6 Implement SLLP Audit/Service Plan agreed by the G Performance Measures Indicator	Governance Board	RAG		ambitions Continuously in 2022/23	mprove 2023/24		2025/26				
Partners / interdependencies Service Objective 6 Implement SLLP Audit/Service Plan agreed by the G Performance Measures Indicator	Governance Board 2020-21 Actual		Target	ambitions Continuously in 2022/23 Target	mprove 2023/24 Target	2024/25 Target	2025/26				
Partners / interdependencies Service Objective 6 Implement SLLP Audit/Service Plan agreed by the G Performance Measures Indicator n/a Projects / key activities to support the objective (;	Governance Board		Target	ambitions Continuously in 2022/23 Target	mprove 2023/24 Target	2024/25 Target	2025/26 Target	Frequency	Polarity		
Partners / interdependencies Service Objective 6 mplement SLLP Audit/Service Plan agreed by the G Performance Measures ndicator n/a Projects / key activities to support the objective (p Project / activity name	Governance Board 2020-21 Actual	/ key pieces oj	Target	ambitions Continuously in 2022/23 Target enable you to m	mprove 2023/24 Target eet the objective	2024/25 Target	2025/26	Frequency			
Partners / interdependencies Service Objective 6 Implement SLLP Audit/Service Plan agreed by the G Performance Measures Indicator n/a Projects / key activities to support the objective (Project / activity name Increase business opportunities	Governance Board	/ key pieces oj	Target	ambitions Continuously in 2022/23 Target enable you to m	mprove 2023/24 Target eet the objective	2024/25 Target	2025/26 Target	Frequency t date	Polarity Proposed end date		
Partners / interdependencies Service Objective 6 Implement SLLP Audit/Service Plan agreed by the G Performance Measures Indicator In/a Projects / key activities to support the objective (p Project / activity name Increase business opportunities Potential barriers to achieving objective	Governance Board	/ key pieces oj	Target	ambitions Continuously in 2022/23 Target enable you to m	mprove 2023/24 Target eet the objective	2024/25 Target	2025/26 Target	Frequency t date	Polarity Proposed end date		
Partners / interdependencies Service Objective 6 Implement SLLP Audit/Service Plan agreed by the G Performance Measures Indicator n/a Projects / key activities to support the objective (Project / activity name Increase business opportunities	Governance Board	/ key pieces oj	Target	ambitions Continuously in 2022/23 Target enable you to m	mprove 2023/24 Target eet the objective	2024/25 Target	2025/26 Target Proposed star	Frequency t date	Polarity Proposed end date		
Partners / interdependencies Service Objective 6 mplement SLLP Audit/Service Plan agreed by the G Performance Measures ndicator n/a Projects / key activities to support the objective (p Project / activity name ncrease business opportunities Potential barriers to achieving objective Description of barrier	Governance Board	/ key pieces oj	Target	ambitions Continuously in 2022/23 Target enable you to m	mprove 2023/24 Target eet the objective	2024/25 Target	2025/26 Target Proposed star	Frequency t date	Polarity Proposed end date		
Partners / interdependencies Service Objective 6 Implement SLLP Audit/Service Plan agreed by the G Performance Measures Indicator n/a Projects / key activities to support the objective (p Project / activity name Increase business opportunities Potential barriers to achieving objective Description of barrier	Governance Board	/ key pieces oj	Target	ambitions Continuously in 2022/23 Target enable you to m	mprove 2023/24 Target eet the objective	2024/25 Target	2025/26 Target Proposed star	Frequency t date	Polarity Proposed end date		
Partners / interdependencies Service Objective 6 Implement SLLP Audit/Service Plan agreed by the G Performance Measures Indicator In/a Project / activity name Increase business opportunities Potential barriers to achieving objective Description of barrier Impact on the customer/end user	Governance Board	/ key pieces oj	Target	ambitions Continuously in 2022/23 Target enable you to m	mprove 2023/24 Target eet the objective	2024/25 Target	2025/26 Target Proposed star	Frequency t date	Polarity Proposed end date		
Partners / interdependencies Service Objective 6 Implement SLLP Audit/Service Plan agreed by the G Performance Measures Indicator n/a Project / activities to support the objective (p Project / activity name Increase business opportunities Potential barriers to achieving objective Description of barrier	Governance Board	/ key pieces oj	Target	ambitions Continuously in 2022/23 Target enable you to m	mprove 2023/24 Target eet the objective	2024/25 Target	2025/26 Target Proposed star	Frequency t date	Polarity Proposed end date		
Partners / interdependencies Service Objective 6 Implement SLLP Audit/Service Plan agreed by the G Performance Measures Indicator n/a Projects / key activities to support the objective (p Project / activity name Increase business opportunities Potential barriers to achieving objective Description of barrier Impact on the customer/end user	Governance Board	/ key pieces oj	Target	ambitions Continuously in 2022/23 Target enable you to m	mprove 2023/24 Target eet the objective	2024/25 Target	2025/26 Target Proposed star	Frequency t date	Polarity Proposed end date		
Partners / interdependencies Service Objective 6 Implement SLLP Audit/Service Plan agreed by the G Performance Measures Indicator n/a Projects / key activities to support the objective (Project / activity name Increase business opportunities Potential barriers to achieving objective Description of barrier Impact on the customer/end user Partners / interdependencies	Governance Board	/ key pieces oj	Target	ambitions Continuously in 2022/23 Target enable you to m s and review fee	mprove 2023/24 Target eet the objective es and charges to	2024/25 Target	2025/26 Target	Frequency t date 01/04/2022	Polarity Proposed end date 31/03/2023		
Partners / interdependencies Service Objective 6 Implement SLLP Audit/Service Plan agreed by the G Performance Measures Indicator n/a Projects / key activities to support the objective (p Project / activity name Increase business opportunities Potential barriers to achieving objective Description of barrier	Governance Board	/ key pieces oj	Target	ambitions Continuously in 2022/23 Target enable you to m s and review fee	mprove 2023/24 Target eet the objective es and charges to bition link (select	2024/25 Target	2025/26 Target	Frequency t date 01/04/2022	Polarity Proposed end date 31/03/2023		

Indicator	2020-21 Actual	RAG	2021/22 Target	2022/23 Target	2023/24 Target	2024/25 Target	2025/26 Target	Frequency	Polarity
n/a									
Projects / key activities to support the objective (provide	a brief description of any projects	s / key pieces	of work that will e	enable you to m	eet the objective)				
Project / activity name	Description						Proposed star	t date	Proposed end date
Review pay structure of SLLP	Engage Kornferr	y to carry out	market comparis	on of roles and	make recomendai	tons to SLLP Governance Board		01/04/2022	31/03/20
Raise awarness of equality issues	Engage Black Thrive	e Global to co	nsult staff and pr	oduce report ar	nd implement imp	provement plan		01/04/2022	31/03/202
Career development/talent management	Develop a program	me for coach	ng & mentoring					01/04/2022	31/03/20.
Potential barriers to achieving objective									
Description of barrier						Miti	gating Actions		
Impact on the customer/end user									
Build more resilient and motivated workforce to provide a	more effective service to partner	councils							
Partners / interdependencies									
Service Objective 8				Corporate Am	bition link (select	from drop down) - each objecti	ve should contrib	ute to at least one of t	he council's corporat
Service Objective 8 Ensure IT systems robust Use Merton's Axzure tenancy for	case managment system			Corporate Am Continuously in		from drop down) - each objecti	ve should contrib	ute to at least one of t	he council's corporat
Ensure IT systems robust Use Merton's Axzure tenancy for	case managment system					from drop down) - each objecti	ve should contrib	ute to at least one of t	he council's corporat
				Continuously in	mprove				
Ensure IT systems robust Use Merton's Axzure tenancy for	case managment system 2020-21 Actual	RAG	2021/22			from drop down) - each objecti 2024/25 Target	ve should contrib		he council's corporat Polarity
Ensure IT systems robust Use Merton's Axzure tenancy for Performance Measures		RAG	2021/22 Target	Continuously in	mprove				
Ensure IT systems robust Use Merton's Axzure tenancy for Performance Measures Indicator n/a		RAG	-	Continuously in 2022/23	2023/24		2025/26		
Ensure IT systems robust Use Merton's Axzure tenancy for Performance Measures Indicator n/a	2020-21 Actual		Target	Continuously in 2022/23 Target	2023/24 Target		2025/26		
Ensure IT systems robust Use Merton's Axzure tenancy for Performance Measures Indicator n/a Projects / key activities to support the objective (provide	2020-21 Actual		Target	Continuously in 2022/23 Target	2023/24 Target		2025/26	Frequency	Polarity
Ensure IT systems robust Use Merton's Axzure tenancy for Performance Measures Indicator n/a Projects / key activities to support the objective (provide of Project / activity name	2020-21 Actual a brief description of any projects Description	s / key pieces	Target	Continuously in 2022/23 Target	2023/24 Target		2025/26	Frequency t date	Polarity Proposed end date
Ensure IT systems robust Use Merton's Axzure tenancy for Performance Measures Indicator n/a Projects / key activities to support the objective (provide objective)	2020-21 Actual	s / key pieces	Target	Continuously in 2022/23 Target	2023/24 Target		2025/26 Target	Frequency t date 01/04/2022	Polarity Proposed end date 31/03/202
Ensure IT systems robust Use Merton's Axzure tenancy for Performance Measures Indicator n/a Projects / key activities to support the objective (provide of Project / activity name Move location of case managment system HMCTS Public Law automation	2020-21 Actual a brief description of any projects Description	s / key pieces	Target	Continuously in 2022/23 Target enable you to m	2023/24 Target		2025/26 Target	Frequency t date	Polarity Proposed end date 31/03/202
Ensure IT systems robust Use Merton's Axzure tenancy for Performance Measures Indicator n/a Projects / key activities to support the objective (provide of Project / activity name Move location of case managment system	2020-21 Actual a brief description of any projects Description Use Merton's Azure	s / key pieces	Target	Continuously in 2022/23 Target enable you to m	2023/24 Target		2025/26 Target	Frequency t date 01/04/2022	Polarity
Ensure IT systems robust Use Merton's Axzure tenancy for Performance Measures Indicator n/a Projects / key activities to support the objective (provide of Project / activity name Move location of case managment system HMCTS Public Law automation	2020-21 Actual a brief description of any projects Description Use Merton's Azure	s / key pieces	Target	Continuously in 2022/23 Target enable you to m	2023/24 Target	2024/25 Target	2025/26 Target	Frequency t date 01/04/2022	Polarity Proposed end date 31/03/202
Ensure IT systems robust Use Merton's Axzure tenancy for Performance Measures Indicator n/a Projects / key activities to support the objective (provide of Project / activity name Move location of case managment system HMCTS Public Law automation Potential barriers to achieving objective Description of barrier	2020-21 Actual a brief description of any projects Description Use Merton's Azure	s / key pieces	Target	Continuously in 2022/23 Target enable you to m	2023/24 Target	2024/25 Target	2025/26 Target Proposed star	Frequency t date 01/04/2022	Polarity Proposed end date 31/03/202
Ensure IT systems robust Use Merton's Axzure tenancy for Performance Measures Indicator n/a Projects / key activities to support the objective (provide Project / activity name Move location of case managment system HMCTS Public Law automation Potential barriers to achieving objective Description of barrier Impact on the customer/end user	2020-21 Actual a brief description of any projects Description Use Merton's Azure Work with HMCTS	e tenancy to digitise fan	Target	Continuously in 2022/23 Target enable you to m	2023/24 Target	2024/25 Target	2025/26 Target Proposed star	Frequency t date 01/04/2022	Polarity Proposed end date 31/03/202
Ensure IT systems robust Use Merton's Axzure tenancy for Performance Measures Indicator n/a Projects / key activities to support the objective (provide of Project / activity name Move location of case managment system HMCTS Public Law automation Potential barriers to achieving objective Description of barrier	2020-21 Actual a brief description of any projects Description Use Merton's Azure Work with HMCTS	e tenancy to digitise fan	Target	Continuously in 2022/23 Target enable you to m	2023/24 Target	2024/25 Target	2025/26 Target Proposed star	Frequency t date 01/04/2022	Polarity Proposed end date 31/03/202

SLLP has carried out a significant amount of recruitment this years using Penna and more innovative deployement of social media and on line targeting but has still struggled to recruit to senior posts . We have converted a number of agency staff into permanent posts but are still reliant on locum support especially in the children's social care and procurement teams. We have initiated a pay and structure review in order to reduce reliance on locums and market supplements and to provide more career development opportunities. We will be supported by external bechmarking advice and colleagues in HR. We recruited 3 new trainees and 2 kickstart staff and have launched a mentoring scheme - 25 colleagues now have mentors from within the practice. We have commissioned an analysis of our approach to race equity and the findings have been shared with all staff. The full report is due by the end of December and we wil co design an action plan with all staff. The newly merged Democratic Services and election teams are working well together and will provide resilience for May's elections. The information governance team has been restructured, with the head of the team taking redundancy, leading to a saving. Both the information team and the land charges team are now being managed within SLLP. The complaints team has moved to Communications and Engagement.

Technology

The Democratic Services team continued to run virtual and hybrid Council meetings. Sharepoint is increasingly in use to enable collaborative working, for instance in the information asset register. There will be close working with IT to understand the requirements of migration of the land charges function to HM Land Registry and a scoping exercise to produce a business case for a case management system to manage complaints. Consideration will be given to using tablets in polling stations for 2022 elections. In SLLP, we are working with the courts service to implement an automated single justice procedure and with the county court to allow for bulk uploads of debt recovery work. An upgrade to the legal case management system is in progress to facilitate this. We are developing a rolling programme of workflows in high volume cases to optimise the system functionality.

Service improvement

SLLP passed its ISO inspection with no non compliances and several areas of good practice were noted. The whole constitution has been reviewed and updated and the Council has adopted a new code of Conduct based on the LGA model code.

The Corporate Governance division figures below are inclusive of the South London Legal Partnership (SLLp), though SLLp has a net nil budget overall after recharges to internal and external customers. Three savings (totalling £115k) relating to reducing legal demand which were built in to 2020/21 budgets have not been achieved to date and have been removed from the 2022/23 budget as shown below. DEPARTMENTAL BUDGET AND RESOURCES 2022/23 Income 2022/23 Expenditure Forecast Final Budget Actual Budget Budget Budget Budget Budget 2025/26 Revenue £'000s Variance 2023/24 2020/21 2021/22 2022/23 2024/25 2020/21 2021/22 P8 Employees Expenditure 10.964 15,141 11,924 (92) 12,397 12,427 12,457 12,487 mployees 8,466 8,650 9,376 9,698 9,698 9,698 9,698 (14 Premises emises 31 5 -5 - 5 - 5 ransport 43 9 43 (31) 43 44 44 45 5.228 Supplies & Services 1,470 1 462 71 1.641 1.664 1.687 1.710 Transport Government grants 3rd party payments 402 553 408 2 418 424 430 436 Support services 578 670 631 593 593 593 593 Reimbursements Depreciation Supplies & Services Customer & client receipts Forecast Final Budget Actual Budget Budget Budget Budget Budget Revenue £'000s Variance 2020/21 2020/21 2021/22 2022/23 2023/24 2024/25 2025/26 3rd party payments Recharges 2021/22 P8 10,586 Income 14,727 11,625 11,638 11,978 11,978 170 11,978 Government grants 35 13 13 13 13 Support services 13 Reimbursements 485 3,821 130 130 130 130 130 Customer & client receipts 7,889 8,497 9,142 530 9,776 9,781 9,781 9,781 echarges 2,212 2,374 2,340 2,054 2,054 2,054 2,054 Reserves. 0 0 0 0 0 Capital Funder ouncil Fonded Net Budget 378 414 300 79 759 449 479 509 Forecast tal 😡 et £'000s Final Budget Actual Budget Budget Budget Budget Budget Summary of major budget etc. changes Variance 2020/21 2020/21 2021/22 2022/23 2023/24 2024/25 2025/26 2021/22 P8 Ω 2022/23 S Saving 2022-23 CS9 Reduce various AD budget running expenses -£3k Saving 2022-23 CS10 Electoral services - reduction in canvass expenses and postage -£15k Saving 2022-23 CS12 Delete Head of Information Governance post (£29k saving shown in Corporate Governance and £15k shown in CPI) -£29k \mathbf{N} Reverse saving 2018-19 CS12 SLLp - reduction in legal demand +£50k Reverse saving 2019-20 CS14 impose criminal litigation cap at 20k +£20k Reverse saving 2019-20 CS15 reduce civil litigation legal support by 50% +£45k 2023/24 Saving 2022-23 CS11 Increase legal third party income, eg s.106 agreements -£5k 2024/25 2025/26

Financial Summary

Service Plan for: Customers, Policy and Improvement						
Service Managers:	John Dimmer, Sean Cunniffe and Matt Burrows	Cabinet Member:	Cllrs Owen Pritchard and Tobin Byers			
		Overview of the service				
collaboration with the skills, backgrounds, ex responsive approach.	e voluntary sector, communities, residents, councillors and wide xperience, and ways of thinking. We are the glue which sticks th	er stakeholders to achieve the aims of le different departments of the organi in horizon scanning both internally a	eam we ensure connections are made that promote partnership building and the council and Merton's ambition. Collectively, we have a diverse mixture of isation together and turns plans into deliverables through a flexible, adaptable, and nd externally. We use the insights we gain to provide positive leadership for chang ccellent service to our residents and customers.			
- Support the council' - Commission commu - Manage the councils - Provide advice on ec	artnerships: og corporate strategies s partnership framework including the Merton Partnership Exec unity advice and voluntary sector support services s performance framework and reporting on the councils perform qualities and preventing terrorism ort to CMT including facilitation of the forward plan					
Continuous Improven - Develop and suppor - Support DMTs to en	ndent Scrutiny function, providing advice and support to Council nent: t a Recovery and Modernisation Programme (RMP) nbed a culture of continuous improvement within the organisati ectively planned for and managed across the organisation, emb	ion through the provision of tools, tec	hniques, advice and support			
 To manage delivery Customer Contact: Through Merton Lin most appropriate tea Provide a high qualit Deliver the statutory Procure and deliver Discharge the Conce 		ations & engagement improvement w d visitors, both face-to-face and by the e using a 24/7, 365 days a year digital	e telephone, ensuring first contact resolution wherever possible or signpost to the solution			

		on's ambitions						
Support our most vulnerable residents of all ages								
Maintain a clean and safe environment								
Create a great place to grow up and live in								
Build resilient communities								
	Bridge the gap	and reduce inequalities						
		uously improve						
	What d	o we need to do?	F					
Customer Insight	Data and intelligence	National / Regional policy implications	Working to be London's Best Council					
Customers: All Council departments & Senior Officers, CMT, Councillors, Statutory Partners, Voluntary and Community Sector Groups, sub- regional and pan London networks. Service delivery feedback is taken from: Annual Councillor Scrutiny survey, Residents Perception Survey & Bi-annual Merton Partnership Executive Awayday.	The Your Merton engagement has delivered insight from residents, partners and wider stakeholders through a borough wide engagement approach, including a Residents Perception Survey; which will improve the use of data in Merton to drive informed decision making Merton Partnership performance data (Thematics) Annual funding database For commissioning/recommissioning: evidence of service provision/demand; service user feedback; wider needs data e.g. JSNA BREXIT preparations driven by stats from central government on the EUSS (EU Settlement Scheme) take-up	Brexit regulations and legislation; pan-London and sub-regional VCS (Voluntary & Community Sector) funding policy changes; PREVENT regulations and related anti-terrorism policy updates	The joint team works collaboratively across all parts of Policy, Strategy and Partnerships, Scrutiny and Continuo Improvement to lead the Recovery and Modernisation programme. They drive the development of key project that shape the council's future direction, including creati the conditions for mobile and remote working practice, strategic long-term place based ambition; and an integrated, strength base approach to early interventio practice.					

Where are we now?							
Objectives from the last service plan refresh:	Progress made against objectives:	Close / carry forward?					
Manage the workstreams implementing the recommendations from the Internal Review and LGA Peer Challenge. Provide programme, project and policy support to the workstreams.	Recovery and modernisation programme well established with key projects under delivery. Development of a strategic ambtion and priorities is nearing completion, with Cabinet sign off in January 2022.	Carry forward					
Ensuring the council is aware of the key risks arising from the UK's departure from the EU and that mitigating actions are in place. To play our part in the regional planning for Brexit working with London Councils and The Ministry of Housing, Communities and Local Governments (MHCLG).	Monitoring of immigration support for Merton residents who have not achieved settled status.	Carry forward					
To build on the recommendations of the review carried out by the Centre for Public Scrutiny in order to improve effectiveness and impact of the scrutiny function and to engage all non-executive councillors in scrutiny activities. The action plan will be developed by a cross party councillor working group and agreed by the Overview and Scrutiny Commission and reviewed each year when it receives the Annual Member Survey. Increase public involvement and use of external expert witnesses.	Continuing to implement new and innovative ways to develop the Scrutiny function as part of delivering the Improvement Action Plan.	Carry forward					
Redesign of Merton Link. Implement the redesign of Merton Link to improve the customer experience and increase self-service.	Outline design principles explored and indicative costings given. Clear that requirements were too costly to implement and would not have been fit for purpose given lessons learned during pandemic. Adapt a differing approach and utilise experiences and actions of neighbouring boroughs and align with the review of office accomodation within the Civic Centre (strand 3 of the project)	Carry forward					

			Hov	<i>w</i> will we get t	will we get there?						
Service Objective 1				Corporate Am	Corporate Ambition link (select from drop down) - each objective should contribute to at least one of the						
				council's corp	orate ambitions	5					
Develop a future ambition for Merton	setting out priorities, principle	es and a cle	ear set of plans	Support our m	Support our most vulnerable residents of all ages						
for delivery				Bridge the gap and reduce inequalities							
		Create a great	place to grow u	up and live in							
				Maintain a cle	an and safe envi	ironment					
				Build resilient	communities						
				Continuously i	mprove						
Performance Measures											
Indicator	2020 /21 Actual	RAG	2021/22	2022/23	2023/24	2024/25 Target	2025/26	Frequency	Polarity		
			Target	Target	Target		Target				
n/a		ı					1				
11/a		ı					l				
Projects / key activities to support the	e objective (provide a brief de	escription o	of any projects /	key pieces of wo	ork that will ena	ble you to meet the	e objective)				
Project / activity name	Description						Proposed start	: date	Proposed end date		
Project / activity 1	Produce a clear place	o-hasod fut	ure ambition fo	r Merton based	on robust and t	transnarent	l		Jul-22		
	engagement with cor					indisparent	l				
		innunico,	, partiers, starre	a white staticity	lacis.		<u> </u>				
Project / activity 2	Develop an evidence	eled approa	ach to data and	intelligence that	supports delive	ery of Merton the	l		Jul-22		
	Place ambition; and o	drives a cul	lture of evidence	e based decision	ı making		<u> </u>				
Project / activity 3	Develop plans to deli	ivery this a	mbition and mo	unitor delivery			l		Jul-22		
				mitor delivery.			<u> </u>				
							l				
Potential barriers to achieving object	ive										
Description of barrier							Mitigating A	ctions			
Ambition and priorities are not adopte	ad by Cabinat			Draft Ambition and priorities shared with LSG and CMT for comment							
Ambilion and priorities are not daople	a by cabinet										
Financial pressures on the council and its partners to deliver					Performance monitoring to CMT						
Impact on the customer/end user											
Transparent priority setting through a	clear and engaged identificat	tion of Mer	rton's ambition								
Partners / interdependencies											
All departments across the council nee		y to shape (and develop the	e ambition; Partr	ner organisation	is and wider stakeh	olders have cor	itributed to the deve	lopment of the ambition?		
through various routes of engagement	t as part of the conversation.										

Page 318

Service Objective 2	ce Objective 2						Corporate Ambition link (select from drop down) - each objective should contribute to at least one of the council's corporate ambitions							
Develop a collaborative approach to building long term strength based community resilience														
that uses learning from the COVID-19 respons	se and embeds strateg	gic system-le	d decision	Support our	most vulnerable	residents of all age	S							
making				Bridge the ga	ap and reduce ine	equalities								
Performance Measures														
Indicator	2020 /21 Actual	RAG	2021/22 Target	2022/23 Target	2023/24 Target	2024/25 Target	2025/26 Target	Frequency	Polarity					
Number of volunteers recruited through MVSC	1211	Green	367	385	404	424	445	Quarterly	High					
Projects / key activities to support the objec	tive (provide a brief d	escription of	f any projects /	key pieces of v	vork that will end	able you to meet th	e objective)							
Project / activity name	Description						Proposed start	date	Proposed end date					
Project / activity 1	Merton Partnership priority setting	governance	review to strea	amline reportin	ng and strengther	n system-led		Apr-21	Oct					
Project / activity 2	Develop a strength-l evidence and intellig		-			builds on		Jan-22	Mar					
Project / activity 3	Support community Infrastructure Suppo				ne Strategic Partr	ners Programme -		Mar-22	Mar-					
otential barriers to achieving objective														
Description of barrier				Mitigating Actions										
Capacity and strengths of the VCS to respond	to the preventative m	nodel		State of the sector mapping as part of the design phase										
							Performance monitoring of current funding agreements for pressure points and risks Financial planning and cost analysis							
Financial challenge to Year 3 SPP funding				FI	inancial planning	and cost analysis								
Impact on the customer/end user				h										
Streamlined services that provide clear access Partners / interdependencies	s to early intervention	models dell	verea from witi	nin the commu	nity									
Departmental commissioners and grant fund	ers (minimum of Adul	ts, Children's	s, Public Health	and Housing);	dependency on p	partnership funding	g to commission	state of the sector re	port					
Service Objective 3				Corporate Ambition link (select from drop down) - each objective should contribute to at least one of th council's corporate ambitions										
Lead an effective and adaptable Scrutiny fund	Continuously improve													
improvements that matter to local people. Us	Bridge the gap and reduce inequalities													
collaboration with officers and partners and c	lrives a focus on impa	ct.		Create a great place to grow up and live in										
Performance Measures														
Indicator	2020 /21 Actual	RAG	2021/22 Target	2022/23 Target	2023/24 Target	2024/25 Target	2025/26 Target	Frequency	Polarity					
% Councillors who agree scrutiny function is effective	64%	Red	75%	75%	80%	80%	80%	Annually	High					

Project / activity 1 Cont Outc Outc Project / activity 2 Explosupp Project / activity 3 Refrance Project / activity 4 Impact of barrier Impact of reduced scrutiny resources Demand for additional scrutiny activities in light of Lack of engagement by partners, officers and stake Impact on the customer/end user That scrutiny work programmes reflect the concern Partners / interdependencies All departments, partners and wider stakeholders b Service Objective 4 Lead the council's modernisation programme, builda effective new ways of working; managing delivery to evidential staff engagement and participation. Performance Measures Indicator 20 n/a	come focused ta loring new deliv oport effective so reshing and rais I interaction witi gramme for new f financial press eholders ns of the public	ask groups very models a crutiny panels ing the extern h residents, p v Members ures and work und present or as	and use of techn s and task group nal profile of Scr partners and stal	ology to build ss rutiny to incre keholders inc E keholders inc E f Commission, f depth inquirie Corporate A	d a portfolio of teo ease local knowled luding through the Embed scrutiny wi Revitalise external Panels and task gues; all Councillors	on governance and chniques to dge, engagement e inductino thin wider policy te l scrutiny protocol of roup reviews can d including Cabinet.	and raise positive emonstrate tan <u>c</u>	Ongoing Ongoing Ongoing tions rgies and provide supp e profile with partners gible outcomes and imp		
outc Project / activity 2 Explanation Supp Project / activity 3 Refr and prog Potential barriers to achieving objective Description of barrier Impact of reduced scrutiny resources Demand for additional scrutiny activities in light of Lack of engagement by partners, officers and stake Impact on the customer/end user That scrutiny work programmes reflect the concern Partners / interdependencies All departments, partners and wider stakeholders b Service Objective 4 Lead the council's modernisation programme, build effective new ways of working; managing delivery to evidential staff engagement and participation. Performance Measures Indicator 20 n/a	come focused ta loring new deliv oport effective so reshing and rais I interaction witi gramme for new f financial press eholders ns of the public	ask groups very models a crutiny panels ing the extern h residents, p v Members ures and work und present or as	and use of techn s and task group nal profile of Scr partners and stal	ology to build ss rutiny to incre keholders inc E keholders inc E f Commission, f depth inquirie Corporate A	d a portfolio of teo ease local knowled luding through the Embed scrutiny wi Revitalise external Panels and task gues; all Councillors	chniques to dge, engagement e inductino thin wider policy te l scrutiny protocol o roup reviews can d including Cabinet.	eam exploit syne	Ongoing Ongoing Congoing itions rgies and provide supp e profile with partners gible outcomes and imp	end March 2023 end March 2023 port to scrutiny officers poroved services for loca	
supp Project / activity 3 Refraand prog Potential barriers to achieving objective Description of barrier Impact of reduced scrutiny resources Demand for additional scrutiny activities in light of Lack of engagement by partners, officers and stake Impact on the customer/end user That scrutiny work programmes reflect the concern Partners / interdependencies All departments, partners and wider stakeholders b Service Objective 4 Lead the council's modernisation programme, builda effective new ways of working; managing delivery to evidential staff engagement and participation. Performance Measures Indicator 20 n/a	pport effective so reshing and rais d interaction with gramme for new <i>f financial press</i> <i>eholders</i> <i>ns of the public</i>	ures	s and task group nal profile of Sci partners and sta	rutiny to incre keholders inc E E Commission, i depth inquirie	ease local knowled luding through the mbed scrutiny wi Revitalise external Panels and task gues; all Councillors	dge, engagement e inductino ithin wider policy te l scrutiny protocol o roup reviews can d including Cabinet.	eam exploit syne	Ongoing tions rgies and provide supp e profile with partners gible outcomes and imp	end March 2023 Port to scrutiny officers	
Project / activity 3 Refree and prog Potential barriers to achieving objective Description of barrier Impact of reduced scrutiny resources Demand for additional scrutiny activities in light of Lack of engagement by partners, officers and stake Impact on the customer/end user That scrutiny work programmes reflect the concern Partners / interdependencies All departments, partners and wider stakeholders b Service Objective 4 Lead the council's modernisation programme, build effective new ways of working; managing delivery to evidential staff engagement and participation. Performance Measures Indicator 20 n/a	reshing and rais I interaction wit gramme for nev f financial press eholders ns of the public	ing the extern h residents, p v Members ures and work und present or as	nal profile of Sci partners and sta	rutiny to incre keholders inc E E Commission, in depth inquirie	Iuding through the Embed scrutiny wi Revitalise external Panels and task g es; all Councillors	e inductino ithin wider policy te scrutiny protocol o roup reviews can d including Cabinet.	eam exploit syne	tions rgies and provide supp e profile with partners yible outcomes and imp	oort to scrutiny officers	
and prog Potential barriers to achieving objective Description of barrier Impact of reduced scrutiny resources Demand for additional scrutiny activities in light of data for additional scrutiny activities and stake for additional scrutiny work programmes reflect the concerner partners / interdependencies All departments, partners and wider stakeholders be data for additional scrutiny modernisation programme, build a effective new ways of working; managing delivery are evidential staff engagement and participation. Performance Measures Indicator 20 n/a	l interaction witi gramme for nev f financial press eholders ns of the public	h residents, p v Members ures and work und present or as	bartners and sta	keholders inc E E Commission, I depth inquirid	Iuding through the Embed scrutiny wi Revitalise external Panels and task g es; all Councillors	e inductino ithin wider policy te scrutiny protocol o roup reviews can d including Cabinet.	eam exploit syne	tions rgies and provide supp e profile with partners yible outcomes and imp	port to scrutiny officers	
Progenetial barriers to achieving objective Description of barrier Impact of reduced scrutiny resources Demand for additional scrutiny activities in light of dack of engagement by partners, officers and stake Impact on the customer/end user That scrutiny work programmes reflect the concern Partners / interdependencies All departments, partners and wider stakeholders b Service Objective 4 Lead the council's modernisation programme, buildaeffective new ways of working; managing delivery to evidential staff engagement and participation. Performance Measures Indicator 20	gramme for nev f financial press eholders ns of the public	v Members ures and work und present or as	dertaken in the d	Commission, I depth inquirie	Embed scrutiny wi Revitalise external Panels and task g es; all Councillors	thin wider policy te scrutiny protocol o roup reviews can d including Cabinet.	eam exploit syne	rgies and provide supp e profile with partners yible outcomes and imp	proved services for loca	
Potential barriers to achieving objective Description of barrier Impact of reduced scrutiny resources Demand for additional scrutiny activities in light of Lack of engagement by partners, officers and stake Impact on the customer/end user That scrutiny work programmes reflect the concern Partners / interdependencies All departments, partners and wider stakeholders b Service Objective 4 Lead the council's modernisation programme, buila effective new ways of working; managing delivery to evidential staff engagement and participation. Performance Measures Indicator 20	f financial press eholders ns of the public	ures and work und present or as		Commission, depth inquirie	Revitalise external Panels and task g es; all Councillors	l scrutiny protocol o roup reviews can d including Cabinet.	eam exploit syne	rgies and provide supp e profile with partners yible outcomes and imp	proved services for loca	
Description of barrier Impact of reduced scrutiny resources Demand for additional scrutiny activities in light of Lack of engagement by partners, officers and stake Impact on the customer/end user That scrutiny work programmes reflect the concern Partners / interdependencies All departments, partners and wider stakeholders b Service Objective 4 Lead the council's modernisation programme, build effective new ways of working; managing delivery to evidential staff engagement and participation. Performance Measures Indicator 20 n/a	eholders ns of the public	and work und present or as		Commission, depth inquirie	Revitalise external Panels and task g es; all Councillors	l scrutiny protocol o roup reviews can d including Cabinet.	eam exploit syne	rgies and provide supp e profile with partners yible outcomes and imp	proved services for loca	
Impact of reduced scrutiny resources Demand for additional scrutiny activities in light of Lack of engagement by partners, officers and stake Impact on the customer/end user That scrutiny work programmes reflect the concern Partners / interdependencies All departments, partners and wider stakeholders b Service Objective 4 Lead the council's modernisation programme, build effective new ways of working; managing delivery to evidential staff engagement and participation. Performance Measures Indicator 20 n/a	eholders ns of the public	and work und present or as		Commission, depth inquirie	Revitalise external Panels and task g es; all Councillors	l scrutiny protocol o roup reviews can d including Cabinet.	eam exploit syne	rgies and provide supp e profile with partners yible outcomes and imp	proved services for loca	
Demand for additional scrutiny activities in light of Lack of engagement by partners, officers and stake Impact on the customer/end user That scrutiny work programmes reflect the concern Partners / interdependencies All departments, partners and wider stakeholders b Service Objective 4 Lead the council's modernisation programme, build effective new ways of working; managing delivery to evidential staff engagement and participation. Performance Measures Indicator 20 n/a	eholders ns of the public	and work und present or as		Commission, depth inquirie	Revitalise external Panels and task g es; all Councillors	l scrutiny protocol o roup reviews can d including Cabinet.	and raise positive emonstrate tan <u>c</u>	e profile with partners gible outcomes and imp	proved services for loca	
Lack of engagement by partners, officers and stake Impact on the customer/end user That scrutiny work programmes reflect the concern Partners / interdependencies All departments, partners and wider stakeholders b Service Objective 4 Lead the council's modernisation programme, build effective new ways of working; managing delivery to evidential staff engagement and participation. Performance Measures Indicator 20 n/a	eholders ns of the public	and work und present or as		Commission, depth inquirio	Panels and task g es; all Councillors	roup reviews can d including Cabinet.	emonstrate tan <u>ç</u>	jible outcomes and imj		
Impact on the customer/end user That scrutiny work programmes reflect the concern Partners / interdependencies All departments, partners and wider stakeholders b Service Objective 4 Lead the council's modernisation programme, build effective new ways of working; managing delivery to evidential staff engagement and participation. Performance Measures Indicator 20	ns of the public	present or as		Commission, depth inquirio	Panels and task g es; all Councillors	roup reviews can d including Cabinet.	emonstrate tan <u>ç</u>	jible outcomes and imj		
That scrutiny work programmes reflect the concern Partners / interdependencies All departments, partners and wider stakeholders b Service Objective 4 Lead the council's modernisation programme, build effective new ways of working; managing delivery to evidential staff engagement and participation. Performance Measures Indicator 20 n/a		present or as		depth inquirio	es; all Councillors	including Cabinet.				
Partners / interdependencies All departments, partners and wider stakeholders b Service Objective 4 Lead the council's modernisation programme, build effective new ways of working; managing delivery to evidential staff engagement and participation. Performance Measures Indicator 20 n/a		present or as		depth inquirio	es; all Councillors	including Cabinet.				
All departments, partners and wider stakeholders b Service Objective 4 Lead the council's modernisation programme, build effective new ways of working; managing delivery to evidential staff engagement and participation. Performance Measures Indicator n/a	being called to p		witnesses to in-	Corporate A			n) ooch objecti			
Service Objective 4 Lead the council's modernisation programme, buila effective new ways of working; managing delivery is evidential staff engagement and participation. Performance Measures Indicator 20 n/a	being called to p		witnesses to in-	Corporate A			n) oach chiacti			
effective new ways of working; managing delivery a evidential staff engagement and participation. Performance Measures Indicator 20 n/a				council s co	porate ambition	•	nj - each objecti	ve should contribute t	o at least one of the	
effective new ways of working; managing delivery a evidential staff engagement and participation. Performance Measures Indicator 20 n/a	lding on evidenc	e and feedba	ick to establish	Continuousl	•	-				
evidential staff engagement and participation. Performance Measures Indicator n/a	-	-			/					
Performance Measures Indicator 20 n/a	vidential staff engagement and participation.									
n/a										
·	020 /21 Actual	RAG	2021/22 Target	2022/23 Target	2023/24 Target	2024/25 Target	2025/26 Target	Frequency	Polarity	
Ducients / key estivities to support the chiesting /	larouido a briof	docarintian	f any projects /	kau niasas of	work that will one	while we want to meast th	a abiastival			
Projects / key activities to support the objective (μ		description of	f any projects / I	key pieces of	work that will end		-	4.4.4	Duana and and data	
	scription	ار من امان مار ما					Proposed start	date	Proposed end date	
mod	del			_	on's long-term bus		Ongoing		Mar-23	
			•	to digitally en	hance and redesig	gn end to end	Ongoing		Mar-23	
Project / activity 3 Rede	olore options and vice delivery acr	USS KEY CUSIO	omer facing serv	ices						

Description of barrier							Mitigating A							
Staff changes/turnover resulting in lack of co	ntinuity, skills and org	anisational	intelligence	Re	duce number of	fixed term posts ai	nd embed funct	ion with joint Policy &	Improvement Team					
Project capacity					eekly team catch shboard	ups and monitorin	g/alignment of	tasks and deadlines th	nrough a team					
Organisational understanding of and capacit	y to respond to the pr	ojects effect	ively	Cle	ear communicati	on and engageme	nt plan for staff							
Impact on the customer/end user	· · · ·													
Delivery of a modernisation programme that	fully supports and end	ables the co	uncil to work ef	fectively and ef	and efficiently into the immediate future.									
Partners / interdependencies														
All departments and staff across the council	will need to embrace t	he opportun	ities presented	by the moderni	isation programı	me. Particular depe	endencies for de	embed function with joint Policy & Improvement Team (alignment of tasks and deadlines through a team plan for staff dencies for delivery are with HR & ICT each objective should contribute to at least one of the composed start date Proposed end date						
Service Objective 5				Corporate Am	nbition link (sele	ct from drop dowi	n) - each object	ive should contribute	to at least one of the					
To deliver an updated communications & eng	gagement strategy, in	order to alig	jn	Continuously	improve									
communications to council priorities, deliver change	a consistent narrative,	and deliver	internal											
Performance Measures														
Indicator	2020 /21 Actual	RAG	2021/22 Target	2022/23 Target	2023/24 Target	2024/25 Target	-	Frequency	Polarity					
% of positive and neutral media coverage	94.71%	Green	75%	75%	75%	75%	-	Monthly	High					
	5 117 170	oreen	7370	,,,,,	, 3/0	, 3, 0		wieneny						
% of positive and neutral media coverage Projects / key activities to support the object	tive (provide a brief d	escription o	f anv proiects /	kev pieces of w	ork that will ena	ble vou to meet th	e obiective)		ļ					
Project / activity name	Description		,,,,,,,,,,,,,,,,,,,,,,,,,,,,,,,,,,,,,,,	,, ,										
Project / activity 1	Project / activity 1 Deliver Comms Strategy proposal							ongoing						
		0/1 1	•				5 5		5 5					
Potential barriers to achieving objective									•					
Description of barrier							Mitigating A	ctions						
Impact on the customer/end user														
Partners / interdependencies														
Service Objective 6				Corporate Am	nbition link (sele	ct from drop dow	n) - each object	ive should contribute	to at least one of the					
To continue to deliver public health commun	ications & engagemen	nt in line with	n emerging	Support our n	nost vulnerable r	esidents of all age	S							
trends, data and announcements, as part of	Keep Merton Safe													
Deufermenne Messures														
Performance Measures	2020 /21 Actual	PAG	2021/22	2022/22	2023/24	2024/2E Target	2025/20	Frequency	Polority					
Indicator	2020 / 21 Actual	RAG	2021/22 Target	2022/23 Target	Z0Z3/Z4 Target	2024/25 Target	2025/26 Target	Frequency	Polarity					

	n/a												
	Projects / key activities to support the object	t ive (provide a brief a	lescription of	f anv proiects / k	kev pieces of v	vork that will ena	ble vou to meet th	e obiective)					
	Project / activity name	Description			,, ,	Proposed start date Proposed end date							
	Project / activity 1					ongoing		ongoing					
	Project / activity 2	Alignment with Long	don commur	nications standa	rds			ongoing		ongoing			
	Project / activity 3												
	Potential barriers to achieving objective												
	Description of barrier							Mitigating A	ive should contribute t Frequency Monthly Monthly Monthly Monthly Monthly Monthly State 2021 Nov-21 Feb-22				
	Impact on the customer/end user	Monthly CMT evaluation report Alignment with London communications in a second communications in a second communication is a second communication in a second communication in a second communication in a second communication is a second communication in a second communication in a second communication is a second communicatex second communication is a second communica											
		Description Monthly CMT evaluation report Alignment with London communicat iective											
	Partners / interdependencies												
	Service Objective 7				-		ct from drop dow	n) - each objec	tive should contribute	to at least one of the			
-	Customer Contact				Continuously	/ improve							
D													
ADR	Performance Measures	1	1				I -		1				
D	Indicator	2020 /21 Actual	RAG	2021/22	2022/23	2023/24	2024/25 Target	-	Frequency	Polarity			
در :				Target	Target	Target		Target					
S	First contact resolution (Merton Link)	97.61%	Green	75%	76%	77%	78%		Monthly	High			
S	Income from Registrars' events	£397,559	Amber	400,000	400,000	400,000	400,000			High			
	Digital take up (CRM services)	73.32%	Green	61%	63%	65%	67%		,	High			
	Ease of use of website - %	53.26%	Green	46%	47%	48%	49%			High			
	Appointment availability of Registration	100%	Green	95%	95%	95%	95%		Monthly	High			
	Services	100%	Green	5570	5570	5570	5570						
	Projects / key activities to support the object	tive (provide a brief a	lescription oj	f any projects / k	key pieces of v	vork that will ena	ble you to meet th	e objective)		•			
	Project / activity name	•						Proposed star	t date	Proposed end date			
	Merton's Translation Service	Move to an outsourced solution offering a better and more accessible service						2021	Jun-22				
	Registration Services	Explore the potentia	al to incereas	se the venue off	ering and mai	ket to become th	e best wedding		Nov-21	Mar-22			
			-										
	Concessionary Travel	Review to digitilise t	the offering a	and improve the	customer ex	perience.			Feb-22	Sep-22			
	Potential barriers to achieving objective												
	Description of barrier							Mitigating A	Actions				
	Impact on the customer/end user								arget Monthly High Monthly High Monthly High Monthly High Monthly High Monthly High Ctive) Dised start date Proposed end date 2021 Jun-22 Nov-21 Mar-22				
	Partners / interdependencies												

Service Objective 8				Corporate Am	bition link (sele	ect from drop down	n) - each objec	tive should contribut	te to at least one of		
Increased efficiency in complaints handling an	d response			Select							
Performance Measures											
Indicator	2020 /21 Actual	RAG	2021/22	2022/23	23 2023/24	2024/25 Target	2025/26	Frequency	Polarity		
	2020 / 22 / 10000		Target	Target	Target	202 1, 20 Tulget	Target	inequency	i chanty		
% of Complaints dealt with in time	75.51%	Red	90%	90%	90%	90%	90%	Monthly	High		
% of Complaints progressed to Stage 2	11.57%	Red	9%	9%	9%	9%	9%	Quarterly	Low		
% of Ombudsman investigations answered in time	69.23%	Red	90%	90%	90%	90%	90%	Quarterly	High		
% of Ombudsman contact answered in time	95.83%	Green	90%	90%	90%	90%	90%	Monthly	High		
% of Ombudsman complaints partially or fully upheld	26.00%	Green	60%	60%	60%	60%	60%	Quarterly	Low		
Projects / key activities to support the object		lescription oj	f any projects /	key pieces of we	ork that will end	-	-				
Project / activity name	Description						Proposed star	rt date	Proposed end da		
Potential barriers to achieving objective											
Description of barrier											
				Mitigating Actions							
Impact on the customer/end user											
Deutonau (internet and and inc											
Partners / interdependencies											

HR input and support is a key dependency for delivery of this service plan, with particular focus on outcome 4 and the modernisation programme.

Technology

ICT input and support is a key dependency for delivery of this service plan, with particular focus on outcome 4 and the modernisation programme.

Service improvement

Continuous improvement is a key theme throughout this service plan. The team continues to work from the corporate centre to support and challenge the organisation and its departments to deliver ongoing improvements through the objectives detailed in the delivery plan.

The CPI division has savings multiple savings built in to the MTFS over the next 2 years, as detailed below. The financial performance of the division has been impacted by Covid-19 in recent years, particularly in the Registrars Service. Recovery in the division has been strong, though there could a negative impact again depending on the how the situation with covid develops and any possible restrictions re-introduced as a result.

		DEPART	MENTAL BUDG	ET AND RESOU	URCES				2022/23 Expenditure 2022/23 Income
Revenue £'000s	Final Budget 2020/21	Actual 2020/21	Budget 2021/22	Forecast Variance 2021/22 P8	Budget 2022/23	Budget 2023/24	Budget 2024/25	Budget 2025/26	
Expenditure	5,397	5,939	6,058	(220)	6,202	6,177	6,222	6,267	
Employees	2,345	2,255	2,312	(94)	2,462	2,412	2,412	2,413	
Premises	117	82	94	128	97	98	99	101	■Premises
Transport	1		1	(2)	2	2	2	2	Beimbursements
Supplies & Services	1,995	2,889	2,732	(58)	2,731	2,751	2,792	2,832	
3rd party payments	233		195	(195)	167		172	175	
Support services	705	713	724	0	744	744	744	744	Recharges
Depreciation									Reserves
Revenue £'000s	Final Budget 2020/21	Actual 2020/21	Budget 2021/22	Forecast Variance 2021/22 P8	Budget 2022/23	Budget 2023/24	Budget 2024/25	Budget 2025/26	Supplies & Services
Income	4,359	5,053	4,071	4	4,201	5,247	5,247	5,247	■3rd party payments
Government grants	0	42		(19)	0	0	0	0	
Reimbursements	3	178		3	3	3	3	3	
Customer & client receipts	982	449		19		1,014	1,014	1,014	Support services
Recharges	3,571	4,384	4,234		4,230	4,230	4,230	4,230	
Reserves	(198)		(1,148)		(1,046)	0	0	0	
Capital Funded									
Council Funded Net Budget	1,038	886	1,987	(216)	2,001	929	975	1,020	
Capital Budget £'000s	Final Budget 2020/21	Actual 2020/21	Budget 2021/22	Forecast Variance 2021/22 P8	Budget 2022/23	Budget 2023/24	Budget 2024/25	Budget 2025/26	Summary of major budget etc. changes
- (0									2022/23
Customer contact Programme		0	150	0	1,226	1,000	100	1,000	Saving 2019-20 CS04 Reduce strategic partner grant by 10% -£78k
Ū									Saving 2019-20 CS28 cash collection reduction -£13k
								1	Saving 2020-21 CS7 Staff reductions -£75k
								1	Saving 2022-23 CS5 Increase income budget in Registrars service -£32k
Ň									Saving 2022-23 CS6 Reduction in cash collection costs - E20k
ਹੈਂ ਹੈ									Saving 2022-23 CSB Delete Head of Information Governance post (£29k saving shown in Corporate Governance and £15k shown in CPI) -£15k
01									Saving 2022-25 CS6 Delete Head of information Governance post (zzak saving shown in Corporate Governance and z tak shown in CFI) -z tak
		-							
	0	0	150	0	1,226	1,000	100	1,000	2023/24
									Saving 2018-19 CS15 Policy and Partnership - Reduce headcount by 1fte -£50k Saving 2022-23 CS7 Rationalisation of Merton Link budgets -£20k
									2024/25
									2025/26

		Service Plan for : Huma		
Service Manager:	Liz Hammond		Cabinet Member: Cllr. Tobin Byers	
		Overview of the servic	e	
The HR Service's objective				
•	orce, which is responsive to changi	5		
	•	itive to the needs of all individuals in the team		
•	sentative of and sensitive to the co	•		
HR policies are clear an	d consistent, and are focussed on	a manager-led approach to managing staff issues		
Wo will achieve this by or	ocuring that we can attract and rot	ain the very best talent, that we can grow and develop interna	ally the skills that we need by maximising the appro	aticochin low, and oncourage our staff to
•	•	Service aims to provide the strategic advice and support that N	, , , , , , , , , , , , , , , , , , , ,	increasing levy and encourage our start to
		Merton's ambitions		
		Support our most vulnerable resid	dents of all ages	
		Maintain a clean and safe en	vironment	
		Create a great place to grow u	p and live in	
		Build resilient commun	-	
		Bridge the gap and reduce in		
		0 01	•	
		Continuously improv		
		What do we need to do	o?	
Cust	omer Insight	Data and intelligence	National / Regional policy implications	Working to be London's Best Counci
70 of the most senior m	nanagers were surveyed in July	Black Lives Matters and the COVID related issues have	COVID 19 has clearly impacted on our ability to	HR are contributing to and/or leading of
2020 in order to influer	nce the HR Operating model	shown that B.A.M.E staff are at higher risk of COVID and	deliver face to face training with the majority of	number of workstreams that support o
review. The work on th	is was put on hold pending the	this has focused our need for enhanced data and	training now being delivered online. We have	desire to be London's Best Council. Hy
retirement of the CEO a	and recruitment of a new CEO.	intelligence on our B.A.M.E staff workforce. Equality and	also had to continually keep updating all our	Working, new Workforce Strategy,
This work will resume o	once the new CEO has reviewed	diversity monitoring across all the main protected	COVID related guidance as the pandemic and	Apprenticeship Strategy, revised HR
their senior team struct		characteristics have been increased, culminating in an	the Government's approach to it has changed.	Operating Model. We are also in the
-	y was reviewed in June 2020 as a	Annual Equalities and Diversity in Employment Report	We have also had to put in place a lot of	process of changing our iTrent and pay
	as an element of how we deliver	which is now run annually and which focuses on all	guidance and support for Managers and staff	provider which enables us to utilise ne
<i>·</i> · ·	ed by the pandemic. As an	protected characteristics. The REN Staff forum are a key	who are now predominately home working.	and enhanced functionality in iTrent.
•	e training had to stop with	source of intelligence for the HR team concerning policy	Health and wellbeing has been prioritised. We	Streamlining processes, enhanced self-
	nove to online and we have	reviews, training, Staff Pulse survey on RACE and many	are currently working with external consultants	service and a new Learning Manageme
	r advice and guidance for the	other initiatives that we seek their support and guidance	to help us redesign our workplace setting to	System. We will also be implementing
	who are now home working and	on. The bi-annual staff survey ran in December 2020	accommodate a hybrid working approach that	new on line appraisal process with an
	ble future. This included survey	which was enhanced with equality questions. The survey	is now very much embedded as the future way	embedded link to enabling Merton to
	complaints/compliments and set	responses are broken down into all the equality strands	of working across the UK.	enhance and grow its talent. HR has be
	ou are planning to deliver your	and the Equalities Steering Group will be responsible, together with the REN staff forum, for designing an action		team that has continually been looked for advice and to lead the way on
		together with the Kelv stan forum, for designing an action		for advice and to lead the way of
service reflects feedbac		nlan that addresses and responds to any key themes		supporting the council's COV/ID response
service reflects feedbac The current workforce	strategy is due for renewal in AT have received a paper with a	plan that addresses and responds to any key themes arising. CMT are regularly updated with progress on all		supporting the council's COVID responses and our recovery as we move into a net our re

This will include engagement with DMT's and the wider Leadership Group. Directors will be accountable for leading on a part of the strategy and running focus groups with staff in order to enable a staff led approach to designing the new strategy. The aim is for the new strategy to go live in April 2022. The key customers of the service are the Directorates of the Council, the Members and Merton Schools. EIA assessments are undertaken at all appropriate times.	focuses on race equality within the social care workforce. In December 2021 we are running an ED&I survey, which whilst incorporating the broader view of protected characteristics has a heavy weighting towards RACE. Results will be available by January 2022 and will provide us with important insight and intelligence on inclusion within the Council. We also rely heavily on data to monitor the impact of COVID on the workforce, provide senior management with intelligence and analysis of trends in workforce health and wellbeing, the impact of training and training needs and the data from customer insight in how to design our service offering. All of this intelligence has influenced the support and training	
strategy to go live in April 2022.		
The key customers of the service are the Directorates of		
assessments are undertaken at all appropriate times.		
	5 5	
	intelligence has influenced the support and training	
	provided to staff around mental and physical health and	
	will influence the design of our new Workforce Strategy.	

	Where are we now?	
Objectives from the last service plan refresh:	Progress made against objectives:	Close / carry forward?
Developing Our Talent - this includes Induction, Being a Manager in Merton training, New Appraisal process, Procurement frameworks for Apprenticeship, Essential Skills training, Adult Social Care training, Kickstart, Embedding talent management and succession planning. Schools L3 cohort	Excellent progress has been made in putting in place procurement frameworks for Apprenticeships, Essential Skills training and Adult Social Care and this work is complete. Induction has been reviewed and is now an on line training course and we also have revised the New Managers Induction. We have successfully recruited 27 new Kickstarts with a view to having 40 by the time the initiative closes. The paper appraisal process was reviewed and rolled out in April 21 and we aim to have a new on line appraisal process in place in readiness for April 2023. This will link with the work on Talent management and succession planning. Work on developing our talent will be a recurring theme in the 2022/23 service plan	Carry forward
Member Development	A lot of work has been undertaken towards member development but we have an election next year and we will be continuing to prepare for new members coming on board and therefore this will remain an ongoing objective	Carry forward
Health and Wellbeing	All activities in last year's plan have been achieved (with the exception of the accreditation for the London Healthy Workplace Charter). However health and wellbeing plays a major part within our strategy moving forward and therefore remains an ongoing objective.	Carry forward

Remote Working	All the activities in last years' service plan have been delivered but we are now embedding Hybrid working as a permanent way of working moving forward and therefore will be an ongoing action for 2022/23 Service Plan	Carry forward
Equalities and Diversity	We have implemented the Annual Equalities in Employment Report. We are participating in the WRES pilot and have now submitted two data returns and an action plan. We have in place a Black Lives Action plan that is being progressed and monitored through the Equality Steering Group. We are in the process of conducting an ED&I survey which will provide valuable intelligence to the type of anti-racism training we being into Merton. We will have launched in January 2022 Bystander training for all staff. The mutual mentoring programme will also commence once the survey results have been received as these will also benefit the mutual mentoring programme roll out.	Carry forward

Service Objective 1				will we get the		ect from dron d	own) - each obiec	tive should con	ribute to at least one of		
				Corporate Ambition link (select from drop down) - each objective should contribute to at least one of council's corporate ambitions							
The performance measures below are corpore	ate as opposed to mea	suring HR pe	rformance.	Continuously improve							
Therefore Service Objective 1 has been left de	liberately blank and s	ervice objecti	ves will								
commence at no. 2 below.											
Performance Measures						-					
Indicator	2020/21 Actual	RAG	2021/22 Target	2022/23 Target	2023/24 Target	2024/25 Target	2025/26 Target	Frequency	Polarity		
No. of working days per FTE lost to sickness absence excluding schools	8.04	Red	7	8.5	TBC	ТВС	ТВС	Quarterly	Low		
Length of time from Job being advertised to offer being made (REVISED SCOPE)	37.6 days	Green	45 days	45 days	45 days	45 days		Monthly	Low		
Completion of all performance appraisals	71%	Red	100%	100%	100%	100%		Annually	High		
Voluntary turnover rate (the rate of resignations)	5.26%	Green	12%	12%	12%	12%		Quarterly	Low		
No. of Apprenticeship starts excluding schools (Govt Apprenticeship Levy Scheme)	5	Red	60	60	60	60		Quarterly	High		
No. of Apprenticeship starts in schools (Govt Apprenticeship Levy Scheme)	13	Red	30	30	30	30		Quarterly	High		
Projects / key activities to support the objec	tive (provide a brief de	escription of a	any projects / ke	ey pieces of work	that will enable	e you to meet th	e objective)				
	Description	<u> </u>				•	Proposed start	date	Proposed end dat		
Project / activity 1	-										
Potential barriers to achieving objective							-				
Description of barrier							Mitigating	Actions			
Many of these indicators are corporate indica	tors for Merton Counc	il and are no	t owned by HR			Regular	report on indicat	ors and review a	t CMT		
· · · · ·			•			-					
Impact on the customer/end user											
Partners / interdependencies											

Service Objective 2		bition link (sele orate ambitions		own) - each obje	ctive should contribut	e to at least one of th					
Developing our Talent (this links to and for	ms part of the Workford	e Strategy	action plan)	Bridge the gap and reduce inequalities Continuously improve							
Performance Measures											
Indicator	2020/21 Actual	RAG	2021/22 Target	2022/23 Target	2023/24 Target	2024/25 Target	2025/26 Target	Frequency	Polarity		
Retention of staff who score 4 in their performance review - therefore indicated as a high performer	To be measured from 22/23		No target as not an indicator in 20/21	75%	75%	75%	75%	Annually			
Reduction of Apprenticeship levy underspend	£415,571		No target as not an indicator in 20/21	£300,000	£100,000	£50,000	£0				
Projects / key activities to support the obje	ctive (provide a brief des	scription of	any projects / key	pieces of work	that will enable	e you to meet th	e objective)				
Project / activity name	Description			, ,		,	Proposed start	date	Proposed end date		
Project / activity 1	New Online Appraisal P	rocess						Apr-22	Apr-2		
Project/activity 2	Embed our Apprentices our Apprenticeship levy		y and increase tak	e up of Appren	ticeships and th	us maximising		Jan-22	Mar-2		
Project / activity 3	Develop and Embed Ta	lent Manag	ement programm	e				Mar-2			
Project / activity 4	Develop and Embed Su	ccession Pla	anning Programm	e				Mar-2			
Project/activity 5	Design and roll out of t	he Workfor	ce Strategy Actior	Plan for 2022	to 2025		Jan-22 Ma				
Potential barriers to achieving objective											
Description of barrier							Mitigating	Actions			
Managers who do not engage with the talen actively try to support and bring on their sta	-	cession plan	nning frameworks	ks and do not Pending reintroduction of appraisals							
insufficient funding to recruit supernumer	ary apprentices into the planning goals	business to	support long tern	m succession CMT paper							
Impact on the customer/end user	proming goons										
Partners / interdependencies											
Service Objective 3					bition link (sele orate ambitions	•	own) - each objeo	ctive should contribut	e to at least one of th		
Members Development (this links to and fo	rms part of the Workfor	rce Stratea	y action plan)	Continuously							
· · · · · · · · · · · · · · · · · · ·	,,		,,	,	nost vulnerable r	residents of all a	iges				
				Build resilient			-				

Indicator	2020/21 Actual	RAG	2021/22 Target	2022/23 Target	2023/24 Target	2024/25 Target	2025/26 Target	Frequency	Polarity
80% of Members attendance at mandatory training (Local Indicator)	Not baseline during this year	Not Yet Known	80%	80%	80%	80%	80%	Annually	High
Projects / key activities to support the obje	ctive (provide a brief de	scription of a	any projects / ke	y pieces of work	that will enable	e you to meet th	e objective)		1
Project / activity name	Description						Proposed start	date	Proposed end date
Project / activity 1	Develop Members Trai							Dec-21	Jul-
Project / activity 2	Deliver Members Train				22-23			Dec-21	Jul-
Project / activity 3	Deliver "Being a Cound							Jan-22	? Apr-
Project / activity 4	Develop Members Trai	ning Progran	nme & Material	for 2022 Cohort	:			Dec-22	? Mar-
Project / activity 5	Deliver Monthly Newsl	etters promo	oting Members	Fraining and Bus	iness updates			May-22	? Ongoir
Potential barriers to achieving objective									
Description of barrier							Mitigating	Actions	
Despite providing a comprehensive list of tro poor take up of training on offer	aining that members hav	ve identified	that they need a	there is still a	Online training	g offer will prov	ide members with mandatory	n more flexibility of w training	hen then can complet
participation on paid for events Impact on the customer/end user									
participation on paid for events Impact on the customer/end user Partners / interdependencies									
Impact on the customer/end user				-	nbition link (sele	•	own) - each objeo	ctive should contribut	te to at least one of t
Impact on the customer/end user Partners / interdependencies Service Objective 4	art of the Workforce St	rategy Actio	n plan)	council's corp	-	5	own) - each objec	ctive should contribut	te to at least one of t
Impact on the customer/end user Partners / interdependencies	art of the Workforce St	rategy Actio	n plan)	council's corp	orate ambitions	5	own) - each objec	ctive should contribu	te to at least one of t
Impact on the customer/end user Partners / interdependencies Service Objective 4	art of the Workforce St	rategy Actio	n plan)	council's corp Bridge the ga	orate ambitions o and reduce ine improve	5	own) - each objec	ctive should contribu	te to at least one of t
Impact on the customer/end user Partners / interdependencies Service Objective 4	art of the Workforce St	rategy Actio	n plan)	council's corp Bridge the ga Continuously	orate ambitions o and reduce ine improve	5	own) - each objec	ctive should contribu	te to at least one of t
Impact on the customer/end user Partners / interdependencies Service Objective 4 Health and Wellbeing (this links to and is p	art of the Workforce St	rategy Actio	n plan) 2021/22 Target	council's corp Bridge the ga Continuously	orate ambitions o and reduce ine improve	5	own) - each objeo		te to at least one of t Polarity
Impact on the customer/end user Partners / interdependencies Service Objective 4 Health and Wellbeing (this links to and is p Performance Measures			2021/22	council's corp Bridge the gap Continuously Build resilient 2022/23	orate ambitions o and reduce ine improve communities 2023/24	qualities 2024/25			

Accreditation against the Healthy Workplace charter	No measurement for this year			Foundation	Achievement	Excellence	ТВС	Annually	Yes/No
Projects / key activities to support the obj		escription of	any projects / key	pieces of worl	k that will enable	you to meet the			Duran and and data
Project / activity name	Description						Proposed start		Proposed end date
Project / activity 1 Project / activity 2	Develop Training timet Continue to support No			-				Nov-21	,
Project / activity 2 Project / activity 3	Develop and manage C			-A Network sup	oport for stall			Jan-22 Nov-20	May-2
Project/activity 4	Achieve Foundation lev			rkplace Charte	~			Apr-22	- 3-
Project/activity 5	Create a network of "V		,			t and activity		Dec-21	ongoir
			•			t and activity			_
Project/activity 6	Create a specific Health		-					Dec-21	ongoir
Project/activity 7	deliver "wellbeing Mor			-		CS		Dec-21	ongoir
Project/activity 8	Purchase new eLearnin				resources			Dec-21	May-2
Project/activity 9	Staff who are unwell a							Dec-21	ongoir
Project/activity 10	Revitalisation of the pr			-				Apr-22	ongoir
Project/activity 11	Reduction in wait time quicker and can return starters to be cleared t	to work ear						Apr-22	Ongoii
Project/activity 12	Refresher training sess feel self-sufficient to be		-		al processes, so t	that managers		Ongoii	
Project/activity 13	Creation of quarterly re of what is happening the			e sent to Direct	ors/AD's so they	are more aware		Apr-22	Ongoii
Project / activity 14	Continued promotion of	of Flu Vaccin	nation programme	9				Annually	Annual
Potential barriers to achieving objective									
Description of barrier							Mitigating	g Actions	
Despite our best endeavours staff not enga	ging with the help and su	upport that t	they are being pro	ovided with			Staff enga	igement	
Impact on the customer/end user					•				
Partners / interdependencies									
Service Objective 5				-	nbition link (sele porate ambitions	•	wn) - each obje	ctive should contribut	e to at least one of t
Hybrid Working					p and reduce ine				
				Continuously	improve				
				Select					
Performance Measures	<u>.</u>								

Engagement with the Remote Working pulse survey		Not Yet	50%	50%	50%	50%	50%	Annually	High
		Known							
Continued lower level of sickness than pre-	Pre covid 9.3 working		8.5	8.5	9.0	9.0	9.0	Annually	
covid	days lost per FTE				 				
Projects / key activities to support the obje		escription of a	iny projects / ke	y pieces of work	c that will enable	e you to meet tr	-	4.1.	B
Project / activity name	Description						Proposed start		Proposed end date
Project / activity 1	Continued updating of Working	material on	the HUB to supp	ort Managers a	nd Staff to mana	age Hybrid		Ongoing	Ongoi
Project / activity 2	Continued roll out of P	urplephish T	raining to help r	educe our vulne	r Attacks		Ongoing	Ongoi	
Project / activity 3	Continued roll out of h	ealth and we	Ilbeing support	initiatives				Ongoing	Ongoi
Project / activity 4	Creation and implement	ntation of the	e "Being a Mana	ger in Merton"	initiative for all r	managers		Ongoing	Ongoi
Project / activity 6	Procure and deliver a s designed tools to help	•	-	-	-	specifically		Dec-21	Ongoir
Potential barriers to achieving objective	•						•		
Description of barrier							Mitigating	Actions	
Managers who fail to manage remote team.	s wen und do not respor	iu to truining	Interventions		Civit puper ti	o propose mun	igement objective	concerning managem	
Impact on the customer/end user Partners / interdependencies Service Objective 6				Corporate An	nbition link (sele	ect from drop d	own) - each objee	ctive should contribut	e to at least one of t
Partners / interdependencies					nbition link (sele	-	own) - each objee	ctive should contribut	e to at least one of tl
Partners / interdependencies				council's corp		s .	own) - each objec	ctive should contribut	e to at least one of t
Partners / interdependencies Service Objective 6				council's corp	porate ambition p and reduce ine	s .	own) - each obje	ctive should contribut	e to at least one of tl
Partners / interdependencies Service Objective 6				council's corp Bridge the ga Continuously	porate ambition p and reduce ine	s .	own) - each objee	ctive should contribut	e to at least one of t
Partners / interdependencies Service Objective 6 Equalities Diversity and Inclusion				council's corp Bridge the ga Continuously	porate ambition p and reduce ine improve	s .			e to at least one of t
Partners / interdependencies Service Objective 6	2020/21 Actual	RAG	2021/22 Target	council's corp Bridge the ga Continuously	porate ambition p and reduce ine improve	s .	own) - each objeo		e to at least one of t Polarity
Partners / interdependencies Service Objective 6 <i>Equalities Diversity and Inclusion</i> Performance Measures Indicator	2020/21 Actual Produced annually in May each year	RAG Not Yet Known	-	council's corr Bridge the ga Continuously Build resilient 2022/23	porate ambitions p and reduce ine improve communities 2023/24	s equalities 2024/25			
Partners / interdependencies Service Objective 6 Equalities Diversity and Inclusion Performance Measures	Produced annually in	Not Yet	Target	council's corr Bridge the ga Continuously Build resilient 2022/23 Target	oprate ambitions o and reduce ine improve communities 2023/24 Target	s equalities 2024/25 Target	2025/26 Target	Frequency	Polarity High
Partners / interdependencies Service Objective 6 Equalities Diversity and Inclusion Performance Measures Indicator Equality & Diversity in Employment Report	Produced annually in May each year	Not Yet Known	Target	council's corr Bridge the ga Continuously Build resilient 2022/23 Target 100%	oprate ambitions p and reduce ine improve communities 2023/24 Target 100%	s equalities 2024/25 Target 100%	2025/26 Target	Frequency	Polarity
Partners / interdependencies Service Objective 6 Equalities Diversity and Inclusion Performance Measures Indicator Equality & Diversity in Employment Report Projects / key activities to support the obje	Produced annually in May each year	Not Yet Known	Target	council's corr Bridge the ga Continuously Build resilient 2022/23 Target 100%	oprate ambitions p and reduce ine improve communities 2023/24 Target 100%	s equalities 2024/25 Target 100%	2025/26 Target	Frequency Annually	Polarity High
Partners / interdependencies Service Objective 6 <i>Equalities Diversity and Inclusion</i> Performance Measures Indicator	Produced annually in May each year ctive (provide a brief de	Not Yet Known escription of c	Target 100% any projects / ke	council's corr Bridge the ga Continuously Build resilient 2022/23 Target 100%	porate ambitions p and reduce ine improve communities 2023/24 Target 100%	s equalities 2024/25 Target 100%	2025/26 Target 100% le objective)	Frequency Annually	Polarity High High
Partners / interdependencies Service Objective 6 Equalities Diversity and Inclusion Performance Measures Indicator Equality & Diversity in Employment Report Projects / key activities to support the obje Project / activity name	Produced annually in May each year ctive (provide a brief de Description	Not Yet Known escription of d	Target 100% any projects / ke ualities and Dive	council's corr Bridge the ga Continuously Build resilient 2022/23 Target 100% y pieces of work	porate ambitions p and reduce ine improve communities 2023/24 Target 100%	s equalities 2024/25 Target 100%	2025/26 Target 100% le objective)	Frequency Annually date	Polarity High High Proposed end date Annua

Project / activity 4	Continuation of the Po disproportionately on		prioritised to th		Jan-22	1	Dec-22			
Priority/activity 5	Undertake a Merton-w develop a series of app		•		Dec-22	1	Aug-22			
Project / activity 6	Commission a program e.g. Bringing in the Bys				Jan-22	2	Aug-22			
Project / activity 6	Develop cohort of mut leaders	ual mentors	and mentees ar		Jan-22	2	Ongoing			
Project / activity 7										
Potential barriers to achieving obj	ective									
Description of barrier							Mitigating	Actions		
Some individuals perceive there is i	racism present within Merton						Staff engag	gement		
Impact on the customer/end user										
Partners / interdependencies										
· · ·										
Service Objective 7				-	bition link (sele orate ambitions	•	wn) - each objec	tive should contribu	te to at least	one of the
HR Operating Model				Continuously i	improve					
Performance Measures										
Indicator	2020/21 Actual	RAG	2021/22 Target	2022/23 Target	2023/24 Target	2024/25 Target	2025/26 Target	Frequency	Polarity	
n/a				-						
Projects / key activities to support	the objective (provide a brief de	escription of	any projects / ke	ey pieces of work	that will enable	e you to meet the	objective)			
Project / activity name	Description								Droposed o	
Ducient / methods 1							Proposed start	date	Proposed e	nd date
Project / activity 1	Deliver an HR Structure	e that is fit fo	or purpose for th	າe next 3 - 5 year	rs		Proposed start	date Apr-22		nd date Sep-22
Project / activity 1 Project / activity 2							Proposed start		2	
	Deliver an HR Structure	new HR Ope	erating Model; P	Provide CMT opti	ons paper	15	Proposed start	Apr-22	2	Sep-22
Project / activity 2	Deliver an HR Structure Deliver proposals for a	new HR Ope ating Model;	erating Model; P ; Conclude Imple	Provide CMT opti ementation of re	ons paper ecommendation		Proposed start	Apr-22 Apr-22	2 2 2	Sep-22 Sep-22
Project / activity 2 Project / activity 3	Deliver an HR Structure Deliver proposals for a Deliver a new HR Oper Review Merton's brand	new HR Operating Model; ating and recr	erating Model; P ; Conclude Imple ruitment and att	Provide CMT opti ementation of re traction strategie	ons paper ecommendation is to enable us to		Proposed start	Apr-22 Apr-22 Apr-22	2 2 2	Sep-22 Sep-22 Sep-22
Project / activity 2 Project / activity 3	Deliver an HR Structure Deliver proposals for a Deliver a new HR Oper Review Merton's brand recruit and scare skills	new HR Operating Model; ating and recr	erating Model; P ; Conclude Imple ruitment and att	Provide CMT opti ementation of re traction strategie	ons paper ecommendation is to enable us to		Proposed start	Apr-22 Apr-22 Apr-22	2 2 2	Sep-22 Sep-22 Sep-22
Project / activity 2 Project / activity 3 Project/activity 4	Deliver an HR Structure Deliver proposals for a Deliver a new HR Oper Review Merton's brand recruit and scare skills	new HR Operating Model; ating and recr	erating Model; P ; Conclude Imple ruitment and att	Provide CMT opti ementation of re traction strategie	ons paper ecommendation is to enable us to		Proposed start	Apr-22 Apr-22 Apr-22 Apr-22 Apr-22	2 2 2	Sep-22 Sep-22 Sep-22
Project / activity 2 Project / activity 3 Project/activity 4 Potential barriers to achieving obj	Deliver an HR Structure Deliver proposals for a Deliver a new HR Oper Review Merton's brand recruit and scare skills	new HR Operating Model; ating and recr	erating Model; P ; Conclude Imple ruitment and att	Provide CMT opti ementation of re traction strategie	ons paper ecommendation is to enable us to			Apr-22 Apr-22 Apr-22 Apr-22 Apr-22	2 2 2	Sep-22 Sep-22 Sep-22
Project / activity 2 Project / activity 3 Project/activity 4 Potential barriers to achieving obj Description of barrier CMT need to decide what the HR O	Deliver an HR Structure Deliver proposals for a Deliver a new HR Oper Review Merton's brand recruit and scare skills	new HR Operating Model; ating and recr	erating Model; P ; Conclude Imple ruitment and att	Provide CMT opti ementation of re traction strategie	ons paper ecommendation is to enable us to		Mitigating	Apr-22 Apr-22 Apr-22 Apr-22 Apr-22	2 2 2	Sep-22 Sep-22 Sep-22
Project / activity 2 Project / activity 3 Project/activity 4 Potential barriers to achieving obj Description of barrier	Deliver an HR Structure Deliver proposals for a Deliver a new HR Oper Review Merton's brand recruit and scare skills	new HR Operating Model; ating and recr	erating Model; P ; Conclude Imple ruitment and att	Provide CMT opti ementation of re traction strategie	ons paper ecommendation is to enable us to		Mitigating	Apr-22 Apr-22 Apr-22 Apr-22 Apr-22	2 2 2	Sep-22 Sep-22 Sep-22

Service Objective 8					nbition link (sele orate ambitions		own) - each objec	ctive should contribu	ite to at least o	one of the		
Mandatory Learning				Continuously improve Statutory requirement Maintain a clean and safe environment								
Performance Measures												
Indicator	2021/22 Target	2022/23 Target	2023/24 Target	2024/25 Target	2025/26 Target	Frequency	Polarity					
90% of staff with access to computers undertake the learning (allowances for absence)	To be measured from 22/23		No target as not an indicator in 20/21	t 90%	90%	90%	90%	Quarterly				
		í		1 1	, †			Select	Select			
Projects / key activities to support the ob	jective (provide a brief de	scription of	any projects / key	pieces of work	that will enable	you to meet the	ne objective)					
Project / activity name	Description			<u>.</u>	-		Proposed start	date	Proposed en	nd date		
Project / activity 1	Create a corporate mar	ndatory lea	rning strategy sup	ported by CMT	-			May-2.	-	ongoing		
Project / activity 2	create a programme of				-			, Jun-2.	-	Jul-22		
Project / activity 3	launch the quarterly pr		· ·					Oct-2.	2	ongoing		
Project / activity 3 Potential barriers to achieving objective			-	-	-		-+					
Description of barrier			-	I	 I		Mitigating	Actions				
CMT need to decide what consequences w around completion	ill be for non-completion.	lack of con	sequences could le									
Impact on the customer/end user				l								
Partners / interdependencies												
Service Objective 9				-	nbition link (sele orate ambitions		own) - each objec	ctive should contribu	ite to at least o	one of the		
Reduction on reliance of Agency workers				Bridge the gap and reduce inequalities								
				Continuously i		•						
					· ·							
Performance Measures												
Indicator	2020/21 Actual	RAG	2021/22 Target	2022/23 Target	2023/24 Target	2024/25 Target	2025/26 Target	Frequency	Polarity			
Reduction in overall number of agency workers engaged.	400		n/a	360	360	360	360	Quarterly				
									Select			
		1		1	ļ	1						

Project / activity name	Description						Proposed start	date	Proposed e	end date
Project / activity 1	Promotion of Apprenti- administration resourc		amme as an alt	ernative to agenc	y resource, in p	articular for		Apr-2.	2	Ongoiı
Project / activity 2	Education for manager		ferent recruitm	ent nrocesses				Apr-2	2	Ongoii
Project / activity 3	Actively promoting and				off to permanen	t contracts		Apr-2.		Ongoii
Project / activity 4	Promotion of Statemer		-					Apr-2.		Origon Oct-2
FIDJECT / UCTIVITY 4	completion of milestor				aying agency sta			Api-2.	2	001-2
					DAE			42	-	0
Project / activity 5	Running 'Lunch and Lea							Apr-2		Ongoii
Project / activity 6	Work with Commensu							Apr-2	2	Ongoir
	spend to the spend in t	ased agency								
	usage/spend, to send t	o Directors/A	AD's.							
Potential barriers to achieving objective										
Description of barrier							Mitigating	Actions		
Unwillingness of line managers to embrace	the change in the way tl	hey recruit ne	ew staff, and th	e ongoing need			Pending CM	T decision		
to implement the temp to perm policy.	- ,						-			
Impact on the customer/end user Partners / interdependencies										
Partners / interdependencies Service Objective 10	the Comensura service	to Merton so	chools which				own) - each objec	tive should contribu	te to at least	one of th
Partners / interdependencies Service Objective 10 Generate recruitment revenue (look to sell		to Merton so	chools which	Bridge the gap	and reduce ine		own) - each objec	tive should contribu	te to at least	one of th
Partners / interdependencies Service Objective 10		to Merton so	chools which		and reduce ine		own) - each objec	ctive should contribu	te to at least	one of th
Partners / interdependencies Service Objective 10 Generate recruitment revenue (look to sell		to Merton so	chools which	Bridge the gap	and reduce ine		own) - each objec	tive should contribu	te to at least	one of th
Partners / interdependencies Service Objective 10 Generate recruitment revenue (look to sell will increase consistency as well as revenue		to Merton so	chools which 2021/22	Bridge the gap	and reduce ine				te to at least	one of th
Partners / interdependencies Service Objective 10 Generate recruitment revenue (look to sell will increase consistency as well as revenue Performance Measures	2)			Bridge the gap Continuously i	and reduce ine mprove	qualities	own) - each objec			one of th
Partners / interdependencies Service Objective 10 Generate recruitment revenue (look to sell will increase consistency as well as revenue Performance Measures	2)		2021/22	Bridge the gap Continuously i 2022/23	and reduce ine mprove 2023/24	qualities 2024/25				one of th
Partners / interdependencies Service Objective 10 Generate recruitment revenue (look to sell will increase consistency as well as revenue Performance Measures Indicator To have successfully onboarded schools to	2)		2021/22	Bridge the gap Continuously i 2022/23	and reduce ine mprove 2023/24	qualities 2024/25				one of t
Partners / interdependencies Service Objective 10 Generate recruitment revenue (look to sell will increase consistency as well as revenue Performance Measures Indicator To have successfully onboarded schools to the Commensura contract (specific target	2)		2021/22	Bridge the gap Continuously i 2022/23	and reduce ine mprove 2023/24	qualities 2024/25				one of t
Partners / interdependencies Service Objective 10 Generate recruitment revenue (look to sell will increase consistency as well as revenue Performance Measures Indicator To have successfully onboarded schools to the Commensura contract (specific target will be determined following engagement	2020/21 Actual		2021/22 Target	Bridge the gap Continuously i 2022/23 Target	and reduce ine mprove 2023/24 Target	qualities 2024/25 Target		Frequency		one of t
Partners / interdependencies Service Objective 10 Generate recruitment revenue (look to sell will increase consistency as well as revenue Performance Measures Indicator To have successfully onboarded schools to the Commensura contract (specific target	2020/21 Actual		2021/22 Target	Bridge the gap Continuously i 2022/23 Target	and reduce ine mprove 2023/24 Target	qualities 2024/25 Target		Frequency		one of th
Partners / interdependencies Service Objective 10 Generate recruitment revenue (look to sell will increase consistency as well as revenue Performance Measures Indicator To have successfully onboarded schools to the Commensura contract (specific target will be determined following engagement with schools during 2022/2023)	£0	RAG	2021/22 Target tbc	Bridge the gap Continuously i 2022/23 Target tbc	and reduce ine mprove 2023/24 Target tbc	qualities 2024/25 Target tbc	2025/26 Target	Frequency		one of th
Partners / interdependencies Service Objective 10 Generate recruitment revenue (look to sell will increase consistency as well as revenue Performance Measures Indicator To have successfully onboarded schools to the Commensura contract (specific target will be determined following engagement	£0	RAG	2021/22 Target tbc	Bridge the gap Continuously i 2022/23 Target tbc	and reduce ine mprove 2023/24 Target tbc	qualities 2024/25 Target tbc	2025/26 Target	Frequency	Polarity	
Partners / interdependencies Service Objective 10 Generate recruitment revenue (look to sell will increase consistency as well as revenue Performance Measures Indicator To have successfully onboarded schools to the Commensura contract (specific target will be determined following engagement with schools during 2022/2023)	£0	RAG	2021/22 Target tbc	Bridge the gap Continuously i 2022/23 Target tbc	and reduce ine mprove 2023/24 Target tbc	qualities 2024/25 Target tbc	2025/26 Target	Frequency Quarterly		
Partners / interdependencies Service Objective 10 Generate recruitment revenue (look to sell will increase consistency as well as revenue Performance Measures Indicator To have successfully onboarded schools to the Commensura contract (specific target will be determined following engagement with schools during 2022/2023) Projects / key activities to support the objective	£0 Ective (provide a brief de	RAG scription of c	2021/22 Target tbc	Bridge the gap Continuously i 2022/23 Target tbc	and reduce ine mprove 2023/24 Target tbc	qualities 2024/25 Target tbc	2025/26 Target	Frequency Quarterly	Polarity Proposed e	
Partners / interdependencies Service Objective 10 Generate recruitment revenue (look to sell will increase consistency as well as revenue Performance Measures Indicator To have successfully onboarded schools to the Commensura contract (specific target will be determined following engagement with schools during 2022/2023) Projects / key activities to support the obje Project / activity name	2020/21 Actual £0 cctive (provide a brief de Description	RAG escription of c	2021/22 Target tbc any projects / ke	Bridge the gap Continuously i 2022/23 Target tbc ey pieces of work	and reduce ine mprove 2023/24 Target tbc that will enable	qualities 2024/25 Target tbc	2025/26 Target	Frequency Quarterly date	Polarity Proposed e 2	end date

Project / activity 4	Create a presentation t		-	t could be		Apr	22	Oct-22		
	achieved by buying in t									
Project / activity 5	Once schools have agree 'onboarding' them to the							Apr	22	Ongoing
Potential barriers to achieving obje	ctive						1			
Description of barrier							Mitigating	Actions		
Schools not being willing to sign up.							Pending CM	T decision		
Not being able to source adequate c	agencies that will agree to supply	<i>y</i> .								
Impact on the customer/end user										
Partners / interdependencies										
Service Objective 11						ect from drop d	own) - each objec	tive should contrib	ute to at leas	st one of the
Workforce Strategy				Continuously						
				Bridge the gap	and reduce ine	equalities				
Performance Measures					/			-		
Indicator	2020/21 Actual	RAG	2021/22 Target	2022/23 Target	2023/24 Target	2024/25 Target	2025/26 Target	Frequency	Polarity	
n/a		ļ								
, Ducional (1								Select	Select	
Projects / key activities to support	the objective (provide a brief de	scription of	any projects / ke	y pieces of work	that will enabl	e you to meet th				
Project / activity name	Description						Proposed start		Proposed	
Project / activity 1	facilitate working group strategy should look an				gather ideas or	how the		Jan	22	Sep-22
Project / activity 2	Gather feedback and p	roduce cons	olidated workfor	rce strategy				Jan	22	Sep-22
Project / activity 3	The workforce strategy workforce champions a strategy	creation is	merely the begin	ining of the wor				Apr	22	ongoing
Project/activity 4										
Potential barriers to achieving obje	ctive						-			
Description of barrier							Mitigating	Actions		
Impact on the customer/end user										
Partners / interdependencies										

People

In order to deliver on the extensive work programme that HR have to support the delivery of the Workforce Action plan, the response to COVID-19 and the move to remote working and the Modernising Merton programme, HR have asked for the additional support of an Learning and development (L&D) Officer and an L&D Administrator. We also have another L&D Officer interim post that may require to be further extended. In order to deliver the Remote Working element of the Modernising Merton programme we will provide extensive tools and guidance to be made available on a dedicated page on the HUB, together with support and training for Managers in managing remote teams. The Workforce Strategy action plan has been reviewed and updated to take into account the changes in service delivery that have been brought about by the rapid move to Remote/Home working as a result of the COVID-19 pandemic. The HR Operating Model has also been reviewed with initial proposals ready for presentation to CMT.

Technology

IT are actively supporting the work of the payroll move to iTrent provided by Midland HR and the introduction of a new LMS system. They will also provide any technical support that may be required as we move to an on line appraisal system.

Page

339

Service improvement

HR will be reviewing their HR Operating model during 2022 and if it remains in-house (accepting that payroll, iTrent and DBS are all currently outsourced at the moment), would like to grow the commercial model already in place with 52 Schools and some charities who already purchase HR services as satisfied customers. The plan would be to expand the client base and bring in a modest income into the Council. The process that requires the most improvement is the Appraisal process which is currently paper based and very resource intensive to administer. It is proposed that this process will be automated through an on-line appraisal software which will be live and ready from April 23.

Financial pressure within the HR division is predominately around the use of interim staff and the shared Itrent service, though this is expected to reduce from 2022/23 onwards with the introduction of a new contract for the Itrent system.

		DEPAR	TMENTAL BUD	GET AND RESOUR	RCES				2022/23 Expenditure 2022/23 Income
Revenue £'000s	Final Budget 2020/21	Actual 2020/21	Budget 2021/22	Forecast Variance 2021/22 P8	Budget 2022/23	Budget 2023/24	Budget 2024/25	Budget 2025/26	Employees
Expenditure	2,841	3,047	2,734	245	2,831	2,836	2,842	2,847	■Premises
Employees	1,970	2,196	2,023	153	2,041	2,042	2,042	2,042	
Premises	16	7	16		16	17	17	17	
Transport	4	2	4	(1)	5	5	5	5	
Supplies & Services 3rd party payments	49 364	110 268		74	48 325	49 329	50 333	50 336	Transport Customer & client receipts
Support services	438	268 464		18	325	329	333	336	
Depreciation	400	404	550	0	550	550	550	550	
Revenue £'000s	Final Budget 2020/21	Actual 2020/21	Budget 2021/22	Forecast Variance 2021/22 P8	Budget 2022/23	Budget 2023/24	Budget 2024/25	Budget 2025/26	Supplies & Services
Income	2,768	3,163	2,734	(10)	2,807	2,944	2,944	2,944	■3rd party payments ■Reserves
Government grants	0	7	0	(3)	0	0	0	0	
Reimbursements	87	101		(13)	87	87	87	87	
Customer & client receipts	386	390	386	6	396	396	396	396	
Recharges Reserves	2,447 (152)	2,665	2,293 (32)	0	2,525 (201)	2,525	2,525	2,525 (65)	Support services
Capital Funded	(152)		(32)	0	(201)	(60)	(60)	(ca)	
Council Funded Net Budget	73	(116)	0	234	25	(107)	(102)	(97)	
Capital Budget £'000s	Final Budget 2020/21	Actual 2020/21	Budget 2021/22	Forecast Variance 2021/22 P8	Budget 2022/23	Budget 2023/24	Budget 2024/25	Budget 2025/26	I Summary of major budget etc. changes
		0	0	2021/22 F0	0	0	0	0	2022/23
		5				0		0	
									Saving 2022-23 CS4 Increased schools payroll buy-back income and reduced payroll postage spend -£15k
N.									Reverse saving 2019-20 CS26 Review of contract arrangements +£70k
<u>ú</u>									
•									
	0	0	0	0	0	0	0	0	2023/24
$-\omega$	Ŭ			Ū	•	Ů	•		
340									
									2024/25
									2025/26

	Service Plan for : Infrast	ructure and	d Technology
Service Manager:	Mark Humphries - Assistant Director Infrastructure & Technology	Cabinet Member:	Cllr Tobin Byers & Cllr Owen Pritchard
	Overview of	the service	
Infrastructure & Techn	ology Division (I&T) is made up of seven functions:		
	(SD) supports the Councils operations by providing IT infrastructure, deskto overy and Business Continuity arrangements together with IT governance a		ciated software. Fixed and mobile telecommunications, Service Desk
	T (BS) works with the organisation to establish and deliver the IT strategy a upport of technology whilst complying with the agreed corporate IT strateg		
-	: - FM provides the infrastructure to deliver services through accommodatic servation, cleaning, catering, print and postal services, security and other as		
	 Incorporates Accounts Payable, Accounts Receivable, Mosaic administrati il. It raises and issues invoices promptly and accurately to maximise revenu ie. 		
	les Health and Safety, Emergency Planning and Business Continuity services Civil Contingencies Act 2004 and all associated regulations.	s across the Council as r	required by duties imposed under the Health and Safety At Work
decisions are for issues	 Act as court appointed deputies for vulnerable clients who do not have the s involving the person's property, financial affairs and health and welfare we t they act in the best interests of the person who lacks capacity. 		
	Are the strategic centre for procurement and category management, guidanes, identification of savings opportunities and commercial benefits, complianister.	•	
	Merton's a		
	Support our most vulnera		0
	Maintain a clean and		
	Create a great place to		in
	Build resilient		
	Bridge the gap and r	•	5
	Continuous	ly improve	

	What do we	need to do?	
Customer Insight	Data and intelligence	National / Regional policy implications	Working to be London's Best Council
The Infrastructure & Technology division is responsible for providing internal support services across the Council, which in turn supports the delivery of business critical services to residents, external customers and the wider community. Each individual team collects customer satisfaction information about the quality of service being provided, some of which is then feed into strategic performance reports that are reviewed at both a departmental and corporate level. The customer satisfaction information is analysed by the divisional management team in order to identify any specific issues or longer term trends and used to drive continuous service improvement. No specific key customers identified.	Generally demand for services provided by the division increase year on year, but with some specific areas such as IT experiencing more significant increases in demand, due to an ever increasing reliance on IT, which is being utilised in order to reduce operating costs, improve service delivery and efficiency. The Covid-19 pandemic has seen a significant shift in the way that the Council has traditionally operated, with a massive shift towards remote working and a requirement to provide more online services. This situation has created some significant increases in demand for every team within the division who have been heavily involved in supporting the Councils wider response to the Covid situation.	The Covid-19 situation has created a unique situation where over a very short period of time, the Council has had to make a shift to remote and home working, virtual meetings and delivering more online services. This has resulted in a reduction in the Councils need for office accommodation and longer term potentially the number of operational premises that it operates is likely to reduce quite significantly. This will create opportunities to work collaboratively with other public sector organisations to share resources and reduce operating costs through initiatives like 'The One Public Estate'.	The division is heavily involved in the Council's Covid recovery planning activities and also the Modernising Merton programme, which is made up of a number of individual work streams and specific projects that are being lead and delivered by teams within I&T. In addition the division is also taking a lead role in the delivery of both central Government's initiatives aimed at reducing carbon emissions, which are complemented by the Councils pledge to reduce carbon emissions across the borough. The challenging target of making all of the Councils operational buildings carbon neutral by 2030 and the whole borough by 2050 requires a large input from the Facilities Management Energy & Sustainability team who are working to identify and deliver projects and national initiatives that will reduce our use of carbon based fossil fuels within Councils premises and schools.

	Where are we now?	
Objectives from the last service plan refresh:	Progress made against objectives:	Close / carry forward?
Implementation of IT Strategy and Plan	Partly achieved but an ongoing objective.	Carry forward
Implementation of 4P's project	Partly achieved but an ongoing objective.	Carry forward
Upgrade to O365	Upgrade completed	Close
Undertake 'Make/Buy/Share' reviews of key service provision	Partly achieved but an ongoing objective.	Carry forward
Implement SMART working programme.	Currently developing options for providing 'Re-imagined' office space within the Civic centre which will be used to pilot the new SMART working principals	Carry forward
Energy Invest to Save' initiatives	Partly achieved but an ongoing objective which will support the Council's wider carbon reduction strategy.	Carry forward

				How wil	I we get there	?					
Service Objective 1					Corporate Ambition link (select from drop down) - each objective should contribute to at least one of the council's corporate ambitions						
Complete planned statutory Health & Safet	ty workplace	inspections			Statutory requirement						
					Maintain a clea	an and safe envi	ronment				
Performance Measures											
Indicator	2020/21 Target	2020/21 Actual	RAG	2021/21 Target	2022/23 Target	2023/24 Target	2024/25 Target	2025/26 Target	Frequency	Polarity	
Complete planned statutory Health & Safety workplace inspections		0	Red	100	100	100	100	100	Quarterly	High	
Projects / key activities to support the obj	jective (prov	ide a brief descrip	tion of any p	orojects / key pie	ces of work that	t will enable you	to meet the obj	iective)			
Project / activity name	Descriptio	n						Proposed start	date	Proposed end date	
Project / activity 1	ent and implemer inspections which avoiding the need	will then be		-			Jan-22	Dec-22			
Potential barriers to achieving objective										-	
Description of barrier								Mitigating A	lctions		
Impact on the customer/end user											
Building managers will become responsible	e for underta	king H&S assessm	ents of their	[.] own premises u	sing a purpose i	made template d	and user guidan	ce.			
Partners / interdependencies											
Service Objective 2					Corporate Ambition link (select from drop down) - each objective should contribute to at least one o the council's corporate ambitions						
Develop detailed Category Management pl	lans				Continuously improve						
Daufaura a Marana					ļ						
Performance Measures	2020/24										
Indicator	2020/21 Target	2020/21 Actual	RAG	2021/21 Target	2022/23 Target	2023/24 Target	2024/25 Target	2025/26 Target	Frequency	Polarity	
% of influencible spend published on the contract register	95%	94%	Red	96%	97%	98%	98%	98%	Quarterly	High	
Projects / key activities to support the obj	jective (prov	ide a brief descrip	tion of any p	orojects / key pie	ces of work that	t will enable you	to meet the obj	iective)			
Project / activity name	Descriptio	n						Proposed start	date	Proposed end date	

Project / activity 1	Commercial Services Cate determine and agree the identify opportunities to c ongoing activity that will c	key strategic p onsolidate sp	procurement acti end and drive sa	vities across the vings based on	e Council and the	en use this to		Apr-22	Apr	-23
Potential barriers to achieving objective										
Description of barrier							Mitigating A	Actions		
Potential unwillingness for directorates to a or resources.	dequately engage with the	process, due t	to a perceived lac	ck of time	plans could b	e of most benefi	it to the busines.	he potential areas whe s, and progress is being ure that agreed timeso	g reviewed b	y the
Impact on the customer/end user										
Partners / interdependencies										
Service Objective 3				Corporato Am	hitian link (cala	t from dron de	wa) oo sh ohis	ctive should contribu	to to at load	t one of
					orporate ambiti		own) - each obje	ctive should contribu	te to at least	one of
Implement agreed IT Infractructure Boadma	20				•	0113				
Implement agreed IT Infrastructure Roadmo	φ			Continuously in	nprove					
Performance Measures				<u> </u>						
Indicator	2020/21 Actua	I RAG	2021/21 Target	2022/23 Target	2023/24 Target	2024/25 Target	2025/26 Target	Frequency	Polarity	
First time fix rate for IT Service Desk	75%	Red	75%	75%	75%	75%	75%	Monthly	High	
Customer satisfaction - incident resolution	98.07%	Green	91%	92%	93%	94%	95%	Monthly	High	
rated good or excellent	58.0778	Green	5178	5270	9370	5470	3378			
IT Systems availability	99.87%	Green	99%	99%	99%	99%	99%	Monthly	High	
Projects / key activities to support the obj	ective (provide a brief descr	iption of any	projects / key pie	ces of work that	t will enable you	to meet the ob	jective)		1	
Project / activity name	Description						Proposed star		Proposed e	nd date
Project / activity 1	Complete works identified							Apr-21		Apr-22
Project / activity 2	Complete works identified							Apr-22		Apr-23
Project / activity 3	Complete works identified	I within Year 3	3 (2023/24) of th	e IT Infrastructu	ire Roadmap			Apr-23		Apr-24
Potential barriers to achieving objective										
Description of barrier							Mitigating A	ACTIONS		
Impact on the customer/end user										
impact on the customer/end user										
Partners / interdependencies										

Service Objective 4					Corporate Ambition link (select from drop down) - each objective should contribute to at least one of the council's corporate ambitions						
The challenging target of making all of th	ne Councils op	erational buildings	carbon neu	tral by 2030.	Maintain a clean and safe environment						
Performance Measures											
Indicator		2020/21 Actual	RAG	2021/21 Target	2022/23 Target	2023/24 Target	2024/25 Target	2025/26 Target	Frequency	Polarity	
The level of CO2 emissions from the Council's buildings	3,684	3,101	Green	3,315	2947	2579	2210	1842	Annually	High	
Projects / key activities to support the o	bjective (prov	ide a brief descrip	tion of any p	projects / key pie	ces of work that	will enable you	to meet the obj	ective)		•	
Project / activity name	Descriptio	n						Proposed start	date	Proposed end date	
Project / activity 1	Completio Councils b	on of various energ puildings.	y 'Invest to S	Save' projects an	d undertake ene	ergy audit surve	ys for all of the		2022	202	
Project / activity 2											
Project / activity 3											
Potential barriers to achieving objective	1										
Description of barrier								Mitigating A	ctions		
Lack of funding to complete the necessar	y works requir	ed to make the Co	uncils buildi	ings carbon neut	ral by						
2050.											
Impact on the customer/end user	n the custome	r/end user of carry	vina out the	activity in your s	ervice plan						
	n the custome	r/end user of carry	ying out the	activity in your s	ervice plan						

People

Staff Development - Using information collected from the annual appraisals, the I&T division has developed a detailed plan which identifies any specialist training that is required, in order to ensure that team members acquire and maintain a suitable level of specialist knowledge for both statutory and CPD requirements.

Retention/Recruitment/Vacancies - Due to the very specialist nature of some of the work undertaken within the division, staff retention and recruitment is a constant issue, with people regularly leaving to join private sector organisations, where pay rates historically are higher than in the public sector. This situation then creates a constant churn of resources in areas such as IT and Procurement, which due to their specialist nature make recruitment to fill vacancies very challenging.

SMART Working - The Covid-19 pandemic has meant that a large proportion of the staff have been working very effectively from home, with a small number of people continuing to work in the office providing physical support to the wider business and maintaining business critical systems/operations. On that basis work it is clear that the office space currently occupied by the division is not required and therefore work has started to consolidate the our operations into a smaller space which will subsequently allow the vacant space to be let commercially to one of the Councils key service providers and generate additional income.

Technology

The I&T division is responsible for working across the Council to develop an IT strategy and associated implementation plan. This includes the roll out of new technology, equipment and systems identified by each the service departments, and to undertake planned replacements in accordance with recognised industry good practice.

Service improvement

An external review of the Council's IT Service was undertaken by Agilisys in August 2020 to determine if there was a case for increasing IT capacity and capability, and whether the service was able to provide the required strategic visioning and support that was required by the council, and a detailed report was presented to CMT in May 2021. As a result of the recommendations made, a second phase of work commissioned with Agilisys to look at the priortisation of projects which is due to be presented to CMT in December 2021. Amongst other things the report will outline some options for potential future operating models for the service.

Whilst there have been favourable variances for the I&T division over recent years, the current financial position is a forecast overspend which is reflective of the impact of Covid-19. The division continues to be impacted by the recovery from Covid in terms of both external demand for services and the altered ways of working in the medium to long term, such as around the level of remote working and the potential effects on the IT services and building facilities required.

		DEPARTME	NTAL BUDG	ET AND RESOU	RCES				2022/23 Expenditure	2022/23 Income
Revenue £'000s	Final Budget 2020/21	Actual 2020/21	Budget 2021/22	Forecast Variance 2021/22 P8	Budget 2022/23	Budget 2023/24	Budget 2024/25	Budget 2025/26	■Employees	
Expenditure	16,236	15,621	17,012		17,208	17,060	17,158	17,256	Premises	
Employees	5,540	5,287	5,755		5,704	5,604	5,605	5,606		
Premises	2,368	2,415	2,355		2,414	2,303	2,338	2,372	-Turnet	
Transport	23	18	26		27	27	28	28	Transport	
Supplies & Services	3,916	3,502	4,070		4,279	4,339	4,399	4,460		Reimbursements
3rd party payments	101	5	103		105	107	108	110	Supplies & Services	
Transfer Payments	10	15	10		10	10	10	10	Supplies & Services	Customer & client
Support services	1,843	1,574	1,888		1,865	1,865	1,865	1,865		receipts
Depreciation	2,436	2,805	2,805		2,805	2,805	2,805	2,805	■3rd party payments	Recharges
Revenue £'000s	Final Budget 2020/21	Actual 2020/21	Budget 2021/22	Forecast Variance 2021/22 P8	Budget 2022/23	Budget 2023/24	Budget 2024/25	Budget 2025/26	Transfer Payments	Reserves
Income	15,705	16,059	16,784	1,063	16,840	17,341	17,341	17,341		
Government grants	0		0		0	0	0	0		
Reimbursements	36	611	36		36	36	36	36	Support services	
Customer & client receipts	2,826	1,064	3,000	1,137	3,099	3,099	3,099	3,099		
Recharges	13,370	14,384	14,183		14,206	14,206	14,206	14,206		
Reserves	(528)		(435)	0	(501)	0	0	0	Depreciation	
Capital Funded										
Council Finded Net Budget	532	(438)	228	131	368	(281)	(183)	(85)		
Capital Bugget £'000s	Final Budget 2020/21	Actual 2020/21	Budget 2021/22	Forecast Variance 2021/22 P8	Budget 2022/23	Budget 2023/24	Budget 2024/25	Budget 2025/26	Summary of major but	iget etc. changes
Capital Building Works		626	800	0	1,329	1,375	650	650	2022/2	3
Invest to Sec		38	570	0	624	300	300	300		
Business Systems		426	868		1,215	325	700	420		
					1,213			420		
Social Care IT System		89	157		0	1,100	1,000	0		
Disaster Recovery Site		0	333	0	0	0	0	0		
IT Planned Replacement Programm		1,350	1,146	0	905	770	1,405	1,060		
									Saving 2020-21 CS11 Restructure of the Commercial Services (Procurement) team and deletio	n or 1 permanent FIE post -£50k.
	0	2,530	3,874		4,073	3,870	4,055	2,430		
		2,530	3,074		4,073	3,870	4,055	2,430		
									2023/2	4
									Saving 2019-20 CS18 Closure of Gifford House and relocation of SLLP to the Civic centre -£69	
									Saving 2019-20 CS18 Closure of Chaucer centre and relocation of operational teams at the Civic	n in contro £77k
									Saving 2019-20 CS17 Closure of Chadder Centre and Felocation of operational teams at the Civ Saving 2020-21 CS10 Further restructuring of the Transactional Services team -£100k	
1									2024/2	5
1									2025/2	6

Service Manager:	Roger Kershaw		or: Resour Cabinet Member:	Councillor Tobin Byers	
		Overview of			
		e Council through advice & support to officers and hnology /reviewing processes /how information i			nd reporting & monitoring. Over the next for
acilitate multi-year p	lanning, targeting resource	al Strategy & Capital Strategy/Monitoring, Financ s, manage risk & integrate financial and business r risk management. The Team is also responsible	information. Over the	next four years we will imp	rove the robustness of our systems &
reasury and Pension he contract for pensi	-	easury (including the day to day cashflow, bankin	g and cash), productior	o of council's financial acco	unts, pension and insurance funds and overs
		Merton's a	ambitions		
		Support our most vulner	able residents of a	ll ages	
		Maintain a clean an	d safe environme	nt	
		Create a great place t	o grow up and live	e in	
		Build resilient	communities		
				S	
		Bridge the gap and	reduce inequalitie	S	
			reduce inequalities sly improve	S	
Custo	mer Insight	Bridge the gap and Continuous	reduce inequalities by improve need to do?	S al policy implications	Working to be London's Best Council
	mer Insight ncluding Councillors, CMT	Bridge the gap and Continuous What do we Data and intelligence	reduce inequalities sly improve need to do? National / Region		The Council's continuous improvement
enior management i	-	Bridge the gap and Continuous What do we Data and intelligence Demand - It is envisaged that the level of budget managers (160 individuals) and standard	reduce inequalities sly improve need to do? National / Region Required to meet In Standards for Local Au	al policy implications International Accounting Ithorities, Regulations and	The Council's continuous improvement programme - officers will be involved ir
enior management i and	including Councillors, CMT d DMTs.	Bridge the gap and Continuous What do we Data and intelligence Demand - It is envisaged that the level of budget managers (160 individuals) and standard financial/risk reporting will remain constant	reduce inequalities sly improve need to do? National / Region Required to meet In Standards for Local Au Best Practice. It has pu	al policy implications Iternational Accounting Ithorities, Regulations and roved challenging for local	The Council's continuous improvement programme - officers will be involved ir supporting the continuous improvemen
enior management i and	including Councillors, CMT	Bridge the gap and Continuous What do we Data and intelligence Demand - It is envisaged that the level of budget managers (160 individuals) and standard financial/risk reporting will remain constant over the planning period. Covid-19 continues to	reduce inequalities sly improve need to do? National / Region Required to meet In Standards for Local Au Best Practice. It has pr authorities to re	al policy implications International Accounting Ithorities, Regulations and roved challenging for local spond to changes in	The Council's continuous improvement programme - officers will be involved in supporting the continuous improvement programme and helping with the assessm
enior management i and Budget, Project	ncluding Councillors, CMT d DMTs. and Risk Managers.	Bridge the gap and Continuous What do we Data and intelligence Demand - It is envisaged that the level of budget managers (160 individuals) and standard financial/risk reporting will remain constant over the planning period. Covid-19 continues to place considerable pressure on staff. Generally,	reduce inequalities sly improve need to do? National / Region Required to meet In Standards for Local Au Best Practice. It has pr authorities to re	al policy implications Iternational Accounting Ithorities, Regulations and roved challenging for local	The Council's continuous improvement programme - officers will be involved in supporting the continuous improvement
Senior management i and Budget, Project A survey of budget	including Councillors, CMT d DMTs.	Bridge the gap and Continuous What do we Data and intelligence Demand - It is envisaged that the level of budget managers (160 individuals) and standard financial/risk reporting will remain constant over the planning period. Covid-19 continues to place considerable pressure on staff. Generally, as resources become tighter this requires	reduce inequalities sly improve need to do? National / Region Required to meet In Standards for Local Au Best Practice. It has pr authorities to re requireme	al policy implications International Accounting Inthorities, Regulations and roved challenging for local spond to changes in nts in the past.	The Council's continuous improvement programme - officers will be involved in supporting the continuous improvemer programme and helping with the assessm of make or buy decisions.
Senior management i and Budget, Project A survey of budget Autumn 2019 four	including Councillors, CMT d DMTs. and Risk Managers. managers undertaken in	Bridge the gap and Continuous What do we Data and intelligence Demand - It is envisaged that the level of budget managers (160 individuals) and standard financial/risk reporting will remain constant over the planning period. Covid-19 continues to place considerable pressure on staff. Generally,	reduce inequalities sly improve need to do? National / Region Required to meet In Standards for Local Au Best Practice. It has pr authorities to re requireme There will be changes	al policy implications International Accounting Inthorities, Regulations and roved challenging for local spond to changes in nts in the past.	The Council's continuous improvemen programme - officers will be involved i supporting the continuous improvemen programme and helping with the assessm

digitally by 1 April 2021. A considerable amount of staff time continues to be spent fully assessing the impact of Covid 19 and the additional savings required from it. The general uncertainty on Central Government's funding of Local Government provides significant challenges for medium term financial planning. Treatment of the Deficit on the Dedicated Schools Grant remains an issue to all local authorities.	Covid 19/Brexit are estimated and that the Authority remains a going concern.

	Where are we now?								
Objectives from the last service plan refresh:	Progress made against objectives:	Close / carry forward?							
Closing Accounts by the due date	Lessons learned review to improve next year's closing processes. Attention paid to the valuations required for closing. Experienced severe resource constraints with our external auditors EY which adversly impacted on their ability to issue their audit opinion on time.	Carry forward							
	Cabinet has agreed a timetable to ensure that a balanced budget and MTFS can be agreed by Council in March. The MTFS is reviewed throughout the Business Planning process and Members have been advised of progress at Cabinet meetings in September, November and December.	Carry forward							
Regular monitoring of the ongoing financial position of the Council.	Forecasting accuracy of outturn and savings achievement was lower this year than previous years in part due to the initial impact of Covid-19.	Carry forward							
Develop and maintain the Financial Information System.	Moved to e5.5 and Collaborative Planning 9. There were also developments on interfaces regarding payroll and moving towards making tax digital Exacom system for CIL recording, reporting and accounting implemented along with an interface to e5. Response times through e5 mailbox have reduced and considerable work was undertaken regarding the Dunning Cycle for the impact of Covid-19.	Carry forward							
Develop and maintain risk registers throughout the authority ensuring that processes and practices are in accordance with best practice.	Risks were reviewed at least quarterly throughout the year with 100% of red risks mitigated with current control measures. Separate register established for Covid-19 which is reviewed every two weeks and reviewed and reported to CMT, DMT and CMRG as appropriate. Where possible items are being moved onto departmental registers	Carry forward							

Page 351

Council's corporate ambitions Council's corporate ambitions Council's corporate ambitions Council's corporate ambitions Statutory requirement concil's corporate ambitions Statutory requirement council's corporate ambitions council's corporate ambitions Statutory requirement council's corporate ambitions counci				How	will we get th	ere?						
off by 31 July) Performance Measures Indicator 2020 / 21 Actual RAG 2021/22 Target 2022/23 Target 2022/25 Target 202/25 Target 202/25 Target 202/25 Target 202/25 Target 202/25 Target 202/25 Target <td< td=""><td>Service Objective 1</td><td></td><td></td><td></td><td colspan="6">Corporate Ambition link (select from drop down) - each objective should contribute to at least one of the council's corporate ambitions</td></td<>	Service Objective 1				Corporate Ambition link (select from drop down) - each objective should contribute to at least one of the council's corporate ambitions							
off by 31 July) Performance Measures Indicator 2020 / 21 Actual RAG 2021/23 Target 2022/24 Target 2024/25 Target	Closing Accounts by the due date (publish draft accounts by 31 May, and external auditor sign											
Performance Measures Closing Accounts by the due date (Publish draft accounts by 30 June, and External Auditor sign off by 30 September) Due January 2022 due to auditor delays. Red Yes Ye												
Indicator 2020 / 21 Actual RAG 2021/22 Target 2022/23 Target 2022/23 Target 2022/25 Target 2022/26 Target Propunct Closing Accounts by 30 June, and External Auditor sign off by 30 September) Due January 2022 due to auditor delays. Ned Yes Yes Yes Yes Annually Ye Accuracy of P10 Revenue Forcast (compared to auturn) 73% Red 90% 90% 90% 90% Annually I Accuracy of P10 Revenue Forcast (compared to auturn) 73% Red 90% 90% 90% 90% Annually I Accuracy of P10 Revenue Forcast (compared to auturn) 73%. Red 90% 90% 90% 90% Annually I Accuracy of P10 Revenue Forcast (compared to auturn) 73.53% Red 90% 90% 90% 90% Annually I Property Valuations Working with Property Team regarding the delivery of Valuations information Sep-21 Property Valuations information Sep-21 Exercise tarmed Reviewing issues arising during closing to minimise or resolve for next year <td< td=""><td>, ,,</td><td></td><td></td><td></td><td></td><td></td><td></td><td></td><td></td><td></td></td<>	, ,,											
Closing Accounts by the due date (Publish draft accounts by 30 June, and External Auditor sign off by 30 September) Due January 2022 due to auditor delays. Yes Yes </td <td>Performance Measures</td> <td></td> <td></td> <td></td> <td></td> <td></td> <td></td> <td></td> <td></td> <td></td>	Performance Measures											
draft accounts by 30 June, and External Auditor sign off by 30 September) to auditor delays. Heb Yes Yes Yes Yes Annually Heb Accuracy of P10 Revenue Forecast (compared to outrum) 73% Red 90% 90% 90% 90% Annually Heb Accuracy of P10 Revenue Forecast (compared to outrum) 73% Red 90% 90% 90% 90% Annually Heb Accuracy of P10 Revenue Forecast (compared to outrum) 73.53% Red 90% 90% 90% 90% Annually Heb Projects / key activities to support the objective (provide a brief description of any projects / key pieces of work that will enable you to meet the objective) Proposed Proposed Project / activity name Description Description Sep-21 Proposed Property Valuations Working with Property ream regarding the delivery of Valuations information Sep-21 Sep-21 Description of barrier Working with Property and Facilities Management to re-tender the computerised system Sep-21 Sep-21 Description of barrier Reviewing issues arising during closing to minimise or resolve for next year Sep-21 Sep-21 Sep-21 Sep-21 <td>Indicator</td> <td>2020 / 21 Actual</td> <td>RAG</td> <td>2021/22 Target</td> <td>2022/23 Target</td> <td>2023/24 Target</td> <td>2024/25 Target</td> <td>2025/26 Target</td> <td>Frequency</td> <td>Polarity</td>	Indicator	2020 / 21 Actual	RAG	2021/22 Target	2022/23 Target	2023/24 Target	2024/25 Target	2025/26 Target	Frequency	Polarity		
outrum) 73% 4ed 90% 90% 90% 90% Annually F Accuracy of P8 (P9 to 2013/14) Capital Forecast 73.53% 4ed 90% 90% 90% 90% Annually F Project / activity ame Description of any projects / key pieces of work that will enable you to meet the objective) Proposed start date Proposed Project / activity ame Description Sep-21 Proposed start date Proposed Fixed Asset System Working with Property and Facilities Management to re-tender the computerised system Sep-21 Sep-21 Lessons Learned Reviewing issues arising during closing to minimise or resolve for next year Sep-21 Sep-21 Description of barrier Mitigating Actions Property valuations project above Efficient Processes Impact on the customer/end user Impact on the customer/end user Lessons Learned above Impact on the customer/end user Breach of the statutory duty to close the accounts also provides key information Easens Learned above Sep-21 Impact on the customer/end user Corporate Ambition link (select from drop down) - each objective should contribute to at least the next financial year by the March Council Meeting for approval Service Objective 2 <td>draft accounts by 30 June, and External</td> <td></td> <td>Red</td> <td>Yes</td> <td>Yes</td> <td>Yes</td> <td>Yes</td> <td></td> <td>Annually</td> <td>Yes/No</td>	draft accounts by 30 June, and External		Red	Yes	Yes	Yes	Yes		Annually	Yes/No		
Projects / key activities to support the objective (provide a brief description of any projects / key pieces of work that will enable you to meet the objective) Project / activity name Proposed start date Proposed Project / activity name Description Project / activity name Proposed start date Proposed Project / activity name Working with Property Team regarding the delivery of Valuations Information Sep-21 Project / activity name Working with Property and Facilities Management to re-tender the computerised system Sep-21 Project / activity name Reviewing issues arising during closing to minimise or resolve for next year Sep-21 Description of barrier Mitigating Actions Mitigating Actions Material Variance on Property Valuations Property valuations project above Efficient Processes Impact on the customer/end user Iterasons Learned above Property interactivity involves Budget Managers, Senior Management, CHAS , the Housing Company and Merton and Sutton Joint Cemetery Board Property solution solutions Service Objective 2 Corporate Ambition link (select from drop down) - each objective should contribute to at least the next financial Strategy (MTFS) with a balanced budget for at least the next financial year by the March Council Meeting for approval Statutory requirement Performance Measures Performance Measures Statutory requirement		73%	Red	90%	90%	90%	90%		Annually	High		
Project / activity name Description Proposed Proposed Proposed Proposed Proposed Proposed Proposed Proposed Sep-21 Proposed Proposed Proposed Proposed Proposed Proposed Proposed Proposed Sep-21	Accuracy of P8 (P9 to 2013/14) Capital Forecast	73.53%	Red	90%	90%	90%	90%		Annually	High		
Fixed Asset System Working with Property and Facilities Management to re-tender the computerised system Sep-21 Lessons Learned Reviewing issues arising during closing to minimise or resolve for next year Sep-21 Potential barriers to achieving objective		ctive (provide a brief de	escription of	any projects / k	ey pieces of wor	k that will enable	e you to meet the	e objective)				
Fixed Asset System Working with Property and Facilities Management to re-tender the computerised system Sep-21 Lessons Learned Reviewing issues arising during closing to minimise or resolve for next year Sep-21 Potential barriers to achieving objective Potential barriers to achieving objective Sep-21 Description of barrier Mitigating Actions Property valuations project above Efficient Processes Lessons Learned above Impact on the customer/end user Breach of the statutory duty to close the accounts also provides key information Partners / interdependencies Partners / interdependencies This activity involves Budget Managers, Senior Management, CHAS , the Housing Company and Merton and Sutton Joint Cemetery Board Statutory requirement Compiling a Medium Term Financial Strategy (MTFS) with a balanced budget for at least the next financial year by the March Council Meeting for approval Statutory requirement Performance Measures Performance Measures Statutory requirement	Project / activity name									Proposed end date		
Fixed Asset System Working with Property and Facilities Management to re-tender the computerised system Sep-21 Lessons Learned Reviewing issues arising during closing to minimise or resolve for next year Sep-21 Potential barriers to achieving objective Potential barriers to achieving objective Sep-21 Description of barrier Mitigating Actions Property valuations project above Efficient Processes Lessons Learned above Impact on the customer/end user Breach of the statutory duty to close the accounts also provides key information Partners / interdependencies Partners / interdependencies This activity involves Budget Managers, Senior Management, CHAS , the Housing Company and Merton and Sutton Joint Cemetery Board Statutory requirement Compiling a Medium Term Financial Strategy (MTFS) with a balanced budget for at least the next financial year by the March Council Meeting for approval Statutory requirement Performance Measures Performance Measures Statutory requirement	Property Valuations	Working with Property	/ Team regar	ding the deliver	y of Valuations I	nformation			Sep-21	31-Mar-22		
Potential barriers to achieving objective Mitigating Actions Description of barrier Mitigating Actions Material Variance on Property Valuations Property valuations project above Efficient Processes Lessons Learned above Impact on the customer/end user Breach of the statutory duty to close the accounts also provides key information Partners / interdependencies Corporate Ambition link (select from drop down) - each objective should contribute to at least council's corporate ambitions Service Objective 2 Corporate Ambition link (select from drop down) - each objective should contribute to at least to requirement Compiling a Medium Term Financial Strategy (MTFS) with a balanced budget for at least the next financial year by the March Council Meeting for approval Statutory requirement Performance Measures Performance Measures Statutory requirement	Fixed Asset System	Working with Property	Working with Property and Facilities Management to re-tender the computerised system Sep-21									
Description of barrier Mitigating Actions Material Variance on Property Valuations Property valuations project above Efficient Processes Lessons Learned above Impact on the customer/end user Breach of the statutory duty to close the accounts also provides key information Partners / interdependencies This activity involves Budget Managers, Senior Management, CHAS , the Housing Company and Merton and Sutton Joint Cemetery Board Service Objective 2 Corporate Ambition link (select from drop down) - each objective should contribute to at least council's corporate ambitions Scoupling a Medium Term Financial Strategy (MTFS) with a balanced budget for at least the next financial year by the March Council Meeting for approval Statutory requirement Performance Measures Performance Measures Statutory requirement	Lessons Learned	Reviewing issues arisir	ng during clo	sing to minimise	e or resolve for r	next year			Sep-21	Dec-22		
Material Variance on Property Valuations Property valuations project above Efficient Processes Lessons Learned above Impact on the customer/end user Breach of the statutory duty to close the accounts also provides key information Partners / interdependencies This activity involves Budget Managers, Senior Management, CHAS , the Housing Company and Merton and Sutton Joint Cemetery Board Service Objective 2 Corporate Ambition link (select from drop down) - each objective should contribute to at least council's corporate ambitions Compiling a Medium Term Financial Strategy (MTFS) with a balanced budget for at least the next financial year by the March Council Meeting for approval Statutory requirement Performance Measures Performance Measures	Potential barriers to achieving objective											
Efficient Processes Lessons Learned above Impact on the customer/end user Breach of the statutory duty to close the accounts also provides key information Partners / interdependencies This activity involves Budget Managers, Senior Management, CHAS , the Housing Company and Merton and Sutton Joint Cemetery Board Service Objective 2 Corporate Ambition link (select from drop down) - each objective should contribute to at least council's corporate ambitions Compiling a Medium Term Financial Strategy (MTFS) with a balanced budget for at least the next financial year by the March Council Meeting for approval Statutory requirement Performance Measures Endemoderation Statutory requirement	Description of barrier							Mitigating A	ctions			
Impact on the customer/end user Breach of the statutory duty to close the accounts also provides key information Partners / interdependencies This activity involves Budget Managers, Senior Management, CHAS , the Housing Company and Merton and Sutton Joint Cemetery Board Service Objective 2 Compiling a Medium Term Financial Strategy (MTFS) with a balanced budget for at least the next financial year by the March Council Meeting for approval Performance Measures	Material Variance on Property Valuations				Pro	perty valuations	project above					
Breach of the statutory duty to close the accounts also provides key information Partners / interdependencies This activity involves Budget Managers, Senior Management, CHAS , the Housing Company and Merton and Sutton Joint Cemetery Board Service Objective 2 Corporate Ambition link (select from drop down) - each objective should contribute to at least council's corporate ambitions Statutory requirement Statutory requirement Performance Measures Performance Measures	Efficient Processes				Les	sons Learned abo	ove					
Partners / interdependencies This activity involves Budget Managers, Senior Management, CHAS , the Housing Company and Merton and Sutton Joint Cemetery Board Service Objective 2 Corporate Ambition link (select from drop down) - each objective should contribute to at least council's corporate ambitions Service Objective 2 Service Objective 2 Compiling a Medium Term Financial Strategy (MTFS) with a balanced budget for at least the next financial year by the March Council Meeting for approval Statutory requirement Performance Measures For provide the service of the s	Impact on the customer/end user				·							
This activity involves Budget Managers, Senior Management, CHAS , the Housing Company and Merton and Sutton Joint Cemetery Board Service Objective 2 Corporate Ambition link (select from drop down) - each objective should contribute to at least council's corporate ambitions Compiling a Medium Term Financial Strategy (MTFS) with a balanced budget for at least the next financial year by the March Council Meeting for approval Statutory requirement Performance Measures Example Component of the state of	Breach of the statutory duty to close the acc	counts also provides key	information	า								
Service Objective 2 Corporate Ambition link (select from drop down) - each objective should contribute to at least council's corporate ambitions Compiling a Medium Term Financial Strategy (MTFS) with a balanced budget for at least the next financial year by the March Council Meeting for approval Statutory requirement Performance Measures Image: Complement in the section of the section	· · ·											
council's corporate ambitions Compiling a Medium Term Financial Strategy (MTFS) with a balanced budget for at least the next financial year by the March Council Meeting for approval Statutory requirement Performance Measures Performance Measures	This activity involves Budget Managers, Seni	or Management, CHAS	, the Housin	g Company and	Merton and Sut	ton Joint Cemete	ery Board					
Compiling a Medium Term Financial Strategy (MTFS) with a balanced budget for at least the next financial year by the March Council Meeting for approval Performance Measures	Service Objective 2					-	t from drop dow	n) - each objecti	ive should contribute	to at least one of the		
next financial year by the March Council Meeting for approval Performance Measures												
Performance Measures	Compiling a Medium Term Financial Strateg	y (MTFS) with a balance	d budget for	r at least the	· · ·							
	next financial year by the March Council Me	eting for approval										
Indicator 2020 / 21 Actual RAG 2021/22 Target 2022/23 Target 2023/24 Target 2024/25 Target 2025/26 Target Frequency Po	Performance Measures				•							
	Indicator	2020 / 21 Actual	RAG	2021/22 Target	2022/23 Target	2023/24 Target	2024/25 Target	2025/26 Target	Frequency	Polarity		

Compiling a MTFS with a balanced budget												
for at least the next financial year by the March Council Meeting for Approval	TBC			Yes	Yes	Yes	Yes	Annually	Yes/No			
Accuracy of P10 Revenue Forecast (compared to outturn) <i>Cited under</i> <i>Objective 1</i>	73%	Red	90%	90%	90%	90%	90%	Annually	High			
Accuracy of P8 (P9 to 2013/14) Capital Forecast <i>Cited under Objective 1</i>	73.53%	Red	90%	90%	90%	90%	90%	Annually	High			
Projects / key activities to support the object	tive (provide a brief de	scription of	any projects / k	ey pieces of wo	rk that will enabl	e you to meet th	e objective)	•	•			
Project / activity name	Description						Proposed start	date	Proposed end date			
regular reports to Senior Management	0 1	Indelling MTFS position for current year plus 4 and options to aid decision making and updating Summer/Early Autumn End Ja Summer/Early Autumn End Ja										
production of the Capital and Treasury		Addelling MTFS position for current year plus 4 and options to aid decision making and updating his model appropriately - including the impact of Covid 19 and Brexit End Janu										
	Monthly monitoring of delivery of savings targets and forecast delivery at year end by RAG rating - Summer February Summer February Summer February Summer February Summer February Summer Summer February Summer February Summer Sum											
Potential barriers to achieving objective							•					
Description of barrier							Mitigating A	ctions				
Impact of Covid 19/Brexit				Monitoring additional costs and impact on savings								
Incorrect forecasting				Refine forecast information monthly with debt and cashflow revised quarterly								
Impact on the customer/end user												
Provides key decision making information to	meet statutory require	ments to se	t a balanced buc	lget, maintain a	going concern a	nd detailed budg	et information					
Partners / interdependencies												
Requires liaison with budget managers and se	enior management to i	ncorporate a	all budget inform	nation for all se	rvices and the de	livery of all object	tives					
Service Objective 3				•	bition link (selec orate ambitions	t from drop dow	n) - each objecti	ive should contribute	to at least one of the			
Regular monitoring of the ongoing financial p	osition of the Council.			Statutory requ	irement							
Performance Measures												
Indicator	2020 / 21 Actual	RAG	2021/22 Target	2022/23 Target	2023/24 Target	2024/25 Target	2025/26 Target	Frequency	Polarity			
Delivery against current year MTFS savings targets	59%	Red	100%	100%	100%	100%		Quarterly	High			
Accuracy of P10 Revenue Forecast (compared to outturn) <i>Cited under Objectives 1 & 2</i>	73%	Red	90%	90%	90%	90%	Annually		High			
Accuracy of P8 (P9 to 2013/14) Capital Forecast Cited under Objectives 1 & 2	73.53%	Red	90%	90%	90%	90%		Annually	High			

Projects / key activities to support the object	ctive (provide a brief de	scription of	any projects / k	ey pieces of wor	k that will enabl	e you to meet th	e objective)					
Project / activity name	Description						Proposed start	date	Proposed end date			
Cash Flow and Debt Monitoring undertaken	Quarterly update of Ca	arterly update of Cash Flow and Debt levels, debt levels to be included in the monitoring report - Summer February										
Quarterly	including the impact of	Iding the impact of Covid 19 and Brexit										
Delivery against current year Medium Term	Monthly monitoring of	f dolivory of	anyings targets	and forecast dol	by BAC rating							
Financial Strategy Savings Targets	Monthly monitoring of			DY KAG Tatilig -		Summer	February					
	including the impact of Covid 19 and Brexit Supporting the continuous improvement programme and helping with the assessment of make											
Castinuous Improvement	Supporting the continu	Jous improv	ement programr	me and helping	with the assessm	ent of make or		Ongoing	Ongoing			
Continuous Improvement	buy decisions						Ongoing	Ongoing				
Potential barriers to achieving objective												
Description of barrier							Mitigating A	ctions				
Impact of Covid 19/Brexit				Mo	nitoring addition	nal costs and impa						
Incorrect forecasting				Refi	ne forecast infor	mation monthly	with debt and c	ashflow revised quarte	rly			
Impact on the customer/end user												
Provides key decision making information to	meet statutory require	ments to m	aintain a going c	oncern and deta	iled budget info	rmation						
Partners / interdependencies												
Requires budget managers to review their fir	nancial position and for	ecast to yea	r end and the re	sulting informat	ion is then utilise	ed by senior man	agement for dec	cision making informat	ion.			
l la												
Service Objective 4				Corporate Am	oition link (select	t from drop dow	n) - each object	ive should contribute t	to at least one of the			
1				council's corpo	rate ambitions							
Develop and maintain the Financial Informat	tion System			Statutory requi	rement							
	JOH System			Continuously in	nprove							
Performance Measures												
Indicator	2020 / 21 Actual	RAG	2021/22 Target	2022/23 Target	2023/24 Target	2024/25 Target	2025/26 Target	Frequency	Polarity			
System should be available 24 hours a day	100%	Croon	00%	99%	0.0%	0.0%		Manthly	High			
365 days per annum	100%	Green	99%	99%	99%	99%		Monthly	High			
	1 1		1	1								
Projects / key activities to support the object	ctive (provide a brief de	scription of	any projects / k	ey pieces of wor	rk that will enabl	e you to meet th	e objective)					
Project / activity name	Description						Proposed start	date	Proposed end date			
De tendering the Einancial Management Suc	Current contract ceases	s on 6-2-21	, with the two ye	ar extension wil	Il cease 6-2-23 th	ie re-tendering		Doc 31	Eab 22			
Re-tendering the Financial Management Syst	process has just started	d						Dec-21	Feb-23			
Business Process Manager	BPM has a similar funct	tionality to	e-forms as and i	nterfaces, modu	le and support h	as been purchas	e	Dec-21	31-Jul-22			
Making Tax Digital	Digital determination o	of input and	output tax due ł	oy 1-4-21				Dec-21	31-Mar-22			
Potential barriers to achieving objective				·								
Description of barrier							Mitigating A	ctions				
Impact on the customer/end user												
Anyone staff member who enters or extracts	s information from the s	system										
Partners / interdependencies												
System is used by CHAS (apart from Stripe), I	Housing Company and M	Verton and	Sutton Joint Cer	netery Board								

Service Objective 5	Corporate Ambition link (select from drop down) - each objective should contribute to at least one of the council's corporate ambitions										
Develop and maintain risk registers through		Continuously improve									
practices are in accordance with best practice					Improve						
Performance Measures											
Indicator	2020 / 21 Actual	RAG	2021/22 Target	2022/23 Targe	t 2023/24 Target	2024/25 Target	2025/26 Target	Frequency	Polarity		
% of red risks with current control measures	100%	Green	90%	90%	90%	90%			High		
Projects / key activities to support the obje	1	escription of	any projects / k	ey pieces of w	ork that will enabl	e you to meet th	1				
Project / activity name	Description		Proposed start	date	Proposed end date						
Bi-annual review of risk/issue classification	Risk/Issue Classificatio	n incorrect o	on the risk regist			Summer 22	Autumn 22				
Ensuring use and consistency in application of risk management to projects	of the		TBC	ТВС							
Potential barriers to achieving objective											
Description of barrier							Mitigating A	ctions			
Omission of a key risk or issue form the regi				сι			•	ort to DMTs and CMT a hority comparisons of			
All projects should have a risk register and t success of the project.	his register fails to ident	ify key risk/i	issues that unde		PG training to ensu fference between	•	-	ent and scoring and dis ment	cussion of the		
Impact on the customer/end user				<u> </u>							
Effective risk management should minimise	the impact of occurrence	e and maxir	nise the effectiv	eness of chan	ge						
Partners / interdependencies	•										
Appropriate identification, classification and	d mitigation of risks and	issues impa	cting on strategi	c and operatio	onal activity is an e	ssential manage	ment tool				
Service Objective 6				-	mbition link (selec porate ambitions	t from drop dow	n) - each object	ive should contribute	to at least one of the		
96% of Insurance Claims responded to withi	in 5 working days			Other (insert text)							
Performance Measures			1	1			1	1			
Indicator	2020 / 21 Actual	RAG	2021/22 Target	2022/23 Targe	et 2023/24 Target	2024/25 Target	2025/26 Target	Frequency	Polarity		
% of Insurance Claims responded to within 5 working days	59.75%	Red	96%	96%	96%	96%		Quarterly	High		
Projects / key activities to support the obje		escription of	any projects / k	ey pieces of w	ork that will enable	e you to meet the	1				
Project / activity name	Description						Proposed start	date	Proposed end date		

Potential barriers to achieving objective							
Description of barrier	Mitigating Actions						
Resource capacity within insurance section	Service now shared with LB Sutton						
Impact on the customer/end user							
Partners / interdependencies							

People

On the job training is provided to all new appointees, this is supplemented with internal training to ensure all staff have the appropriate professional and technical skills to undertake their jobs efficiently. In addition, key staff attend essential external training sessions for key areas such as account closure, forecasting and legislative change to ensure that processes and outputs reflect best practice and legislation.

In recent years officers have struggled to appoint suitably qualified staff from outside the organisation, this difficulty is not unique to Merton. To ease this difficulty the Resources has re-instigated it's trainee programme. The Trainee Programme currently has 3 trainees working towards a CCAB accounting qualification under the Apprenticeship scheme.

Smarter working works particularly well for Resources as long as staff have adequate access to the internet/IT equipment.

Technology

Financial Management Information System including General Ledger, Accounts Receivable, Accounts Payable and Purchasing Management (e5.5 moving to 5.6) and Collaborative Planning @CP9 (moving to CP11).Fit for Purpose]. Also require a budgeting and forecasting element (Collaborative Planning) [Fit for Purpose]

In addition require a Cash Receipting System (Currently Adelante) [Fit for Purpose], Payments and Collections System (Paygate) [Fit for Purpose] and also use Lloyds SMARTCARDS for Authentication. [Fit for Purpose]

Require an Asset Accounting System it is essential that its operation reflects the requirements of Local Authority Accounting and that the company providing the system is capable of responding to legislative change in a timely manner (System currently provided by CIPFA just entering into a tendering process) This is an off the peg solution guaranteed to be updated for legislative change in a timely manner.

Making Tax Digital is currently underway and will come under the Advanced (e5) Umbrella through December 2020/January 2021.

The current 4 year contract expires with ADV in February 2021, therefore the contract for ADV for the e5 Family of products is to be extended and is under discussion within LBM and with ADV.

This will be for the agreed plus 2 years with the potential for a 3rd year to be added. Within this proposal, LBM are proposing to introduce Spend Analysis and eSupplier, to upgrade to CP11 from CP9, and potentially review the eMarketplace product which would bring in the opportunity to punch out to Amason, Office depot (we do this today) and open up an eshop to 450 further suppliers.

Also have a number of detailed spreadsheets for MTFS, Capital Modelling, SEN Placements and School Advances for which it would be advantageous to provide an alternative IT Solution

Service improvement

The Resources division (excluding the Revenues & Benefits service areas) financial information is shown below. Currently the budget pressures within the division are largely around the use of agency staff, proposed audit fee increases and the insurance service which has recently been outsourced to the London Borough of Sutton which is expected to improve service and financial performance.

				F				I	2022/23 Expenditure 2022/23 Income					
Revenue £'000s	Final Budget 2020/21	Actual 2020/21	Budget 2021/22	Forecast Variance 2021/22 P8	Budget 2022/23	Budget 2023/24	Budget 2024/25	Budget 2025/26	Employees					
Expenditure	6,279	7,374	6,362	278	6,506	6,543	6,580	6,617	Premises					
Employees	2,981	3,413	3,056	150	3,195	3,195	3,196	3,196						
Premises	2	1	2	(2)	2	2	2	2	■Government grants					
Transport	2	3	3	1	3	3	3	3	■Transport					
Supplies & Services	2,463		2,393	119	2,473	2,510	2,547		Reimbursements					
3rd party payments	303	530	335	10	264	264	264	264						
Transfer Payments	0		0		0	0	0	0	Supplies & Services Contract C					
Support services	529	560	572		569	569	569	569						
Revenue £'000s	Final Budget 2020/21	Actual 2020/21	Budget 2021/22	Forecast Variance 2021/22 P8	Budget 2022/23	Budget 2023/24	Budget 2024/25	Budget 2025/26	Grid party payments Recharges					
Income	6,272	7,255	6,431	(7)	6,462	6,506	6,506	6,506	■Reserves					
Government grants	0		0	0	0	0	0	0	■Transfer Payments					
Reimbursements	465		472	(66)	481	481	481							
Customer & client receipts	710	679	710	59	710	710	710							
Recharges	5,098	5,713	5,249		5,315	5,315	5,315	5,315	W Support services					
Reserves	0		0		-43	0	0	0						
Council Funded Net Budget	7	119	(69)	271	43	37	75	112						
Capital Anget £'000s	Final Budget 2020/21	Actual 2020/21	Budget 2021/22	Forecast Variance 2021/22 P8	Budget 2022/23	Budget 2023/24	Budget 2024/25	Budget 2025/26	Summary of major budget etc. changes					
Financia		0	0	0	0	700	0	0	2022/23					
Multi Function Device		0	0	0	0	0	600	0						
Acquisition		0	200	0	0	0	0	6,785						
		0	200	0	0	0	0		everse part one-off saving 2021-22 CS12 Miscellaneous savings within Resources (eg. Consultancy) +£34k					
Capital Bidging Fund		0	0	0	0	-	0	1,000	aving 2022-23 CS1 Reduction to consultancy held within Director's budget -£10k					
Housing Company Westminster Coroners Court		100	0	0	0	0	0	0	ung 2022-23 CS2 Reduction to Resources AD various running cost budgets, eq subscriptions -£15k					
		0	60	(60)	802	0	0		aving 2002 02 CS2 Badvas contribution to the insurance provision. 525k					
Corporate Capital Contingency		0	0	0	0	0	0	1,681	Saving 2022-20 S30 Reduce Continuoun to insurance provision #250k Reverse saving 2018-19 CS07 Retender of insurance contract +EBk					
CPOs Clarion		0	4,079	(4,079)	2,422	0	0	0	-					
	0	100	4,339	(4,139)	3,224	700	600	9,466						
									2023/24					
									2024/25					
									2025/26					

Service Manager:	David Keppler		Cabinet Member:	Councillor Tobin Byers					
		Overview of	the service						
	llection of council tax and cement service (Bailiffs).	business rates. Administration and payment of h	ousing benefit and cour	ncil tax support. Administr	ration of Local Welfare Support Scheme.				
		Merton's a	ambitions						
		Support our most vulner	able residents of al	lages					
		Maintain a clean an	d safe environmen ⁻	t					
		Create a great place t	o grow up and live	in					
		Build resilient	communities						
		Bridge the gap and	reduce inequalities						
		Continuous	ly improve						
What do we need to do?									
Custor	ner Insight	Data and intelligence	National / Regiona	I policy implications	Working to be London's Best Counc				
payers benefit cl enforcement service p Parking and Sutton C areas will increase. most complaints wit each year the comple	cil tax and business rate aimants. The shared provides service to Merton Council. Demand in some The service receives the thin the department and aints details are reported al Purposes Committee.	Demand for some services is likely to increase i.e business support, welfare support scheme, council tax support scheme. In addition, collection of council tax and business rates is likely to be more challenging and therefore see an increase in staff time required. When the furlough scheme ends there is likely to be a large increase in work. The one service that will see a reduction of workload is the shared enforcement service.	situation where, over time, the service has h additional and suppo and businesses. It is n how many of these scl 21/22. Early indicat business rate reliefs	n has created a unique a very short period of ad to provide numerous rt schemes to residents ot known at this stage nemes will continue into tions indicate further to be implemented in /23					

Where are we now?								
Objectives from the last service plan refresh:	Progress made against objectives:	Close / carry forward?						
Procurement and implementation of new revenues and benefits system	Soft market testing commenced in January 2020 and was then put on hold following the Covid-19 crisis. Engagement with procurement and the existing supplier recommenced in January 2021 to explore a possible way forward. Consultatnt to be engaged to undertake a review of system and options available to the service	Carry forward						
Deliver Council Tax Scheme	2022/23 scheme agreed and approved. Undertake work on possible changes to scheme for 2023/24 to reduce spend	Carry forward						

			How	will we get th	ere?					
Service Objective 1					bition link (sele prate ambitions	•	wn) - each objec	tive should contribute	to at least one of the	
Deliver Performance Indicators				Statutory requirement						
Performance Measures										
Indicator	2020 / 21 Actual	RAG	2021/22 Target	2022/23 Target	2023/24 Target	2024/25 Target	2025/26 Target	Frequency	Polarity	
% of Council tax collected	96.81%	Red	97.25%	97.50%	97.50%	97.75%		Monthly	High	
% Business Rates collected	90.08%	Red	97.50%	97%	97.25%	97.50%		Monthly	High	
Number of processing days for new Housing Benefit claims	9.86 days	Green	14 days	14 days	14 days	14 days		Monthly	Low	
Number of processing days for Housing Benefit change of circumstances	7.77 days	Green	8 days	8 days	8 days	8 days		Monthly	Low	
Accuracy of benefit payments over £1500	95.72%	Green	95%	95%	95%	95%		Quarterly	High	
Projects / key activities to support the obje		escription of	^r any projects / k	ey pieces of wor	k that will enab	le you to meet tl			1	
Project / activity name	Description						Proposed star		Proposed end date	
Project / activity 1			Business a	is normal				Apr-22	Mar-23	
Potential barriers to achieving objective	l						l		l	
Description of barrier							Mitigating	Actions		
Impact of Covid-19 on residents and busines.	ses to pay				Additic	onal resource to t	target collection	- however recruiting is	a challenge	
Increase in demand								beyond original contra		
Impact on the customer/end user										
Impact on residents and businesses in the bo	prough - supporting the	most vulner	rable - raising in	come for the Co	uncil					
Partners / interdependencies										
Collect council tax and business rates for GLA	A and Government - ad	minister hou	ising benefits fo	r Department of	Work and Pens	ions				
Service Objective 2				-	bition link (sele prate ambitions	•	wn) - each objec	tive should contribute	to at least one of the	
Deliver Government support and grant scher	mes			Build resilient	communities					
Performance Measures										
Indicator	2020 / 21 Actual	RAG	2020/21 Target	2022/23 Target	2023/24 Target	2024/25 Target	2025/26 Target	Frequency	Polarity	

n/a	·			1	1					
Project Deliver business rates reliefs in 22/23 Proposed start date Proposed end date Deliver Business Support Schemes Deliver business rates reliefs in 22/23 Image: Communications Apr:22 Mar:23 Potential barriers to achieving objective Deliver Test and Trace granis Apr:22 Not Rance Demand higher than Jurds available Mitigating Actions Apr:22 Not Rance Time pressures on delivering support Communications and clear plan to manage expectations Image: Communications and clear plan to manage expectations Support Scheme Support Scheme Communications Image: Communications Image: Communications Support Scheme Support Scheme Comported Ambition link (select from drop down) - each objective should contribute to at least one of the council's corporta Ambition link (select from drop down) - each objective should contribute to at least one of the council's corporta Ambition link (select from drop down) - each objective should contribute to at least one of the council's corporta Ambition link (select from drop down) - each objective should contribute to at least one of the council's corporta Ambition link (select from drop down) - each objective should contribute to at least one of the council's corporta Ambition link (select from drop down) - each objective should contribute to at least one of the council's corporta Ambition link (select from drop down) - each objective should contribute to at least one of the council'rax Support Scheme P	n/a									
Project Deliver business rates reliefs in 22/23 Proposed start date Proposed end date Deliver Business Support Schemes Deliver business rates reliefs in 22/23 Image: Communications Apr:22 Mar:23 Potential barriers to achieving objective Deliver Test and Trace granis Apr:22 Not Rance Demand higher than Jurds available Mitigating Actions Apr:22 Not Rance Time pressures on delivering support Communications and clear plan to manage expectations Image: Communications and clear plan to manage expectations Support Scheme Support Scheme Communications Image: Communications Image: Communications Support Scheme Support Scheme Comported Ambition link (select from drop down) - each objective should contribute to at least one of the council's corporta Ambition link (select from drop down) - each objective should contribute to at least one of the council's corporta Ambition link (select from drop down) - each objective should contribute to at least one of the council's corporta Ambition link (select from drop down) - each objective should contribute to at least one of the council's corporta Ambition link (select from drop down) - each objective should contribute to at least one of the council's corporta Ambition link (select from drop down) - each objective should contribute to at least one of the council's corporta Ambition link (select from drop down) - each objective should contribute to at least one of the council'rax Support Scheme P										
Deliver Dusiness Support Schemes Deliver puspess reliable reliabl			lescription of	any projects / k	ey pieces of wor	k that will enab	le you to meet ti			
Delever any new government initiatives Apr-22 Mar-23 Potential barriers to achieving objective Delever Test and Trace grants Apr-22 Not known Potential barriers to achieving objective Mitigating Actions Demond higher than fund so voilable Communications Time pressures on delivering support Communications and clear plan to manage expectations Support for businesses - both short to medium and longer term impacts on Merton businesses Parrners / Interdependencies Support for businesses - both short to medium and longer term impacts on Merton businesses Parrners / Interdependencies Support for businesses - both short to medium and longer term impacts on Merton businesses Parrners / Interdependencies Support Scheme Support schemes are Government initiatives - but some schemes are discretionary so the Council's corporate ambition link (select from drop down) - each objective should contribute to at least one of the council's corporate ambitions Review Council Tax Support Scheme Support scheme Support our most vulnerable residents of all ages Projects / key activities to support the objective (provide a brief description of any projects / key pieces of work that will enable you to meet the objective) Polentity Projects / key activities to support the objective (provide a brief description of any projects / key pieces of work that will enable you to meet the objective) Proposed and ate Projects / activities to support residents to current level will result in possible h		Description						Proposed start		Proposed end date
Deliver Test and Trace grants Apr-22 Not known Detential barriers to achieving objective Mitigating Actions Communications Demand higher than funds available Communications Communications Dime pressures on delivering support Communications Communications Image: communications Communications Communications Support for businesses - both short to medium and longer term impacts an Merton businesses Featners / Interdependencies Second communications Support for businesses - both short to medium and longer term impacts an Merton businesses Featners / Interdependencies Second communications Support for businesses - both short to medium and longer term impacts on Merton businesses Second communications Second communications Service Cobjective 3 Corporate Ambition link (select from drop down) - each objective should contribute to at least one of the council's corporate ambitions Second communications Second communications Review Council Tax Support Scheme Support our most vulnerable residents of all ages Support our most vulnerable residents of all ages Preformance Measures 2020 / 21 Actual RAG 2021/22 Target 2023/24 Target 2024/25 Target 2024/25 Target 2024/25 Target 2024/25 Target 2024/25 Target 20	Deliver Business Support Schemes									
Potential barriers to achieving objective Mitigating Actions Description of barrier Communications Demand infer than funds available Communications Time pressures on delivering support Communications and clear plan to manage expectations Support for businesses - but hows to medium and longer term impacts on Merton businesses Support for businesses Partners / Interdependencies Support for businesses Support for businesses - but hows schemes are discretionary so the Council can determine priorities Service Objective 3 Service Objective 3 Corporate Ambition link (select from drop down) - each objective should contribute to at least one of the council's corporate ambitions Review Council Tax Support Scheme Support or unst vulnerable residents of all ages Indicator 2020 / 21 Actual RAG 2021/22 Target 2021/24 Target 2021/25 Target 2021/26 Target Polarity No- Indicator Understand what type of scheme members want to introduce and identify possible savings Apr-21 No- 22 Project / lactivity a Description of a			Dele			ives			Apr-22	Mar-23
Description of barrier Mitigating Actions Demond higher than funds available Communications Time pressures on delivering support Communications and clear plan to manage expectations Support for businesses - both short to medium and longer term impacts on Merton businesses Comported Partner / Interdependencies Support for businesses - both short to medium and longer term impacts on Merton businesses Environment initiatives - but some schemes are discretionary so the Council can determine priorities Service Objective 3 Corporate Ambition link (select from drop down) - each objective should contribute to at least one of the council's corporate ambitions Performance Measures Support our most vulnerable residents of all ages Indicator 2020 / 21 Actual RAG 2021/22 Target 2021/24 Target				Deliver Test an	d Trace grants				Apr-22	Not known
Demand higher than funds available Communications Time pressures on delivering support Communications Impact on the customer/end user Communications and clear plan to manage expectations Support for businesses - both short to medium and longer term impacts on Merton businesses Support for businesses Support for businesses - both short to medium and longer term impacts on Merton businesses Support for businesses Support for businesses - both short to medium and longer term impacts on Merton businesses Corporate Ambition link (select from drop down) - each objective should contribute to at least one of the council's corporate ambitions Service Objective 3 Corporate Ambition link (select from drop down) - each objective should contribute to at least one of the council's corporate ambitions Review Council Tax Support Scheme Support our most vulnerable residents of all ages Performance Measures Indicator 2020 / 21 Actual RAG 2021/23 Target 2023/24 Target 2023/25 Target Parts/ interve Indicator 2020 / 21 Actual RAG 2021/23 Target 2023/24 Target 2023/25 Target Parts/ interve Proposed end date Projects / key activities to support the objective (provide a brief description of any projects / key pieces of work that will enable you to meet the objective) Proposed end date Provide examples of alternative s		ve								
Time pressures on delivering support Communications and clear plan to manage expectations Impact on the customer/end user Support for businesses - both short to medium and longer term impacts on Merton businesses Partners / Interdependencies Support schemes are Government initiatives - but some schemes are discretionary so the Council can determine priorities Corporate Ambition link (select from drop down) - each objective should contribute to at least one of the council's corporate ambitions Review Council Tax Support Scheme Support our most vulnerable residents of all ages Ferformance Measures Everore Measures Indicator 2020 / 21 Actual RAG 2021/22 Target 2022/23 Target 2022/25 Target Prequency Polarity n/a								Mitigating A	ctions	
Impact on the customer/end user Support for businesses - both short to medium and longer term impacts on Merton businesses Partners / interdependencies Support schemes are Government initiatives - but some schemes are discretionary so the Council can determine priorities Service Objective 3 Corporate Ambition link (select from drop down) - each objective should contribute to at least one of the council's corporate ambitions Review Council Tax Support Scheme Performance Measures Indicator 2020 / 21 Actual Na 2021/22 Target 2021/22 Target 2022/23 Target Project A exivities to support the objective (provide a brief description of any projects / key pieces of work that will enable you to meet the objective) Proposed end date Project I activity ame Description of any projects / key pieces of work that will enable souings Apr-21 Nov-22 Project I activity 2 Provide examples of alternative schemes Apr-21 Nov-22 Potential barriers to achieving objective Provide examples of alternative schemes Apr-21 Mar-22 Potential barriers to achieving objective Provide examples of alternative schemes Apr-21 Mar-22 Potential barriers to achieving objective Provide examples of alternative schemes Apr-21 <td>Demand higher than funds available</td> <td></td> <td></td> <td></td> <td></td> <td></td> <td></td> <td>Communica</td> <td>tions</td> <td></td>	Demand higher than funds available							Communica	tions	
Support for businesses - both short to medium and longer term impacts on Merton businesses Partners / Interdependencies Support schemes are Government initiatives - but some schemes are discretionary so the Council can determine priorities Service Objective 3 Service Objective 3 Corporate Ambition link (select from drop down) - each objective should contribute to at least one of the council's corporate ambitions Review Council Tax Support Scheme Support our most vulnerable residents of all ages Performance Measures Indicator N/a Defined a brief description Project / key activities to support the objective (provide a brief description of any projects / key pieces of work that will enable you to meet the objective) Project / activity ame Description Defined Provide examples of alternative schemes Provide examples of alternative schemes Provide for the scheme for the	Time pressures on delivering support						Communicatio	ns and clear plan	to manage expectation	ns
Support for businesses - both short to medium and longer term impacts on Merton businesses Partners / Interdependencies Support schemes are discretionary so the Council can determine priorities Service Objective 3 Corporate Ambition link (select from drop down) - each objective should contribute to at least one of the council's corporate ambitions Review Council Tax Support Scheme Support our most vulnerable residents of all ages Performance Measures Indicator 2020 / 21 Actual RAG 2021/22 Target 2022/23 Target 2022/25 Target 2022/26 Target Performance Project / key activities to support the objective (provide a brief description of any projects / key pieces of work that will enable you to meet the objective) Proposed sart date Mar-22										
Partners / Interdependencies Support schemes are Government initiatives - but some schemes are discretionary so the Council can determine priorities Service Objective 3 Corporate Ambition link (select from drop down) - each objective should contribute to at least one of the council's corporate ambitions Review Council Tax Support Scheme Support our most vulnerable residents of all ages Performance Measures Indicator 2020 / 21 Actual RAG 2021/22 Target 2022/23 Target 2023/24 Target										
Support schemes are Government initiatives - but some schemes are discretionary so the Council can determine priorities Service Objective 3 Corporate Ambition link (select from drop down) - each objective should contribute to at least one of the council's corporate ambitions Review Council Tax Support Scheme Support our most vulnerable residents of all ages Performance Measures Support our most vulnerable residents of all ages Indicator 2020 / 21 Actual RAG 2021/22 Target 2024/25 Target 2025/26 Target Frequency Polarity n/a Image: Corporate Ambition of any projects / key pieces of work that will enable you to meet the objective) Proposed and ate Prov-22 Nov-22 Nov-22 Nov-22 Nov-22 Nov-22 Mar-22 Nov-22		nedium and longer term imp	pacts on Mer	ton businesses						
Service Objective 3 Corporate Ambition link (select from drop down) - each objective should contribute to at least one of the council's corporate ambitions Review Council Tax Support Scheme Support our most vulnerable residents of all ages Performance Measures Indicator 2020 / 21 Actual RAG 2021/22 Target 2022/23 Target 2022/25 Target 2025/26 Target Frequency Polarity N/a <t< td=""><td></td><td></td><td></td><td></td><td></td><td></td><td></td><td></td><td></td><td></td></t<>										
Service Objective 3 Corporate Ambition link (select from drop down) - each objective should contribute to at least one of the council's corporate ambitions Review Council Tax Support Scheme Support our most vulnerable residents of all ages Performance Measures Support our most vulnerable residents of all ages Indicator 2020 / 21 Actual RAG 2021/22 Target 2024/25 Target 2024/25 Target 2025/26 Target Frequency Polarity n/a Image: Corporate Ambition of any projects / key pieces of work that will enable you to meet the objective) Proposed end date Proposed end date Project / activity name Description of any projects / key pieces of work that will enable you to meet the objective) Proposed end date Nov-22 Project / activity 2 Provide examples of alternative schemes Apr-21 Nov-22 Protential barriers to achieving objective Provide examples of alternative schemes Apr-21 Marc22 Description of barrier Mitigating Actions Image: Corporate Ambition for the possible hardship for residents and impact on council tax collection rate Apr-21 Marc22 Protential barriers to achieving objective Image: Corporate Ambition in a possible hardship for residents and impact on council tax collection rate Image: Corporate Ambition for tax collection rate	Support schemes are Government inition	atives - but some schemes a	re discretion	ary so the Counc	il can determine	priorities				
Service Objective 3 Corporate Ambition link (select from drop down) - each objective should contribute to at least one of the council's corporate ambitions Review Council Tax Support Scheme Support our most vulnerable residents of all ages Performance Measures Support our most vulnerable residents of all ages Indicator 2020 / 21 Actual RAG 2021/22 Target 2024/25 Target 2024/25 Target 2025/26 Target Frequency Polarity n/a Image: Corporate Ambition of any projects / key pieces of work that will enable you to meet the objective) Proposed end date Proposed end date Project / activity name Description of any projects / key pieces of work that will enable you to meet the objective) Proposed end date Nov-22 Project / activity 2 Provide examples of alternative schemes Apr-21 Nov-22 Protential barriers to achieving objective Provide examples of alternative schemes Apr-21 Marc22 Description of barrier Mitigating Actions Image: Corporate Ambition for the possible hardship for residents and impact on council tax collection rate Apr-21 Marc22 Protential barriers to achieving objective Image: Corporate Ambition in a possible hardship for residents and impact on council tax collection rate Image: Corporate Ambition for tax collection rate										
Betwiew Council Tax Support Scheme Support our most vulnerable residents of all ages Performance Measures Indicator 2020 / 21 Actual RAG 2021/22 Target 2022/23 Target 2023/24 Target 2025/26 Target Frequency Polarity n/a Image: Construction of any projects / key pieces of work that will enable you to meet the objective) Projects / key pieces of work that will enable you to meet the objective) Proposed and date Proposed and date Proposed end date Deliver CTS scheme as required Understand what type of scheme members want to introduce and identify possible savings Apr-21 Nov-22 Project / activity 2 Provide examples of alternative schemes Apr-21 Mar-22 Potential barriers to achieving objective Provide examples of alternative schemes Mitigating Actions Reduced funding to maintain existing scheme Image: Construction rate Image: Construction rate Impact on the customer/end user Arevised scheme that does not support residents to current level will result in possible hardship for residents and impact on council tax collection rate Features										
Review Council Tax Support Scheme Support our most vulnerable residents of all ages Performance Measures Indicator 2020 / 21 Actual RAG 2021/22 Target 2022/23 Target 2022/24 Target 2022/25 Target 2025/26 Target Frequency Polarity n/a Image: Contract Contend Contend Contract Contract Contract Contract Contrac	Service Objective 3				Corporate Am	bition link (sele	ct from drop do	wn) - each object	ive should contribute	to at least one of the
Performance Measures Indicator 2020 / 21 Actual RAG 2021/22 Target 2022/23 Target 2023/24 Target 2024/25 Target 2025/26 Target Frequency Polarity n/a Image: Control of the contrecontrol of the control of the contrecontrol					council's corpo	orate ambitions				
Performance Measures Indicator 2020 / 21 Actual RAG 2021/22 Target 2022/23 Target 2023/24 Target 2024/25 Target 2025/26 Target Frequency Polarity n/a a <t< td=""><td>Review Council Tax Support Scheme</td><td></td><td></td><td></td><td>Support our m</td><td>ost vulnerable r</td><td>esidents of all a</td><td>zes</td><td></td><td></td></t<>	Review Council Tax Support Scheme				Support our m	ost vulnerable r	esidents of all a	zes		
Performance Measures Indicator 2020 / 21 Actual RAG 2021/22 Target 2023/24 Target 2024/25 Target 2025/26 Target Frequency Polarity n/a Image: Construction of the objective Image: Construction objective Image: Constructin objective Image: Construction objective)		
Indicator2020 / 21 ActualRAG2021/22 Target2022/23 Target2023/24 Target2024/25 Target2025/26 TargetFrequencyPolarityn/aImage: Construction of the construction of any project / activity nameImage: Construction of any project / activity nameImage: Construction of any project / activity and type of scheme members want to introduce and identify possible savingsImage: Construction of any project / activity and type of scheme members want to introduce and identify possible savingsApr-21Nov-22Project / activity 2Image: Construction of any project / activity and type of scheme members want to introduce and identify possible savingsApr-21Nov-22Project / activity 2Image: Construction of any project / activity and type of scheme members want to introduce and identify possible savingsMitigating ActionsPotential barriers to achieving objectiveImage: Construction of any project / activity and type of scheme members want to introduce and identify possible savingsMitigating ActionsReduced funding to maintain existing schemeImage: Construction of any project / activity and type of scheme members want to introduce and identify possible for residents and impact on council tax collection rateImage: Construction of any project / activity any p	Performance Measures									
Projects / key activities to support the objective (provide a brief description of any projects / key pieces of work that will enable you to meet the objective) Project / activity name Description Proposed start date Proposed end date Deliver CTS scheme as required Understand what type of scheme members want to introduce and identify possible savings Apr-21 Nov-22 Project / activity 2 Provide examples of alternative schemes Apr-21 Mar-22 Potential barriers to achieving objective Provide examples of alternative schemes Mitigating Actions Reduced funding to maintain existing scheme Impact on the customer/end user Impact on the customer/end user A revised scheme that does not support residents to current level will result in possible hardship for residents and impact on council tax collection rate Partners / interdependencies		2020 / 21 Actual	RAG	2021/22 Target	2022/23 Target	2023/24 Target	2024/25 Target	2025/26 Target	Frequency	Polarity
Project / activity name Description Proposed start date Proposed end date Deliver CTS scheme as required Understand what type of scheme members want to introduce and identify possible savings Apr-21 Nov-22 Project / activity 2 Provide examples of alternative schemes Apr-21 Mar-22 Potential barriers to achieving objective Impact on fb arrier Mitigating Actions Reduced funding to maintain existing scheme Impact on the customer/end user Impact on the customer/end user A revised scheme that does not support residents to current level will result in possible hardship for residents and impact on council tax collection rate Partners / interdependencies	n/a									
Project / activity name Description Proposed start date Proposed end date Deliver CTS scheme as required Understand what type of scheme members want to introduce and identify possible savings Apr-21 Nov-22 Project / activity 2 Provide examples of alternative schemes Apr-21 Mar-22 Potential barriers to achieving objective Image: Comparison of barrier Mitigating Actions Reduced funding to maintain existing scheme Image: Comparison of barrier Image: Comparison of barrier Reduced funding to maintain existing scheme Image: Comparison of barrier Image: Comparison of barrier A revised scheme that does not support residents to current level will result in possible hardship for residents and impact on council tax collection rate Provide comparison of barrier Partners / interdependencies Image: Comparison of barrier Image: Comparison of barrier										
Project / activity name Description Proposed start date Proposed end date Deliver CTS scheme as required Understand what type of scheme members want to introduce and identify possible savings Apr-21 Nov-22 Project / activity 2 Provide examples of alternative schemes Apr-21 Mar-22 Potential barriers to achieving objective Impact on fb arrier Mitigating Actions Reduced funding to maintain existing scheme Impact on the customer/end user Impact on the customer/end user A revised scheme that does not support residents to current level will result in possible hardship for residents and impact on council tax collection rate Partners / interdependencies	Projects / key activities to support the	objective (provide a brief a	lescription of	any projects / k	ey pieces of wor	k that will enab	le you to meet ti	he objective)		
Deliver CTS scheme as required Understand what type of scheme members want to introduce and identify possible savings Apr-21 Nov-22 Project / activity 2 Provide examples of alternative schemes Apr-21 Mar-22 Potential barriers to achieving objective Description of barrier Mitigating Actions Description of barrier Mitigating scheme Impact on the customer/end user A revised scheme that does not support residents to current level will result in possible hardship for residents and impact on council tax collection rate Partners / interdependencies			, ,	,,,,,,	,, ,		,		date	Proposed end date
Project / activity 2 Provide examples of alternative schemes Apr-21 Mar-22 Potential barriers to achieving objective Impact on the customer/end user Mitigating Actions Impact on the customer/end user Impact on the customer/end user Impact on the customer/end user A revised scheme that does not support residents to current level will result in possible hardship for residents and impact on council tax collection rate Partners / interdependencies			type of sche	me members w	ant to introduce	and identify po	ssible savings			•
Potential barriers to achieving objective Image: Constraint of the customer/end user Description of barrier Mitigating Actions Reduced funding to maintain existing scheme Image: Constraint of the customer/end user Impact on the customer/end user Image: Constraint of the customer level will result in possible hardship for residents and impact on council tax collection rate Partners / interdependencies Image: Constraint of the customer level will result in possible hardship for residents and impact on council tax collection rate	· · · ·						0		,	
Description of barrier Mitigating Actions Reduced funding to maintain existing scheme Impact on the customer/end user Impact on the customer/end user A revised scheme that does not support residents to current level will result in possible hardship for residents and impact on council tax collection rate Partners / interdependencies Impact on the customer/end user										
Description of barrier Mitigating Actions Reduced funding to maintain existing scheme Impact on the customer/end user Impact on the customer/end user A revised scheme that does not support residents to current level will result in possible hardship for residents and impact on council tax collection rate Partners / interdependencies Impact on the customer/end user	Potential barriers to achieving objective	ve								
Reduced funding to maintain existing scheme Reduced funding to maintain existing scheme Impact on the customer/end user A revised scheme that does not support residents to current level will result in possible hardship for residents and impact on council tax collection rate Partners / interdependencies		-						Mitiaatina A	ctions	
Impact on the customer/end user A revised scheme that does not support residents to current level will result in possible hardship for residents and impact on council tax collection rate Partners / interdependencies		cheme						- 5- 5		
A revised scheme that does not support residents to current level will result in possible hardship for residents and impact on council tax collection rate Partners / interdependencies										
A revised scheme that does not support residents to current level will result in possible hardship for residents and impact on council tax collection rate Partners / interdependencies										
A revised scheme that does not support residents to current level will result in possible hardship for residents and impact on council tax collection rate Partners / interdependencies	Impact on the customer/end user									
Partners / interdependencies		t residents to current level w	uill result in n	ossihle hardshir	for residents ar	id impact on cou	uncil tax collectio	on rate		
			in result in p		jer residents ur					
		cost of the scheme								

People

The service has utilised working from home for 20 years. We have permanent homeworkers and up until the recent crisis staff were able to work from home up to 4 days aa week. Working from home is business as usual. The age profile of the staff is high and so succession planning is needed in the near future. However, the service has made good use of apprentices and where possible has retained them into permanent or fixed term contract positions. Recruitment is a challenge, trying to recruit experianced staff has been difficult.

Technology

As mentioned above there may be the need to invest in laptops to provide for all the staff working at home. The Revenues and Benefits system is on a rolling one year contract and this needs to be addressed in the next year. The Council will look for a hosted solution. The system supplier has enabled the service to react quickly to all the different government support schemes for businesses and residents implemented this year. A consultant will be engaged to undertake an independant review of the system and options available to the council.

Service improvement

A Make or Buy review has been completed on the Revenues and Benefits service.

A review of the Enforcement service/shared service has been undeertaken. The impact of Covid-19 has resulted in reduced workloads and as a result a restruction reducing staffing levels was completed. The DWP continue to place more work on to benefit services.

The Revenues and Benefits service has been greatly affected over recent years by the pandemic, and its impact on enforcement and court cost income. The bailiff team has recently been reduced in size which limits the financial losses but it remains unclear if the level of income for the service will be able to recover in future to achieve pre-covid-19 levels. Court cost income has recently been reduced in size which limits the financial losses but it remains unclear if the level of income for the service will be able to recover in future to achieve pre-covid-19 levels. Court cost income has recovered well during 2021/22 following the reintroduction of regular court dates.

Financial Summary

		DEPARTM	IENTAL BUDGE	AND RESOUR	CES				2022/23 Expenditure 2022/23 Income
Revenue £'000s	Final Budget 2020/21	Actual 2020/21	Budget 2021/22	Forecast Variance	Budget 2022/23	Budget 2023/24	Budget 2024/25	Budget 2025/26	■Employees
Expenditure	5,818	6,569	6,073	2021/22 P8 330	6,377	6,388	6,400		■ Premises
Employees	3,604	4,244	3,664	378	3,953	3,953	3,954	3,954	
Premises	0		0	0	0	0	0	0	Government grants
Transport	125	122	129	(23)	135	137			
Supplies & Services	429	440	441	132	452	458	465		
3rd party payments	175	1	178	(158)	182	185	188	190	
Transfer Payments	0		0	0	0	0	0	0	Supplies & Services Customer & client receipts
Support services	1,483	1,762	1,661	0	1,655	1,655	1,655	1,655	
Revenue £'000s	Final Budget 2020/21	Actual 2020/21	Budget 2021/22	Forecast Variance 2021/22 P8	Budget 2022/23	Budget 2023/24	Budget 2024/25	Budget 2025/26	Sind party payments Recharges
Income	3,351	2,565	3,325	(305)	3,609	3,609			Reserves
Government grants	1,050	1,403	1,039	(327)	1,039	1,039	1,039	1,039	Transfer Payments
Reimbursements	970	657	970	(97)	984	984	984		
Customer & client receipts Recharges	1,361	505	1,356	119	1,626	1,626	1,626	1,626	
Reserves	(30)		0	0	0	(40)	(40)	0	Support services
Council Funded Net Budget	(30) 2,467	4,004	(40)	0 25	(10)	((17)	-40 2,803	
Capital Buget £'000s	Final Budget 2020/21	4,004 Actual 2020/21	2,748 Budget 2021/22	Forecast Variance	2,768 Budget 2022/23	2,780 Budget 2023/24	2,791 Budget 2024/25	2,803 Budget 2025/26	Summary of major budget etc. changes
ge		0	0	2021/22 P8 0	0	0	0	0	2022/23
		0	0	0	0	0	0	0	
<u></u>		0	0	0	0	0	0	0	
		0	0	0	0	0	0	0	
O		0	0	0	0	0	0	0	
4		U	0	0	0	0	0	0	
_		0	0	0	0	0	0	0	Saving 2018-19 CS08 Increase in income from Enforcement Service -£20k
		0	0	0	0	0	0	0	
	0	0	0	0	0	0	0	0	
									2023/24
									0004/05
									2024/25
									2025/26

Environment & Regeneration

Service Manager:	Lesley Barakchizadeh	Cabinet Member:	Councillor Martin Whelton
Peer review date:		Name of peer:	
Date created:	16/11/2020	Date of next review:	
		Overview of the service	
			rs, including any statutory duties that impacts on this ons to support the Climate Emergency. Future sustainable
Another priority acro electronic working. T Planning Application team to improve and filling vacancies on a A liight restructuring	ss the team is to ensure income generation of This has progressed slower than was hoped but as which were expected to reduce across the but a maintain performance. Income generated has a permanent basis. Reviewing salaries to ens of the team is underway with new Principal Pl	pportunities are maximised wherever possible ut the main starting component, the M3 databa poard during the pandemic, have increased wi as increased and savings can be generated by ure they are competitive as current roles and anning Officer posts being created to assist w	thin the team and nationally, putting an increased pressure on t moving away from the current heavy reliance on agency staff job titles are out of date in comparison to other London Borougl
instance, through tea the public and road a published, and recon which has been stea arise through the us The Enforcement Te improve the service has been allocated f public. We will have	portance of the need for the service to be fully am working with highways, legal and others, b and pavement closures. However, it has highlin mendations have been received from the LA dily declining will be strengthened and increase of Approved Inspectors. eam has increased its backlog of cases and ar as well as concentrating on reducing the curre or an additional enforcement officer. Improve to work closely with IT to achieve this. Another of focus on both activities in an area where the	y equiped to take action against developers wi uilding control was able to successfully and sp ighted the continuing and increasing important BC, a review of the service will be undertaken sed, resulting not only in increased income ge an Action Plan has been started which will focus ent backlog. An interim Enforcement Team Le ments to both our webpage and M3 are requir her important aspect of the enforcement team	beedily resolve a situation which led to a dangerous situation for ce of the service. Now that the Building Safety Bill has been in. The other impact of this will be to ensure that market share neration but in a reduction of the complaints and problems that is upon staffing, the recording and use of statistics to inform and eader post has been brought in to assist and temporary funding red to enable both this and the easy reporting of complaints by is trees and conservation both of which sit under this umbrella.
instance, through tea the public and road a published, and recon which has been stea arise through the us The Enforcement Te improve the service has been allocated f public. We will have There is an increase	portance of the need for the service to be fully am working with highways, legal and others, b and pavement closures. However, it has highlin mendations have been received from the LA dily declining will be strengthened and increase of Approved Inspectors. eam has increased its backlog of cases and ar as well as concentrating on reducing the curre or an additional enforcement officer. Improve to work closely with IT to achieve this. Another of focus on both activities in an area where the	y equiped to take action against developers wi uilding control was able to successfully and sp ighted the continuing and increasing important BC, a review of the service will be undertaken sed, resulting not only in increased income ge an Action Plan has been started which will focus ent backlog. An interim Enforcement Team Le ments to both our webpage and M3 are requir her important aspect of the enforcement team	ho are not acting in compliance with building regulations. In this beedily resolve a situation which led to a dangerous situation for ce of the service. Now that the Building Safety Bill has been h. The other impact of this will be to ensure that market share neration but in a reduction of the complaints and problems that s upon staffing, the recording and use of statistics to inform and eader post has been brought in to assist and temporary funding red to enable both this and the easy reporting of complaints by t
instance, through tea the public and road a published, and recor which has been stea arise through the us The Enforcement Te improve the service has been allocated f public. We will have There is an increase reducing the backlog	portance of the need for the service to be fully am working with highways, legal and others, b and pavement closures. However, it has highlin mmendations have been received from the LA idily declining will be strengthened and increase e of Approved Inspectors. eam has increased its backlog of cases and ar as well as concentrating on reducing the curre or an additional enforcement officer. Improve to work closely with IT to achieve this. Anoth ad focus on both activities in an area where the g.	y equiped to take action against developers we uilding control was able to successfully and sp ighted the continuing and increasing important BC, a review of the service will be undertaker sed, resulting not only in increased income ge in Action Plan has been started which will focus ent backlog. An interim Enforcement Team Le ments to both our webpage and M3 are requir her important aspect of the enforcement team e posts are hard to fill. These will be addresse Merton's ambitions	ho are not acting in compliance with building regulations. In this beedily resolve a situation which led to a dangerous situation fo ce of the service. Now that the Building Safety Bill has been h. The other impact of this will be to ensure that market share neration but in a reduction of the complaints and problems that s upon staffing, the recording and use of statistics to inform and eader post has been brought in to assist and temporary funding red to enable both this and the easy reporting of complaints by the is trees and conservation both of which sit under this umbrella.
instance, through tea the public and road a published, and recor which has been stea arise through the us The Enforcement Te improve the service has been allocated f public. We will have There is an increase reducing the backlog	and pavement closures. However, it has highling mendations have been received from the LA and pavement closures. However, it has highling mendations have been received from the LA adily declining will be strengthened and increase e of Approved Inspectors. The measurement of the current or an additional enforcement officer. Improve to work closely with IT to achieve this. Another ad focus on both activities in an area where the game activity in your service plan has a clear link to her	y equiped to take action against developers will uilding control was able to successfully and sp ighted the continuing and increasing important BC, a review of the service will be undertaken sed, resulting not only in increased income ge in Action Plan has been started which will focus ent backlog. An interim Enforcement Team Le ments to both our webpage and M3 are requir her important aspect of the enforcement team e posts are hard to fill. These will be addressed Merton's ambitions	the are not acting in compliance with building regulations. In this beedily resolve a situation which led to a dangerous situation for ce of the service. Now that the Building Safety Bill has been in. The other impact of this will be to ensure that market share meration but in a reduction of the complaints and problems that is upon staffing, the recording and use of statistics to inform and eader post has been brought in to assist and temporary funding red to enable both this and the easy reporting of complaints by is trees and conservation both of which sit under this umbrella. and we have brought in an agency tree officer to concentrate seconsider these ambitions when developing your plan and ensure the
instance, through tea the public and road a published, and recor which has been stea arise through the us The Enforcement Te improve the service has been allocated f public. We will have There is an increase reducing the backlog	and pavement closures. However, it has highling mendations have been received from the LA addly declining will be strengthened and increase e of Approved Inspectors. The additional enforcement officer. Improve to work closely with IT to achieve this. Another add focus on both activities in an area where the classes.	y equiped to take action against developers we uilding control was able to successfully and sp ighted the continuing and increasing important BC, a review of the service will be undertaker sed, resulting not only in increased income ge in Action Plan has been started which will focus ent backlog. An interim Enforcement Team Le ments to both our webpage and M3 are requir her important aspect of the enforcement team e posts are hard to fill. These will be addressed Merton's ambitions elping achieve the council's overall ambitions. Plea activity and projects are matched against them:	the are not acting in compliance with building regulations. In this beedily resolve a situation which led to a dangerous situation for the service. Now that the Building Safety Bill has been the neration but in a reduction of the complaints and problems that is upon staffing, the recording and use of statistics to inform and eader post has been brought in to assist and temporary funding the trees and conservation both of which sit under this umbrella. Ead and we have brought in an agency tree officer to concentrate the second the second temporary funding the trees and we have brought in an agency tree officer to concentrate the second temporary funding the tages

future demands on you		ly improve	held by your service.
Customer Insight	Data and intelligence	National / Regional policy implications	Working to be London's Best Council
Our customers comprise residents, councillors, other council service areas and businesses both inside and outside the borough. Applications and accordingly, the number of customers is continuing to rise given the increase in population growth and new housing delivery targets as well as people focussing on home improvements during the pandemic. There is still significant and steadilly increasing competition in building control from approved inspectors. The only way to claw back market share will be to ensure the Building Control team has adequate resources to deal with inspections and to improve the level of service provided to customers. New legislation following Grenfell has increased the need to ensure we have a fully staffed up and well trained team to deal with the increased demands that will be placed upon the service.	Planning applications have increased across the board as has the need for Planning Performance Agreements. We have difficulty extracting the required statistics from the M3 system and we need to ensure that we are measuring the correct measures and publising these. With regard to Building Control market share, this has gradually been decling and the team now has just over one third of the market. Not only does this lead to a reduction in income but it also leads to an increase in complaints about work over which we have no control as it is being signed off by Approved Inspectors.	Changes have taken place to the National Planning Policy Framework putting a greater emphasis on trees and beautiful spaces. We have not seen the expected changes to the planning system reducing community involvement but there could be further changes. Due to changes that came in last August regarding permitted development rights and prior approvals, we have found that we have less control over certain developments such as building on top of existing properties and change of use. Prior Approvals have led to decreased charges for the same amoun of work resulting in a net loss of income for certain approvals. With regard to Building Control, proposed legislative changes as a result of Grenfell mean that there is increasing need to have a fully trained up and resourced building control team to cope with the increased focus on fire and building safety. It is more important than ever to ensure that staff are professionally qualified and continuously update their professional knowledge and competence through CPD.	The B @ DC teams will continue to operate and provide a quality professional service and to contribute to the council's continuous improvement programme of working to be London's best. The imminent IT upgrades of M3 will ensure support of the long term recovery & modernising Merton programme. The reaction to and transformation as a result of the new legislative changes, will be key moving forward.

	Where are we now?	
Objectives from the last service plan refresh:	Progress made against objectives:	Close / carry forward?
Maintain or exceed Key Performance Indicators	We need to ensure that timely and up to date information is added to M3 and other systems put in place to ensure we can accurately monitor our performance.	Carry forward
Upgrade to 'Assure' following successful Re- procurement of Northgate M3.	Imminent: see above.	Carry forward
Roll out various service eforms. Priority the Enforcement web form.	BC form still being worked on. DC : likely need eliminated due to Portal/M3 upgrade. The Enforcement web form is being looked at as part of an Enforcement Action Plan	Close
Succession planning for BC team including team manager and commercial manager.	This has not been actioned due to proposed changes in the BC legislation and the finalisation of an LABC service report to inform. A review of the team structure is planned for early in the year.	Carry forward
Draw up an Enforcement Action Plan to improve planning enforcement performance and reduce the current backlog	An Action Plan is currently underway and an Interim Team Leader is shortly due to start.	Carry forward
Reorganise and rename the DC teams to bring the service up-to-date, ensuring pay is in line with other London Boroughs, and improve staff retention and ability to recruit.	We are currently part way through a light reorganisation of the DC team, updating job descriptions and roles and the creation of Principal Planner roles to provide career progression within the team. Roles being job evaluated to ensure pay is competitive against other London Boroughs and to improve staff retention. Minimise the use of agency staff and fill posts as they become vacant, reducing the overspend and ensuring adequate experienced staff to deal with the increasing workload.	Carry forward
Strengthen the Planning Tree and Conservation service areas as these are increasingly important especially given changes to the NPPF and climate change	An Interim p/t tree officer has been appointed and a second person is being recruited. This will assist in reducing the backlog and will ensure that trees and listed buildings are given the protection they need.	Carry forward
Overhaul the Planning Admin Team to ensure they enable the wider team by providing front-line services, and the maintenance of meaningful statistics	Interim Team Leader starting shortly and permanent to be recruited. Provision of data being reviewed and services such as land charges to be incorporated. Use of M3 and other IT systems to be reviewed to be made more efficient.	Carry forward

	and implications of th	e change. N	/hen you review	this, look for op	portunities, insig	hts, or risks that	have emerged.			
Service Objective 1	, , ,	5						ive should contribute	to at least one	of the
				-	orate ambitions					
Maintain or exceed key performance indicato	ors.			Build resilient	communities					
					place to grow up	and live in				
				Statutory requ						
Performance Measures		_								
Indicator	2020 / 21 Actual	RAG	2021/22 Target	2022/23 Target	2023/24 Target	2024/25 Target	2025/26 Target	Frequency	Polarit	y
% Major planning applications processed within 13 weeks	88.00%	Green	80%	81%	82%	83%		Monthly	High	
% minor applications determined within 8 weeks	75.62%	Green	72%	73%	74%	75%		Monthly	High	
% "other" applications determined within 8 weeks	80.20%	Red	83%	84%	84%	84%		Monthly	High	
% of appeals lost	16.25%	Green	35%	35%	35%	35%		Quarterly	Low	
Income (Development & Building Control)	£1,610,038	Red	£1,966,000	£ 1,966,000	£ 1,966,000	£ 1,966,000		Monthly	High	
% of Market share retained by local authority (building control)	61%	Green	54%	55%	55%	55%		Monthly	High	
No. of planning enforcement cases closed	227	Red	530	540	550	550		Monthly	High	
No. of backlog planning enforcement cases	652	Red	500	300	480	470		Monthly	Low	
Projects / key activities to support the object	tive (provide a brief de	escription of	any projects / ke	ey pieces of wor	k that will enable	e you to meet the	objective)			
	Description						Proposed start	: date	Proposed end	date
Upgrade reporting as part of 'Assure'		-			y reporting syster			Apr-21		Apr-2
supporting regeneration and growth	Facilita	te sustainab	le regeneration	by improved pe	erformance overa	11		Apr-21		Apr-2
Potential barriers to achieving objective							<u> </u>			
Description of barrier							Mitigating A	ctions		
M3 systems support failings							Arrange IT su	ıpport		
Impact on the customer/end user										
Maintaining service quality and performance										
Partners / interdependencies										

				Corporate Amb council's corpo		t from drop dow	n) - each objecti	ve should contribute	to at least one of the		
Finalise the upgrade of M3 Assure and roll of	out mobile working when	e annronria	te.	Statutory requi							
	at moune thomany time.	e appropria		Build resilient communities							
				Continuously in							
Performance Measures				continuo doi y in							
Indicator	2020 / 21 Actual	RAG	2021/22 Target	2022/23 Target	2023/24 Target	2024/25 Target	2025/26 Target	Frequency	Polarity		
Success will be measured by the upgrade											
when it occurs											
Projects / key activities to support the obje	ective (provide a brief de	escription of	any projects / ke	ev pieces of worl	k that will enable	e vou to meet the	e obiective)				
Project / activity name	Description	<u></u>	,,	-,,		,	Proposed start	date	Proposed end date		
Upgrade to cloud version			Comp	lete							
Upgrade all templates			In prog				Ongoing		Apr-2		
Upgrade to Assure			Migrate to	-			Ongoing		Jul-2		
Potential barriers to achieving objective			0				- 5- 5				
Description of barrier							Mitigating Ad	ctions			
Training						Beir	ng planned as po				
Resources							For trainin				
new process review					В	usiness improver		ved in looking at proce	esses		
•						····		<u> </u>			
•	l provide professional ac	lvice.									
Impact on the customer/end user Partners / interdependencies Future Merton also accesses the system and Service Objective 3	l provide professional ac	lvice.				t from drop dow	n) - each objecti	ve should contribute	to at least one of the		
Partners / interdependencies Future Merton also accesses the system and Service Objective 3				council's corpo	rate ambitions		n) - each objecti	ve should contribute	to at least one of the		
Partners / interdependencies Future Merton also accesses the system and			ager.	council's corpo Create a great	prate ambitions		n) - each objecti	ve should contribute	to at least one of the		
Partners / interdependencies Future Merton also accesses the system and Service Objective 3			ager.	council's corpo Create a great p Build resilient c	rate ambitions place to grow up communities		n) - each objecti	ve should contribute	to at least one of the		
Partners / interdependencies Future Merton also accesses the system and Service Objective 3 Succession planning for BC team including t			ager.	council's corpo Create a great	rate ambitions place to grow up communities		n) - each objecti	ve should contribute	to at least one of the		
Partners / interdependencies Future Merton also accesses the system and Service Objective 3 Succession planning for BC team including t Performance Measures	eam manager and comr	nercial man	ager.	council's corpo Create a great p Build resilient c Statutory requi	rate ambitions place to grow up communities rement	and live in					
Partners / interdependencies Future Merton also accesses the system and Service Objective 3 Succession planning for BC team including t			ager.	council's corpo Create a great p Build resilient c	rate ambitions place to grow up communities		n) - each objecti 2025/26 Target	ve should contribute Frequency	to at least one of the Polarity		
Partners / interdependencies Future Merton also accesses the system and Service Objective 3 Succession planning for BC team including t Performance Measures	eam manager and comr	nercial man	ager.	council's corpo Create a great p Build resilient c Statutory requi	rate ambitions place to grow up communities rement	and live in					
Partners / interdependencies Future Merton also accesses the system and Service Objective 3 Succession planning for BC team including t Performance Measures Indicator	eam manager and comr	nercial man	ager.	council's corpo Create a great p Build resilient c Statutory requi	rate ambitions place to grow up communities rement	and live in					
Partners / interdependencies Future Merton also accesses the system and Service Objective 3 Succession planning for BC team including t Performance Measures Indicator New roles in place within team	eam manager and comr	nercial man	ager.	council's corpo Create a great p Build resilient c Statutory requi	rate ambitions place to grow up communities rement	and live in					
Partners / interdependencies Future Merton also accesses the system and Service Objective 3 Succession planning for BC team including t Performance Measures Indicator New roles in place within team Increased Market Share	eam manager and comr	nercial man	ager. 2021/22 Target	council's corpo Create a great y Build resilient c Statutory requi	rate ambitions place to grow up communities rement 2023/24 Target	and live in 2024/25 Target	2025/26 Target				
Partners / interdependencies Future Merton also accesses the system and Service Objective 3 Succession planning for BC team including t Performance Measures Indicator New roles in place within team Increased Market Share Achievement of improved customer service	eam manager and comr	nercial man	ager. 2021/22 Target	council's corpo Create a great y Build resilient c Statutory requi	rate ambitions place to grow up communities rement 2023/24 Target	and live in 2024/25 Target	2025/26 Target	Frequency			
Partners / interdependencies Future Merton also accesses the system and Service Objective 3 Succession planning for BC team including t Performance Measures Indicator New roles in place within team Increased Market Share Achievement of improved customer service Projects / key activities to support the objective	eam manager and comr 2020 / 21 Actual ective (provide a brief de Description	nercial man	ager. 2021/22 Target	council's corpo Create a great p Build resilient c Statutory requi	rate ambitions place to grow up communities rement 2023/24 Target 2023/24 Target	and live in 2024/25 Target	2025/26 Target	Frequency	Polarity Polarity		
Partners / interdependencies Future Merton also accesses the system and Service Objective 3 Succession planning for BC team including t Performance Measures Indicator New roles in place within team Increased Market Share Achievement of improved customer service Projects / key activities to support the obje Project / activity name	eam manager and comr 2020 / 21 Actual ective (provide a brief de Description	RAG RAG escription of Carry out a f	ager. 2021/22 Target any projects / ke	council's corpo Create a great p Build resilient c Statutory requi	rate ambitions place to grow up communities rement 2023/24 Target k that will enable onsibilities	and live in 2024/25 Target	2025/26 Target cobjective) Proposed start	Frequency date	Proposed end date Aug-2		
Partners / interdependencies Future Merton also accesses the system and Service Objective 3 Succession planning for BC team including t Performance Measures Indicator New roles in place within team Increased Market Share Achievement of improved customer service Projects / key activities to support the obje Project / activity name Review Roles within team	eam manager and comr	RAG RAG escription of Carry out a f	ager. 2021/22 Target any projects / ke full restructure o keting plan targe	council's corpo Create a great p Build resilient o Statutory requi 2022/23 Target 2022/23 Target cy pieces of work f roles and response to the spectors	rate ambitions place to grow up communities rement 2023/24 Target k that will enable onsibilities	and live in 2024/25 Target	2025/26 Target cobjective) Proposed start	Frequency date Apr-22	Polarity Proposed end date Aug- Dec-		

Description of barrier							Mitigating A	ctions		
Resources including time and ability to under	rtake a comprehensive	service revie	ew of Building Co	ontrol Wil	5 5					
taking into account new legislation	,		, ,							
Job descriptions will require reviewing and ch	nanging			Will need to work closely with HR						
Resistance to change				Benefits for team will become apparent						
Impact on the customer/end user										
Increased Market Share will provide consider	able benefits for custo	mers as curr	ently we receive	a large number	r of complaints th	hat we cannot de	al with as the si	tes are being handled b	by Approved Inspectors	
and we have no control over these.										
Partners / interdependencies										
LABC are able to offer support and guidance	and have already mad	e recommen	ndations for char	nges to the servi	ice area					
Service Objective 4					=	t from drop dow	n) - each object	ive should contribute t	to at least one of the	
	counc									
Draw up an Enforcement Action Plan to impr	ance and	Statutory requi								
reduce the current backlog		Continuously in								
Performance Measures				iviaintain a clea	an and safe envir	ronment				
indicator	2020 / 21 Actual	RAG	2021/22 Target	2022/23 Target	2023/24 Target	2024/25 Target	2025/26 Target	Frequency	Polarity	
Projects / key activities to support the object	ctive (provide a brief de	escription of	any projects / k	/ key pieces of work that will enable you to meet the objective)						
Project / activity name	Description						Proposed start	date	Proposed end date	
Produce an Action Plan	An Action Plan is	currently ur	nderway and an	Interim Team Le	eader is shortly d	lue to start.		Dec-21	Apr-22	
Potential barriers to achieving objective										
Description of barrier							Mitigating A	ctions		
Lack of resources and funding for Enforceme	nt Team			Put	back funding for	r Team Leader Po	ost			
Impact on the customer/end user										
Increasing backlog of enforcement cases and	time taken to investig	ate will be re	educed							
Partners / interdependencies	5									
Development Management is heavily reliant	on having an effective	enforcemen	nt function other	wise it is planniı	ng without 'teeth	n'				
Service Objective 5					bition link (selec prate ambitions	t from drop dow	n) - each object	ive should contribute t	to at least one of the	
Reorganise and rename the DC teams to brin	g the service up-to-dat	te, ensuring	pay is in line	Statutory requi	irement					
with other London Boroughs, and improve st	aff retention and abilit	y to recruit.		Continuously in	mprove					
				Maintain a clea	an and safe envir	ronment				
Performance Measures			-		•					
Performance Measures Indicator	2020 / 21 Actual	RAG	2021/22 Target	2022/23 Target	2023/24 Target	2024/25 Target	2025/26 Target	Frequency	Polarity	

Project / activity name	Description						Proposed start	date	Proposed end date
Restructure the Team	Update JDs; Name	e of functior	n; Create Principa	al Posts; Job Eva	aluate to ensure	that there is		Dec-21	Apr-2
	adequate career pr	ogression w	ithin the team to	o undertake the	increasing large	and complex			
		workload a	ind to retain and	l recruit experie	nced staff				
Potential barriers to achieving object	ive								ļ
Description of barrier							Mitigating Ac	tions	
Staff resistance to change and limited	resources.				E	Explain reason fo	5 5	ork with HR to gain re	sults
Heavy reliance upon agency staff lead	ing to inefficiencies and overs	pend				Recruit perm	anent staff asap v	where budget permits	
Impact on the customer/end user	5 ,,	,							
Improved ability to process application	ns in a timely and manner. W	ill also lead	to increased inco	ome generation	and a quality se	rvice.			
Partners / interdependencies	,			5					
The Development Management Team	has a major impact upon req	eneration a	nd needs to worl	k closely with Fu	itures Merton				
				,					
Service Objective 6				Corporate Am	bition link (selec	t from drop dow	/n) - each objecti	ve should contribute	to at least one of the
				council's corpo	orate ambitions				
Strengthen the Planning Tree and Con	servation service areas as the	se are incre	asingly	Create a great	place to grow up	and live in			
important especially given changes to	the NPPF and climate change			Build resilient of	communities				
				Continuously in	mprove				
Performance Measures									
Indicator	2020 / 21 Actual	RAG	2021/22 Target	2022/23 Target	2023/24 Target	2024/25 Target	2025/26 Target	Frequency	Polarity
Reduction in trees with TPOs felled									
Projects / key activities to support the	e objective (provide a brief de	escription of	any projects / ke	ey pieces of wor	k that will enable	e you to meet the	e objective)		
Project / activity name	Description						Proposed start	date	Proposed end date
Strengthen the Planning Tree and Conservation service areas	An Interim p/t tree offi assist in reducing the b		••		-			Dec-21	Apr-2
	protection they need.								
	,,,								
Potential barriers to achieving object	ive								
Description of barrier							Mitigating Ac	tions	
Lack of resources and funding for Enfo	rcement Team				Need to p	put in place fund	ing for tree office	r and increased conse	ervation post
Impact on the customer/end user									•
		These						1	
Trees play an important role in mitigat	ting against Climate Change.	They also c	ontribute to mak	king places 'beau	utiful' as per the	National Plannin	ig Policy Framew	orĸ	
Trees play an important role in mitigat Partners / interdependencies	ting against Climate Change.	They also c	ontribute to mak	king places 'beau	utiful' as per the	National Plannir	ig Policy Framew	Ork	

People

1) Currently the team has slipped back to nearly 30% temps overall having fought very hard to get it down to 10% in 2019. Permanent recruitment is now once again underway and this will ensure the team is more cost effective. In Development Control, new roles (to replace some of the existing roles) have been created and are currently with job evaluation. This will aid career progression, increase retention of staff and bring Merton in line with other London Boroughs.

2) Succession planning in BC is already recognised as an objective of this plan. There are difficulties in starting apprenticeship as post grad education is not allowed in that scenario, whereas most surveyors are qualified to degree level already. The Hackett report and legislation will effectively dictate improvement required as will the LABC report.

3) Training in both BC and DC is required for professional reasons. The new BC legislation is almost certainly going to require improved accredited standards. This is already underway but level 6 attainment to deal with high buildings has not yet been achieved.

4) Smarter working: mobile working and devices for Enforcement and BC as required. Remote working for all staff with reduced office space requirements even after Covid-19. Appropriate home working facilities to be better established.

5) Staff will predominantly work at home and only come into the office if required for collaborative days when required. It is anticipated that this will be for 1 or 2 days per week in any event once Covid is eradicated. Officers will travel from home to site visits and directly back to home without the need to visit the offices. This has been successfully implemented so far.

6) The admin team are still having to visits the office to continue paper printing and the letter printing project will continue to try to make all correspondence electronic with all letters going direct to the post room. Significant improvements to IT systems are required.

Technology

1) Upgrade of M3 to 'assure' imminent in any event. Mobile devices will be required for required for BC and Enforcement . It is anticipated that this will be in the form of a tablet, however, a tablet for site and laptop for home may be required as a combined unit may be prohibitively expensive (will seek advice from Northgate and IT about what equipment suits the system).

2) All team members will require an up to date laptop and either one or 2 large screens at home.

3) Upgrade of all M3 templates currently being undertaken.

Full home working environment to be assessed.

5) GIS system to be utilised to provide all information to the public to ensure avoidable contact is reduced.

Service improvement

Various aspect of the administration and registration process undertaken by the admin team and planners: Uploading docs to M3. pre-app storage , document naming.
 Restructuring of a number of the teams is taking place to ensure that we are fully staffed up to cope with the increasing demands within this busy area.

								Fin	nancial Summary - Development & Building Control
Inspite of the pandemic, the	department h	as seen a gro	wth in planni	ing application	is and is curre	enty forecastin	g an overreco	overy in incor	me.
		DEPART	MENTAL BUD	GET AND RESO	URCES		-	-	2022/23 Expenditure 2022/23 Income
Revenue £'000s	Final Budget 2020/21	Actual 2020/21	Budget 2021/22	Forecast Variance 2021/22 P8	Budget 2022/23	Budget 2023/24	Budget 2024/25	Budget 2025/26	
Expenditure	2,732	2,675	2,732		2,926		2,935	2,940	
Employees Premises	1811	1647	1811	1 39			1904	1905	■Employees
Transport	27	12	27	7 (8)	22		- 23	- 23	
Supplies & Services	248	330	248		254				
3rd party payments	0		()	0	-	-	-	
Transfer payments	0	1	()	122				
Support services Depreciation	644	682	644	1 C	626	626	626	626	
Revenue £'000s	Final Budget 2020/21	Actual 2020/21	Budget 2021/22	Forecast Variance	Budget 2022/23	Budget 2023/24	Budget 2024/25	Budget 2025/26	Supplies & Services Customer & client receipts
Income	2,046	1,625	1,992	2021/22 P8 2 133					Support services
Government grants	0	1,020	(0	2,130	0	2,100	
Reimbursements	134		()	198		198	198	
Customer inglient receipts Recharges	1912	1,625	1992	2 133	1992	1992	1992	1992	
Reserve	-								
Capital Funded									
Capital for ded Council cunded Net Budget	686	1,050	740	0 137	735	740	745	749	
				Forecast					
Capital Budget £'000s	Final Budget 2020/21	Actual 2020/21	Budget 2021/22	Variance 2021/22 P8	Budget 2022/23	Budget 2023/24	Budget 2024/25	Budget 2025/26	Summary of major budget etc. changes
		0	(0 0	0 0	0	0	(0 2022/23
4				-					ENV2021-10 = (£15k) - Reduce BC/DC admin by 1 FTE.
				-		-			4
									-
									-
				-					-
	0	0	() 0	0	0	0		0 2023/24
	-	-		-	-		-		No significant changes.
									2024/25
									No significant changes.
									no significant changes.
									2025/26

		Service Plan for	<u>: Future IV</u>		
Service Manager:	Paul McGarry		Cabinet Member:	Cllr Whelton, Cllr Lan	ning, Cllr Pritchard, Cllr Cooper-Marbiah
			f the service		
		our service and the outcomes it seeks to provide ;			
YourMerton. Our prin housing in Merton an footways, cycle lanes and high streets recov Partnership via the ac Steering Group. The t boards. Key service a	nary objective is to contribu d supports the creation of and street lighting are well very. We are also responsib ctivities of the Sustainable C eam also services the Boro reas include; Regeneration	nd strategic development. Not only for the long- ute to Merton the place and enhance the quality new businesses and jobs. We manage the Counc maintained and safe. Future Merton also lead co ble for delivering locally, the objectives of the Ma Communities Transport Partnership (SCTP) Econo ugh Plan Advisory Committee (BPAC), the Design , Place making, Strategic Planning, Housing Deliv inagement of the Community Infrastructure Levy	y of life for our resident cil's highways and stree on town centre and est ayor of London's Transp omic Wellbeing Group, n Review Panel (DRP) a very Strategy, Economic	ts. The service leads on the et lighting contracts to ens ate regeneration projects port Strategy and London Employment & Skills sub- nd leads on South London c Development, Climate Er	e Local Plan and monitors the delivery of new ure that the borough's network of roads, as well as leading on the Climate Emergency Plan. Future Merton contributes to the Merto group, Housing Group and Climate Emergency Partnership's Transport, Growth and Skills mergency + Action Plan, Traffic & Highways,
		Merton's	ambitions		
It is important that th	e activity in your service pl	an has a clear link to helping achieve the council activity and projects are			ons when developing your plan and ensure th
		Support our most vulner	able residents of a	all ages	
		Maintain a clean an	nd safe environme	nt	
		Create a great place t	to grow up and live	e in	
		Build resilient	t communities		
		Bridge the gap and	reduce inequalitie	es	
		YourMerton: High Streets, Public Real	•		
		<u> </u>	need to do?		
In developing your p		rstand the wider context in which the service and our service and the views and needs of its custon <u>n Data</u>		mbine d with local intellige	
Custo	mer Insight	Data and intelligence	National / Region	nal policy implications	Working to be London's Best Council
Our customer base is	wide ranging, from	Demand for our service will increase in a	Significant national ch	nanges to planning	The Future Merton team will continue to
			-		
	lors to external customers	number of areas as part of YourMerton and in	legislation place great	ter emphasis on nousing	provide a quality, wide ranging service with
		number of areas as part of YourMerton and in response to reshaping the borough post-		ter emphasis on housing essure on 'up-front' plan	provide a quality, wide ranging service with focus on place making to drive forward the

residents through the creation of the Local Plan (surveys and face-to-face engagement) as well as day-to day consultations on Traffic, Road Safety and Highway projects. The team also inputs heavily to the Planning Applications process providing specialist policy input to Development Control in areas such as design, flooding, transport, housing, climate change, highways, ecology and economy. The service area attracts a high volume (and increasing number) of Member Enquiries and direct enquiries from residents and local groups. Future Merton responds to 900+ Member Enquiries and FOIs and this has been steadily	double its housing delivery output which will require more input to the Planning Service and greater impacts on Design, Traffic, Sustainable Travel and developer engagement. There will also be a resulting increase in enquiries and complaints around Planning proposals. Merton Also declared a climate emergency that will place additional pressure on the service to deliver cross-departmental actions. The increase in development and population will lead to an increase in CIL and the number of CIL	will place greater pressure and scrutiny on specialised skills that will still input to the process such as design, sustainability and transport. Economic recovery from Covid-19 will be at the forefront of the Council's agenda and will require increased resources for the economic development service and greater partnership working. Challenges with the relationship between Government and GLA, in particular TFL are placing unprecidendted pressure and fincnacial constraints on the service and our ability to deliver on resident's	Mayrise system, enabling Highway inspection and permitting to be conducted on-site / mobile working. The team has also digitised how it engages residents on the Local Plan with greater use of online tools which attract greater levels of feedback from a more representative demographic spread. Increased digitisation of the Planning System will continue and new systems such as Merton's GIS as well as online tools like Commonplace and VuCity will enable Merton produce better outcomes for customers. Highways will soon launch the FixMyStreet platform to enable residents to report road
increasing over +100% in the past 3 years; correlating to the increase in residents and councillors engaging with and reacting to issues on social media (Twitter/Next-door) The increase in enquiries and other customer contact relates heavily to perceptions of development and resistance to change (for planning and changes to the road network such as LTNs/Cycling/School Streets).			faults more easily and to help the service minimise multiple reports for the same issues. The Key measure of sucess is what residents see on the ground, from new housing development, public realm improvements, continued roll out of cycle infrastructure and CIL funded project delivery such as shopfront improvements and investment in our high streets. The service also leads on Housing Delivery and works between Planning and Property to maximise housing outputs for the borough.

Where are we now?								
Objectives from the last service plan refresh:	Progress made against objectives:	Close / carry forward?						
GIS system - To be customer facing as well as internal. Build in use of GIS for web-based consultation and 3D capability to support the GLA digitising planning agenda [®]	New Merton Maps GIS system is active but not yet public facing and 3D functions to be developed and launched.	Carry forward						
Office Environment - layout of 9th Floor is not conducive to collaborative working with design teams. More breakout and flexible space needed. ²	Somewhat taken over by events in home / flexible working. This project is largely out of scope, but FutureMerton will feed into any new plans for Civic Centre reorganisation.	Carry forward						
Roll out of Mobile Working for Streetworks and Highway Inspections.	Complete.	Close						
Reorganisation of Streetworks Permitting team to merge permitting/inspection roles and revise work/inspection area patches from 3-4.	Complete.	Close						
Review of organisation and ToR of Design Review Panel.	Scoped out but delayed due to Covid. Digitisation of DRP complete thanks to Zoom. Review underway to conclude March 2022.	Carry forward						
Review of Project Programming processes for Traffic and Highways teams and integration with FMC contract. Review also includes public engagement process on Traffic Schemes.	Review concluded but largely taken over by events relateing to TFL funding pressures and other team priorities	Close						

,								-	ng with the reasons j
Comico Obiostivo 1	and implications of	the change. v	vnen you review						
Service Objective 1				-			vn) - each objec	tive should contribute	to at least one of th
				council's corpo					
Climate Emergency and Climate A	ction Plan			Create a great		p and live in			
				Build resilient of					
				Maintain a clea	in and safe env	ironment			
Performance Measures									
Indicator	2020 / 21 Actual	RAG	2021/22 Target	2022/23 Target	2023/24 Target	2024/25 Target	2025/26 Target	Frequency	Polarity
Adopt Climate Change Action Plan	Adopted	Green	-	-	-	-		Annually	High
Number of publicly available Electric Vehicles Charging Points (cumulative)	140	Green	200	250	300	350		Annually	High
Increase Active Travel (TFL LIP)	-	Not Yet Known	-	-	-	-		Annually	Low
Reduce LBM Operational emissions to Zero by 2030	-	Not Yet Known	-	-	-	-		Annually	High
Reduce Borough emissions to zero by 2050	-	Not Yet Known	-	-	-	-		Annually	High
Projects / key activities to support the obje	ctive (provide a brief	description of	^r any projects / k	ey pieces of wor	k that will enab	le you to meet th	e objective)		
Project / activity name	Description						Proposed star		Proposed end date
Climate Action Plan	https://www.mertor 20Plan%20-%20Cour			eraft%20Climates	%20Strategy%2	0and%20Action%	2	Apr-21	Ap
Air Quality Action Plan	https://www.mertor pollution/local-air-qu	-		eighbourhoods/pollution/air-quality-and-air-				Apr-20	Арі
Potential barriers to achieving objective									
Description of barrier							Mitigating /	Actions	
Resources and macro-economic issues to ach	nieving carbon neutra	lity		See	climate Change	e Action Plan			
Impact on the customer/end user	<u> </u>	,							
Greener more sustainable environment and	economy for Merton	residents							
Resident involvement in shaping / delivering	, ,								
Partners / interdependencies	-								
	ndon, TFL and Govern	ment							
Cross Council and working with Mayor of Lor									
Cross Council and working with Mayor of Loi								tive should contribute	

Estate Regeneration programme (nousing,	Bridge the gap and reduce inequalities							
				Create a great place to grow up and live in						
				Build resilient communities						
Performance Measures										
Indicator	2020 / 21 Actual	RAG	2021/22 Target	2022/23 Target	2023/24 Target	2024/25 Target	2025/26 Target	Frequency	Polarity	
No LBM indicators - Clarion Housing Group		C						Annually	High	
(CHG) responsibility		Green								
Projects / key activities to support the obje	ctive (provide a brief de	escription of	f any projects / k	ey pieces of wor	k that will enab	le you to meet tl	ne objective)		•	
Project / activity name	Description						Proposed star	t date	Proposed	l end date
Reserved Matters Planning Apps	Progress phased plann	ning applicat	tions as per plan	ning performand	ce agreements			01-Apr-18		01-Apr
CPO authority	Progress reports seeki	ng use of CF	PO powers as pe	r CHG project pr	ogrammes			01-Apr-21		01-Apr
Potential barriers to achieving objective										
Description of barrier							Mitigating A	Actions		
CHG business plan				is pl	an, financial sto	itus and progran	nme concluded a	nd reported to Cabinet	Nov 2021	setting out
Impact on the customer/end user										
Working with CHG to improve housing condi	itions for existing reside	ents and incr	rease the supply	of new housing	in Merton.					
Partners / interdependencies										
Clarion Housing Group, LBM Housing Needs,	, Development Control ('Plannina.								
	, , ,				bition link (sele prate ambitions	•	wn) - each objec	tive should contribute	to at least	one of th
Service Objective 3 Merton's New Local Plan 2021/22				council's corpo	orate ambitions		wn) - each objec	tive should contribute	to at least	: one of th
Service Objective 3				council's corpo Statutory requ Create a great	prate ambitions irement place to grow u	p and live in	wn) - each objec	tive should contribute	to at least	one of the
Service Objective 3 Merton's New Local Plan 2021/22				council's corpo Statutory requ Create a great	orate ambitions	p and live in	wn) - each objec	tive should contribute	to at least	one of the
Service Objective 3 Merton's New Local Plan 2021/22 Performance Measures				council's corpo Statutory requ Create a great Bridge the gap	prate ambitions irement place to grow u and reduce ine	p and live in qualities				one of the
Service Objective 3 Merton's New Local Plan 2021/22 Performance Measures		RAG	2021/22 Target	council's corpo Statutory requ Create a great	prate ambitions irement place to grow u	p and live in	wn) - each objec	tive should contribute	to at least	one of the
Service Objective 3 Merton's New Local Plan 2021/22 Performance Measures				council's corpo Statutory requ Create a great Bridge the gap	prate ambitions irement place to grow u and reduce ine	p and live in qualities				one of the
Service Objective 3 Merton's New Local Plan 2021/22 Performance Measures Indicator		RAG	Adopt Local	council's corpo Statutory requ Create a great Bridge the gap	prate ambitions irement place to grow u and reduce ine 2023/24 Target	p and live in qualities 2024/25 Target	2025/26 Target	Frequency	Polarity	one of the
Service Objective 3 Merton's New Local Plan 2021/22 Performance Measures Indicator	2020 / 21 Actual	RAG		council's corpo Statutory requ Create a great Bridge the gap 2022/23 Target Annual	prate ambitions irement place to grow u and reduce ine 2023/24 Target Annual	p and live in qualities 2024/25 Target Annual	2025/26 Target Annual	Frequency	Polarity Low	one of the
Service Objective 3 Merton's New Local Plan 2021/22 Performance Measures Indicator	2020 / 21 Actual	RAG	Adopt Local	council's corpo Statutory requ Create a great Bridge the gap 2022/23 Target Annual Monitoring	prate ambitions irement place to grow u and reduce ine 2023/24 Target Annual Monitoring	p and live in qualities 2024/25 Target Annual Monitoring	2025/26 Target Annual Monitoring	Frequency	Polarity	one of the
Service Objective 3 Merton's New Local Plan 2021/22 Performance Measures Indicator Adopt Local Plan 2021	2020 / 21 Actual Consultation launched 375	RAG Green Red	Adopt Local Plan 918	council's corpo Statutory requ Create a great Bridge the gap 2022/23 Target Annual Monitoring Report 918	and reduce ine 2023/24 Target Annual Monitoring Report 918	p and live in qualities 2024/25 Target Annual Monitoring Report 918	2025/26 Target Annual Monitoring Report 918	Frequency Annually	Polarity Low	one of th
Service Objective 3 Merton's New Local Plan 2021/22 Performance Measures Indicator Adopt Local Plan 2021 New homes built annually Projects / key activities to support the obje Project / activity name	2020 / 21 Actual Consultation launched 375 ctive (provide a brief de Description	RAG Green Red escription of	Adopt Local Plan 918 f any projects / k	council's corpo Statutory requ Create a great Bridge the gap 2022/23 Target Annual Monitoring Report 918	and reduce ine 2023/24 Target Annual Monitoring Report 918	p and live in qualities 2024/25 Target Annual Monitoring Report 918	2025/26 Target Annual Monitoring Report 918	Frequency Annually Annually	Polarity Low High	
Service Objective 3 Merton's New Local Plan 2021/22 Performance Measures Indicator Adopt Local Plan 2021 New homes built annually Projects / key activities to support the obje Project / activity name Consultation on Stage 3	2020 / 21 Actual Consultation launched 375 ctive (provide a brief de Description Public consultation on	RAG Green Red escription of draft Local	Adopt Local Plan 918 f any projects / k	council's corpo Statutory requ Create a great Bridge the gap 2022/23 Target Annual Monitoring Report 918 ey pieces of wor	and reduce ine 2023/24 Target Annual Monitoring Report 918	p and live in qualities 2024/25 Target Annual Monitoring Report 918	2025/26 Target Annual Monitoring Report 918 he objective)	Frequency Annually Annually	Polarity Low High	e one of the
Service Objective 3 Merton's New Local Plan 2021/22 Performance Measures Indicator Adopt Local Plan 2021 New homes built annually Projects / key activities to support the obje Project / activity name Consultation on Stage 3	2020 / 21 Actual Consultation launched 375 ctive (provide a brief de Description	RAG Green Red escription of draft Local	Adopt Local Plan 918 f any projects / k	council's corpo Statutory requ Create a great Bridge the gap 2022/23 Target Annual Monitoring Report 918 ey pieces of wor	and reduce ine 2023/24 Target Annual Monitoring Report 918	p and live in qualities 2024/25 Target Annual Monitoring Report 918	2025/26 Target Annual Monitoring Report 918 he objective)	Frequency Annually Annually t date	Polarity Low High Proposed	l end date 01-Feb
Service Objective 3 Merton's New Local Plan 2021/22 Performance Measures Indicator Adopt Local Plan 2021 New homes built annually Projects / key activities to support the obje Project / activity name Consultation on Stage 3 Submission of Plan to Inspector Public Enquiry	2020 / 21 Actual Consultation launched 375 ctive (provide a brief de Description Public consultation on	RAG Green Red draft Local cretary of St	Adopt Local Plan 918 f any projects / k Plan rate / Planning Ir	council's corport Statutory requinants Create a great Bridge the gap 2022/23 Target Annual Monitoring Report 918 ey pieces of work spector.	and reduce ine 2023/24 Target Annual Monitoring Report 918	p and live in qualities 2024/25 Target Annual Monitoring Report 918	2025/26 Target Annual Monitoring Report 918 he objective)	Frequency Annually Annually t date 13-Nov-20	Polarity Low High Proposed	l end date 01-Feb Dec
Service Objective 3 Merton's New Local Plan 2021/22 Performance Measures Indicator Adopt Local Plan 2021 New homes built annually Projects / key activities to support the obje Project / activity name Consultation on Stage 3 Submission of Plan to Inspector Public Enquiry Potential barriers to achieving objective	2020 / 21 Actual Consultation launched 375 ctive (provide a brief de Public consultation on Plan submission to Sec	RAG Green Red draft Local cretary of St	Adopt Local Plan 918 f any projects / k Plan rate / Planning Ir	council's corport Statutory requinants Create a great Bridge the gap 2022/23 Target Annual Monitoring Report 918 ey pieces of work spector.	and reduce ine 2023/24 Target Annual Monitoring Report 918	p and live in qualities 2024/25 Target Annual Monitoring Report 918	2025/26 Target Annual Monitoring Report 918 he objective)	Frequency Annually Annually t date 13-Nov-20 Jul-21	Polarity Low High Proposed	l end date 01-Feb Dec
Service Objective 3 Merton's New Local Plan 2021/22 Performance Measures Indicator Adopt Local Plan 2021 New homes built annually Projects / key activities to support the obje Project / activity name Consultation on Stage 3 Submission of Plan to Inspector Public Enquiry Potential barriers to achieving objective Description of barrier	2020 / 21 Actual Consultation launched 375 ctive (provide a brief de Description Public consultation on Plan submission to Sec Plan examination in Pu	RAG Green Red escription of draft Local cretary of St ublic (dates	Adopt Local Plan 918 f any projects / k Plan rate / Planning Ir	council's corport Statutory requinants Create a great Bridge the gap 2022/23 Target Annual Monitoring Report 918 ey pieces of work spector.	and reduce ine 2023/24 Target Annual Monitoring Report 918	p and live in qualities 2024/25 Target Annual Monitoring Report 918	2025/26 Target Annual Monitoring Report 918 he objective)	Frequency Annually Annually t date 13-Nov-20 Jul-21 Mar-22	Polarity Low High Proposed	l end date 01-Feb Dec
Service Objective 3 Merton's New Local Plan 2021/22 Performance Measures ndicator Adopt Local Plan 2021 New homes built annually Projects / key activities to support the objective Project / activity name Consultation on Stage 3 Submission of Plan to Inspector Public Enquiry Potential barriers to achieving objective	2020 / 21 Actual Consultation launched 375 ctive (provide a brief de Description Public consultation on Plan submission to Sec Plan examination in Pu	RAG Green Red escription of draft Local cretary of St ublic (dates	Adopt Local Plan 918 f any projects / k Plan rate / Planning Ir	council's corport Statutory requinants Create a great Bridge the gap 2022/23 Target Annual Monitoring Report 918 ey pieces of work spector. TBC)	prate ambitions irement place to grow u and reduce ine 2023/24 Target Annual Monitoring Report 918 k that will enab	p and live in qualities 2024/25 Target Annual Monitoring Report 918	2025/26 Target Annual Monitoring Report 918 he objective) Proposed star	Frequency Annually Annually t date 13-Nov-20 Jul-21 Mar-22	Polarity Low High Proposed	l end date

-											
Fu	Further Changes to National Planning Policy, Permitted Developments										
Но	ousing Target: barrier includes land availa	bility and planning risk	(higher den	sity schemes)	Loc	al Plan policies,	guidance and site	e allocations mit	tigate some risk, ultima	ately PAC dea	cisions.
Im	pact on the customer/end user										
Ne	ew Local Plan provides greater clarity on g	growth objectives, hous	ing delivery o	and decision ma	king on planning	g apps. (custome	er = developers / d	applicants).			
In	creasing housing supply offers more housi	ing choice for residents	. Supporting	businesses throu	ıgh CIL investme	nt benefits the	local environmen	t and amenity fo	or residents.		
Pa	rtners / interdependencies										
De	evelopment Control (Planning) , Planning	Inspectorate, Borough	Plan Advisory	, Committee, De	sign Review Pan	el, Mayor of Loi	ndon.				
Se	rvice Objective 4				Corporate Am	bition link (sele	ct from drop dow	/n) - each objec	tive should contribute	to at least o	ne of the
					council's corpo	orate ambitions					
N	lorden Town Centre Regeneratio	าท			Create a great	place to grow u	p and live in				
1						and reduce ine					
					Build resilient	communities					
Pe	erformance Measures				•						
In	dicator	2020 / 21 Actual	RAG	2021/22 Target	2022/23 Target	2023/24 Target	2024/25 Target	2025/26 Target	Frequency	Polarity	
Se	cure external investment	-		Pending				-	Quarterly	Yes/No	
			Red	Homes	-	-	-		,	, -	
				England bid							
De	elivery of CIL improvement projects	0	Green	150,000	150,000) -	-	-	Annually	Low	
Pr	ojects / key activities to support the obje	ective (provide a brief a	lescription of	f any projects / k	ey pieces of wor	k that will enab	le you to meet th	e objective)			
	oject / activity name	Description						Proposed star	t date	Proposed e	end date
	rategic development framework		Morden ma	sterplan / SDF as	s part of the nev	v Local Plan		Complete		Complete	
Se	cure external investment	Funding	bids to exter	nal agencies to u	underpin the pro	ject delivery (de	e-risk)		Nov-20		Mar-22
Pr	ocure Development Partner	procurement of a de	livery partnei	r with TFL / Defir	ning options for	direct delivery a	and investment by	/	Apr-21		Jul-22
Pc	tential barriers to achieving objective										
De	escription of barrier							Mitigating A	Actions		
Bι	ıy-in to local plan policies and scale of gro	owth			Engagement with residents and cross-party Morden Regen group						
Se	curing external funding to underpin the p	project and launch to m	arket		Joint LBM-TFL bids progressing with MHCLG Homes England						
М	acro-economic factors affective developm	ient industry			Sof	t market engage	ement and compe	titive dialogue	with bidders		
Im	pact on the customer/end user										
Re	generated Morden town centre will add v	vastly to the borough's	housing stoc	k, increase local	tax base and pr	ovide a better to	own centre for res	sidents.			
Pa	rtners / interdependencies										
In	terdependencies: Transport for London, N	layor of London, MHCL	G/Homes Eng	gland. (as well a	s interal review	of business case	for LBM to interv	ene / invest dire	ectly to kickstart regen	eration.	
Se	rvice Objective 5				-	bition link (sele prate ambitions	-	n) - each objec	tive should contribute	to at least o	ne of the
H	ighways maintenance and netw	ork co-ordination			Statutory requ	irement					
ľ"						an and safe envi	ironment				
-	erformance Measures				+						

Indicator	2020 / 21 Actual	RAG	2021/22 Target	2022/23 Target	2023/24 Target	2024/25 Target	2025/26 Target	Frequency	Polarity
Average number of days taken to repair an but of light street light	1.17 days	Green	3 days	3 days	3 days	3 days	3 days	Quarterly	Low
Road emergency call outs (% attended to)	100%	Green	98%	98%	98%	98%	98%	Monthly	High
Carriage way condition - unclassified roads defectiveness condition indicator	83.67%	Green	75%	75%	75%	75%	75%	Annually	High
Footway condition (% not defective, unclassified road)	83.63%	Green	75%	75%	75%	75%	75%	Annually	High
Streetworks permitting determined	100%	Green	98%	98%	98%	98%	98%	Monthly	High
Projects / key activities to support the obje	ctive (provide a brief	description of	any projects / k	ey pieces of wor	k that will enabl	le you to meet tl	ne objective)		
Project / activity name	Description						Proposed star	t date	Proposed end dat
Footway & Carriageway Renewal	Capital Programme o	of planned ma	intenance					01-Apr-22	01-Ap
Reactive Maintenance	Street inspector and	customer fee	dback - reactive	repairs				01-Apr-22	01-Ap
Streetworks Permitting Team restructure	Reorganisation of Pe	rmitting and S	Streetwork Inspe	ectors areas and	duties - increas	ed income	Complete	•	Complete
Potential barriers to achieving objective		Ŭ	·				- · ·		
							Mitigating A	Actions	
Description of barrier		5 5							
Description of barrier Supply chain issues due to Brexit				Mo	nitorina via FM(C monthly contro	ict meetinas		
Supply chain issues due to Brexit					nitoring via FMC iew of permit fe			5	
Supply chain issues due to Brexit Reductions in funding (DFT / TFL / LBM)							ct meetings nstruction works	5	
Supply chain issues due to Brexit Reductions in funding (DFT / TFL / LBM) Impact on the customer/end user	ting and winter maint	enance ensure	es Merton's resid	Rev	iew of permit fe	es for utility / co	nstruction works	5	
Supply chain issues due to Brexit Reductions in funding (DFT / TFL / LBM) Impact on the customer/end user Highway, Footway maintenance, street light	ting and winter maint	enance ensure	es Merton's resid	Rev	iew of permit fe	es for utility / co	nstruction works	5	
Supply chain issues due to Brexit Reductions in funding (DFT / TFL / LBM) Impact on the customer/end user				Rev	iew of permit fe e, well maintain	es for utility / cc	nstruction works		reporting road faul
Supply chain issues due to Brexit Reductions in funding (DFT / TFL / LBM) Impact on the customer/end user Highway, Footway maintenance, street light Partners / interdependencies				Rev	iew of permit fe e, well maintain	es for utility / cc	nstruction works		reporting road faul
Supply chain issues due to Brexit Reductions in funding (DFT / TFL / LBM) Impact on the customer/end user Highway, Footway maintenance, street light Partners / interdependencies				dents have a safe ork on LBM High Corporate Aml	iew of permit fe e, well maintain way. Roll out of	es for utility / cc ed and useable j FixMyStreet in .	nstruction works public highway. 2022 will enhanc		
Supply chain issues due to Brexit Reductions in funding (DFT / TFL / LBM) Impact on the customer/end user Highway, Footway maintenance, street light Partners / interdependencies FM Conway (Highway Services term contract Service Objective 6	t) Utility Companies a	nd developers	permitted to w	Rev dents have a safe ork on LBM High Corporate Aml council's corpo	iew of permit fe e, well maintain way. Roll out of bition link (selec prate ambitions	es for utility / cc ed and useable j FixMyStreet in .	nstruction works public highway. 2022 will enhanc	re customer journey for	
Supply chain issues due to Brexit Reductions in funding (DFT / TFL / LBM) Impact on the customer/end user Highway, Footway maintenance, street light Partners / interdependencies FM Conway (Highway Services term contract	t) Utility Companies a	nd developers	permitted to w	Rev dents have a safe ork on LBM High Corporate Amt council's corpo Statutory requi	iew of permit fe e, well maintain way. Roll out of pition link (select prate ambitions irement	es for utility / co ed and useable FixMyStreet in .	nstruction works public highway. 2022 will enhanc	re customer journey for	
Supply chain issues due to Brexit Reductions in funding (DFT / TFL / LBM) Impact on the customer/end user Highway, Footway maintenance, street light Partners / interdependencies FM Conway (Highway Services term contract Service Objective 6	t) Utility Companies a	nd developers	permitted to w	dents have a safe ork on LBM High Corporate Aml council's corpo Statutory requi Maintain a clea	iew of permit fe e, well maintain way. Roll out of pition link (selec prate ambitions irement an and safe envi	es for utility / cc ed and useable FixMyStreet in . ct from drop do ronment	nstruction works public highway. 2022 will enhanc	re customer journey for	
Supply chain issues due to Brexit Reductions in funding (DFT / TFL / LBM) Impact on the customer/end user Highway, Footway maintenance, street light Partners / interdependencies FM Conway (Highway Services term contract Service Objective 6	t) Utility Companies a	nd developers	permitted to w	dents have a safe ork on LBM High Corporate Aml council's corpo Statutory requi Maintain a clea	iew of permit fe e, well maintain way. Roll out of pition link (select prate ambitions irement	es for utility / cc ed and useable FixMyStreet in . ct from drop do ronment	nstruction works public highway. 2022 will enhanc	re customer journey for	
Supply chain issues due to Brexit Reductions in funding (DFT / TFL / LBM) Impact on the customer/end user Highway, Footway maintenance, street light Partners / interdependencies FM Conway (Highway Services term contract Service Objective 6 TFL Local Implementation Plan, Tr	t) Utility Companies a	nd developers	permitted to w	dents have a safe ork on LBM High Corporate Aml council's corpo Statutory requi Maintain a clea	iew of permit fe e, well maintain way. Roll out of pition link (selec prate ambitions irement an and safe envi	es for utility / cc ed and useable FixMyStreet in . ct from drop do ronment	nstruction works public highway. 2022 will enhanc	re customer journey for	
Supply chain issues due to Brexit Reductions in funding (DFT / TFL / LBM) Impact on the customer/end user Highway, Footway maintenance, street light Partners / interdependencies FM Conway (Highway Services term contract Service Objective 6 TFL Local Implementation Plan, Tr Performance Measures	t) Utility Companies a affic, Road Safet	nd developers	e permitted to w	Rev dents have a safe ork on LBM High Corporate Aml council's corpo Statutory requi Maintain a clea Create a great	iew of permit fe e, well maintain way. Roll out of pition link (selec prate ambitions irement an and safe envi place to grow u	es for utility / co ed and useable f FixMyStreet in . ct from drop do ronment o and live in	nstruction works public highway. 2022 will enhanc wn) - each objec	e customer journey for tive should contribute	to at least one of t
Supply chain issues due to Brexit Reductions in funding (DFT / TFL / LBM) Impact on the customer/end user Highway, Footway maintenance, street light Partners / interdependencies FM Conway (Highway Services term contract Service Objective 6 TFL Local Implementation Plan, Tr Performance Measures Indicator	t) Utility Companies a raffic, Road Safet	nd developers y and Activ RAG Not Yet	permitted to w ve Travel	Rev dents have a safe ork on LBM High Corporate Aml council's corpo Statutory requi Maintain a clea Create a great	iew of permit fe e, well maintain way. Roll out of pition link (selec prate ambitions irement an and safe envi place to grow u	es for utility / co ed and useable f FixMyStreet in . ct from drop do ronment o and live in	nstruction works public highway. 2022 will enhanc wn) - each objec	e customer journey for tive should contribute Frequency	to at least one of the second se

Project / activity name	Description						Proposed star	t date	Proposed end date
TFL Local Implementation Plan	<u>ht</u>	tps://www.i	merton.gov.uk/s	treets-parking	<u>g-transport/lip3</u>			01-Dec-21	01-Mar-2.
Targets all TBC pending TFL funding									
settlement									
Potential barriers to achieving objective									
Description of barrier							Mitigating A	Actions	
TFL suspension and reinstatement of LIP due	to Covid places greate	r pressure oi	n delivery (Dec-A	April) id	l priorities delivere	ed. New LIP pend	ing. CIL and AN	IPR income as potentia	l supplement to TFL fu
Impact on the customer/end user									
Road safety improvements, particularly in th	e vicinity of schools cre	ates a safer	healthier enviro	nment for all.					
Partners / interdependencies									
TFL, FM Conway.									
Service Objective 7				Corporate A	mbition link (sele	ct from drop dov	wn) - each obiec	tive should contribute	to at least one of the
Economic Recovery and Business S	Sunnort				most vulnerable r				
Leononne Necovery and Dusiness S	μρροιι				ap and reduce ine	U U			
					nt communities	4			
Performance Measures									
	2020 / 21 Actual	RAG	2021/22 Target	2022/23 Target	2023/24 Target	2024/25 Target	2025/26 Target	Frequency	Polarity
Number of business premises improved	3	Green	10	10	10	0		Annually	High
High Streets Task Group and Recovery		Not Yet						Quarterly	Select
Plan	-	Known			-	-			
		Not Yet						Quarterly	High
Employment and Skills Partnership Activity	-	Known		-	-	-		Quarterry	ingi
Kanada dan Estabat an Ukuka								Annually	Low
Knowledge Exchange Hubs	-	Amber	1	1	0	0		Annually	LOW
Projects / key activities to support the object	ctive (provide a brief d	escription of	any projects / k	ey pieces of w	ork that will enab	ole you to meet th	ne objective)		
Project / activity name	Description						Proposed star	t date	Proposed end date
Authority Monitoring Report	Annual report on Plan	ning Policy, I	Housing and Ecc	nomy				Nov-21	Nov-2
Business Premises Improved	CIL funded programm	e of parade i	mprovements (CIL allocated t	o 2023)			Apr-20	Apr-2
Potential barriers to achieving objective									
Description of barrier							Mitigating A	Actions	
Housing Target: barrier includes land availab	bility and planning risk	(higher dens	sity schemes)	L	ocal Plan policies	and site allocatio	ons mitigate som	e risk, ultimately PAC a	lecisions.
Employment and High Streets Recovery - too	early to predict due to	Covid		V	Vatching Brief and	d liaison with par	tners		
Impact on the customer/end user									
Supporting jobs and economic recovery									
	uncile								
Securing LEAP investment via SLP London Co	unclis								

People

The team's staffing compliment is relatively stable reflecting the long-term nature of some of the team's projects. The team have adopted flexible working for both field workers (Highways) and office workers (now working at home). A phased return to the office in some format will need to be planned as some aspects of project collaboration, design functions and inter-team support with Development Control is better conducted in a face-to-face environment rather than 100% digital/remote. The team is likely to be under greater pressure to deliver homes and focus on greater design quality in planning applications. This requires more skills in Traffic Engineering, Transport Planning, Plan Making, Policy Development and Architecture and Urban Design that could be sourced in partnership with GLA Public Practice and funded through enhancements in the PreApp and PPA fee structures with Development Control. Major projects such as Morden Regeneration have been supported with existing staff respaces in the Local Plan team. As Morden Regeneration goes live, it will need a dedicated team and resource (business case to be developed).

Technology

Future Merton is a tech-savvy team with Mobile Working (Mayrise) embedded in Highways and recent improvements to software such as AutoCAD upgrades and Adobe Creative Cloud supporting greater design output for the team. There is a need for some laptop spec's to be improved to account for the increasing demand of these systems. The team regularly engages residents through consultations on Local Plan, Highways and Traffic schemes. Particularly in Traffic, the process is laborious, too email/letter based and we wish to explore systems that can fully digitise this element of our work. Systems exist such as Commonplace / SurveyMonkey/YourShout/Iceni type interfaces that are more engaging and provide stronger data analytics in the Т background. The Local Plan team also process a large number of data sets are port into the GLA on housing delivery. As 'Big-Data' across Planning in London grows, we may need support to allow/embed new web-based systems such as ViCity. With more people working at home, emails and attachments are increasing and fills up laptop memory quicker. Increase in OneDrive storage capacity has been welcomed. 383

age

Service improvement

For continuous improvement, the service would like to move forward in digitising how we engage/consult our residents on projects. Local Plan / Traffic / Regeneration schemes will require higher profile and more engaging web-presence. We'd also like to set up fully digitised online consultation process and portals for Traffic Schemes to minimise the amount of phone/letter/email/Member Enquiry/Complaints we receive. Member Enquiries are increasing as a result of residents and members engaging more digitally and via social media. Customer expectation on speed of response is misaligned with service standards and capacity to handle enquiries. Looking to 2022-3 it is anticipated that the outcome of YourMerton and post-pandemic recovery will centre on FutureMerton for delivery against Housing, Economy, High Streets, Public Realm, Climate Change and Traffic issues. Exact deliverables and projects remain TBC following the YourMerton engagement work.

	Financial Summary - FutureMerton									
£70k saving relating to high	ways advertisin	g income com	es into effect ii	n 2021/22, wł	nilst some work	c funded from	earmarked res	serves is du	e to complete over the next year or two. The section will continue to incur unbudgeted costs until at least 2021/22 in relation to the redevelopment of Bishopsford Bridge.	
In addition, the 2019/20 rep	rocurement of t	he highways n	naintenance co	ontract has le	d to a general i	increase in un	it costs agains	t an historic	ally insufficient budget, which will continue to cause a budget pressure in future years despite management efforts to keep costs to a statutory minimum.	
Covid-19 has severely impa	cted on the sec		<u> </u>			treet furniture	advertising or	rental & letti	ings income. However, no long term issues are expected. The team is also experiencing uncontrollable budget pressures such as increases in Electricity bills for Street Lighting and	
		DEPART	IENTAL BUDGE		RCES	1			2022/23 Expenditure 2022/23 Income	
Revenue £'000s	Final Budget 2020/21	Actual 2020/21	Budget 2021/22	Forecast Variance 2021/22 P8	Budget 2022/23	Budget 2023/24	Budget 2024/25	Budget 2025/26		
Expenditure	14,589	16,283	15,126	143		15,166	15,222	15,284		
Employees	2,858	3,363	3,298	(119)	3,092	3,099	3,106	3,113		
Premises	896	1,046	903	128	931	944 52	956 53	970		
Transport Supplies & Services	61 2,588	36 3,021	51 2,405	(4)	51 2,361	2,318	2,349	54 2,384		
3rd party payments	2,588	3,021	2,405	162	2,361	2,318	2,349	2,384	#Employees #Government grants	
Transfer payments	0	230	337	(24)	496	496	496	496	Premises	
Support services	1,092	1,646	1,231	(24)	1,004	1,004	1,004	1,004	■Transport	
Depreciation	6,742	6.881	6,881		6,881	6,881	6,881	6,881	Supplies & Services	
Revenue £'000s	Final Budget 2020/21	Actual 2020/21	Budget 2021/22	Forecast Variance 2021/22 P8	Budget 2022/23	Budget 2023/24	Budget 2024/25	Budget 2025/26	■3rd party payments ■Transfer payments	
Income	2,778	4,112	3,198	(38)	3,373	3,373	3,373	3,372	W Support services	
Government grants	1	138	1	1	1	1	1		WDepreciation WCustomer & client receipts	
Reimbursements	813	1,719	1,140	156		1,275	1,275	1,275		
Customer & client receipts	1,964	1,933	2,057	(195)	2,097	2,097	2,097	2,097		
	0	322	0		0	0	0			
Council Council	11,811	12,171	11,928	105	11,809	11,793	11,848	11,911		
Capital Budget £'000s	Final Budget 2020/21	Actual 2020/21	Budget 2021/22	Forecast Variance 2021/22 P8	Budget 2022/23	Budget 2023/24	Budget 2024/25	Budget 2025/26	Summary of major budget etc changes	
Highway Manytanance		5,662	7,691	0	6,452	4,460	4,420	4,380	2022/23	
Transport Improvement		2,632	2,961	(300)	5,200	2,200	2,000	0	Reserve = (£50k) - One Public Estate ENV2022-23 07	
									(£50k) = Additional income from planning performance agreements (PPA) for the comtribution of specialist input in to major planning applications	
									ENV2022-23 05 (£40k) = Increased income from street permiting through enforcement of utility works. ENV2022-23 02 (£35) = Raynes Park Sports Ground - new lease arrangement	
	-									
	0	8,294	10,525	(300)	11,652	6,660	6,420	4,380	2023/24	
									2024/25	
									2025/26	
									2023/20	

	Service Plan for : Le	isure & Culture De	velopment Team
Service Manager:	Francis McParland	Cabinet Member:	Councillor Brenda Fraser: Cabinet Member for Culture, Leisure and Skills.
Peer review date:		Name of peer:	
Date created:	24-Nov-21	Date of next review:	
		Overview of the service	
P Main Activities:	Provide a brief overview of your service and the outcomes it	seeks to provide for residents/service use	ers, including any statutory duties that impacts on this
events on offer. Main Objectives: - To develop long term - To manage the Leisuu - To deliver core service - To deliver core service - To implement actions - To oversee events an Outcomes for resident - Opportunities for imp Contributing to creatin	n action plans for the delivery of the Wimbledon Park Mast re Centres Contract; Wimbledon Theatre Lease; Strategic A ce functionalities including operation of Watersports Centro e functionalities including the operation of Morden Assem s arising from the Your Merton engagement exercise and ensure they are both safe and successful. To Manage M	er Plan Arts Grants including Polka Theatre e with its Statutory Duty under the Outdo bly Hall	
۹	5		
		Merton's ambitions	
It is important that t	the activity in your service plan has a clear link to helping a		ase consider these ambitions when developing your plan and ensure that :
It is important that t	the activity in your service plan has a clear link to helping ac activity	chieve the council's overall ambitions. Ple	:
It is important that t	the activity in your service plan has a clear link to helping ac activity Support ou	chieve the council's overall ambitions. Ple y and projects are matched against them	: Ill ages
It is important that t	the activity in your service plan has a clear link to helping ac activity Support ou Supp	chieve the council's overall ambitions. Ple y and projects are matched against them Ir most vulnerable residents of a	: III ages /
It is important that t	the activity in your service plan has a clear link to helping ad activity Support ou Supp Create	chieve the council's overall ambitions. Ple y and projects are matched against them ir most vulnerable residents of a port the Climate Change Strategy a great place to grow up and live	: Ill ages / e in
It is important that t	the activity in your service plan has a clear link to helping ac activity Support ou Supp Create Support the Your Me	chieve the council's overall ambitions. Ple y and projects are matched against them or most vulnerable residents of a port the Climate Change Strategy a great place to grow up and live erton ambition of Maximising Gr	: III ages / e in eenspace Assets
It is important that t	the activity in your service plan has a clear link to helping ac activity Support ou Supp Create Support the Your Me	chieve the council's overall ambitions. Ple y and projects are matched against them ir most vulnerable residents of a port the Climate Change Strategy a great place to grow up and live	: III ages / e in eenspace Assets

In developing your plan it is important to understand the wider context in which the service and the council operates. Please refer to Merton Data as a tool to help you understand the present and future demands on your service and the views and needs of its customers. This should be combine d with local intelligence held by your service.

Merto	n Data	The Me	erton Story
Customer Insight	Data and intelligence	National / Regional policy implications	Working to be London's Best Council
Your Merton We have learnt that the	Merton Statistics (The Borough Preferred	The only current statutory obligation is to run	We constantly review our services to ensure we
Environment and green spaces are more valued	Option (BPO) population projections are	the Watersports centre under the Outdoor	are improving and meeting the council's strategic
than ever. a Plavce based vision must have	calculated using the Merton housing	Activity and Licencing Act.	targets.
people and communites at heart. We also	trajectory):		
learned that a healthy place can provide the	Merton has a current population of with a	Our services have been greatly affected by the	The core staff team are responsible for strategic
physical and social conditions for all people to	current population in 2021 of 204,676,	Covid-19 pandemic and the varying	planning; major leisure projects; client-side
thrive. Participation in Sport	projected to increase to 210,416 in 2026 and	Government Guidelines published at different	management, performance monitoring;
The Sport England Active Survey 2017/8 shows	221,303 in 2036 (BPO projections	stages of the pandemic. Our services and	understanding public needs; contracting;
that in Merton 40.3% of people 16+ participate	dated March 2021)Over the next 15 years it is	Leisure Service Providers have responded well	commissioning; service agreements; compliance
in sport at least once a day, this compares	projected that the number of residents aged	to the imposed changes to ways of operating.	with public duties; generating income and
favourably with London at 37.8% and England	over 65 across Merton is projected to increase	This has been reflected in the customer	reducing expenditure.
at 36.1%. The gender split in Merton is 42.6%	by a minimum of 43%. The population aged 85	confidence in using our facilities with	
	and over is projected to increase by an even greater proportion, 52%.	attendance increasing wwek on week.	Covid-19 had a huge impact on the services we provide. All services had to close during lockdown
	In 2020 the proportion of the Merton	Our Leisure Service Providers, GLL, are now	and this has had a significant impact on income.
	population from a Black, Asian & Minority	recovering well and we will hopefully move to a	All with the exception of Morden Assembly Hall
to London average: 57.8% and England average:	Ethnic (BAME) background 36.9% compared to	pre-covid position contractually.	(MAH) are now operating and recovering the
	a London Average of 43.5%.		business position. MAH is being used as a Covid-
compared to London average: 28.1% and	Ū.		19 Vaccination Centre at least until the end of this
	The employment rate for Merton residents		Financial year. Theatres are now open and
	aged 16-64 is 81% compared to a London		business is good. Business Continuity and
	Average of 75.5% and an England average of		Business Recovery plans are updated regularly
84% of sports facilities in Merton are publicly	76.5%.	Theatres were also heavily affected by the	and we and our contractors (GLL) are able to react
accessible compared with London average:		pandemic, we supported them throughout and	to changing scenarios very quickly, including close-
57.6% and England average: 62.1%. Of this in	The proportion of the Merton population with a	supported them with Grants and joint	down if required.
Merton, 38% of sports facilities are owned by	registered disability is 11.7% (source Merton	Communications.	
the authority.	Hub) compared to a London Average of 17.2%		We will continue to work flexibly, including
	and an England average of 21%.	Our Leisure and Culture provision has a vital	working from home, using technology wherever
The Annual Residents Survey shows that:		role to play in tackling rising levels of obesity,	possible. We focus on resident and customer
70.2% of Merton residents are very / fairly	Self-reported health: The proportion of people	inactivity and mental health issues.	needs, whilst driving down costs at the same time
satisfied with the local sports provision	in Merton who say their health is fair to very		as generating as much income as possible.
66.1% of adults want to do more sport	good is 96.1% compared to a London Average		
41.8% of active adults want to do more sport.	of 95% and an England average of 94.5%.		We will be increasing our partnership working
27.8% of inactive adults want to do more sport.			with Service Providers and other stakeholders,

Customer Insight	Data and intelligence	National / Regional policy implications	Working to be London's Best Council
Provision of a Universal Service: We focus on	Health outcomes for people in Merton are generally better than those in London and		strengthening partnerships that already exist and creating new ones to maximise the impacts and
two distinct strands of delivery:	largely in line with or above the rest of England.		outcomes for our residents and customers,
 Commercial strand – Extending beyond the 			ensuring that they get the best access possible
porough boundaries in the north and west.	The predicted increased population will put		through professional and efficient interactions
Expanding the range and number of our	considerable pressure the borough's leisure		with all staff that represent and are responsible
business partners, culture, leisure and sports	and cultural facilities, playing pitches and open		for our service delivery.
providers providing products and services to	spaces as well as the community needs, facility		,
generate surpluses including at the	types and provisions changing with the times /		The Watersports Centre will continue to work
Watersports Centre where we are looking to	fads.		with our partners to offer much more tailored
generate income from both Merton and			products, programmes and courses, generate
surrounding boroughs for anybody eligible to	To support the new Local Plan, the council		income and still engage directly with our clients
come along. COVID-19 adaptions will be	commissioned studies to assess the quantity,		through social media. We will continue to bring i
reviewed on an on-going basis. We wil	quality, accessibility and availability of indoor		commercial events where appropriate and will
continue to attract appropriate commercial	and outdoor sports		work more closley with Friends Groups to gain
events to the borough.	facilities in Merton. The Merton Playing Pitch		buy-in, particularly with events.
 Community strand – Working to attract 	Strategy (PPS) was adopted in October 2019		
nward investment, external funding and then	and the Merton Indoor Sports Facility Study		
commissioning services to provide culture,	(ISFS) was published in February 2020. These		
eisure and sport benefits.	documents provide a strategic assessment and		
	an up to date analysis of supply and demand for		
	grass and artificial playing pitches and indoor		
	sports facilities in the borough. They were		
	carried out in line with Sport England's		
	published guidance and in conjunction with a		
	number of national sports		
	governing bodies. The PPS identifies that		
	Merton has significantly higher levels of		
	"Active" participation compared with Outer		
	London and England (Sport England Active		
	Lives Survey) and playing pitches are generally		
	well used throughout the borough. The value of		
	participation in sport and physical activity is		
	significant,		
	and its contribution to the health, wellbeing		
	and quality of life of residents should not be		

Customer Insight	Data and intelligence	National / Regional policy implications	Working to be London's Best Council
	under estimated. The PPS also notes that residents will travel across and into neighbouring boroughs to access sports facilities. The PPS recommends that playing pitches are protected in the borough, to ensure there remains sufficient sports provision for the population.		

Where are we now?								
Objectives from the last service plan refresh:	Progress made against objectives:	Close / carry forward?						
Develop plans for the delivery of the Wimbledon Park Master Plan	Work has concentrated on Flood Risk and will continue to do so in 2022. We will work with adjacent landowners and Friends Groups, so that the whole park can be developed in partnership. The work will be ongoing.	Carry forward						
Manage Events	we will ensure any event applications are scrutinised for safety and passed to the SAG if necessary. We will bring appropiate commercial events to the borough and work with partners to put on the annual fireworks event.	Carry forward						
Manage the Leisure Centres Contract; Wimbledon Theatre Lease; Polka and Attic Theatre's Grants	Leisure Centres Contract - centres performing well since re-opening, particularly Morden Leisure Centre. We will continue to support GLL and work toward getting back to contract position position in 2022 Polka Theatre reopening in Autumn 2021 went very well and will will work to support the Theatre New Wimbledon Theatre -We will support the Mayor's Office across other events where possible. Attic Theatre - another successful year bringing in significant match funding to deliver works across the borough, primarily in the east of the borough.	Carry forward						
LTA Funding	we will work with the LTA to produce a funding bid for tennis court improvements across the borough	Carry forward						
Deliver core service functionalities including operation of Watersports Centre, Morden Assembly Hall	Watersports Centre has delivered a very good year and has done so in a Covid secure way. Morden Assembly Hall has been used at a vaccination centre and will continue to do so until April 2022. We will access the viability of MAH in 2022	Carry forward						

				ow will we get						
Try to limit this to no more than around 5-7									d along with the reasons for	
Service Objective 1	implications of	the change. V	hen you review/		pportunities, ins	-			ribute to at least one of the	
				council's corporate ambitions						
Manage the Leisure Management Contract	for the borough's thre	e leisure cen	tres	Create a grea	t place to grow u	p and live in				
Performance Measures	T		I .		- I		1 -	-		
Indicator	2020 / 21 Actual	RAG	2021/22 Target	2023/24 Target	2023/24 Target	2024/25 Target	2025/26 Target	Frequency	Polarity	
14 - 25 year old fitness participation at leisure centres	84,975	Not Yet Known	86,675	89,275	91,954	95,632		Monthly	High	
Total number of users of Merton's Leisure Centres	1,029,183	937,125		Monthly	High					
Projects / key activities to support the obje	ective (provide a brief	description o	f any projects /	key pieces of w	ork that will ena	ble you to meet	the objective)			
Project / activity name	Description						Proposed sta	Proposed end date		
Facilities Fit for purposeCapital investment made in the infrastructure of the building and plant01-Apr-22									Ongoing	
Financial Management	AU	01-Apr-22		Ongoing						
Users / Targeted Interventions	Local people access t	he facilities in	ncluded some ta	argeted interve	ntions where thi	s is required	01-Apr-22 Ongoing			
Potential barriers to achieving objective							•			
Description of barrier							Mitigatin	g Actions		
Finances look to return to contractual arrangements ASAP.										
Users expectations versus possibilities Understand users expectations and ensure that where possible and appropriate these can be										
Lack of facilities at times users might want				Re	view programm	ng to see if char	nges can be mad	е		
Impact on the customer/end user										
Customers may not always get the outcome	they would wish for a	is it might not	be appropriate	e for some of th	e other users and	I/or the busines:	s			
Partners / interdependencies										
Operators and other agencies working to de	eliver their service out	comes throug	h our Leisure Ce	entres e.g. scho	ols for school swi	mming lessons;	public health foi	r health and well-b	eing programmes. GLL will	
to work with Parks to run open air classes.										
				Comment				ative also be as	dente to other the state	
Service Objective 2				-	porate ambition	•	own) - each obje	ctive should conti	ribute to at least one of the	
Deliver a range of water sports activities an	d outdoor educationa	events in aco	ordance with	Create a grea	t place to grow u	p and live in				
the Outdoor Adventure and Licensing Act a										
Performance Measures		^								
ndicator	2020 / 21 Actual	RAG	2021/22 Target	2023/24 Target	2023/24 Target	2024/25 Target	2025/26 Target	Frequency	Polarity	
ncome from Watersports Centre (£)	404,949	Green	385,000	385,000	385,000	385,000		Monthly	High	
Projects / key activities to support the obje	ective (provide a brief	description o	f anv projects /	kev pieces of w	ork that will ena	ble vou to meet :	the obiective)			
Project / activity name	Description		, p. 0,000	, p.eece of W		, , , , , , , , , , , , , , , , , , , ,	Proposed sta	ut data	Proposed end date	

_												
Staffing	Recruit temporary co	ntract staff a	nd refresh the o	casual staff po			Oct-21	Feb-2				
Programmes & Products	Establish products an	id programm	es for the new s	eason				Oct-21	Jan-2			
Equipment & resources	Procure new & repair	r existing equ	ipment & resou	irces for the r	iew season			Oct-21	Mar-2			
Potential barriers to achieving object	ive											
Description of barrier					Mitigating Actions							
Insufficient qualified staff applying to	work			F	Recruit as highly qualified as possible and mentor or consider increasing pay to get qualified staff							
Programmes & products do not sell w	ell			F	Review programmes and products and redevelop into more saleable services / products							
Delay in equipment arriving to site					Adjust programmes and products on offer so services can be run with existing equipment. Chase supplier for delivery.							
Impact on the customer/end user												
The service will continue to be provide	ed at an appropriate cost an	d quality.										
Partners / interdependencies												
Human Resources - for recruitment of	staff and finance for signing	g off budget a	and resources. I	Procurement	- purchasing of eq	uipment and goo	ods. IT - for the (CRM support for puttir	ng all the products on the			
CRM system and making sure it works									0 1			
			- /									
Service Objective 3				Corporate A	Ambition link (sele	ct from drop do	wn) - each obied	tive should contribut	e to at least one of the			
				Corporate Ambition link (select from drop down) - each objective should contribute to at least one of the council's corporate ambitions								
Develop colutions and implementation	as to mitigate flood rick at M	limetel a da ma Da										
Develop solutions and implement plan	is to mitigate nood risk at w	vinibledon Pa	ark Lake		Statutory requirement Maintain a clean and safe environment							
Deufermen og Mannen				iviaintain a d	clean and safe env	ironment						
Performance Measures Indicator		1	2024 /22 Towest	2022 /24 Tours	1 2022 /24 Townsh	2024/25 Tanaat	2025 /2C Townsh	-				
Indicator	2020 / 21 Actual	RAG	2021/22 Target	2023/24 Targe	t 2023/24 Target	2024/25 Target	2025/26 Target	Frequency	Polarity			
Projects / key activities to support th	e objective (provide a brief	description o	f any projects /	key pieces of	work that will enal	ble you to meet t	he objective)					
Project / activity name	Description	, ,	<u>, ,, , , , , , , , , , , , , , , , , ,</u>	,, ,		,	Proposed star	t date	Proposed end date			
Planning Approval	Develop compliant, a	ffordable de	sign within bude	get that gains	a planning approv	ral	Nov-20 Jun					
Build Solution before Jan 2022	Statutory Duty is that		-	-			Jun-21 F					
Deliver in Budget	Capital investment m						Mar-18 Feb					
Potential barriers to achieving object												
Description of barrier							Mitigating	a Actions				
				(Opportunities register established as well as a Potential Issues register so that what is in and out of							
Scope creep by project team as oppor	tunities arise that are origin	ally out of sc	ope		scope is clearly documented and understood.							
Objections at planning stage making p	lanning approval more diffi	cult to achiev	e or costly		Taking account of risk, opportunities and potential issues register; consulting with planning and all advisors as well as key stakeholders once initial design is in place							
					-	-		-	ilding works can commend			
Competing factors that delay timetab	le for build out - planning, v	veather, ecol	ogical, etc.			allowing the gre	atest possible ti	me for the build and t	o overcome any issues tha			
				r	night arise							
Impact on the customer/end user												
This flood attenuation scheme seeks t	o retain water in the lake ar	nd the park, r	ather than caus	ing risk to flo	oding and risks to I	ife and structure	s downstream o	f the lake. The benefit	s would be to those users			
downstream in the event of a flooding				0	3							

Partners / interdependencies

/22 Target 22,500 projects / k meeting to v and discu	council's corpo Create a great Bridge the gap 2023/24 Target 23,000 cey pieces of wo o review and di uss followed by uss followed by	place to grow u and reduce iner 2023/24 Target 23,500 rk that will enab scuss processes to par processes to par	2024/25 Target 2024/25 Target 24,000 24,000	2025/26 Target e objective) Proposed start	Frequency Quarterly t date Apr-22 Jun-22	e to at least one of the Polarity High Proposed end date Jun-22 Mar-22 Apr-22
/22 Target 22,500 projects / k meeting to v and discu	Create a great Bridge the gap 2023/24 Target 23,000 (cey pieces of wo o review and di uss followed by uss followed by	place to grow u and reduce iner 2023/24 Target 23,500 rk that will enab scuss processes to par processes to par	p and live in qualities 2024/25 Target 24,000 ble you to meet th y funds y funds	e objective) Proposed start Mitigating	Quarterly t date Apr-22 Apr-22 Jun-22	High Proposed end date Jun-22 Mar-22
/22 Target 22,500 projects / k meeting to v and discu	Bridge the gap 2023/24 Target 23,000 acey pieces of wo o review and di uss followed by uss followed by	and reduce iner 2023/24 Target 23,500 rk that will enables scuss processes to par processes to par	2024/25 Target 24,000 de you to meet th y funds y funds	e objective) Proposed start Mitigating	Quarterly t date Apr-22 Apr-22 Jun-22	High Proposed end date Jun-22 Mar-22
22,500 projects / k meeting to v and discu	2023/24 Target 23,000 xey pieces of wo o review and di uss followed by uss followed by	2023/24 Target 23,500 rk that will enab scuss processes to par processes to par	2024/25 Target 24,000 We you to meet th y funds y funds	e objective) Proposed start Mitigating	Quarterly t date Apr-22 Apr-22 Jun-22	High Proposed end date Jun-22 Mar-22
22,500 projects / k meeting to v and discu	23,000 eey pieces of wo o review and di uss followed by uss followed by	23,500 rk that will enab scuss processes to par processes to par	24,000 De you to meet th y funds y funds	e objective) Proposed start Mitigating	Quarterly t date Apr-22 Apr-22 Jun-22	High Proposed end date Jun-22 Mar-22
22,500 projects / k meeting to v and discu	23,000 eey pieces of wo o review and di uss followed by uss followed by	23,500 rk that will enab scuss processes to par processes to par	24,000 De you to meet th y funds y funds	e objective) Proposed start Mitigating	Quarterly t date Apr-22 Apr-22 Jun-22	High Proposed end date Jun-22 Mar-22
projects / k meeting to v and discu	o review and di uss followed by	rk that will enab scuss processes to par processes to par	le you to meet th y funds y funds	Proposed start	t date Apr-22 Apr-22 Jun-22	Proposed end date Jun-22 Mar-22
meeting to v and discu	o review and di uss followed by uss followed by	scuss processes to pa processes to pa	y funds y funds	Proposed start	Apr-22 Apr-22 Jun-22	Jun-22 Mar-22
v and discu	uss followed by uss followed by	processes to par processes to par	y funds	Mitigating	Apr-22 Apr-22 Jun-22	Jun-22 Mar-22
v and discu	uss followed by uss followed by	processes to par processes to par	y funds		Apr-22 Jun-22	Mar-22
	uss followed by	processes to par	y funds		Jun-22	
v and discu	·					Apr-2.
	Set	dates and timel	ines early in the		g Actions	
	Set	dates and timel	ines early in the		g Actions	
	Set	dates and timel	ines early in the	/ear		
luding CSF	and C&H are a	ble to offer bene	fits to some of th	eir clientele thr	ough these arrangeme	nts and partnerships that
	_					
	-	-	•	vn) - each objec	ctive should contribute	e to at least one of the
	•					
it process	Create a great	place to grow u	p and live in			
22 Target	2022/24 Target	2023/24 Target	2024/25 Target	2025/26 Target	Frequency	Polarity
omplete	review	review	review process			
process	process	process	review process			
stribute grants	all grants distributed	all grants distributed	all grants distributed			
U						
	t process 22 Target mplete rocess stribute grants	Corporate Amicouncil's corporate t process Create a great 22 Target 2022/24 Target amplete review process process stribute all grants distributed distributed	Corporate Ambition link (selecouncil's corporate ambitions t process Create a great place to grow up 22 Target 2022/24 Target 2023/24 Target 2023/24 Target implete review process process stribute all grants distributed distributed	Corporate Ambition link (select from drop dow council's corporate ambitions t process Create a great place to grow up and live in 22 Target 2022/24 Target 2023/24 Target 2024/25 Target amplete review review review process process process all grants all grants distributed distributed distributed distributed	Corporate Ambition link (select from drop down) - each object council's corporate ambitions t process Create a great place to grow up and live in 22 Target 2022/24 Target 2023/24 Target 2024/25 Target 2025/26 Target 2021/24 Target 2023/24 Target 2024/25 Target 2025/26 Target 2025/26 Target process process review process process process all grants all grants distributed distributed distributed distributed	z process Create a great place to grow up and live in z2 Target 2022/24 Target 2023/24 Target 2024/25 Target 2025/26 Target Frequency amplete review review review process review process review process stribute all grants all grants all grants all grants all grants

Ensure Grant team is in place	Establish meetings an	d process						Feb-22						
Potential barriers to achieving object	ctive													
Description of barrier				Mitigating Actions										
Not a priority to other key people					Seek alternative so		· · · ·							
No finances available				2	Seek alternative fu	nding or scope a	ctivities to fit wi	thin available funds						
Impact on the customer/end user														
giving out a range of grants will enab	le a diverse amount of activiti	es in all area	as of the boroug	h										
Partners / interdependencies														
Council departments and teams are o	called on to support activities	where nece	ssary. Particula	rly the Mayor	r's Office and often	Highways, Wast	e Services and P	arking Services, etc.						
Service Objective 6					-	•	wn) - each objeo	ctive should contribute	e to at least one	of the				
							council's corporate ambitions							
Develop plans for the delivery of the	Wimbledon Park Master Plan			Create a gre	eat place to grow u	p and live in								
Performance Measures														
Indicator	2020 / 21 Actual	2021/22 Target	2023/24 Targe	et 2023/24 Target	2024/25 Target	2025/26 Target	Frequency	Polarity						
Projects / key activities to support t		lescription o	f any projects / I	key pieces of	work that will enab	ole you to meet t			1					
Project / activity name	Description						Proposed start date Proposed end dat			date Dec-2				
Action Plan	Create action plan, pr						Jun-21							
Financial Plan	ed funding sour	ces and times	scales for application	ns		Dec-21		Mar-2						
Potential barriers to achieving object	ctive													
Description of barrier							Mitigating							
Competing demands and priorities				Ensure everybody is able to express their response and ensure they understand how priorities and demands will be ranked from the outset. The Master Plan is already agreed and in place to set that										
Finances not readily forthcoming from	m potential sources				Refresh the priorities to align with available funding and seek out funding specifically for the early priorities ensuring a planned and phased approach to implementation.									
Impact on the customer/end user														
Some customers and users will welco	ome the changes and delivery	of the Maste	er Plan, whilst o	thers will not	t want the changes	- all views will n	eed to be fully c	onsidered in the proce	ss.					
Partners / interdependencies														
Customer Contact Centre and the Co	mmunications Team will be k	ey in the con	sultation phase	s. The Green	nspaces Team as the	e responsible tea	am for the wider	park and all that is de	livered within th	e park,				
except for the Watersports Centre. T	he Watersports Centre staff.	Wider exter	nal partners and	l neighbourir	ng land owners.									

People The Public Space Division is undergoing a transformational change across all areas and will be underpinned by a divisional restructure. We will regularly review Smarter wworking to ensure services are not hampered in any way. We will build greater resilience and flexibility in the service, along with identifying any skills gaps which may be identified and relevant training and development support provided to staff and teams where appropriate. Both in house (where possible) and external training accessed (where required). HR support required for: Recruitment, annual 8 month contracts etc. Itrent paying casual staff Annual pay uplift and correct formula in pay claim forms for casual staff • New staff to receive sufficient training and support for council specific courses and support for non-council training where identified for the needs of the business or employee Facilities support and partnership working will be required for: • The building needs e.g. weekly water testing, utilities issues, building/capital improvements across our portfolio • Training for all staff for NGB qualifications to do their jobs and other identified needs e.g. from health and safety audits/inspections such as fire, legionella courses etc. Finance and Procurement support required for and including project management tools: Procurement and access for project docs. outside the organisation Finance support require for: Using E5 and other financial processes Technology We will work with IT to ensure the CRM system is compatable with Watersprt booking. We will also explore Artifax to see if this is a prefered solution. Smarter working is now a feature of working for London Borough of Merton. While much has been done to ensure IT accessibility for staff, if members of the Leisure and Culture Team will work remotely and also meet in the Civic Centre when appropriate.

Training on the full capabilities of the current systems and any new systems will be required to ensure the efficacy of the Team. IT support required for:

• CRM system - malfunctions such as over booking, age checking etc.

• CRM system - duplication of course information to speed up creating new courses

• Working laptops for all full time staff and any other contracted staff as identified. Wlfl for Watersport Centre to allow for easier access to systems.

• Access to and training on council systems such as E5, procurement protocols, SharePoint, ATS recruitment, DBS, etc.

Support for staff working from home or non- council buildings

Service improvement

Service improvement will come from first of all the restructure. The restructure will provide a business and development function which will aid in customer service, reporting, documenting and project management functions which will increase efficiency and efficacy of the service. Use of Business intelligence and development of team Project Management skills will enable the service to improve.

									Financial Summary - Leisure & Culture
Covid-19 severely impacte No significant changes cur			come expect	ations, particu	ılarly Morden	Assembly Hal	l, the Waters	ports Centre a	and the guaranteed income from leisure centres. The new variant is a cause for concern and could impact on income recovery in the last quater of the financial year.
		DEPART	MENTAL BUDO	SET AND RESO	URCES				2022/23 Expenditure 2022/23 Income
Revenue £'000s	Final Budget 2020/21	Actual 2020/21	Budget 2021/22	Forecast Variance 2021/22 P8	Budget 2022/23	Budget 2023/24	Budget 2024/25	Budget 2025/26	
Expenditure	2,076	1,672	2,155		2,222	2,234	2,245	2,257	
Employees	716		728		735		740	742	
Premises Transport	442	197	448	(68)	459	466	472	479	Premises
Supplies & Services	188	203	191	(1)	196		201	204	■ M
3rd party payments	0		0		0	-	-	-	
Transfer Payments	0		0		42				Supplies &
Support services Depreciation	170		167 616		169 616		169 616	169 616	9 Services
Revenue £'000s	Final Budget	Actual	Budget	Forecast Variance	Budget	616 Budget	Budget	Budget	payments Transfer
	2020/21	2020/21	2021/22	2021/22 P8	2022/23	2023/24	2024/25	2025/26	Payments Customer & Cienter Freezelpts
Income	1,439	185						1,439	Support services receipts
Government grants Reimbursements	0	68	0		0		0	176	
Customer & client receipts	1,263	117	1.263	594		1,263	1,263	1,263	
Recharges	1,200		1,200		1,200	1,200	1,200	1,200	
Reserves									
Capital Funded Council Funded Net Budget	637	1,487			783		806	818	
				279 Forecast					
Capital Budget £'000s	Final Budget 2020/21	Actual 2020/21	Budget 2021/22	Variance 2021/22 P8	Budget 2022/23	Budget 2023/24	Budget 2024/25	Budget 2025/26	Summary of major budget etc. changes
WimblederPak		159	1,178	0	204	0	0	500	0 2022/23
Morden Lerre Centre		417	426	0	250	250	250	250	
Other		0	0	0	0	0	0	0	
ω									
O									No significant changes.
- জ									
									-
		576	1,604		454	250	250	750	2023/24
	Ū	576	1,004	1 0	404	250	250	750	
									No significant changes.
									no significant changes.
									2024/25
									No eignificant changes
									No significant changes.
									2025/26
1									

		Service Plan: Parki	ng
Service Manager:	Ben Stephens	Cabinet Member:	Cllr Lanning
Peer review date:		Name of peer:	
Date created:	7th December 2020	Date of next review:	
Overview of the se	ervice		
Provide a brief ove	rview of your service and the outcomes	it seeks to provide for residents/service users	, including any statutory duties that impacts on this
management of 400- cashless parking and • Enforce parking reg • Management of all (Service objective 3) Desired outcomes • Effective management the Local Implement • To have an effective	manage a parking and permit charging struct + P&D machines, and payment solutions and d IT systems to deliver the charging structur gulations across the borough including Cont appeals to Parking Charge Notices (PCN)s and objectives uent and monitoring of an Emission Based C ation Plan. To provide parking facilities and e enforce policy and practices to manage th	e working well and are easy to use by our custom re (Service objective 2). trolled Parking Zones and bus lanes and moving issued and the processing of all Parking Permits Charging structure to contribute to key council object a payment solutions which are working well and a	arking facilities including 14 car parks within the borough along with the ler. To manage cash collections and reconciliation and the management of traffic contraventions. and school street (Service objective 3). including responsibility policies and processes to deliver the service ectives such as Public Health, Air Quality, Mayor's Transport S trategy and re easy to use by our customers (Service objective 2). tions, through the use of C ivil Enforcement Officer and ANPR, contributin
• To provide an exce	llent customer service in the management o	of Permit processing, PCN appeals and associate	d email and phone communications (Service objective 4).
Merton's ambition	IS		
-	the activity in your service plan has a cle at activity and projects are matched aga		l ambitions. Please consider these ambitions when developing your
		Support our most vulnerable residents of	all ages
		Maintain a clean and safe environme	ent
		Create a great place to grow up and liv	ve in
		Build resilient communities	
		Bridge the gap and reduce inequaliti	es
		Continuous ly improve	
What do we need	4- 4-0		
Ivvnar do wo hood			

Merton Data		The Merton Story	
Customer Insight	Data and intelligence	National / Regional policy implications	Working to be London's Best Council
The service has a high number of transactions and interactions with customers and service users, with feedback and comments feeding into future processes. Circa 150,000 PCNs are issued, CEO commutate with thousands more on a day to day basis, 40,000 post PCN communications (appeals) are received where customers often offer opinion or feedback on the service. A new permit system was recently introduced and issues raised during that period will feed into future improvements.	comes from these and transport related areas.	Parking Enforcement and associated appeal process is regulated under the Traffic Management Act 2004. Bus Lane Enforcement and the associated appeal process is regulated under the London Local Authoritis Act 1996 (as amended by the 2000 Act) Moving Traffic Enforcement and the associated appeals process is regulated under the London Local Authorities and Transport for London Act (2003). The Government's green agenda may have effect on a local level. TfL funding for School S treets and associated sustainable transport policy may effect service provision.	With the growing financial pressures placed o Local Authorities the one thing that will remain constant will be the need to change. We will need to look across all services and identify no initiative ways of working and redesign services with the residents at the heart of the design process. This can be achieved through our vision and values in which we will build with or residents and partners, a sustainable community, dynamically positioning the directorate within the different communities to understand their needs and support them from an informed position. A greater sense of inclusiveness and belonging, building a larger cohort of engaged employees and residents. Engaging and energising local communities w be indispensable when it comes to developing sense of ownership in local decision-making a service delivery. Standards will have been maintained / improved through peer pressure and engagement from residents rather than through micro management of functions provid by the authority. In order to achieve our vision, our relationship with our residents and partners will be tested. We currently operate within a parent child relationship with our residents in which the authority takes the lead role in providing all required services. Moving forward this relationship will change. R esidents engage wi what they feel part of and value what they helf to build. We have a proven track record of implementing change at a strategic level and a a structural level (organisational) including process/ operational change. The challenge now for the team will be to understand the impact at a cultural level (personal change) we have historically focuse on supporting individuals through the change

	process and outplacement support when people have been required to leave the organisation. Moving forward we all have choices and for those that select to be part of this journey need to understand the challenges that we face and the high expectations required at both a team and individual level. As the directorate continues to shrink our human resource become a high valuable asset to manage. We will need to move away from a command and control style of management and structures and move towards a transformational style of leadership that empowers proactive teams.

Where are we now?		
Objectives from the last service plan refresh	Progress made against objectives:	Close / carry forward?
Implement new Parking Charges Notice (PCN) system	Delivered.	C los e
Implement new Permit system	Delivered.	C los e
Implement new parking charges	Delivered.	C los e
Review diesel levy and consult on emission based charging	The Council is will no longer proceed with the scheme because it is recognised that many residents are, and will continue, to suffer economically as a result of the COVID- 19 pandemic and other cost of living increases more generally. Travel patterns which shifted during the pandemic – including a reluctance to return to public transport – have continued longer than anticipated, with uncertainty as to when or whether they will return. Moreover, Merton has already observed a significant shift to cleaner, greener vehicles during the time emissions- based charging has been considered, potentially linked to London-wide policies such as the ULEZ charge, and borough initiatives implemented in Merton, including low traffic neighbourhoods and school safety zones, as well as the Air Quality Action Plan. The provision of new P&D machines is currently being reviewed.	C los e d

Try to limit this to no more than around 5-7	key objectives. This se	ection should	be reviewed if tl	here are any sig	nificant change:	s in direction duri	ng the year. Cho	anges can be noted alor	ng with the reasons fo
	and implications of	the change. V	Vhen you review	this, look for op	portunities, ins	ights, or risks tha	t have emerged.		
Service Objective 1				Corporate Am	bition link (sele	ct from drop dov	vn) - each objec	tive should contribute	to at least one of the
				council's corpo	orate ambitions				
Performance Measures				Continuously i	mprove				
Performance Measures									
ndicator	2020 / 21 Actual	RAG	2021/22 Target	2022/23 Target	2023/24 Target	2024/25 Target	2025/26 Target	Frequency	Polarity
% of Permits applied/processed online	97.00%	Green	80%	98%	98%	99%		Monthly	High
% of PCN Appeals received online	82.33%	Green	65%	83%	84%	86%		Monthly	High
Blue Badge Inspections (cumulative annual igure)	0	0 Red 120 140 160 180 Monthly				Monthly	High		
Total cashless usage against cash payments at machines.	72.42%	Green	70%	75%	77%	80%		Monthly	High
Percentage of cases 'heard ' and won at ETA	78.50%	Green	75%	79%	80%	81%		Quarterly	High
Sickness - No. days per FTE (12 month rolling average).	19.48	Red	8	8	8	8		Monthly	Low
Projects / key activities to support the obje	ctive (provide a brief	description of	any projects / k	ey pieces of wor	rk that will enab	le you to meet th	e objective)		-
Project / activity name	Description						Proposed star	t date	Proposed end date
Project / activity 1	% of Permits applied				2020	ongoi			
	online option easy a	nd convenient	to customers.						
	technologies are in p	lace. To offe	r assistance supp	port and access	to technologies	s through			
	customer contact an	d access thro	ugh libraries and	l other outlets.					
Project / activity 2	% of PCN Appeals re	ceived online	-To continue to	provide and off	er service that r	nake the online		2020	ongoii
,	option easy and conv			•					5
	technologies are in p								
	customer contact an								
Project / activity 3	Blue Badge Inspectio		5		ith customer er	aggement on		2020	ongoii
injeti / delivity 5	street by CEO checki	•	0,			00		2020	J
	and take other action		-			misusing bauges			
Project / activity 4	Percentage of cases	heard ' and w	von at ETA - Con	tinue to monito	r outcomes and	reasons for		2021	ongoii
	decisions made by a	djudicators. T	o feed results b	ack into the PCN	l issue and appe	al process.			
	1						1		1
Potential barriers to achieving objective									

% of Permits ap	oplied/processed online -(Pro	oject / activity	su	To work with software suppliers ensuring latest technologies are in place. To offer assistance support and access to technologies through customer contact and access through libraries and other outlets.					
% of PCN App	peals received online - (Proje	ect / activity 2	above						
luces at an the suchamor land user									
Impact on the customer/end user	t == the sustemarland user.	-f corruing ou	+ the estivity in						
Please highlight the anticipated impact	t on the customer/end user of	of carrying of	It the activity in	your service pi	an.				
Partners / interdependencies	athar council convices or ne		artions are links	d to the deliver	··· of this objective	. If referring to	mathar council a	arrica plaga includa	the name of the team
Highlight any interdependencies where and department.	e other council services of pu	irtner organis	ations are inike	d to the deliver	y of this objective	e. If referring to t	anotner councii s	ervice, piease include	the name of the team
Service Objective 2					Multion link (s			h objective should	contribute to at
				S tatutory rec					
To contribute to key council obje	ctives such as Public He	ealth, Air Q	uality,		at place to grov	up and live in			
Mayor's				-	lean and safe e				
Performance Measures				Wumumu a a					
	2020 / 21 Actual	RAG	2021/22 Target	2022/23 Target	2023/24 Target	2024/25 Target	2025/26 Target	Frequency	Polarity
n/a Projects / key activities to suppor	<u> </u>	+	+						
Projects / key activities to suppor	rt the objective (provide a	a brief desci	rintion of any p	proiects / kev p	pieces of work th	l nat will enable v	You to meet the	obiective)	
	Description		<i>puen er en y</i> ,	, , , , , , , , , , , , , , , , , , , ,			Proposed st	· · · · · · · · · · · · · · · · · · ·	Proposed end date
Project / activity name	· · ·								
	expansion of schoo							May 20	Ongoing
Project / activity 1	areas at the start an							Nov-20	Ongoing
	improving rooad saf	rety for resid	ents and scho						
Project / activity 2	Low Traffic Neighbo	ourhoods - Ir	ntroduction of r	restricted rout	es at key locatio	ons to prevent r	0	Nov-20	Ongoing
Project / activity 3	Anti-Idling - CEOs h							Mar-21	
	Parking Sensors - b								
Project / activity 4	monitor activity and			,				Nov-20) Mar-22
	Veracity Cameras -	ANPR cam	eras that mont	or traffic and r	nonitor emision	s to provide			
Project / activity 5	clearer assessment							Sep-21	Ongoing
Potential barriers to achieving ob	jective								
Description of barrier				M	itigating Action	าร			
School Streets - exemptions and sc	chools unhappy with proce	esses for the	em to add exer				ssued to all sch	ools with follow up.	
Anti-Idling - Regulations to enforce	currently limited.			La	Lobby government for more powers (via Air Quality team).				
Anti-Idling - Resources to enforce.				R	Review funding/grants from TfL				

Improved air quality, contribution to clima	ate change, better pu	blic health.	Cashless park	king will have a	a direct effect.				
Partners / interdependencies Air Quality Team, Public Health, Future I	Martan (Transport)								
All Quality Team, Public Health, Future I	vienon (Transport).								
Service Objective 3						select from dro corporate amb		h objective should (contribute to at
To enforce the boroughs parking and									
Enforcement officers and ANPR to imp		nd contrib	ute to the	S tatutory rec					
traffic management objectives of the o	council.					w up and live in			
Desta and a Manager				Maintain a c	lean and safe e	environment			
Performance Measures		[a.a	2021/22 Target	2022/23 Target	2023/24 Target	2024/25 Target	2025/26 Target	-	
Indicator	2020 / 21 Actual	RAG	2021/22 Target	2022/25 Target	2025/24 Target	2024/25 Target	2025/26 Target	Frequency	Polarity
PI% of ANPR cameras remain working	Not reported at corporate level	NEW	97%	98%	98%	98%		Monthly	High
Projects / key activities to support the	objective (provide a	a brief desc	cription of any p	projects / key p	pieces of work t	that will enable y	ou to meet the	objective)	
Project / activity name	Description						Proposed start date		Proposed end da
Project / activity 1	Ensure procuremen				of the service			Nov-20	Apr-
Project / activity 2	Review existing enfo						Nov-20		Apr-
Project / activity 3	S chool S treets - E xe				s to be impleme	ented.		Dec-20	Apr-
Project / activity 4	S taffing requiremen	t to deliver	increased work	doad.				Jan-21	May-2
Project / activity 5	Review exiting polic restrictions and clea			ving traffic infr	ngement, i.e., v	weight		Jan-21	May-2
Potential barriers to achieving objectiv	ve						<u>.</u>		
				M	itigating Action	s			
100% increase in expected School Stree	et PCNs, Reps and a	opeals		0	ngoing work to	address numbe	er of staff requir	red to maintain servic	e standards
Impact on the customer/end user									
Improved air quality, contribution to clima	ate change, better pu	blic health.							
Partners / interdependencies									
Air Quality Team, Public Health, Future I	Merton (Transport).								
								1	and the state of t
Service Objective 4				least one of	the council's	corporate amb		ch objective should o	contribute to at
To provide an excellent customer serv				Continuous					
processing, PCN appeals and associa	ted email and phon	e commur	nications.			e residents of a	ll ages		
				S tatutory rec	luirement				
Performance Measures									
Performance Measures Indicator	2020 / 21 Actual	RAG	2021/22 Target	2022/23 Target	2023/24 Target	2024/25 Target	2025/26 Target	Frequency	Polarity

Project / activity name	Description	Proposed start date	Proposed end date
Project / activity 1	To continue to improve services to meet and deliver on customer expectations.	2021	2022
Project / activity 2	R eview current levels of satisfaction and undertake a structured assessment of themes and issuing arising, taking corrective action were possible.	2021	2022
	To engage with customer, service users and stakeholders in developing technologies and solutions including additional online services, to make services and information more		
Project / activity 3	accessible and meet the needs of customers.	2021	-
Project / activity 4	Develop a framework Equalities engagement.		2022
Project / activity 5	PCN, Permits, technologies are required to provide an effective service. Recent upgrades and new systems have been implemented and the service will aim to develop these furthe to meet the customer expectations.		2022
Project / activity 6	Review of Parking Policies to ensure service is delivering the requirements of the service and to facilitate customers' requirements.	2021	2022
Potential barriers to achieving o	bjective		
Description of barrier	Mitigating Actions		
Statutory/regulated process	To innovate within existing regul	ation.	
Impact on the customer/end use			
Improved customer experience.			
Partners / interdependencies			
Air Quality Team, Public Health, F	uture Merton (Transport).		

Page 404

Financial Summary - Parking Services

The application to change Merton's PCN charge band, from band B to band A, has been submitted to and approved by The Mayor of London. It is currently with the Secretary of State for approval. implementation is expected in Februaryl 2022 at the earliest, whilst a rejection will void the any saving. In addition, car park improvements work funded from earmarked reserves were due to complete this year, but delays have resulted in the works being completed in 2021/22.

The Council is recommending to no longer proceed with the scheme because it is recognised that many residents are, and will continue, to suffer economically as a result of the COVID-19 pandemic and other cost of living increases more generally. Travel patterns which shifted during the pandemic – including a reluctance to return to public transport – have continued longer than anticipated, with uncertainty as to when or whether they will return. Moreover, Merton has already observed a significant shift to cleaner, greener vehicles during the time emissions-based charging has been considered, potentially linked to London-wide policies such as the ULEZ charge, and borough initiatives implemented in Merton, including low traffic neighbourhoods and school safety zones, as well as the Air Quality Action Plan.

Covid-19 has severely impacted on the section's income, for example, permit and P&D. It should also be noted that from 2020/21 the section has a £3,800k budget expectation relating to the review of parking charges, which were designed to influence motorists' behaviour and reduce the use of the motor car. It is too early to tell exactly how behaviour has been affected, which is being compounded by the impact of Covid-19, but this could impact on budgeted expectations.

BUDGET AND RESOURCES									2022/23 Expenditure 2022/23 Income
Revenue £'000s	Final Budget 2020/21	Actual 2020/21	Budget 2021/22	Forecast Variance 2021/22 P8	Budget 2022/23	Budget 2023/24	Budget 2024/25	Budget 2025/26	Premises Government grants
Expenditure	6,286	6,299	6,472	(114)	6,882	6,907	6,929	6,955	
Employees	3,132	3,021	3,227	(117)	3,406	3,407	3,407	3,408	u Transport
Premises	906	801		11	804	816	826	838	
Transport	128	136	126	28	115	117	118	120	■Reimbursements
Supplies & Services	422	499	475	(30)	602	608	614	620	Supplies & Services
3rd party payments	250	250	254	(6)	332	337	341	346	
Transfer payments	0	0	0		271	271	271	271	
Support services	1,226	1,355	1,369		1,115	1,115	1,115	1,115	Grid party payments Customer & client
Depreciation	222	237	237		237	237	237	237	receipts
Revenue £'000s	Final Budget 2020/21	Actual 2020/21	Budget 2021/22	Forecast Variance 2021/22 P8	Budget 2022/23	Budget 2023/24	Budget 2024/25	Budget 2025/26	Transfer payments
Income	22,125	13,281	23,518	4,221	23,039	23,685	23,574	23,463	■Recharges
Government grants		22							Support services
Reimbursements	0		0	(4)		0	0		
Customer & citent receipts	22,125	13,259	23,518	4,225	23,039	23,685	23,574	23,463	
Recharges									Depreciation Reserves
Reserves									
Capital Farced									
Council Funded Net Budget	(15,839)	(6,982)	(17,046)	4,107	(16,157)	(16,778)	(16,645)	(16,509)	
Capital Budget £'000s	Final Budget 2020/21	Actual 2020/21	Budget 2021/22	Forecast Variance 2021/22 P8	Budget 2022/23	Budget 2023/24	Budget 2024/25	Budget 2025/26	Summary of major budget etc. changes
Parking Improvements		5	650	(2)	915	300	360	300	
ហ									ENV1819-04 = (£14k) - reduction in number of P&D machines.
-									ENV2021-08 = (£100k) - Activity to improve On Street parking compliance.
									ENV2022-23 04 = (£489) - Continue to enforce School Street locations through ANPR camera enforcement.
	0	5	650	(2)	915	300	360	300	
									2023/24
									ENV2021-03 = (£100k) - back office efficiencies. ENV2022-23 04 = (£111) - Continue to enforce School Street locations through ANPR camera enforcement."□ □
									2024/25
									ENV2021-03 = (£50k) - back office efficiencies.
									EINV202-23 04 = (£111) - Continue to enforce School Street locations through ANPR camera enforcement."□
									2025/26
<u> </u>									

		Service Plan	for :	Parks & Gre	en Spaces					
Service Manager: John B	osley, Assistant	Director Publicspace		Cabinet Member:	Councillor Natasha Irc	ns				
	Overview of the service									
	Provide a brief overview of your service and the outcomes it seeks to provide for residents/service users, including any statutory duties that impacts on this									
	•	or leisure and recreational benefits for atures that comprise the borough's Pr			livering both health and rela	axation opportunities for all, and manages some of				
Areas of service include:										
gardens, children's playgrounds	(more than 40), a	and Merton's cemetery and allotment	ts services.			ing the management of sports facilities and pavilions, arge commercial events, including music festivals, the				
		(tennis) Championships, amongst ot	-	outdoor events, ranging r	rom community pichics to r	arge commercial events, including music restrais, the				
		an 50,000 Council-owned trees, inclu		street trees, maintains so	me 1,500 highways verges a	and several urban nature reserves.				
Board).						t Cemetery (for the Merton and Sutton Joint Cemeter				
performance is overseen by the				-		017) and this contract and the contractor's delivery the strategic deliverables of the service. 2				
406			Merto	on's ambitions						
	y in your service p			l's overall ambitions. Pleas e matched against them:	e consider these ambitions	when developing your plan and ensure that activity				
		Support our	r most vu	Inerable residents of	all ages					
		Mainta	ain a cleai	n and safe environme	ent					
		Create a	a great pla	ice to grow up and liv	ve in					
	Build resilient communities									
		Bridge	e the gap a	and reduce inequaliti	ies					
	Continuously improve									
			What do	we need to do?						
In developing your plan it is im	demands on yo	our service and the views and needs o			e d with local intelligence h					
	Mertor	<u>1 Data</u>			The Mer	ton Story				
Customer Insigh	nt	Data and intelligence		National / Regiona	l policy implications	Working to be London's Best Council				

The services that comprise the Greenspaces	Merton has a current population of 211,787,	The experiences of the 2020/21 national lockdowns	The Parks & Green Spaces service area is a highly
	with an approximate 50/50 gender split. By	demonstrated the value of the Greenspaces service	valued and popular community service as
users and all of the diverse communities of the 2	2030 the population is predicted to be 224,502	to the community. As outdoor services, they were	demonstrated through recent local surveys,
borough. a	again with an approximate 50/50 gender split	not subject to the same stringent control measures	including the biennial borough resident's survey.
(1	source:	and constraints as many community services were	Parks, playgrounds, outdoor gyms and allotments
Recent research carried out in 2021, as part of h	https://data.merton.gov.uk/population/).	at that time: whereas indoor gyms remained closed	contribute substantially to the physical and mental
the Your Merton consultation (source:		for many weeks. Local parks became a focus for	well-being of our residents and some of our venues
https://www.merton.gov.uk/system/files?file=y	Demand for Greenspaces services is expected	health and exercise and were encouraged, including	and activities encourage visitors from outside of the
our20merton_execsum20nov2021.pdf), to	to increase with the anticipated rise in the	by national government, to be used for such	borough, thereby contributing economic benefits.
showed that greenspaces are the asset that p	population of the borough.	purposes.	Merton prides itself in being a green borough and its
residents most liked about their local area			green spaces are commonly cited as part of its
(pg4). II	n Merton, overall life expectancy at birth is	Parks facilities continue to be run in accordance	appeal as a place to live and work.
la	onger than the England average, but there is a	with relevant guidance, legislation and best	
The value and benefits of the Borough's Parks d	difference between the most and least deprived	practice:	The environmental, economic, social and well-being
and Green Spaces in terms of the physical and a	areas within the borough. In general, the East of		benefits of good quality and diverse green spaces
mental health and well-being of communities t	he borough is younger, household incomes	 Playgrounds and sports facilities are inspected 3 	and their allied services are well documented and
and individuals is supported by residents a	and economic activity are lower, people are	times a week and inspected independently by	are pivotal to the regeneration and continuing
reporting an increased appreciation for their e	ethnically more diverse and with relatively	ROSPA annually.	relevance of Merton. Furthermore, the service will
local parks during the pandemic (pg5).	ower levels of education outcomes than the	 Pavilions and other buildings are managed on our 	continue to produce supporting strategies over the
V	West.	behalf by Facilities Management who ensure all	course of the year to enable the service to meet the
It was also noted that resident felt that parks		statuary testing (such as asbestos) is up to date and	future demands. These include the Tree Strategy
could be used to generate more income for the T		current	(already underway) and a Parks and Greenspaces
	points across the borough based on the		Strategy.
	differing demographics with services and		
Service user feedback and behaviour during this fa	acilities required to be tailored to provide		What The Parks & Green Spaces Team are doing to
time has raised the high value that residents b	penefit the local customers they serve. This is		help towards becoming London's best council:
place on our park facilities such as playgrounds, p	particularly important in the East of the		
sports facilities and outdoor gyms.	porough where transport access is limited and		1) For residents and service users: We listen to and
r	residents therefore have less chance to travel		act on feedback from parks users. We work diligently
t	to access the services and facilities they require.		to ensure the service is delivered in an efficient and
			frugal manner, ensuring best value. We are working
	Some of the services that will need to be		to create an asset database so that a rolling
	reviewed are playgrounds provision (children &		maintenance programme can be developed in order
	oung people); allotments (currently favoured		to reduce reliance on reactive maintenance issues.
	by older & retired residents, but with the		
	opportunity to promote the health benefits to		2) For our partners: We are a team that knows our
-	oung people and families); burial plots (some		stakeholders, engages with them, works well as part
B	BAME communities).		of a team with them, one that creates more than the
			sum of the parts where partnership working is
			natural and delivers great outcomes.

	3)For us: It is important that team members think that Merton is a council that is good to work for, where they want to stay and get things done. A council that promotes team work and gets the basics right e.g. appraisals, training, development and good communications. It is also a council that goes the extra mile in helping us maintain good health and well-being.

Where are we now?									
Objectives from the last service plan refresh:	Progress made against objectives:	Close / carry forward?							
Greenspaces Target Operating Model (TOM): Review of Target Operating Model for Greenspaces	Progress made on a number of TOM objectives. Those objectives that are not yet completed will mostly be carried forwards, even if in a modified format or context. It is important to note that the IT integration objectives have not been a corporate or departmental priority, however it is still intended to be carried out in due course. The new Events booking system has been implemented however. A review of the TOM will take place in the coming year with the recruitment of the new Head of Parks.	Carry forward							
Greenspaces Commercialisation: Maintaining sustainable commercialisation across a range of Greenspaces services and open spaces	Following the recent pandemic, there has been some recovery of commercial activities within our greenspaces. There is a business recovery plan within the division (link), which is reviewed on a regular basis.	Carry forward							
Canons House & Grounds Restoration: Delivery of Lottery-funded Canons restoration project	Both contracts (landscape and building) completed in Spring / Summer 2021. Community engagement and skills development form a key aspect of the project moving forward (activities and events). Future Merton are in the process of procuring occupants for the business spaces in the house and cafe proprietor.	Carry forward							

Phase C, Lot 2: Embedding new systems & processes and ensuring quality & performance standards in relation to Phase C, Lot 2 grounds maintenance contract.	Following the implementation of the Target Operating Model for Street inspections, 60% of the streets in the borough are being inspected as a minimum, monthly, and this includes the quality of maintenance of the highway verges. In addition to the regular PQMS scoring, the Neighbourhood Team are also inspecting one park in every ward, once a month on a rolling basis. All of this data is reported on a weekly and monthly basis. The Parks Development Team are in the process of conducting	Carry forward
Re-use of Parks Assets: Re-use of surplus and redundant parks facilities and re-modelling of under utilised properties: pavilions, yards & mess rooms and other parks assets	a full audit of all assets in LBM parks to support a rolling asset maintenance programme moving forward. Further progress has been made in relation to introducing third party investment and leasing of properties, in two locations, with different methodologies. This will benefit future development of sports and building provision at these sites. There is also the support of the Playing Pitch Strategy which was launched in 2019 to enable strategic decision making around parks pitches.	Carry forward
Revision of Arboricultural Services: Reconfiguration of current arboricultural service provisions, systems and policies. Re-procurement of arboricultural operational service. Increased tree planting.	The Arboricuture contract is out for Tender (Dec '21). SQ phase complete and currently at the full tender stage. Arb submission deadline: 21st December with Evaluation to take place in Jan 22. LBM has been successful in rounds 2 and 3 for funding from the Urban Tree Challenge (Forestry Commission). This will enhance the previous scheduled tree planting.	Carry forward

				How will we					
Try to limit this to no more than aroun									d along with the reasons for and
	implications	of the chang	ge. When you re			insights, or risks			
Service Objective 1				Corporate Amb corporate amb	•	t from drop dow	vn) - each objec	tive should contribute	e to at least one of the council's
Parks Friends and Key Stakeholde	er Engagement			Build resilient o	ommunities				
				Create a great	place to grow up	and live in			
				Maintain a clea	in and safe envir	ronment			
Performance Measures									
Indicator	2020/21 Actual	RAG	2021/22 Target	2022/23 Target	2023/24 Target	2024/25 Target	2025/26 Target	Frequency	Polarity
Number of friends & similar groups								Annually	Within a range
undertaking voluntary activities within	28	Red	41	30	31	32	33		
parks & open spaces									
Projects / key activities to support the obj	ective (provide a brief d	escription of	^r any projects / k	ey pieces of wor	k that will enab	le you to meet th	e objective)		
Project / activity name	Description						Proposed star	date	Proposed end date
Project / activity 1	Esta	blish Parks &	& Greenspaces C	Community Stake	eholder Forum			Apr-22	Ongoing
Project / activity 2		Stakeho	older input to Pa	k Management Plans Apr-22 Ongoin					Ongoing
Potential barriers to achieving objective									
Description of barrier							Mitig	ating Actions	
changing priorities for groups, single action	then hibrernate								
Impact on the customer/end user									
•	the customer/end user of	f carrying ou	It the activity in	your service pla	n				
Please highlight the anticipated impact on t	the customer/end user o	f carrying ou	it the activity in	your service pla	n				
Please highlight the anticipated impact on t Partners / interdependencies						e. If referring to a	nother council s	ervice, please include	the name of the team and
Please highlight the anticipated impact on t						e. If referring to a	nother council s	ervice, please include	the name of the team and
Please highlight the anticipated impact on t Partners / interdependencies Highlight any interdependencies where othe						e. If referring to a	nother council s	ervice, please include	the name of the team and
Please highlight the anticipated impact on t Partners / interdependencies Highlight any interdependencies where othe				d to the delivery	of this objective				the name of the team and
Please highlight the anticipated impact on t Partners / interdependencies Highlight any interdependencies where othe department.				d to the delivery	of this objective Dition link (selection				
Please highlight the anticipated impact on t Partners / interdependencies Highlight any interdependencies where othe department. Service Objective 2	er council services or par			d to the delivery Corporate Amb corporate amb	of this objective bition link (selec itions	t from drop dow			
Please highlight the anticipated impact on t Partners / interdependencies Highlight any interdependencies where othe department.	er council services or par			d to the delivery Corporate Amb corporate amb Create a great	of this objective bition link (selec itions place to grow up	and live in			
Please highlight the anticipated impact on t Partners / interdependencies Highlight any interdependencies where othe department. Service Objective 2	er council services or par			d to the delivery Corporate Amb corporate amb Create a great Maintain a clea	of this objective Dition link (selec itions place to grow up n and safe envir	and live in			
Please highlight the anticipated impact on t Partners / interdependencies Highlight any interdependencies where othe department. Service Objective 2 Canons House & Grounds Restora	er council services or par			d to the delivery Corporate Amb corporate amb Create a great Maintain a clea	of this objective bition link (selec itions place to grow up	and live in			
Please highlight the anticipated impact on t Partners / interdependencies Highlight any interdependencies where othe department. Service Objective 2 Canons House & Grounds Restora Performance Measures	er council services or par			d to the delivery Corporate Amb corporate amb Create a great Maintain a clea	of this objective Dition link (selec itions place to grow up n and safe envir	and live in			
Please highlight the anticipated impact on t Partners / interdependencies Highlight any interdependencies where othe department. Service Objective 2 Canons House & Grounds Restora	er council services or par			d to the delivery Corporate Amb corporate amb Create a great Maintain a clea	of this objective Dition link (selec itions place to grow up n and safe envir	and live in			
Please highlight the anticipated impact on t Partners / interdependencies Highlight any interdependencies where othe department. Service Objective 2 Canons House & Grounds Restora Performance Measures Indicator	er council services or par ation Project	tner organis	sations are linked	d to the delivery Corporate Amb corporate amb Create a great Maintain a clea Bridge the gap	of this objective bition link (selective itions place to grow up in and safe envir and reduce ineq	and live in ronment ualities	vn) - each objec	tive should contribute	e to at least one of the council's
Please highlight the anticipated impact on t Partners / interdependencies Highlight any interdependencies where othe department. Service Objective 2 Canons House & Grounds Restora Performance Measures	er council services or par ation Project	tner organis	sations are linked	d to the delivery Corporate Amb corporate amb Create a great Maintain a clea Bridge the gap	of this objective bition link (selective itions place to grow up in and safe envir and reduce ineq	and live in ronment ualities	vn) - each objec	tive should contribute	e to at least one of the council's
Please highlight the anticipated impact on t Partners / interdependencies Highlight any interdependencies where othe department. Service Objective 2 Canons House & Grounds Restora Performance Measures Indicator	er council services or par ation Project 2020/21 Actual	tner organis	2021/22 Target	d to the delivery Corporate Amb corporate amb Create a great Maintain a clea Bridge the gap	of this objective pition link (selection itions place to grow up n and safe envir and reduce inection 2023/24 Target	and live in conment ualities 2024/25 Target	vn) - each objec	tive should contribute	e to at least one of the council's
Please highlight the anticipated impact on t Partners / interdependencies Highlight any interdependencies where othe department. Service Objective 2 Canons House & Grounds Restora Performance Measures Indicator n/a Projects / key activities to support the obj	er council services or par ation Project 2020/21 Actual jective (provide a brief de	tner organis	2021/22 Target	d to the delivery Corporate Amb corporate amb Create a great Maintain a clea Bridge the gap	of this objective pition link (selection itions place to grow up n and safe envir and reduce inection 2023/24 Target	and live in conment ualities 2024/25 Target	vn) - each objec 2025/26 Target e objective)	tive should contribute	e to at least one of the council's Polarity
Please highlight the anticipated impact on t Partners / interdependencies Highlight any interdependencies where othe department. Service Objective 2 Canons House & Grounds Restora Performance Measures Indicator n/a Projects / key activities to support the obje Project / activity name	er council services or par ation Project 2020/21 Actual jective (provide a brief de Description	RAG escription oj	ations are linked 2021/22 Target	d to the delivery Corporate Amb corporate amb Create a great Maintain a clea Bridge the gap 2022/23 Target cey pieces of wor	of this objective pition link (selective itions place to grow up in and safe envir and reduce ineq 2023/24 Target k that will enable	and live in conment ualities 2024/25 Target le you to meet th	vn) - each objec	tive should contribute Frequency	e to at least one of the council's Polarity Proposed end date
Please highlight the anticipated impact on t Partners / interdependencies Highlight any interdependencies where othe department. Service Objective 2 Canons House & Grounds Restora Performance Measures Indicator n/a Projects / key activities to support the obj	er council services or par ation Project 2020/21 Actual jective (provide a brief de	RAG escription oj	ations are linked 2021/22 Target	d to the delivery Corporate Amb corporate amb Create a great Maintain a clea Bridge the gap 2022/23 Target cey pieces of wor	of this objective pition link (selective itions place to grow up in and safe envir and reduce ineq 2023/24 Target k that will enable	and live in conment ualities 2024/25 Target le you to meet th	vn) - each objec 2025/26 Target e objective)	tive should contribute	e to at least one of the council's Polarity Proposed end date
Please highlight the anticipated impact on t Partners / interdependencies Highlight any interdependencies where othe department. Service Objective 2 Canons House & Grounds Restora Performance Measures Indicator n/a Projects / key activities to support the obje Project / activity name	er council services or par ation Project 2020/21 Actual jective (provide a brief de Description	RAG escription oj	2021/22 Target	d to the delivery Corporate Amb corporate amb Create a great Maintain a clea Bridge the gap 2022/23 Target cey pieces of wor	of this objective oition link (selective itions place to grow up in and safe envir and reduce inection 2023/24 Target ck that will enable ions. Market Te	and live in conment ualities 2024/25 Target le you to meet th	vn) - each objec 2025/26 Target e objective)	tive should contribute Frequency	e to at least one of the council's Polarity Proposed end date

Project / activity 4												
		Finalise site management and maintenance						Jan-22 Mar				
Project / activity 5		Cafe	e letting. Market	Testing underw	ау			Jan-22		Mar-22		
Potential barriers to achieving objective												
Description of barrier							Mitigo	ating Actions				
Stakeholder involvement							Consultatio	on & participation				
Funding constraints via NLHF							Ongoing r	eview with NLHF				
Impact on the customer/end user												
Comprehensive improvement of the open	space and historical house	e, including i	new playground,	a new cafe, edu	cational/museu	m provisions and	l access to Cano	ns House.				
Partners / interdependencies												
Various community partners & stakehold	ers which are being expan	ded and prog	gressed by the Co	ommunity Enga	gement Officer;	National Lottery	Heritage Fund a	nd National Lottery Co	ommunity Fund.			
Service Objective 3				Corporate Amb corporate amb	•	t from drop dow	n) - each objec	tive should contribute	to at least one of the cou	ncil's		
Upgrading Outdoor Water Play	Facilities			Create a great place to grow up and live in								
				Maintain a clean and safe environment								
Performance Measures												
Indicator	2020/21 Actual	RAG	2021/22 Target	2022/23 Target	2023/24 Target	2024/25 Target	2025/26 Target	Frequency	Polarity			
n/a												
Projects / key activities to support the o	bjective (provide a brief de	escription of	[:] any projects / k	ey pieces of wor	k that will enabl	le you to meet th	e objective)					
Project / activity name	Description						Proposed start	date	Proposed end date			
Project / activity 1			nd install Wimble		<u> </u>			May-23		Mar-24		
				c	سالملمص ماريام اممر	ng pools		May-22		Mar-23		
Project / activity 2	Procure and i	nstall a repla	acement program	mme for traditio	nai style paddiir	ig pools				With 25		
Potential barriers to achieving objective		nstall a repla	acement program	nme for traditio	nai style paddiir					Widi 25		
		nstall a repl	acement program		nai style paddiir		Mitigo	ating Actions				
Potential barriers to achieving objective Description of barrier		nstall a repl	acement program	mme for traditio	nai style paddiir		Mitigo					
Potential barriers to achieving objective Description of barrier Impact on the customer/end user							Mitigo					
Potential barriers to achieving objective Description of barrier Impact on the customer/end user Improved outdoor water play facilities in a				nme for traditio			Mitigo					
Potential barriers to achieving objective Description of barrier Impact on the customer/end user Improved outdoor water play facilities in a Partners / interdependencies	our parks; greater enjoym						Mitigo					
Potential barriers to achieving objective Description of barrier Impact on the customer/end user Improved outdoor water play facilities in a	our parks; greater enjoym						Mitigo					
Potential barriers to achieving objective Description of barrier Impact on the customer/end user Improved outdoor water play facilities in a Partners / interdependencies	our parks; greater enjoym				ition link (selec			nting Actions	to at least one of the cou			
Potential barriers to achieving objective Description of barrier Impact on the customer/end user Improved outdoor water play facilities in Partners / interdependencies Parks friends groups; relevant Ward Merr Service Objective 4	our parks; greater enjoyme			Corporate Amb corporate amb	ition link (selec	t from drop dow		nting Actions	to at least one of the cou			
Potential barriers to achieving objective Description of barrier Impact on the customer/end user Improved outdoor water play facilities in Partners / interdependencies Parks friends groups; relevant Ward Mem	our parks; greater enjoyme			Corporate Amb corporate amb Maintain a clea	ition link (selec	t from drop dow		nting Actions	to at least one of the cou			
Potential barriers to achieving objective Description of barrier Impact on the customer/end user Improved outdoor water play facilities in Partners / interdependencies Parks friends groups; relevant Ward Merr Service Objective 4	our parks; greater enjoyme			Corporate Amb corporate amb Maintain a clea	ition link (selec itions n and safe envir	t from drop dow		nting Actions	to at least one of the cou			
Potential barriers to achieving objective Description of barrier Impact on the customer/end user Improved outdoor water play facilities in Partners / interdependencies Parks friends groups; relevant Ward Merr Service Objective 4	our parks; greater enjoyme			Corporate Amb corporate amb Maintain a clea Create a great (ition link (selec itions n and safe envir	t from drop dow		nting Actions	to at least one of the cou			
Potential barriers to achieving objective Description of barrier Impact on the customer/end user Improved outdoor water play facilities in Partners / interdependencies Parks friends groups; relevant Ward Merr Service Objective 4 Arboricultural Services Review	our parks; greater enjoyme			Corporate Amb corporate amb Maintain a clea Create a great (ition link (selec itions n and safe envir	t from drop dow		nting Actions	to at least one of the cou			
Potential barriers to achieving objective Description of barrier Impact on the customer/end user Improved outdoor water play facilities in of Partners / interdependencies Parks friends groups; relevant Ward Mem Service Objective 4 Arboricultural Services Review of Performance Measures Indicator Number of street trees planted	our parks; greater enjoymen obers. & Restructure	ent for child	ren.	Corporate Amb corporate amb Maintain a clea Create a great p Select	ition link (selec itions n and safe envir place to grow up	t from drop dow onment o and live in	n) - each object	ting Actions				
Potential barriers to achieving objective Description of barrier Impact on the customer/end user Improved outdoor water play facilities in of Partners / interdependencies Parks friends groups; relevant Ward Mem Service Objective 4 Arboricultural Services Review of Performance Measures Indicator	our parks; greater enjoyme abers. & Restructure 2020/21 Actual	ent for child	2021/22 Target	Corporate Amb corporate amb Maintain a clea Create a great p Select 2022/23 Target	bition link (select itions n and safe envir blace to grow up 2023/24 Target	t from drop dow onment o and live in 2024/25 Target	/n) - each object 2025/26 Target	tive should contribute	Polarity			
Potential barriers to achieving objective Description of barrier Impact on the customer/end user Improved outdoor water play facilities in Partners / interdependencies Parks friends groups; relevant Ward Merr Service Objective 4 Arboricultural Services Review of Performance Measures Indicator Number of street trees planted % of tree works commissions completed	our parks; greater enjoymenter obers. & Restructure 2020/21 Actual 328 94	ent for childa RAG Green Green	2021/22 Target 240 86%	Corporate Amb corporate amb Maintain a clea Create a great Select 2022/23 Target 245 87%	ition link (selections) n and safe envirolace to grow up 2023/24 Target 250 88%	t from drop dow onment o and live in 2024/25 Target 255 89%	2025/26 Target 260 90%	tive should contribute Frequency Annually	Polarity Within a range			
Potential barriers to achieving objective Description of barrier Impact on the customer/end user Improved outdoor water play facilities in Partners / interdependencies Parks friends groups; relevant Ward Merr Service Objective 4 Arboricultural Services Review & Performance Measures Indicator Number of street trees planted % of tree works commissions completed within SLA (30 working days)	our parks; greater enjoymenter obers. & Restructure 2020/21 Actual 328 94	ent for childa RAG Green Green	2021/22 Target 240 86%	Corporate Amb corporate amb Maintain a clea Create a great Select 2022/23 Target 245 87%	ition link (selections) n and safe envirolace to grow up 2023/24 Target 250 88%	t from drop dow onment o and live in 2024/25 Target 255 89%	2025/26 Target 260 90%	tive should contribute Frequency Annually Quarterly	Polarity Within a range			

Project / activity 2		Enhar	ncement to tree	planting program	mme		Apr-22 ongo			
Project / activity 3		Evaluatio	n of Tender subn	nissions for Arb	Contract			Jan-2.	2 Jan-22	
Project / activity 4			Mobilisation of	new Contract						
Potential barriers to achieving objective										
Description of barrier							Mitig	ating Actions		
Impact on the customer/end user										
Customers will experience a more obviously	cyclical pattern to the n	nanagemen	t of the street tre	ee stock in their	neighbourhoods					
Partners / interdependencies										
Barkland Tree Specialists (our current tree m	nanagement contractor,	; Borough T	ree Wardens; W	ard Councillors.						
							·			
Service Objective 5				Corporate Am corporate amb	•	t from drop dov	vn) - each objeo	tive should contribut	te to at least one of the council's	
						and live in				
Service Commercialisation				Create a great	place to grow up	and live in				
Performance Measures	1		1		1	[i			
Indicator	2020/21 Actual	RAG	2021/22 Target	2022/23 Target	2023/24 Target	2024/25 Target	2025/26 Target	Frequency	Polarity	
Number of outdoor event-days in parks	299	Green	200	200	220	230	250	Quarterly	Within a range	
Income from outdoor events in parks	609,153	Green	550,000	560,000	570,000	580,000	580,000	Quarterly	Within a range	
Projects / key activities to support the obje	ective (provide a brief d	escription o	f any projects / k	ey pieces of wo	rk that will enab	le you to meet th	e objective)			
Project / activity name Project / activity 1	Description						Proposed star	t date	Proposed end date	
Project / activity 1	Membe	er approval	of commercial a	pproach surrour	nding large event	ts	Apr-22		Ongoing	
Project / activity 2			nd roll out of con				Apr-22		01/04/2023 review	
Project / activity 3	Implementation an	d continued	l rollout of new e services who		system Artifax -	look at other	Jan-22		Ongoing	
Project / activity 4	Con	sider leasing	sites to private		ng-term lease		Apr-22		Ongoing	
Project / activity 5			ther assets withi			ndors	Apr-22		Ongoing	
Potential barriers to achieving objective				1 / 0						
Description of barrier							Mitig	ating Actions		
0	ngoing Government					Ensure events a	re passed by SA	G so they can go ahe	ad where possible	
Senior managers/memb	ers may not approve co	mmercial s	trategy		P	aper written to p	resent to Memi	bers to get buy in for a	commercial strategy	
Demand for our spaces may not come to		ion, sites no	t being fit for pu	rpose, Con		ur sites against o	our competitors		ppealing to events organisers - flag any	
	infrastructure etc.)					ureus	s where develop	intent / investment is i	neeueu	
Impact on the customer/end user										
Increased number of activities and events in	our green spaces - imp	roved well-b	eing. Large even	nts can have a p	ositive impact or	local businesses	in the surround	ding areas (increased	footfall).	
Partners / interdependencies										
Prior to restructure, Support needed from lei	-		-		ss - e.g. manage	enquiries, proce	ss applications,	invoice, conduct safe	ty checks, SAG, review paperwork and	
refund deposit. Support needed From IDV to	carry out site inspection	ns, ground r	epair and mainte	enance of sites.						
Service Objective 6				Corporato Am	hitign link (sales	t from dron dow	(n) oach obio		te to at least one of the council's	
Service Objective 6						t from arop dov	vn) - each objec	ctive should contribut	te to at least one of the council's	
				corporate amb	ntions					

Phase C, Lot 2 contract manageme	ent review			Maintain a clean and safe environment								
				Create a great	place to grow up	and live in						
				Continuously in	nprove							
Performance Measures												
Indicator	2020/21 Actual	RAG	2021/22 Target	2022/23 Target	2023/24 Target	2024/25 Target	2025/26 Target	Frequency	Polarity			
parks & dreen spaces dood or verv dood	No residents survey in 2020/21	Does Not Apply	78%	79%	80%	81%	82%	Biennially	High			
Young people's % satisfaction with parks & green spaces (ARS)	No residents survey in 2020/21	Does Not Apply	86%	87%	88%	89%	90%	Biennially	High			
Number of Green Flag Awards	6	Green	7	7	7	7	7	Annually	High			
Average Performance Quality Score (Grounds Maintenance Standards Overall)	4.94	Green	4.9	4.9	4.9	4.9	4.9	Quarterly	Within a range			
Average Performance Quality Score (Grass Verge Standards)	4	Red	4.5	4.5	4.5	4.5	4.5	Quarterly	Within a range			
Average Performance Quality Score (Litter & Cleansing Standards)	5	Green	4.95	4.95	4.95	4.95	4.95	Quarterly	High			
Projects / key activities to support the obje	ctive (provide a brief de	scription of	any projects / k	ev pieces of wor	k that will enab	le vou to meet th	ne objective)					
	Description		· · · ·			•	Proposed start	t date	Proposed end date			
Project / activity 1	Implementation of n	ew inspectio	on regime of str Tea	0 1	oarks by Neighbo	ourhood Client		Nov-21	Ongoin			
Project / activity 2		Parks As	set Audit by Par	ks Development	t Team			Dec-21	Apr-2			
Project / activity 3												
Potential barriers to achieving objective												
Description of barrier							Mitig	ating Actions				
Lack of investment in existing & new facilities	s & assets					Annual cap	ital investment p	programme in parks &	open spaces			
Unsatisfactory contractor performance						Ej	fective contract	performance monitor	ing			
Ineffective contract performance manageme	nt					Allocate &	& deploy adequa	te contract monitoring	resources			
Impact on the customer/end user												
Please highlight the anticipated impact on th	e customer/end user of	carrying ou	t the activity in	your service plaı	n.							
Partners / interdependencies												
Highlight any interdependencies where other	council services or part	ner organis	ations are linke	d to the deliverv	of this objective	. If referring to g	nother council s	ervice, please include i	the name of the team and			

People

The Public Space Division is undergoing a transformational change across all areas and will be underpinned by a divisional restructure. Our staff are our greatest asset we will regularly review Smarter workign arrangements to ensure that staff are empowered to do their jobs in a way that can be flexible enough to meet their work-life balance requirements while ensuring that service delivery is not hampered in any way.

The focus of this is to ensure that we build greater resilience and flexibility in the service, along with identifying any skills gaps which may be identified and relevant training and development support provided to staff and Teams where appropriate. Both in house (where possible) and external training accessed (where required).

Technology

Over the last year, the IT provision and support has improved a great deal, allowing for greater flexibility and connectivity to support home working (Smart Working). The current systems however, are designed to support desk-based staff and are not suited to work undertaken in the field. The CRM system has limited capability for reporting some Parks and Tree issues online, however this is not user friendly and not fully integrated. This results in a high-level of transactions being undertaken manually and many service users emailing team members directly.

The service is currently testing the Fix My Street pro application which will enable both residents and client officers to log service requests in real time support by GPS location pins to identify the exact location of the service request. In addition to this functionality any new application will be required to integrate directly with our own CRM system along with providing the management team with service reports, heat maps and response time summaries.

It is highly likely that working from home will become a much larger feature of working for London Borough of Merton, and the team are working within the wider SMARTER working framework, meaning officers are field based, home workers or office based. This flexibility will allow officers to carry out site visits and inspections as well as carry out effective in-person and virtual meetings with colleagues and stakeholders.

Training on the full capabilities of the current systems and any new systems will be required to ensure the efficacy of the Team.

Service improvement

The restructure will provide a business and development function which will aid in customer service, reporting, documenting and project management functions which will increase efficiency and efficacy of the service.

A new operating model and reporting for contract monitoring inspections of parks (in addition to PQMS inspections) has already been positively received and there is scope to develop and increase this across additional elements of the contract.

There is a distinct lack of technology integration involved within the Idverde contract (excluding the PQMS system). A software package is required to coordinate, monitor and control the way instruction and communication is shared between ourselves and idverde. At present all communication is via email which doesn't assist with continuity or efficiency.

Financial Summary - Greenspaces

Covid-19 has severely impacted on the section's ability to generate income, namely events income.

The section has continuing budget pressures in relation to P&D income within certain parks, and the cyclical nature of arboricultural work. The contractual Annual Review process of the grounds maintenance contract also has the potential to create future budget pressures.

A 50% reduction to the grant for Deen City Farm has been built into the MTFS.

	DEP	ARTMENTAL	BUDGET AN	ID RESOURCE	ES			
Revenue £'000s	Final Budget 2020/21	Actual 2020/21	Budget 2021/22	Forecast Variance 2021/22 P8	Budget 2022/23	Budget 2023/24	Budget 2024/25	Budget 2025/26
Expenditure	4,259	4,886	4,648	66	5,025	5,071	5,111	5,156
Employ	477	526	465	30	467	467	467	468
Premi	636	693	612	(3)	927	937	945	954
Transp	35	12	16	(4)	16	16	16	17
Supplies Services	308	269	313	(10)	318	323	327	332
3rd party payments	2,041	2,186	2,081	53	2,133	2,164	2,192	2,223
Transfe yments	0	í l	0		108	108	108	108
Support services	426	483	445		339	339	339	339
Depreciation	336	717	716		716	716	716	716
Revenue £'000s	Final Budget 2020/21	Actual 2020/21	Budget 2021/22	Forecast Variance 2021/22 P8	Budget 2022/23	Budget 2023/24	Budget 2024/25	Budget 2025/26
Income	2,392	2,080	2,369	(145)	2,443	2,443	2,443	2,443
Government grants	8	8	8		8	8	8	8
Reimbursements	423	637	400		400	400		400
Customer & client receipts	1,961	1,435	1,961	(20)	2,036	2,036	2,036	2,036
Recharges	┫┦	ļJ	 '	┨─────┨				
Reserves		jJ	 	┝─────┤				
Council Funded Net Budget	1,867	2,806	2,279	(79)	2,582	2,627	2,667	2,713
Capital Budget £'000s	Final Budget 2020/21	Actual 2020/21	Budget 2021/22	Forecast Variance 2021/22 P8	Budget 2022/23	Budget 2023/24	Budget 2024/25	Budget 2025/26
Parks Investment		1,562	1,162	(76)	1,168	550	300	300

	S	Service Plan for : Pro	perty	
Service Manager:	Jacquie Denton	Cabinet Membe	r: Tobin Byers	
Peer review date:	01/12/2020	Name of peer:	Graham Close	
Date created:		Date of next re	iew: Oct-22	
		Overview of the service		
Pr	ovide a brief overview of your service and the ou	itcomes it seeks to provide for residents/servi	e users, including any statutory	duties that impacts on this
 To ensure that all p 	roperty transactions provide value for money an	d comply with statute.		
 To maintain an accu 	rate record of the property assets of the council	I and to provide asset valuations to support t	ne council's accounts (Section 1	51).
 To manage the court 	ncils commercial property portfolio to maximise	income, managing the council's asset base to	ensure that it has the accomm	odation necessary to support its services at a
standard it can afford				
	ation, deal with occupation of council land by Gy		e timely advice to the Property	Asset Management Board to deliver a
	ty sales to maximise capital receipts and acquisi	-		
	Bid - to manage applications for community ass	•		
	y available list of property assets as required by t		-	
	pecialisms, and most significantly driving econor	mic development and regeneration through (loser working with Future Mert	con. This may impact on the timing of sales and
capital receipts.				
Objectives:				
•	uations to timetable agreed with Director of Cor	norata Sanvicas		
	of non-operational property to maximise revenue			
	perational property to ensure the council has the		nlan	
	ncome by letting vacant property		plan	
	ce to inform regeneration projects			
	nged to support objectives			
		Merton's ambitions		
It is important that th	ne activity in your service plan has a clear link to a			ons when developing your plan and ensure that
		activity and projects are matched against	hem:	
	Sup	oport our most vulnerable residents	of all ages	
		Maintain a clean and safe environ	ment	
		Create a great place to grow up and	live in	
		Build resilient communities	-	
			lition	
		Bridge the gap and reduce inequa	IILIES	
		Continuously improve		
		What do we need to do?		

Merto	The Mert	The Merton Story		
Customer Insight	Data and intelligence	National / Regional policy implications	Working to be London's Best Council	
The service has two categories of customers. The first are internal and comprise of the Council and its departments. The second are external and comprise the residents and businesses/commercial tenants of the borough and Merton and Sutton Joint Cemetery Board. The satisfaction of external customers is monitored upon tenancy change. The satisfaction of internal customers was sought through a satisfaction survey in January 2018 (30% return). All returns confirmed internal customers were satisfied or better and the survey will be repeated next year subject to any restrictions from Covid 19. Consideration will be given to whether there are areas of this service which require Equalities Analysis Assessments.	It is unlikely that the demand for this service will change unless the council disposes of its property and this seems very unlikely. There remains a possibility that the Weir Road industrial estate will be lost to accommodate Cross Rail 2 but this risk seems to be reducing. The requirement for asset valuations for the Council's annual accounts is expected to be maintained as is the need for an officer to confirm that the council's property transactions achieve best value.	There is no national or regional policy that may be applicable to this service. Covid 19 has had limited impact as the council owns little property that has suffered from the restrictions required to fight the pandemic. Officers are working from home satisfactorily and this is unlikely to change.	Through review of its property assets the service will seek to ensure that the counci commercial estate is performing to its be and maximising the supply of revenue inco to the council. Through customer satisfacti- surveys we will continue to provide the be quality service. By providing public access plans of the council's land ownership throu Merton Maps and council property that is the market and information on access to details of private landownership through t land Registry and applications for Assets of Community Value through the Council's website the team contributes to the long te recovery and Modernising Merton Programme.	

Where are we now?									
Objectives from the last service plan refresh:	Progress made against objectives:	Close / carry forward?							
Complete Asset Valuations to timetable agreed with Director of Corporate Services.	Annual objective. Objective met. Valuations completed and supplied to Finance by 31st March 2020. Asset Valuations for 31st March 2021 have been completed and supplied to Finance by th eagreed date. Work is now progressing for 31 March 2022 Asset valuations.	Carry forward							
Implement review of non-operational property to maximise revenue income.	Objective met. Review completed December 2018.	Close							
Critically examine operational property to ensure the council has the minimum necessary to support the business plan.	Objective not met as impact of Covid 19 prevented departments confirming their property needs to the Corporate Property Officer by June 2020 as Asset Management Plan requires.	Carry forward							
Maximise revenue income by letting vacant property.	Objective met. Vacancy rate 1%.	Carry forward							
Provide timely advice to inform regeneration projects.	Objective met. The team continue to provide advice as required.	Carry forward							
Ensure team is arranged to support objectives.	Team is now almost totally committed to Asset Valuations. The reduced team is just managing to support objectives however this is not sustainable and additional resource is required to assist with the work of the three retired team members. With the retiremement of the Property Managment & Review Manger the resource of the section has been further depleted. Whilst th eremaining three members of the team are working hard to meet objectives it is not going to be posible to deal with all matters required.	Carry forward							

				will we get th						
Try to limit this to no more than around 5-7					• •				ong with the reasons for	
	and implications of th	he change. V	Vhen you review	this, look for op	oportunities, insi	ghts, or risks tha	t have emerged.			
Service Objective 1				-		•	vn) - each objec	tive should contribute	e to at least one of the	
				council's corp	orate ambitions					
Maximise occupation of commerc	ial property owne	d by the o	council.	Continuously i	mprove					
Performance Measures										
Indicator	2020 / 21 Actual	RAG	2021/22 Target	2022/23 Target	2023/24 Target	2024/25 Target	2025/26 Target	Frequency	Polarity	
% Vacancy rate of property owned by council	1%	Green	3%	3%	3%	3%		Quarterly	Low	
Projects / key activities to support the obje	ctive (provide a brief d	escription of	any projects / k	ey pieces of woi	rk that will enabl	le you to meet th	e objective)			
Project / activity name	Description						Proposed star	t date	Proposed end date	
Project / activity 1										
Project / activity 2										
Potential barriers to achieving objective										
Description of barrier							Mitigating A	Actions		
	Fall in demand					Maintain condit	ion of estate and	l wide use clauses in le	eases	
Failure to	comply with EPC regul	ation				I	nvest to ensure	compliance		
Impact on the customer/end user										
Maximises income and employment.										
Partners / interdependencies										
Corporate Services/Facilities Management su	upport.									
Service Objective 2				-	bition link (seled orate ambitions	ct from drop dov	vn) - each objec	tive should contribute	e to at least one of the	
Maximise council income from co	mmercial propert	y		Continuously improve						
Performance Measures				•						
Indicator	2020 / 21 Actual	RAG	2021/22 Target	2022/23 Target	2023/24 Target	2024/25 Target	2025/26 Target	Frequency	Polarity	
% debt owed to LBM by commercial tenants								Quarterly	Low	
including businesses	4.18	Green	7.5	7.5	7.5	7.5				
Projects / key activities to support the obje	ctive (provide a brief d	escription of	any projects / k	ey pieces of wor	rk that will enabl	le you to meet th				
Project / activity name	Description						Proposed star	t date	Proposed end date	
Project / activity 1										
Project / activity 2										
Potential barriers to achieving objective										
Description of barrier							Mitigating A	Actions		
Fall in market							Prompt recove	ery action		
Impact on the customer/end user										
Maximised income to the council.										

Property Asset Valuations Projects / key activities to support the objectiv		or inclusio	on within	•	orate ambitions	t from drop dow	n) - each object	ive should contribu	ite to at least one of
Valuation of property assets owned l council's accounts Performance Measures Indicator 200 Property Asset Valuations Projects / key activities to support the objectiv	20 / 21 Actual	1	on within	council's corp	orate ambitions	t from drop dov	vn) - each object	ive should contribu	ite to at least one of
Council's accounts Performance Measures Indicator 202 Property Asset Valuations Projects / key activities to support the objective	20 / 21 Actual	1	on within	•					
Council's accounts Performance Measures Indicator 202 Property Asset Valuations Projects / key activities to support the objective	20 / 21 Actual	1	on within	Statutory requ	uirement				
Performance Measures ndicator 202 Property Asset Valuations Projects / key activities to support the objective		PAG							
ndicator 202 Property Asset Valuations Projects / key activities to support the objectiv		PAG							
Property Asset Valuations Projects / key activities to support the objectiv		PAG							
Projects / key activities to support the objectiv	325	NAG	2021/22 Target	2022/23 Target	2023/24 Target	2024/25 Target	2025/26 Target	Frequency	Polarity
		Green	150	150	150	150		Annually	High
Project / activity name De	e (provide a brief de	escription of	any projects / k	ey pieces of wo	ork that will enab	e you to meet th	e objective)	-	
	scription						Proposed start	date	Proposed end da
Project / activity 1		Instruct	DVS to complete	e specialised va	luations		01.10.2021		31.03.2022
Potential barriers to achieving objective									
Description of barrier							Mitigating A	ctions	
oss and/or reduction of staff resource						Exercise, mai	nagerial support	, mental health supp	port
mpact on the customer/end user				<u> </u>					
Completion of council's annual accounts.									
Partners / interdependencies									
inance in providing timely and clear instruction	15.								
Service Objective 4				-	nbition link (seleo oorate ambitions	t from drop dow	n) - each object	ive should contribu	ite to at least one of t
Maximise rental income from counci	l owned comm	ercial pro	perty	Continuously	improve				
Performance Measures		•	. ,						
ndicator 202	20 / 21 Actual	RAG	2021/22 Target	2022/23 Target	2023/24 Target	2024/25 Target	2025/26 Target	Frequency	Polarity
Number of completed rent reviews	6	Red	70	70	35	35		Quarterly	Low
Projects / key activities to support the objectiv	e (provide a brief de	escription of	any projects / k	ey pieces of wo	ork that will enab	e you to meet th	e objective)		•
Project / activity name De	scription						Proposed start	date	Proposed end da
Project / activity 1	-						-		· ·
Project / activity 2									
Potential barriers to achieving objective							+		•
Description of barrier							Mitigating A	ctions	
Due to difficulties experienced by tenants cause	d by Covid 10 Post	reviews how	e not been activ		Reviews will be	commenced who	en the commerc	ial situation improve	es and resource allow
pursued. Reduced resource of the section has a									
mpact on the customer/end user									

Service Objective 5	Corporate Ambition link (select from drop down) - each objective should contribute to at least one of the council's corporate ambitions												
Increase receipt of capital	crease receipt of capital					Continuously improve							
Performance Measures													
Indicator	2020 / 21 Actual	RAG	2021/22 Target	2022/23 Target	2023/24 Target	2024/25 Target	2025/26 Target	Frequency	Polarity				
n/a													
								Select	Select				
Projects / key activities to support	r t the objective (provide a brief	description o	of any projects / k	ey pieces of wor	rk that will enab	le you to meet th	ne objective)						
Project / activity name	Description						Proposed start date		Proposed end date				
Project / activity 1			Title reports	on each site			01/12/2020 31/03/						
Project / activity 2	Confirm	ation of dev	elopment opport	unity to maximi	se value on each	n site		31/03/2022					
Project / activity 3			Secure marke	ting resource				31/03/2022					
Potential barriers to achieving ob	jective												
Description of barrier							Mitigating A	ctions					
Insufficient resource within property team				Secure additional resource									
Insufficient resource within prope													
Insufficient resource within prope Impact on the customer/end use	r												
Impact on the customer/end use Increased capital resource to Cou													
Impact on the customer/end use													

People

The section contains three staff and three unfilled posts. The Interim Section Head/Property Management and Review Manager, one Estates Surveyor and one Administration Assistant. The critical need for the section is to expand the staff resource as at present the work of the section is almost totally dominated by the production of Asset Valuations and the demand for this service is unlikely to reduce. The result is that all of the other responsibilities of this service cannot be delivered to the standard required by London's Best Council and the strategic function of the section and especially the generation of income through rent reviews and lease renewals of commercial property has not been able to be progressed. The attempt by the existing staff to complete all of the demands upon its service has led to increased stress and concern over their wellbeing. In addition, the lack of staff resource has led to the increasing use of consultants that has increased the cost to the council. It is vital that the section is expanded to provide a dedicated valuation/disposal team plus estates team to deal with the very many estates management issues plus lettings, lease renewals and rent reviews. Until such time as the section is expanded with permanent staff it is intended to employ two temporary chartered surveyors on fixed term contracts to deal with the back log of rent reviews and lease renewals.

Technology

Following the pandemic and the implementation of working from home, the section all use Council laptops. The section use and need the following information assets: BCIS online, Tman, E5, Electronic file, IPF data base Merton Maps. The IPF system has been reprocured to expand its use to Finance and Facilities Management. There are no future business needs that require a change in technology although there will be a need for more lap tops if the team is expanded plus Ipads that could be of benefit to any new staff. Scanning the paper records has been completed of old files but it would be helpful if this could be continued to scan data received post 2015 when the previous exercise was carried out and to keep up to date.

Service improvement

The main processes relate to ownership of land, the maintenance of the record of land ownership of the Council, the granting of leases, settlement of rent reviews and the collection of rent and service charges. In addition the team manage applications for the listing of property as community assets and the removal of unauthorised occupations of Council land. The main issue is staff resource not process, although it would be beneficial if E5 could be better directed to rent collection and we did not need to instruct Transactional Services on every property every time rent is due to be collected (quarterly, annually and monthly) and we could interrogate E5 to confirm what had been charged previously. There is no appetite from other authorities to share services and LEAN reviews have confirmed that our processes are operating effectively subject to previous comments. Budgets, invoices checked and reports could identify addresses rather than debtors.

Agreed saving to be introduced from 2022/23 related to increased service tenancy income. DEPARTMENTAL BUDGET AND RESOURCES 2022/23 Expenditure 2022/23 Income Forecast Final Budget Actual Budget 2023/24 Budget 2024/25 Budget 2025/26 Budget Budget Revenue £'000s Variance 2020/21 2020/21 2021/22 2022/23 2021/22 P8 Expenditure 2,374 2,795 2,714 2,786 283 2,772 2,780 2,787 Employees 303 235 312 (117) 314 314 314 314 remises 276 280 279 224 286 290 293 298 ransport Employees 1 1 (1) 1 Supplies & Services 226 177 171 174 166 169 173 17 Premises 3rd party payments 0 0 Transfer payments 0 0 Transport Customer & client receipts Support services 452 460 507 492 494 495 496 Depreciation 1.171 1.513 1.513 1.513 1.513 1.513 1.513 Supplies & Services Recharges Forecast Final Budget Actual Budget Budaet Budaet Budget Budaet Revenue £'000s Variance 2025/26 Support services 2020/21 2021/22 2022/23 2023/24 2024/25 2020/21 2021/22 P8 5,477 5,786 5,466 5,552 5,560 5,568 5,576 Income Depreciation Government grants 0 Reimbursements 0 0 Customer & client receipts 5,288 4,913 4.961 4,985 4.985 4,985 4,985 Recharges 516 498 553 567 575 583 591 Reserves Capital Funded (3.072) (2.781 (3.103) (2.68 (2.78 (2.781 (2.781) Capital But £'000s Forecast Final Budget Actual Budget Budget Budget 2023/24 Budget 2024/25 Budget 2025/26 Summary of major budget etc. changes Variance 2020/21 2020/21 2021/22 2022/23 2021/22 P8 apital Worles 2022/23 ENV2021-07 = (£100k) - Increase residential (former Service tenancies) rental income. N 2023/24 103 0 ENV2022-23 08 = (£50k) rent income review 2024/25 2025/26

Financial Summary - Property Management & Review

		Service Plan for : Regulato	ory Services Partnership
	Service Manager:	Nick Steevens	Cabinet Member:
	Peer review date:		Name of peer:
	Date created:	Nov-21	Date of next review:
		Overview of the	he service
		Provide a brief overview of your service and the outcomes it seeks to provide for	residents/service users, including any statutory duties that impacts on this
Page 425	established on 1st Aug November 2017. The s • Air quality • Contaminated land • Food safety • Infectious disease cc • Licensing (e.g. alcoho • Noise & nuisance • Pest control (Wands • Private sector housin • Trading Standards • Workplace health & • Pollution The vision of the Regu drivers: 1. To deliver improved 2. To achieve savings t	sust 2014 comprising two councils, namely Merton and Richmond upon Thames v services the RSP provides include: ontrol ol, entertainment, street trading, special treatments and animal welfare) worth only) ng (Wandsworth and Richmond only) safety latory Services Partnership is to be a beacon of excellence in Regulatory Services, d services to customers cargets and to reduce budget pressures	ing functions on behalf of Merton, Richmond and Wandsworth Councils. The partnership was with Merton acting as the host authority. Wandsworth Borough Council joined the RSP on 1st , safeguarding our communities and promoting economic wellbeing. The RSP has three key
	3. To increase resiliend	Ce Ce	
		Merton's an	nbitions
	It is important tha	t the activity in your service plan has a clear link to helping achieve the council's o activity and projects are mo	overall ambitions. Please consider these ambitions when developing your plan and ensure that natched against them:
		Support our most vulnerab	
		Maintain a clean and	
		Create a great place to	grow up and live in
		Build resilient co	ommunities
		Bridge the gap and re	educe inequalities
		• • •	
		Continuously	/ improve

	What do we ne	ed to do?								
In developing your plan it is important to understand future demands on your so		ouncil operates. Please refer to Merton Data as a This should be combine d with local intelligence he								
Merton D	Merton Data The Mer									
Customer Insight	Data and intelligence	National / Regional policy implications	Working to be London's Best Council							
The RSP is a customer facing service and whilst we do not currently actively survey residents, businesses and partners, we are seeking to do so using electronic questionnaires. The service will encourage customers to access our services electronically using a single website to report an issue or apply for a licence. The standalone website proposed for the service will link seamlessly to the websites for Merton, Richmond and Wandsworth to ensure customers have easy access to the services the RSP provides. Web content will be revised to reflect the needs of the customer and avoid unnecessary contact. Equality Impact Assessments (EIA) are considered for new strategies, policies and in the use of enforcement tools. Our key customers are those who live, work or visit Merton, business operators, other council departments, the police and other regulatory agencies and the voluntary and community sector.	Demand for consumer and business advice and support increased during the pandemic has brought. Added to this, the Brexit implications on many businesses including manufacturers, importers and retailers increased demand for the services expertise. The RSP does not expect this increased demand to drop in 2022/23 as businesses will still require advice and support as part of their recovery following the pandemic and to understand the changing post- Brexit llegisaltive landscape. Merton's population is roughly 210,400 and is predicted to grow by about 1750 (0.83%) each year for the next 15 years. Whilst population growth is uncertain , there is the potential for demand on the services offered by the RSP to increase too. The pandemic has had a detrimental impact on businesses within the borough and the RSP is pivotal in supporting business recovery. This impact on the local economy has caused a reduction in income and decreasing levels of compliance as businesses reduce expenditure on staffing and other overheads.	result in the RSP not being able to udnertake any additional Covid-19 workload such as Case Tracing, business support and much of the increased 'business as usual' demand going unmet. Brexit Implications: Whilst overshaddowed by the Covid-19 pandemic, Brexit will continue to impact our businesses for many years. With over 50 separate EU Directives and Regulations governing Food Standards in the UK, supporting businesses through the changing regulatory landscape will bring challenges. In relation to air quality, the	 continuous service improvement programme by: Improving access to information for our customers, allowing them to access our services and information they seek with ease and allow them to self-serve wherever possible POst migration, enahcing the RSP's N.E.C. case management system to permit efficiencies within the service whilst improving responsiveness to customers Developing uniform, leaner work processes Introducing mobile working solutions to increase efficiency and reduce paper 							

Where are we now?							
ves from the last service plan r	Progress made against objectives:	Close / carry forward?					
es from the last service plan i Air Quality - Delivering the Council's Air Quality Objectives.	Progress made against objectives: The Air Quality Team has met its objectives consistently throughout the year including obtaining grant funding for key air quality projects despite the pandemic. The air quality service has: • Worked with parking colleagues to link parking policy to Public Health & Air Quality Delivered the London wide NRMM Project • Drafted and deliver the Air Quality Action Plans on behalf of the three boroughs • Supported the implementation of diesel levies for the partner authorities • Managed the impact of the Mortlake Development • Managed the Nine Elms Development Environmental Impacts • Sought grant funding for the service to deliver key projects on behalf of the three boroughs. Air Quality objectives expressed in the Air Quality Action Plans span multiple financial years so will need to be carried forward.	Close / carry forward? Carry Forward					
Food & Safety - Delivering the Council's Food Safety, Food Standards and Health & Safety Objectives.	All proactive inspection activity is carried out according to risk-based inspection programmes set by the FSA and HSE which continue year on year. The Food & Safety team's objectives have been largely superseded or suspended by the work undertaken to control the pandemic including outbreak control work, compliance with the Covid-19 Secure guidelines, enforcing lockdown restrictions and supporting businesses with advice through webinars and the Business Champion. Since March 2020 inspection programmes set by the FSA and HSE have been largely curtailed to undertake Covid work. The previous service plan objectives for the Food & Safety service were to: Carry out regular interventions at food businesses at a frequency determined by national risk criteria and local intelligence; Investigate food poisoning outbreaks associated with food businesses located within the partnership area; Undertake an annual food sampling programme in liaison with the South West London Food Liaison Group; Take appropriate and timely action in response to accident (RIDDOR) notifications; Take appropriate enforcement action for failures to meet legal standards in all areas for which the service is responsible.	Carry Forward					
Licensing - Discharge the Councils legal obligations in relation to licensing.	 Licensing performance has been impacted by staff absences and turnover but more significantly by the impact of the pandemic on licensed premises and a substantial increase in complaints and enquiries due to Covid-19. The objectives of the licensing service were to: Process licence applications in accordance with policy, regulations and procedure, undertaking consultation in accordance with legislation and statutory guidance; Investigate complaints relating to licensing matters, including complaints about adverse health impacts associated with licensed premises; Carry out targeted enforcement visits based on risk grade of premises or intelligence/ information received; Review and streamline licensing processes including customer interfaces to increase efficiency and improve customer journey. 	Carry Forward					

Performance of the noise & nuisance service has maintained at a good level despite the substantial increase in workload caused by the pandemic with domestic	Carry Forward
and commercial nuisance complaints more than doubling across the three boroughs.	
 Investigation of public health nuisance complaints; 	
 Act as statutory consultee for planning and licensing applications; 	
 To investigate complaints related to alleged breaches of the Clean Air Act 1993 for premises in a Smoke Control Area; 	
Carry out environmental monitoring for noise and air pollutants;	
 Regulate demolition and construction sites to comply with standards to minimise noise and dust; 	
 To investigate and take action regarding complaints related to defective drainage systems in commercial businesses; 	
 To respond to complaints of rodent infestations in all commercial (non-food) premises. 	
Many proactive trading standards activities such as test purchasing has had to stop due to the pandemic. Reactive workload and some proactive projects	Carry Forward
including Challenge 21 purchasing have continued.	
The service has redirected resources towards business compliance checks for Covid-19. All test purchase activity will continue next financial year in accordance	
with the agreed performance indicators. The objectives for the service were to:	
 Investigate referrals from the Citizens Advice Service relating to an alleged breach of criminal fair trading legislation; 	
 Investigate alleged breaches of trading standards legislation; 	
illegal and unfair trading, including e-crime and scams.	
	 Investigation of public health nuisance complaints; Act as statutory consultee for planning and licensing applications; To investigate complaints related to alleged breaches of the Clean Air Act 1993 for premises in a Smoke Control Area; Carry out environmental monitoring for noise and air pollutants; Regulate demolition and construction sites to comply with standards to minimise noise and dust; To investigate and take action regarding complaints related to defective drainage systems in commercial businesses; To respond to complaints of rodent infestations in all commercial (non-food) premises. Many proactive trading standards activities such as test purchasing has had to stop due to the pandemic. Reactive workload and some proactive projects including Challenge 21 purchasing have continued. The service has redirected resources towards business compliance checks for Covid-19. All test purchase activity will continue next financial year in accordance with the agreed performance indicators. The objectives for the service were to: Investigate referrals from the Citizens Advice Service relating to an alleged breach of criminal fair trading legislation;

				How will we g	,,,				
Try to limit this to no more than around 5-7 k									ng with the reasons for and implicat
Service Objective 1	this, look for opportunities, insights, or risks that have emerged. Corporate Ambition link (select from drop down) - each objective should contribute to at least one of the council's corporate ambitions								
Meeting the agreed performance indicators for has a set of Key Performance Indicators (KPIs) respective performance boards for each author	Statutory require		dents of all age	25					
	espective performance boards for each authority. These KPIs have been designed to track the erformance of the service in key areas of business.					nd live in			
Performance Measures				4					
Indicator	2020 / 21 Actual	RAG	2021/22 Target	2022/23 Target	2023/24 Target	2024/25 Target	2025/26 Target	Frequency	Polarity
% of service requests with an initial response within the 'defined timescale'	90.25%	Green	90%	90%	90%	90%		Quarterly	High
Safeguarding older people - investigate and physical intervention in cases of residents being targeted by financial scams and abuse	Not reported at corporate level	Does Not Apply	Data only	Data only	Data only	Data only		Annually	Select
Safeguarding young people - carry out age restricted sales physical interventions for knives, alcohol, fireworks, tobacco and e- cigarettes	Not reported at corporate level	Does Not Apply	Data only	Data only	Data only	Data only		Annually	Select
High risk A & B and non-compliant C-rated food establishments due for inspection completed	96%	Red	100%	100%	100%	100%		Annually	High
Percentage of alcohol and regulated entertainment licences issued within 10 working days of the conclusion of the 28 day consultation period, excluding those that are subject to a licensing hearing	86.93%	Red	95%	95%	95%	95%		Quarterly	High
Percentage of new high risk massage & special treatment premises inspections carried out within 20 working days of the premises being ready to trade	Not reported at corporate level	Does Not Apply	Data only	Data only	Data only	Data only		Quarterly	Select
Number of monitoring stations achieving the Nitrogen Dioxide air quality objectives	31	Red	50	50	50	50		Quarterly	High
Number of monitoring stations that achieve annual Particulate air quality objectives	1	Green	1	1	1	1		Quarterly	High
Number of Air Quality Audits (using GLA toolkit) of schools prioritising those in the highest pollution areas	Not reported at corporate level	Does Not Apply	Data only	Data only	Data only	Data only		Annually	Select

Air Quality - % compliance of non-road mobile machinery (NRMM) on major construction sites with GLA emissions standards	100%	Green	95%	95%	95%	95%		Annually	High
Projects / key activities to support the objecti	ve (provide a brief de	escription of a	any projects / k	ey pieces of work	that will enable	you to meet the	e objective)		
	escription							Proposed start date	Proposed end date
Project / activity 1		Completion of	of the targets w	vithin the services	' Air Quality Acti	on Plan			
Project / activity 2			Test purchasing	g and challenge 2	1 initiatives			01/04/2021	31/03/202
Project / activity 3	Completion of the	inspection p	rogramme for t	annual FSA	01/04/2021	31/03/202			
Project / activity 4	De		01/04/2021	31/03/202					
Project / activity 5	Inspe	cting high ris	k licensed prem	nises (MSTs) with	in 20 working da	ys on trading		01/04/2021	31/03/202
Project / activity 6		Com	pletion of the N	IRMM site inspec	tion programme			01/04/2021	31/03/202
Potential barriers to achieving objective								·	
Description of barrier							Mit	tigating Actions	
Loss of grant funding for air quality projects fu	place			e ,	with TfL and the GLA to ensure th has now been agreed for 2021/2	с с			
Covid-19.				The pandemic has had a substantial impact on the RSP as the service redirects resources to support the efforts of the council and MOCOG.					
Impact on the customer/end user									
The activities of the RSP ensure the protection	of people who live,	work and vis	it the borough	from a wide varie	ty of risks.				
Partners / interdependencies									
As a shared service across Merton, Richmond a stakeholders such as other council departmen RSP KPI's is reliant on sound engagement and p	ts, central governme	ent agencies a	and other enfor						
Service Objective 2				Corporate Amb	tion link (select	from drop dow	/n) - each obie	ctive should contribute to at least	t one of the council's
Continue with the RSP IT Enhancement Project	This project seeks	to :		Continuously im					
 Complete the migration of the three IT systemeduce inconsistencies within the service; Challenge current ways of working, developing for each activity across the three boroughs; Transform our services through the use of test service; Develop a new website with content focusse business; Work with our partners in ICT, to produce a service and the service of the serv	ng a single, efficient chnology to deliver a d on the customers	customer for an improved need and end	front line						

Indicator	2020 / 21 Actual	RAG	2021/22 Target	2022/23 Target	2023/24 Target	2024/25 Target	2025/26 Target	Frequency	Polarity	
n/a								Select	Select	
Projects / key activities to support the obj	ective (provide a brief de	scription of	any projects / ke	y pieces of work t	hat will enable y	ou to meet the	objective)		•	
Project / activity name	Description							Proposed start date	Proposed end date	
Project / activity 1	Wandsworth legacy sys	Aligration of SSA data onto Merton M3 database. The migration of the data from the Richmond and Vandsworth legacy systems is a complex and protracted process due to the large quantities of data, omplexities around code mapping and also the linked documents which required extraction and re-linking							Feb-22	
Project / activity 2	Completion of RSP we principle by the RSP Bo			en agreed in	Dec-20	Sep-22				
Project / activity 3	Enhanced telephony an customer experience w		0		of a NetCall solu	ition to improv	e the	Mar-20	Complete	
Potential barriers to achieving objective										
Description of barrier								igating Actions		
The project has been extremely complex with Richmond & Wandsworth (SSA) IT infrastructure an resources (due to Covid-19 demands) being a substantial barrier to the progress of the project .					Weekly liaison meetings with the SSA have been taking place and delays in the project timetable are raised with key stakeholders in the SSA such as the SSA Head of IT, and are reported to the RSP Board routinely. Fortnightly Public Protection IT Priorities & Major Projects Board also ensures that there is proper oversight within Merton.					
Technical challenges in data extraction and	code mapping			Liaiso	n with Northgate	e for ongoing to	echnical suppo	rt, retention of key members of th	e project team	
Covid burdens impacting on staffing capaci	ty and focus			Additi	onal staffing res	ources are beir	g brought in f	unded by COMF to reduce Covid-1	9 burden however this funding	
Impact on the customer/end user										
End user experience will be enhanced due to to single IT platform.	o improved service respoi	nsiveness, ke	ey information a	nd transactional µ	processes all held	l on a single we	bsite. RSP offi	cers will be able to work seamless	ly across all 3 boroughs due	
Partners / interdependencies										
High level of dependency on the SSA (Richm	nond & Wandsworth) and	Northgate	(Merton provide	r).						
Service Objective 3				Corporate Ambit	ion link (select f	rom drop dow	n) - each obied	tive should contribute to at least	one of the council's	
Commercialisation: The RSP has a strategy streams Working with closely with the Busi following commercial opportunities:	5		income	Continuously imp			, <u></u>			
 Developing paid for services that custome Reviewing the fees and charges across the e Undertaking work in all service areas on b Increasing the number of Primary Authori Selling specialist consultancy skills and exponentiated land expertise) Selling niche expertise to other local authori Developing the ability to provide services technology 	entire RSP to align them of behalf of other local authority Partnerships for the RS pertise to businesses (e.g orities e.g. air quality con	ns far as pra prities SP acoustic in trols	cticable npact surveys;							

Indicator	2020 / 21 Actual	RAG	2021/22 Target	2022/23 Target	2023/24 Target	2024/25 Target	2025/26 Target	Frequency	Polarity
n/a									
Projects / key activities to support the obje	o ctivo (provido a briaf de	accription of	any projects / ka	w pieces of work t	that will anable y	ou to most the	objective		
Projects / Rey activities to support the obje Project / activity name	Description	escription of	uny projects / ke	ey pieces of work i	inat will enable y	ou to meet the	objective)	Proposed start date	Proposed end date
	The NRMM project is a		n initiativo doliv	arad by Martan	The project can b	o ovpopdod		Sep-20	- · ·
Construction/NRMM Project	out as an income gene	•				•		Sep-20	Jui
construction/ www.project	gain, the resultant NR			-					
		wiivi++ woui	u neeu to sit as a		ercial entity of iv				
Alternate Dispute Resolution (ADR)	The RSP could become	e an ADR pro	vider and offer a	a dispute resoluti	on service to the	public and		Jan-22	Apr-
	businesses. The ADR s	cheme is ful	ly accredited by	the Chartered Tra	ading Standards	Institute			
	under the Alternative	Dispute Res	olution for Cons	umer disputes (Co	ompetent Autho	rities and			
	information) Regulation	ons 2015. It i	s proposed to de	evelop this work a	alongside CHAS a	is a			
	commercial partner.								
Metrology Laboratory	There is currently a lab	poratory in \	Vandsworth whi	ich is capable of c	offering metrolog	gy services for		Apr-22	Aug
	other authorities as w	ell as the RS	P. The intention	would be to offer	ervice to the				
	North East London Me	etrology Part	nership, which i	s a joint enterpris					
	Havering, Barking & D	agenham, R	edbridge, Waltha	am Forest and Ne					
	Weights and Measure	s functions ι	under the Weigh	ts and Measures					
	administrative areas.								
Development of web-based training	Whilst face-to-face training opportunities have dwindled, there are opportunities for online							Apr-21	Aug-
	training using the RSP website as a sales platform. Working with an existing partner the RSP is								
	looking to rebrand and	d tailor exist	ing online trainir	ng packages, redu	entation and				
	development costs.								
Potential barriers to achieving objective									
Description of barrier								igating Actions	
Officer resources - All of the income genera	tion projects require re	sourcing, wi	ther through the	e use of		•		where existing resource is insuff	•
existing officer resource or through develop	oing a business case to j	ustify additi	onal funding to p	oump-	ition will be mad	e for in-house	resources in oi	rder to deliver marketable produc	cts.
prime projects.									
Market contraction- External forces such as	a market downturn or	local govern	ment cutbacks	will impact Diffici	ult to mitigate a	ainst external	influences hov	vever these will be monitored	
upon income generation.						,			
Competition - Other local authorities and pr	rivate sector organisation	ons developi	ng competing of	fferings The R	SP will need to r	nove quickly to	ensure that it	has developed, marketable offer	ings quickly.
may be a substantial risk									
Impact on the customer/end user									
None.									
Partners / interdependencies									

The RSP is committed to recruiting staff with real potential and developing them to excel. A recruitment, development and retention plan has been developed but due tot he pandmic has yet to be implemented. A pay & grading benchmarking process with other London boroughs is essential to ensure the retention of staff. If the RSP wants to become a flagship service, it is important to attarct outstanding candidates and invest in our exisiting teams. Regualtory officers within London now command higher salaries than those being offered within the RSP. Development opportunities are now being brought forward through the inclusion of fixed-term development posts in some services and participation in the kickstart scheme.

Technology

Remote working has always been a key aspiration of the RSP and the TOM reflects this as aprt of the migration & enhancement project. The case based mobile project has been delayed due to the solution not being considered fit for purpose and also due to the need to focus on IT transition. Officers are working with colleagues in IT to establish suitable alternatives. The use of other solutions such as MS Teams, has enabled remote, collaborative working as well as interactive community & business engagement and consultation. The RSP has demonstrated that physical co-location is not essential to deliver its frontline servcies and in many instances smarter, virtual working has become more productive. Reliable IT infrastructure is essential for the RSP to be able to work and often the IT infrastructure and support is patchy at times and requires investment to insure it is fit for purpose.

Service improvement

In many areas the RSP still operates differently in each borough. The continuous improvement Team previosuly assisted in reviews of processes within some service areas to help develop single, efficient ways of working across the three authorities. This work was curtailed due to the pandemic and delays in the IT project. We hope to be able to work with the Continuous improvement team in the future to streamline our processes in all service areas.

									Financial Summary - Regulatory Services
The section plans to implen	nent £140k of i	ncome genera	ation savings	s over the next	t few years, w	hich will be ch	hallenging con	isidering the i	mplementation of the current associated savings already built into the MTFS have, to date, not been achieved.
		DEPART	MENTAL BUDG	GET AND RESOU	JRCES				2022/23 Expenditure 2022/23 Income
Revenue £'000s	Final Budget 2020/21	Actual 2020/21	Budget 2021/22	Forecast Variance 2021/22 P8	Budget 2022/23	Budget 2023/24	Budget 2024/25	Budget 2025/26	■Employees
Expenditure	8,122	7,993	8,398		8,515	8,525	8,526	8,537	
Employees	6,067	5,827	6,204	(27)	6,282	6,284	6,285	6,286	Premises
Premises	0	2	0	10	0	-	-	-	
Transport	45	48	48			50		50	
Supplies & Services Brd party payments	459	368	444			462		468 102	Transport Reimbursements
Transfer payments	95	93	96		99 347	100 347	100 347	102 347	
Support services	1,443	1,641		0	1,270	1,270		1,270	
Depreciation	1,443	1,041			1,270	1,270		1,270	Supplies & Services Customer & client recei
	Final Budget	Actual	Budget	Forecast	Budget	Budget	Budget	Budget	
Revenue £'000s	2020/21	2020/21	2021/22	Variance 2021/22 P8	2022/23	2023/24	2024/25	2025/26	■ 3rd party payments
Income	6,079	5,510	6,179		6,290	6,290	6,290	6,290	
Government grants	0	80	0	(21)	0	0	0		
Reimbursements	5367	5,017	5467		5512	5512	5512	5512	■ Transfer payments
Customer & client receipts	712	413	712	236	777	777	777	777	
Recharges U	0		0		0	0	0		
Capital Fundad									Support services
Council Funded Net Budget	2,043	2,483	2,219	183	2,225	2,235	2,236	2,247	
Council Funded Net Budget				Forecast					
Capital Broget £'000s	Final Budget 2020/21	Actual 2020/21	Budget 2021/22	Variance 2021/22 P8	Budget 2022/23	Budget 2023/24	Budget 2024/25	Budget 2025/26	Summary of major budget etc. changes
N		0	0	2021/22 F6	0	0	0	0	2022/23
		0	0	0	Ŭ	0	0	0	E1 = (£65k) - Increased income.
ω									ET = (EOSK) - Incleased income.
<u> </u>									
•									
	0	0	0	0	0	0	0	0	2023/24
									E1 = (£75k) - Increased income.
									2024/25
									2024/25
									2025/26

		Service Plan for	: Safer Me	rton	
Service Manager:	Kiran Vagarwal		Cabinet Member:	Cllr Agatha Akyigina	
Peer review date:	Insert date peer review took pl	ace	Name of peer:	Insert the name of the peer "buddy	" that did the review
Date created:	07-Dec-21		Date of next review:		
		Overview of			
		le a brief overview of your service and the outcomes it seeks to provide f		s, including any statutory duties that im	pacts on this
 The duty to have in particular to the second second	lace a Crime & Disorder Reduction P strategic crime needs assessment (So	y duty set out in the Crime & Disorder Act 1998, specifically Section 17 a artnership - The Safer & Stronger Executive Board (SSEB), meets quarter NA) and a bi-annual public consultation to ensure the work of the partr he partnership to prevent, detect and deter crime and ASB (Section 115)	ly and have in place a lo		
 Responding to compli- Tackling Violence ago statutory Domestic Ho Contributing towards Safer Neighbourhood E Managing the counci- and the Regulatory In- Producing analytical p The team also secures 	aints of ASB, supporting victims of A ainst Women and Girls and Domestic micide Reviews (DHR) when required the councils ambition to build resili Board (SNB). I'ls 24/7 CCTV service, proactively mo vestigatory Powers Act (RIPA). Proce products and implementing a perfo and manages external funding, this	ent communities through the delivery of Merton's Neighbourhood Watch onitoring static cameras and the deployment of mobile cameras. Remain ssing data and information sharing requests for recorded images in line rmance management framework to support the partnership. Producing includes the London Crime Reduction Fund (LCPF), the Violence Reductio	: & delivery of a local stro Programme, leading on ing compliant at all time: with the Freedom of Info daily, weekly, quarterly o n Funding (VRF), commis	ategy, working with partners to support the development of Merton's Hate Crin s with the Surveillance Camera Code of rmation Act (FOI) and the process for Su and annual assessments to support an e sioning services and managing relevant	the Strategy, supporting the Hate Crime Steering Group and the Practice as set out in the UK's Surveillance Camera Commissioner bject Access Requests (SAR). vidence based, targeted approach. contracts.
The service considers v	vider local , regional and national st	rategies and policies relevant to the work of the SSEB, this includes the M Merton's a		and Crime Plan and Home Office strate	gies.
It is importan	nt that the activity in your service plo	n has a clear link to helping achieve the council's overall ambitions. Plea	se consider these ambitic	ons when developing your plan and ensu	re that activity and projects are matched against them:
		Support our most vulner	able residents of all	ages	
		Maintain a clean an	d safe environment	:	
		Create a great place t	o grow up and live	in	
		Build resilient	communities		
		Bridge the gap and	reduce inequalities		
		Continuous	ly improve		
		What do we	need to do?		
In developing your pl	an it is important to understand the	wider context in which the service and the council operates. Please refer customers. This should be combine d wit.			d future demands on your service and the views and needs of its
		Merton Data	nocul intelligence neu b		rton Story
CL	ustomer Insight	Data and intelligence	National / F	Regional policy implications	Working to be London's Best Council

crime and community safety data is integrated and referred to where necessary.	have lifelong consequences, not only for the victim, but the victim's family and the wider community. Crime is also perceived in different ways by different people and as such, when profiling our victims, we need to consider social and economic influences alongside deprivation and crime levels. According to the 2021 Merton Story the resident population of Merton in 2021 is estimated to be 212,88 and is predicted to grow by about 1800 (0.85%) each year for the next 15 years. As the population size increases there is the potential for crime to increase too. Regular reviews of the crime figures will enable us to ensure that the service we provide is fit for purpose and will serve the population of Merton effectively. In 2021, an estimated 79,352 people (37%) in Merton are from Black, Asian and Minority Ethnic (BAME) aroup. The population of minority	and share this centrally, as part of this process Merton Council are provided an opportunity to include community tension that we are aware of for the consideration of the police. This includes issues relating to counter terrorism being picked up within this assessment. Regional/National *Mayors new crime and policing plan & VAWG Strategy *Domestic Abuse Act 2021 *Serious Violence Reduction Orders & Serious Violence Bill *Restructure of the National Probation Service and London CRC *Increasing confidence in the police and criminal justice system and addressing inequalities is a key London strategic and policy priority *The Youth Violence Commission published its final report, which recognised the devastating effect that serious violence has on young people and emphasised the importance of investing in youth services and early intervention *Stop and Search IOPC enquiry recommendations	in place across the partnership to reduce the barriers to sharing information and increasing the chances to prevent, detect and deter crime and ASB *Positive and co-ordinated multi-agency working at both strategic and operational level backed with an approach of effective problem solving, increased community engagement to reducing the impact that crime and ASB have on those who live, work and visit Merton, increasing community confidence in the partnership. *Evaluating and self-assessment of our approach and services to ensure compliance, resilience and accessible services, specifically our CCTV service, domestic violence services and the council's approach to address crime and ASB as per Section 17 of the Crime and Disorder Act 1998. *Utilise multi-agency IT platforms, specifically ECINS to its full capacity, implementing it across the partnership and the crime areas to manage individuals and locations where there is greater vulnerability and risk of crime and ASB *Seizing all opportunities to work across the South West BCU, developing cross borough partnership working, sharing and pooling resources, good practice and further consideration of shared services
---	--	--	--

	Where are we now?	
Objectives from the last service plan refresh:	Progress made against objectives:	Close / carry forward?
Tackling anti-social behaviour (ASB) - supporting victims, enforcing against perpetrators	Safer Merton continue to lead on the co-ordination and delivery of a multi- agency response to ASB including: * Delivering a targeted multi-agency response to locations in the borough subjected to persistent ASB. The Locality Board meets every two months and oversees. this. The locations that are currently overseen by the Locality Board are Mitcham, Graveney, Wimbledon, Morden Town Centre, and Raynes Park. * Investigating reports received by the council, supporting victims of ASB and conducting multi-agency site visits. * During the 12 months to September 2021 the Safer Merton team received an average of 1485 reports per month a 20% increase compared to a year ago and a 68% increase compared to two years ago. * The Community MARAC meets monthly to discuss high risk and persistent ASB cases. Since April 2021 the Community MARAC has discussed 30 cases. * Working closely with the Rough Sleepers Group to ensure a coordinated response to rough sleeping. * Implementing the Public Space Protection Order, ensuring that the location is monitored and a balanced approach to enforcement and engagement is in place. * Working closely with our partners in public health to address street drinking. Including through the use of the Public Space Protection alongside activity focused on engaging with street drinkers and balanced approach including support, diversion and enforcement. Work is currently underway to identify the individuals involved in persistent and anti- social street drinking as well as the locations and times where anti-social street drinking is taking place most frequently. * Holding multi-agency task and finish groups (TFG) to respond to complex and ongoing cases of ASB. At the time of writing this report Safer Merton have 15 TFG's active. * Key areas comming to note for a range of crime, ASB and contextual safeguarding issues are: a) the corridor from Mitcham Town Centre up London Road and into Streatham Road and b) the Ryners Park area in and around the vicinity of Carter's Estate.	Carry forward
Tackling domestic violence and abuse - supporting victims and enforcing against perpetrators	 *Effective management of the VAWG Partnership Board, a sub group of the SSEB leading on delivering this objective across the council and partnership. *Contract management of commissioned Independent Domestic Violence Advocacy (IDVA) Service, extending the current provision for a further two years. *Delivered 16 Days of Activism campaign in November 2020 and 2021 *Domestic abuse One Stop Shop dealt with 213 cases between March 2019 to the end of March 2020 (figure to be updated for 2020/2021) *Produced the domestic violence and sexual violence profile resulting in further recommendations for the partnership on improving our response *Reviewed Merton's Violence against Women and Girls (VAWG) Strategy, extended until March 2021 with a new strategy planned to commence from April 2021. *Submitted several bids which were unfortunately unsuccessful. (insert detail) *Completed one Domestic Violence Homicide Reviews(DHRs), securing Home Office Sign off and progressed second one to final report and submission to the Home Office *Closed 6 brothels and supported 2 the police in two further closures *Domestic Abuse Act: Funding secured for specialist joint safer Merton and Housing post focussing on enabling Merton to meet part 4 accommodation duty of the Act, established a DA ACT task group to oversee Merton's compliance to the Act *DV MARAC: Secured funding from the London Crime Prevention Fund for additional support for the DV MARAC, completed a safer lives peer review of Merton DV MARAC receiving positive feedback and recognised as good practice *Set up an officers task group to focus on the safety of women and girls, drawing out key actions the council can take to improve the safety of W & G in Merton 	Carry forward
Crime and ASB analysis - providing an intelligence led CSP and the annual strategic crime needs assessment alongside tackling youth violence	Analysis on performance and trends produced: * Daily then weekly covid intelligence reports. * Monthly crime update for lead members. * Quarterly analysis on performance and trends to Support Locations Board, Hate Crime Group, Neighbourhood Watch. * Strategic Crime Needs Assessment and Partnership Plan for Merton. * Analytical profiles onHate crime, domestic violence, sexual offences. * Support colleagues within the partnership and Local Authority with crime figures and intelligence. * Performance information for Safer Stronger exec board, Partnership plan, Quarterly Service plan Pl's. * Oversee the production of the partnership Information Sharing Protocol. * Involvement in BCU work via TTCG and pan London Analytical Work via Safe Stats and the London Partnership Analyst Group.	Carry forward

To Support the Council's ambition to build community resilience by delivering Merton's Neighbourhood Watch Programme, developing and delivering Merton's Hate crime Strategy and supporting Merton Safer Neighbourhood Board(SNB).	 * Tackling hate crime agenda and delivering the hate crime strategy: The Hate Crime Strategy Group continues to drive forward Merton's Hate Crime Strategy. Throughout the pandemic there has been clear communication between the group and its members so concerns regarding community tensions can be flagged, likewise for issues arising from Brexit. A 3rd Party Reporting scheme was launched in March 2020, which continues alongside monthly Hate Crime Advice Surgeries. Key avenues for raising awareness and encouraging reporting have continued to be marked virtually, with IDAHOBIT and Hate Crime Awareness Week delivered successfully in conjunction with our partners from the police and community organisations. * Managing and delivering Merton's Neighbourhood Watch programme: Despite the difficulties posed by Covid-19, a MOPAC funded Police Cadets door knocking project has focused on roads in the borough most affected by burglary and knocked on over 900 doors so far to recruit members to NHW, with 15 new watches being set up or refreshed. NHW has obtained funding to continue this work in 2020-21. There has been increased communications with NHW coordinators via email due to the large volume of scams brought about by the pandemic, and an increase in communications from the police. Relationships with the National Neighbourhood Watch Association have been strengthened with greater opportunities for cross-working. 	Carry forward
Managing and delivering a 24/7 CCTV service which includes 210 static CCTV cameras and a current deployable set of 13 cameras	The CCTV service operates 24/7 with 7 operators working shifts. From 1st of April 2020 until 30th of November 2020, the operators have logged 8219 incidents, nearly 500 of which were serious enough for the police and/or the insurance companies to request the footage. Our cameras are maintained, in accordance with our maintenance contract, by Tyco. We successfully completed a procurement process for maintenance of CCTV, ANPR and the system upgrade in November 2021, having in place a new 4 year contract starting in December 2021.	Carry forward
Ensuring MOPACs police and crime plan priorities are delivered locally and overseeing the embedding of the police command units merger working to minimise the impact on Merton and our residents.	 * Provided ongoing support to the Safer Neighbourhood, including the securing £27,256 from the MOPAC Community Engagement Funding for 2020-21. Commissioning 6 local community based projects which tackle the objectives in the Mayor's Policing and Crime Plan 2017-21. * £383,894 (over 2 years) London Crime Reduction Funding was secured to support the delivery of the DV IDVA service, Victim Care, tackling exploitation, responding to serious youth violence and contributing towards both the children's and the Adults Safe Guarding Boards. *VRU funding secured to support violence reduction work including for focused youth work (St Giles SOS+ scheme) with young people at risk of criminal exploitation in five schools accross the borough. 	Carry forward
Ensuring that the borough is doing what it can to work in partnership to reduce violence on the borough	*Crime Stoppers Campaign run by Fearless has reached many young people and professionals on the borough via targeted sessions, social media and campaign materials. Ongoing future work with Crime Stoppers is planned. *Successful VRU bids to support a project with St Giles Trust to deliver violence reduction sessions in schools and voluntary sector led Bystander Training *Successful VRU bid to conduct an evaluation of the contextual safeguarding project in the Phipps Bridge Estate *Successful VRU Critical Incident Fund Bid, to purchase a CCTV camera for violence hotspots and to further enhance our Crime Stoppers offer. *Successful VRU critical Incident Fund Bid, to purchase a CCTV camera for violence hotspots and to further enhance our Crime Stoppers offer. *Successful values and presentation of the Knife Crime Plan to the borough's Violence Plan *Regular updates and presentation delivered on the violence work *Ongoing work to utilise the ISTV provision of A&E data to better understand our violence hotspots *Violence analysis and performance included in the Strategic Assessment and as part of our performance presentations to the SSEB, Councillor Briefings and the Locations Board	New in-year action to continue into n

			How	will we get the	ere?			
Try to limit this to no more than around 5-7 k			•		-	-		ong with the reasons for and
	implications of the c	-					· · · · · · · · · · · · · · · · · · ·	
Service Objective 1 : To deliver on t the Crime and Disorder Act.	he council's statuto	ory duty a	s set out in	-	bition link (select orate ambitions	t from drop dov	wn) - each objective should contr	ibute to at least one of the
To ensure compliance with the statutory duty	under Section 17 and 115	5 of the Crim	e and Disorder	Statutory requ	lirement			
Act 1998 by:		-			an and safe enviro	onment		
- managing the statutory Community Safety Po disorder and substance misuse strategy - following an evidence based approach and a partnership on crime and ASB by producing th quarterly performance and specialist crime an	ssessing the performance e annual strategic crime d ASB profiles	e and impact	t of the	Create a great	place to grow up	and live in		
 conducting the bi-annual public Community \$ implementing a partnership process to share 		detect and a	deter crime					
Performance Measures								
Indicator	2020/ 21 Actual	RAG	2021/22 Target	2022/23 Target	2023/24 Target	2024/25Target	Frequency	Polarity
Ranking as lowest crime borough (TNO)	New for 2022/23	RAG	TBC	TBC	TBC	TBC	Annual	Benchmark
Ranking as safest borough in London (VWI)	New for 2022/23	RAG	ТВС	ТВС	ТВС	TBC	Annual	Low
Projects / key activities to support the object	ive (provide a brief descr	ription of any	y projects / key p	pieces of work th	hat will enable you	i to meet the ol	ojective)	
Project / activity name	Description						Proposed start date	Proposed end date
Project / activity 1			-		sment 2022/2023		Oct-22	by December 20
Project / activity 2					ot needed as bi-an			
Project / activity 3				÷.	erton 2022-2025		Jan-23	by 1st April 2
project/activity 4	Facilitate and manag	e the Statuto	ory Community Safety Strate	•	hip & delivery of t	ongoing	by 30 March 20	
Project / activity 5	Condu	ct annual re	view Section 11	5 Information S	haring agreement			by June 20
Potential barriers to achieving objective							•	
Description of barrier							Mitigating Actions	
Lack of funding to support the delivery of the (of the London Crime Reduction Funding (LCPF)			ple, reduction/v	vithdrawal am	-	22 - at the time	t 3 years of LCPF funding will be a of writing this plan we are await	•
Domestic Violence Act and new duty on the pr housing, Children and families and the SSEB po		•	on colleagues wi	DA	Act (Housing Dut	y), working gro	nded by MHCLG until September . up for the implementation of the l ensure Merton is compliant	
Impact on the customer/end user				•				
Please highlight the anticipated impact on th Merton will have an effective statutory comm place to share information for the purpose of	unity safety partnership	in place that d deterring c	t responds to cri	me and ASB imp	acting on those w			•

community safety matters that impact on communities within Merton.

	Partners / interdependencies								
	Highlight any interdependencies where other co - Attendance and participation at the Statutory S - Contribute towards the production of the strate - Supporting the public community safety consult - By adhering to the information sharing arrange	Safer and Stronger Exec egic crime needs assess tation on crime and AS	cutive Boar ment by sh B - to achie	rd (SSEB) naring data with S eve maximum resp	afer Merto oonses	1	rime and ASB		
	Service Objective 2: To ensure our loc community safety reflects local, regio practice.	••	-		-	Ambition link (select orporate ambitions	from drop dov	vn) - each objective should contr	ibute to at least one of the
	To ensure regional and national strategies and p	olicies, relevant legal r	equiremen	ts and good	Continuou	sly improve			
	practice are reflected in our local approach, inclu	iding the Mayor's Offic	e for Polici	ing and Crime,	Statutory i	requirement			
	The Home Office and London Crime Reduction Fo Strategy, Home Office VAWG Strategy.	unding, The Domestic A	Abuse Law,	Mayors VAWG	Select				
	Performance Measures								
	Indicator	2020/ 21 Actual	RAG	2020/21 Target	2021/22 Tar	get 2022/23 Target	2023/24 Target	Frequency	Polarity
-	n/a							Select	Select
a	Projects / key activities to support the objective	e (provide a brief descr	iption of ar	ny projects / key p	vieces of wo	rk that will enable yoι	i to meet the ob	ojective)	
ae	Project / activity name	Description						Proposed start date	Proposed end date
44	Project / activity 1	Consider local impact to				icies and legislative ch vant local changes	nanges relevant	Jan-21	Mar-23
Ċ	Project / activity 2	Secure London Crime	Reduction	Funding & Violer servi		on Funding and comm	ission relevant	Jan-21	Mar-23
	Potential barriers to achieving objective							1	
	Description of barrier							Mitigating Actions	
	New Crime and Policing Plan for London in place balanced with the local Merton Needs					and at the SSEB.	-	pration between the SWBCU and S	
	Regional, central plans and strategies may not be ASB issues in Merton	e reflective of or respo	nd to the lo	ocal prevalence of	Crime and			me and ASB are considered along any such local implementation is	
	Impact on the customer/end user								
	Please highlight the anticipated impact on the c - Community Safety Partnership is better informe - Merton Safer and Stronger Executive Board and responding to local need and trend.	ed of potential future i	mpact and	opportunities for	the partne	rship	ional strategy,	policy and legislative requirement	ts, whilst at the same time
	Partners / interdependencies								
	Highlight any interdependencies where other co - Contribution towards the partnership horizon so - Taking into account, where required, good prac	canning					nunity safety		

Service Objective 3: To develop responding to Violence agains	• •	-	pproach to	-		tion link (select ate ambitions	from drop do	wn) - each objective should contr	ibute to at least one of the
				Support o	ur mos	t vulnerable res	sidents of all ag	es	
To oversee the delivery of the Violence of	against Women and Girls strate	egic priority.	Commission	Statutory	require	ement			
and manage services that support victin	ns of domestic violence and ab	use. Work w	ith partners to						
develop an approach to bring perpetrate	ors to justice and implement th	ne statutory	process of						
Domestic Violence Homicide Reviews an	nd other related legislation as a	and when rea	quired.						
Performance Measures									
Indicator	2019 / 20 Actual	RAG	2020/21 Target	2021/22 Tar	get	2022/23 Target	2023/24 Target	Frequency	Polarity
Repeat DV MARAC cases by volume	39.75%	Green	30-60%	30-60%	30- 60%	30-60%	30-60%	Monthly	Benchmark
Projects / key activities to support the	objective (provide a brief desc	ription of an	ny projects / key p	pieces of wo	rk that	t will enable you	i to meet the ol	ojective)	
Project / activity name	Description							Proposed start date	Proposed end date
Project / activity 1	Commission an Independent Dome		anagement of s Advocacy Serv Stop Shop he	ice (IDVA). I	Лапаge			ongoing	Mar-23
Project / activity 2	Manage the monthly	y DV MARAC	Cmeetings - ensu risk vie		dinate	d approach to s	upporting high	ongoing	Mar-23
Project / activity 3 Potential barriers to achieving objectiv	Develop and ove Strategy for Merton the multi-agency Vi	(By April 20 olence agaiı	22) , supported b	oy an annua Girls (VAWO	delive) Deliv	ery plan. Manag ery Board (mee	e and facilitate		Aug-22
Description of barrier	<i>'e</i>							Mitigating Actions	
					Curre	ntly this is fund	ed partly by the	council and partly by the MOPAC	CICPE ICPE funding is secure
Lack of funding to commission domestic is only confirmed until March 2022	violence services 2 out of the a awaiting 2022 -2023 settlem		funding via the l	LCPF which			Any funding g	aps to be highlighted corporately. of the clause around 'subject to f	Commissioned services are
Lack of partnership and wider council in	put in responding to Violence o	against Won	nen and Girls		С	ontinued partne	ership and wide	er council engagement both strate	gically and operationally
Impact on the customer/end user									
Please highlight the anticipated impact - Victims of domestic violence & abuse a - Partners are able to refer cases of high - SSEB have a co-ordinated approach in	are able to access specialist sup risk cases to the DV MARAC to	pport and ad p ensure a m	lvise from across fore intense mult	the partner i-agency ap	ship th proach	is in place to so	afeguard the vi	ctim and his/her children	
Partners / interdependencies									
Highlight any interdependencies where - The police, probation, public health, ro - The council Children, Families and Scho	egistered social landlords in M	erton and C	CG's are linked to	o the delive	ry of th	nis objective	ve as it relates t	o the safeguarding of adults and c	hildren

To support victims of anti-social behaviour (ASB,	take enforcement as	tion against	nernetrators	Maintain a clear	and safe enviro	nment			
and provide a multi-agency response to location	· •	-							
ind provide a main-agency response to location	s in werton subjected t	o persistent	ASB unu crime.	Create a great p	ace to grow up a				
Performance Measures									
ndicator	2020/2021 Actual	RAG	2021/22Target	2022/23Target	2023/24 Target	2024/25 Target	Frequency		Polarity
Number of interventions using the powers provided under the Anti-social Behaviour, Crime and Policing Act 2014 (CPNW,CPN, Civil njunction, Closers)	New for 2022-23	Not Yet Known	твс	твс	твс	ТВС	Qua	arterly	Benchmark
ASB cases acknowledged within service imescales	95.33%	Green	90%-100%	90%-100%	90%-100%	90%-100%	Qua	arterly	Within a range
Projects / key activities to support the objectiv	e (provide a brief descr	ription of any	y projects / key p	pieces of work that	t will enable you	to meet the ob	jective)		
Project / activity name	Description						Proposed start date		Proposed end date
Project / activity 1	Effective use of A		•	Ilti-agency proble multi-agency prae	-	cases and	ong	loing	
Project / activity 2	Focus on locations a		•	SB, implementing ne quarterly Local		nulti-agency	ong	joing	
Project/activity 3	Implement use of respond to cases of offender manageme	FASB (Ecins a	also supports the	e other multi-age Aerton are co-ord	ncy panels respo	nding to DV,	ong	joing	Mar-22
Project / activity 4	Direct casework supp Com		-	clarion tenants) ai igh risk/vulnerab	-	gement in the	ong	joing	
Potential barriers to achieving objective									
Description of barrier							Mitigating Actions		
ack of multi-agency working & lack of willingne	ess to access and use Ec	cins		-	-	• • •	place and continued develop operational level. Ecins Proj roll out.		••••••
mpact on the customer/end user				1					
Impact on the customer/end user Please highlight the anticipated impact on the - Impact on communities and victims of persister	-	carrying out offending ar	the activity in y	our service plan					

 Signing up to either accessing and/or us 	ing Ecins multi-agency case m	nanagement :	system used by	Safer Merto	on				
Objective 5: To Support the Cou resilience by delivering Merton'			•	-		tion link (select ate ambitions	from drop dov	vn) - each objective shoul	d contribute to at least one of t
developing and delivering Merto Merton Safer Neighbourhood B	-	gy and sup	porting						
To Support the Council's ambition to build		vering Merto	on's	Build resili	ient co	mmunities			
Neighbourhood Watch Programme, deve	loping and delivering Merton			Create a gi	reat pla	ace to grow up a	and live in		
supporting Merton Safer Neighbourhood	Board(SNB).			Bridge the	gap ar	nd reduce inequ	alities		
Performance Measures		-	1	-		1	•	1	
Indicator	2019 / 20 Actual	RAG	2020/21 Target	2021/22 Targ	get	2022/23 Target	2023/24 Target	Frequency	Polarity
Number of New NHW set up	New for 2022-23	Not Yet Known	10	10	твс	10	10	Annual	Benchmark
Projects / key activities to support the o	bjective (provide a brief descr	ription of any	r projects / key p	pieces of wo	rk that	will enable you	to meet the ob	ojective)	
Project / activity name	Description							Proposed start date	Proposed end date
Project / activity 1			ate the Neighbo					ongoing	01/03/2
Project / activity 2	Support the Safer Ne	eighbourhood	Board (meetin commissionin			inaging the SNB	grant and the	ongoing	Ма
Project / activity 3	Establish and overs Steering Group (mee of the 3rd party re in	ets quarterly) eporting sche	, the hate crime	e drop in sur consideratio	rgeries on of th	and the further e community te	development	ongoing	
Potential barriers to achieving objective	¥							•	+
Description of barrier								Mitigating Actions	
Funding for the SNB ceases - therefore Sa does	fer Merton unable to continue	e to support i	the SNB as it cur	rrently		Exit plan ii	n place, contini	ued dialogue with MOPAC	in relation to the funding
Lack of community participation in Neigh	bourhood Watch				C	ontinued promo		efits of Neighbourhood Wo gagement with the memb	atch in local areas and continued ers
Impact on the customer/end user									
Please highlight the anticipated impact of	on the customer/end user of	carrying out	the activity in y	our service	plan				
Please highlight the anticipated impact of - Communities are more engaged and wo						me			
- communities are more engaged and wo	rking in partnership with the i	council and t	ne police to pre	vent and de	tect cri	те			
- Burglary hotspot areas are targeting for	increased Neighbourhood W	atch Scheme	c						

N/A Description Project / activity name Description Project / activity 1 Update and of the second of	2021/22 Target projects / key p deliver Mertor SSEB on the de BCU Violence Si Youth Crime Jus ad Young People	Create a great p	2023/24 Target 2023/24 Target at will enable you tion Plan ton Violence Rec d other partners	2024/25Target to meet the of	Proposed start date ongoing ongoing	
Performance Measures Indicator 2020 / 201Actual RAG N/A Projects / key activities to support the objective (provide a brief description of any project / activity name Description Project / activity 1 Update and a project / activity 2 Provide regular updates to the set of	deliver Mertor SSEB on the de BCU Violence St Youth Crime Just of Young People	n Violence Reduct livery of the Mer teering Group an stice Board, Integ	tion Plan ton Violence Rec d other partners	to meet the ol	njective) Proposed start date ongoing ongoing	Proposed end date
N/A Description Project / activity name Description Project / activity 1 Update and 0 Project / activity 2 Provide regular updates to the SWB responding to violence including Y and 0	deliver Mertor SSEB on the de BCU Violence St Youth Crime Just of Young People	n Violence Reduct livery of the Mer teering Group an stice Board, Integ	tion Plan ton Violence Rec d other partners	to meet the ol	njective) Proposed start date ongoing ongoing	Proposed end date
Projects / key activities to support the objective (provide a brief description of any project / activity name Project / activity 1 Description Project / activity 2 Provide regular updates to the SWB responding to violence including Y and the support of activity 3	l deliver Mertor SSEB on the de BCU Violence SI Youth Crime Jus Ind Young People	n Violence Reduct livery of the Mer teering Group an stice Board, Integ	tion Plan ton Violence Rec d other partners	luction Plan	Proposed start date ongoing ongoing	i or
Project / activity name Description Project / activity 1 Update and a Project / activity 2 Provide regular updates to the S Project / activity 3 Actively participate in the SWB responding to violence including Y and	l deliver Mertor SSEB on the de BCU Violence SI Youth Crime Jus Ind Young People	n Violence Reduct livery of the Mer teering Group an stice Board, Integ	tion Plan ton Violence Rec d other partners	luction Plan	Proposed start date ongoing ongoing	i or
Project / activity name Description Project / activity 1 Update and a Project / activity 2 Provide regular updates to the S Project / activity 3 Actively participate in the SWB responding to violence including Y	l deliver Mertor SSEB on the de BCU Violence SI Youth Crime Jus Ind Young People	n Violence Reduct livery of the Mer teering Group an stice Board, Integ	tion Plan ton Violence Rec d other partners	luction Plan	Proposed start date ongoing ongoing	i or
Project / activity 1 Update and of Project / activity 2 Provide regular updates to the SWB Project / activity 3 Actively participate in the SWB responding to violence including Y and	SSEB on the de BCU Violence St Youth Crime Jus nd Young People	livery of the Mer teering Group an stice Board, Integ	ton Violence Rec d other partners		ongoing	
Project / activity 2 Provide regular updates to the S Project / activity 3 Actively participate in the SWB responding to violence including Y and	BCU Violence St Youth Crime Jus nd Young People	teering Group an stice Board, Integ	d other partners		ongoing	
Project / activity 3 Actively participate in the SWB responding to violence including Y and	BCU Violence St Youth Crime Jus nd Young People	teering Group an stice Board, Integ	d other partners			
responding to violence including Y and	Youth Crime Jus nd Young People	stice Board, Integ	•		ongoing	n or
		oc Danol MADVE	rated Offender F	•		
		es railei, iviAnve	•	,		
	UF and commis			in the violence	ongoing	n or
	reductio					
Potential barriers to achieving objective		•				
Description of barrier					Mitigating Actions	
		Ste	erina aroun in nli	ace to monitor	delivery of the plan and provide 6	6 monthly progress repr
Lack of wider council and partnership support to deliver on the violence reduction plo	lan	510	cring group in pr		afer & Stronger Executive Board	, montiny progress repo
					ajer a stronger Executive Bourd	
Impact on the customer/end user						
Please highlight the anticipated impact on the customer/end user of carrying out the						
- Multi-agency and public health approach delivered to tackle violence, supporting vi			behaviours			
- Increased community engagement, raising awareness and business engagement to	o prevent and d	leter violence				
Partners / interdependencies						
Highlight any interdependencies where other council services or partner organisation	ons are linked to	the delivery of th	his objective			
	ins ure inikeu lo	ine denvery of tr	iis objective.			
- joint working with Children, Schools and Families imperative - strong partnership working across the criminal justice agencies and the SSEB memb						

1. Ensuring access to training, coaching and mentoring to further develop staff skills in project management, management of grant funding, developing partnership strategies and neighbourhood action plans to respond to crime and ASB.

2. To meet future demand, further developing staff skills to ensure competency in preparing case files for pursuing enforcement action in the courts

1. All Safer Merton staff are able to work from home - as long as they have access to internet and can connect to the council IT, Office 365 and the Ecins case management platform (web based).

2. As a result of smarter working the service is able to increase the use of the existing space by providing a base for the domestic violence IDVA service 3. Staff learning and development plans will consider areas for improving the use of IT platforms such as teams, zoom and other platforms that enable collaborative working, interactive community engagement and consultation

Technology

1. We are involved in the roll out of the new GIS system for the Council and will be accessing the new system as it becomes available. We have already used it to support the PSPO and upgraded the laptops of the analysts to support the software and analytical needs of the service.

2. The OWL messaging service is a platform used for pushing messages out to Neighbourhood Watch and works on the basis of residents signing up to receive community safety messaging. This platform comes at a cost, if the budget was available it would be a good system to secure -however the future of the providers of OWL is dependent on the support they get across London and MOPAC. Currently using excel and emails is causing IT issues and increased officer time to complete the task.

3. The CCTV Capital programme for 2021/2022 and 2022/2023 will require input from IT

4. We require continued use of the ECINS case management platform - Safer Merton have purchased the system which is accessible across the council and partnership for multiple purposes and is value for money - further investment in the additional tools offered with the system would be of benefit for example the automated referral system for case panels such as domestic violence, integrated offender management, rough sleepers - we are not currently using this system to its full capacity.

Service improvement

Using Ecins to its full capacity

We require continued use of the ECINS multi-agency case management platform - Safer Merton have purchased the system which is accessible across the council and partnership for multiple purposes and is value for money, with no additional cost to additional users - further investment in the extra tools offered with the system would be of benefit for example the automated referral system for case panels such as domestic violence, integrated offender management, rough sleepers, or the public facing forms increasing the 'self-service' function - we are not currently using this system to its full capacity.

Strategic Crime Needs Assessment and evidence base to inform local priorities.

Completing an annual strategic crime needs assessment is a statutory duty under the Crime and Disorder Act 1998. Further improvement on the production of this assessment could ensure that wider council data is incorporated into the assessment for example environmental crime (fly-tipping), rough sleeping and wider issues that impact on crime and ASB or areas where the input of the criminal justice agencies (Community Safety Partnership) can assist in the reduction of demand on council services.

Compliance with Section 17 of the Crime and Disorder Act 1998

A council wide section 17 audit could also assist in enabling the partnership but more specifically the council to assess how the council complies with Section 17 of the Act, identifying gaps, good practice.

Compliance with the Surveillance Camera Code of Practice and securing accreditation

A review/self-assessment on how we use CCTV, body worn cameras (surveillance) across the council and compliance with the Surveillance Camera Commissioners Code of Practice would be of benefit to inform any future improvement plan, reduce the risk of the council being non-compliant. It would also provide reassurance to communities that the public space CCTV is well managed. This review would be for all services using CCTV whether directly by the council or by commissioned services - as the council is ultimately responsible for ensuring compliance of the surveillance camera code of practice. Working towards certification for third parties or for the local authority would be a positive step in this direction.

									Financial Summary - Safer Merton
		1/750							
No significant changes currer	ntly built into th	e MTFS.							
								-	
		DEPART	MENTAL BUDG	ET AND RESOU	IRCES				2020/21 Expenditure 2020/21 Income
	Final Budget	Actual	Budget	Forecast	Budget	Budget	Budget	Budget	■Employees
Revenue £'000s	2019/20	2019/20	2020/21	Variance	2021/22	2022/23	2023/24	2024/25	
				2020/21 P8					
Expenditure	1,593	1,643	1,540			1,805	1,809	1,814	Premises Government grants
mployees	789	738	760	(26)	745		750	750	
Premises	3	12	3	3	3	-37		-37	
ransport Supplies & Services	1 296	2 329	1 293	-	2 558	2 563		2 571	■Transport
rd party payments	296	329	293	58	558	503	567	5/1	
ransfer payments	0	0	0	0	53			53	
upport services	325	399	320	0	298	302	302	302	Supplies & Services
epreciation	163	163	163		173		173	173	
		A at!	Budact	Forecast	Buderet	Budact	Budeet	Buderet	■ 3rd party payments
Revenue £'000s	Final Budget 2019/20	Actual 2019/20	Budget 2020/21	Variance	Budget 2021/22	Budget 2022/23	Budget 2023/24	Budget 2024/25	= sto party payments
				2020/21 P8					
ncome	418	366	204	(34)	208			208	Transfer payments
Bovernment grants Reimbursements	0 418	31 332	0	0	0 203	0 203	0 203	0 203	■ Customer & client rece
Customer & client receipts	418	332	199	(32)	203	203	203	203	
Recharges	0	3	5	(2)	6	6	6	6	Support services
Council Funded Net Budget	1,175	1,277	1,336	1	1,624	1,597	1,601	1,606	
				Forecast					
Capital Budge £'000s	Final Budget	Actual	Budget	Variance	Budget	Budget	Budget	Budget	Summary of major budget etc. changes
	2019/20	2019/20	2020/21	2020/21 P8	2021/22	2022/23	2023/24	2024/25	
CCTV & National of the second se		31	232	0	943	724	120	165	2021/22
Q									
Ē									
4									
	0	31	232	0	943	724	120	165	2022/23
	U	31	232	0	543	724	120	105	
									2023/24
								F	
									2024/25
								ŀ	۲۵۲۹۲۵

	Service Plan f	or : Transpo	ort
Service Manager:	Charles Baker	Cabinet Member:	Covers a range of portfolio holders
Peer review date:		Name of peer:	
Date created:		Date of next review:	
	Overview of		
	vide a brief overview of your service and the outcomes it seeks to provide f		
	ices procure, manage and control the safe management of the council's fle		,
Environmental Enforce	ment, Bailiffs and the Passenger transport fleet. The costs for these vehicl	es are met via an SLA wi	th each operating unit.
DASSENGER TRANSPOR	T - Our current key passenger customers are vulnerable adults and specia	leducational needs child	tren. It is important to note that we have no direct contract with the
	ce is managed and commissioned through C&H and SEN who allocate the v		
The client group is mad	le up of extremely vulnerable children and adults for whom not travelling	is not an option. Their al	pilities and physical challenges mean that in many cases they are unable
to make use of conven	tional transport provision.		
	services, our Passenger Transport team also provide transport on an ad ho		
other authorised bodie	s, such as scouts (note that under section 19 regulations, we are unable to	o extend this service and	operate on a commercial basis).
other authorised bodie	port and Fleet services are two separate departments and are not an integ	grated function.	
	······		
	Merton's a	ambitions	
It is important that the	activity in your service plan has a clear link to helping achieve the council activity and projects are		se consider these ambitions when developing your plan and ensure that
	Support our most vulner	-	2005
	Maintain a clean an		0
	Create a great place t		IN
	Build resilient		
	Bridge the gap and	reduce inequalities	
	Continuous	ly improve	
	What do we	need to do?	
	an it is important to understand the wider context in which the service and and future demands on your service and the views and needs of its custom		

Merton Data

The Merton Story

Customer Insight	Data and intelligence	National / Regional policy implications	Working to be London's Best Council
Fleet and Passenger Transport is a high performing service with a high level of customer satisfaction (97%).	Current evidence suggest that the number of pupils with Special Educational Needs is also rising, with SEN statements / EHC plans rising by an estimated increase of 127% compared to a general child population increase of around 2%. The SEN Needs Analysis demonstrates that the rate of increase has been greater in recent years and is predicted to continue. This has already resulted in significant pressure on the Transport Service. Against this, it is anticipated by SEN that there will be an increase in the uptake of direct payments by the families of new clients, which will impact on the numbers of clients being provided transport by MTS. This will require greater partnership working with Children's Schools & Families (CSF) and Communities and Housing (C&H).	 Following the award of contract to Veolia in April 2017 for the operational management of waste collection and street cleaning, approximately 50% of the council's fleet has been novated to the new contractor along with the workshop facility. As a result of this the service no longer holds a Freight Operator's Licence and the retained Passenger transport service operates under Section 19 permit. It is important to note that this restricts the service from providing additional commercial activities. 	waste collection and street cleaning, approximately 50% of the council's fleet has been novated to the new contractor along with the workshop facility. As a result of this the service no longer holds a Freight Operator's Licence and the retained Passenger transport service operates under

Where are we now?								
Objectives from the last service plan refresh:	Progress made against objectives:	Close / carry forward?						
Undertake a business case to assess the benefits of vehicle route optimisation.	In progress - Soft market testing completed and procurement in progress . Joint project with ICT Business Systems team. Gate way 1 report due Q1 2022.	Carry forward						
Undertake a vehicle replacement programme including a review of shared / pool vehicles. This will take into account the findings / recommendations of the parking review.	On hold, awaiting outcome of staff travel review and use of pool vehicles . Infrastructure not in place to support switch to electric vehicles. In agreement with E7R DMT all new vehicles directly purchased for Merton run services will be electric unless an approved Business case signed off BY DMT identifies alternative vehicle choice.	Carry forward						
Undertake a joint review of the current service offer provided to SEN and C&H	Completed - Passenger transport operations review undertaken , supported by external consultant EDGE. Recommendations being assessed and key action points to be undertaken in partnership with CSF and C&H.	Close						

				w will we get th							
Try to limit this to no more than around 5-								es can be noted along v	vith the reasons for and		
	implications of t	the change. V	Vhen you review	1	ortunities, insights		-				
Service Objective 1				Corporate Ambition link (select from drop down) - each objective should contribute to at least one of the council's corporate ambitions							
Ensure service performance indic	cators are monito	red, reviev	ved and	Continuously im	prove						
delivered within Budget and agree	eed time frame.			Create a great p	lace to grow up an	id live in					
Performance Measures											
Indicator	2020 / 21 Actual	RAG	2021/22 Target	2022/23 Target	2023/24 Target	2024/25 Target	2025/26 Target	Frequency	Polarity		
% Client User Satisfaction	89%	Red	97%	97%	97%	97%		Annually	High		
Average % passenger vehicles in use	100%	Green	85%	85%	85%	85%		Annually	High		
% in-house journey that meet timescales	100%	Green	85%	85%	85%	85%		Annually	High		
Sickness - average days per FTE	26.85	Red	9	9	9	9		Monthly	Low		
Projects / key activities to support the ob	jective (provide a brief	description o	f any projects / k	key pieces of work	k that will enable y	ou to meet the o	bjective)				
Project / activity name	Description						Proposed star	rt date	Proposed end date		
Project / activity 1	Vehicle utilisation (Passenger Tra		assess level of or per route.	ccupancy and spar	e capacity in the		Jan-21	Apr-22		
Project / activity 2		Pro	cure new route	optimisation soft	ware.			Oct-20	Apr-22		
Potential barriers to achieving objective				•					· ·		
Description of barrier							Mitigating /	Actions			
None identified.											
Impact on the customer/end user				-							
Revised SLA with our customers increasing	journey times to and fi	rom SEND sch	ools.								
Partners / interdependencies											
Service Objective 2				Corporate Ambi council's corpor	-	om drop down)	- each objective	e should contribute to	at least one of the		
Monitor advancement in alterna	tive fuel technolo	gies and e	nsure	Continuously im	prove						
vehicle replacement programme	recognises the Co	ouncils des	ire for a full	Maintain a clear	n and safe environ	ment					
electric Fleet by 2030.	-										
Performance Measures			-								
Indicator	2020 / 21 Actual	RAG	2021/22 Target	2022/23 Target	2023/24 Target	2024/25 Target	2025/26 Target	Frequency	Polarity		

% of council fleet using Diesel fuel Projects / key activities to support the obje	82%	Green	Target to be agreed subject to financial investment	au pieces of work	that will anaple	a you to most the		Annually	High	
Project / activity name	Description		uny projects / K	ey pieces of work		e you to meet the	Proposed star	t date	Proposed end date	
Project / activity 1		Assess the viability of lease hire arrangements which supplier responsible for upgrading new fleet th most financially practical fuel source as advancement in technology improve and reduce in cost.						Jun-21	Apr-2	
Project / activity 2	Capital program	nme for depo	t / Car park ref	urbishment to u	ograde new cha	rging points.		Apr-2		
Potential barriers to achieving objective										
Description of barrier							Mitigating A	Actions		
Financial - Current estimate cost of in exces	s of £3m for Garth Rd su	ubstation.			Review approach on how we prioritise our carbon agenda and allow for net carbon solutions to be awarded as part of new procurement strategy.					
Impact on the customer/end user										
This should have minimal impact on the cus	stomer in terms of servio	ce use, but w	ill have long ter	m benefits on ai	quality in the E	Borough.				
Partners / interdependencies										

The Public Space Division is undergoing a transformational change across all areas and will be underpinned by a divisional restructure.

The focus of the restructure is to ensure that we build greater resilience in the service along with identifying any skills gap which may be identified and relevant training and development support provided to staff and Teams where appropriate.

The review of the structure will bring together, under one central management function, both Fleet Services and Passenger Transport and in doing so supports any future proofing of the service as it work streams are aligned with the needs of SEND and C&H. Our staff are our greatest asset and will need to adapt and grow to new ways of working.

Technology

The IT and Business Improvement Team will play a major role in working with the suppliers to ensure the IT element of the Transport Logistic & Fleet Maintenance systems are installed to enable us to utilise the technology elements of the systems (TRACKING).

Work is already in progress in ensuring that the service as a fit for purpose routing system. The current Corporate IT offer is fit for purpose and meets the core needs of the management function of the service. Moving forward, access to Google Docs will be required as the service looks to integrate its direct reporting functionality with our work shop service providers IT systems.

Service improvement

Following the external review of our Passenger Transport Operations there are identified opportunities to integrate our service function further with SEND and C&H by the creation of an Integrated Travel Unit (ITU) which would give overall responsibility for all activities from 'assessments through to operational delivery under one team. The aim would be to create clear and overall accountability for all travel cost in terms of effect assessments and value for money delivery. No significant changes currently built into the MTFS.

		DEPARTM	IENTAL BUDGE	ET AND RESOU	RCES				2022/23 Expenditure 2022/23 Income
Revenue £'000s	Final Budget 2020/21	Actual 2020/21	Budget 2021/22	Forecast Variance 2021/22 P8	Budget 2022/23	Budget 2023/24	Budget 2024/25	Budget 2025/26	Employees
Expenditure	3,929	3,466	3,818	(185)	3,877	3,887	3,904	3,924	
Employees	1,579	1,317	1,476	(144)	1,483	1,483	1,483	1,483	Premises
Premises	33	31	36	0	37	38	38	39	
Transport	1,013	769	975		1,019	1,024	1,037	1,052	■ Transport
Supplies & Services	30	40	29		28		28	29	
3rd party payments	260	194	262	(25)	261	265	269	272	
Transfer payments	0		0		131	131	131	131	Supplies & Services
Support services	704		729		607	607	607	607	
Depreciation	310	311	311	0	311	311	311	311	■ 3rd party payments ■ Customer & client
Revenue £'000s	Final Budget 2020/21	Actual 2020/21	Budget 2021/22	Forecast Variance 2021/22 P8	Budget 2022/23	Budget 2023/24	Budget 2024/25	Budget 2025/26	Transfer payments
Income	3,929	3,526	3,818	166	3,823	3,823	3,823	3,823	
Government grants	0		0		0	0	0		
Reimbursements	158	3,397	158		156		156	156	■ Support services
Customer & client receipts	3,771	129	3,660	(15)	3,667	3,667	3,667	3,667	
Recharges									Depreciation
Reserves									
Capital Funded Council Funded Net Budget									
Council Fanded Net Budget	0	(60)	0	(19)	54	64	81	101	
Capital By E'000s	Final Budget 2020/21	Actual 2020/21	Budget 2021/22	Forecast Variance 2021/22 P8	Budget 2022/23	Budget 2023/24	Budget 2024/25	Budget 2025/26	Summary of major budget etc. changes
Fleet Vehices		0	673	0	551	300	0	1,212	2022/23
		1	2	0	46	24	24		
Alleygating			2	0	40	24	27	24	
4									
	0	1	675	0	597	324	24	1,236	2023/24
									2024/25
									2025/26

Financial summary - Transport Services

	Se	ervice Plan for : Waste Managen	nent & Cleansing
Service Manager:	Charles Baker	Cabinet Member:	Councillor Natasha Irons
Peer review date:		Name of peer:	
Date created:	05/11/2021	Date of next review:	
		Overview of the service	
		ur service and the outcomes it seeks to provide for residents/service	
	e, kept clear of litter and refu		vironmental Protection Act 1990 to ensure that 'relevant land in its area is, so
	as a statutory duty under the s which specifically relate to		and a Duty of Care to handle waste responsibly but they also have a range of
	es of legislation is the Was ally-binding five step waste		definitions related to waste management, such as definitions of waste and
		councils to provide separate collection of paper, plastics, metal an practicable (TEEP) and appropriate to meet the necessary quality	nd glass. In England, separate collections are required where they are standards for the relevant recycling sectors.
		significant level of change in recent years. We have moved away ilitating of the services which we provide for our customers.	/ from providing these services in-house and now focus on the
		stainable place to live with clean streets and an efficient waste co esponsibility in respect to waste collection, street cleansing and t	llection service supported by sustainable waste disposal arrangements. This he associated disposal of all waste streams.
			promotion of mobile applications. The recent dynamic change in how people e and there is an associated increase in domestic waste and recycling
	ve to adapt to keep pace wit pping opportunities to improv		demand and Corporate targets to maintain and increase recycling rates and
		Merton's Ambitions	
It is important that	the activity in your service p	lan has a clear link to helping achieve the council's overall ambiti that activity and projects are matched agair	ons. Please consider these ambitions when developing your plan and ensure nst them:
		Maximising efficiencies through co-ordinated part	nership working
		Ensuring services represent value for money and meet the need	s of residents and businesses
		Holding those to account who choose to dispose of their wa	ste and litter irresponsibly
		Look for areas of commercial opportur	nity.
		Create a great place to grow up and liv	-
		Build resilient communities	
		Bridge the gap and reduce inequaliti	es
		Continuously improve	

	What de	o we need to do?							
			to Merton Data as a tool to help you understand the						
present and future demands on your service and the views and needs of its customers. This should be combined with local intelligence held by your service. Merton Data The Merton Story									
<u>merte</u>		<u></u>							
Customer Insight	Data and intelligence	National / Regional policy implications	Working to be London's Best Council						
The new waste collection service which was introduced in Oct 2018 impacted on every household in the borough and was one of the biggest changes in waste collection our residents have experienced in recent history with approximately 74% of households experiencing a change in the day of collection. There are currently c 68,000 kerbside properties which receive the new waste collection service resulting in an average of 680,000 collections per month (excluding garden waste). In addition to this there are c 16,000 flats, each receiving a weekly communal collection amounting to 128,000 collections per month. The Service works with the Planning Team to issue a growing number of Houses of Multiple Occupancy (HMOs) with Waste Certificates and ensure that suitable waste collection arrangements are in place to cope with the additional waste that arises from such housing arrangements.	additional 1,328 new homes to be built each year. We anticipate that the majority of new homes built will be flats or houses of multiple occupancy and serviced by communal collections. These properties are historically challenging to manage in regards to resident engagement and participation in our recycling services. The predicted increased population and anticipated increased number of communal collections will put considerable pressure the borough's waste collection service and additional financial pressure associated with the additional cost of disposal for which we have a statutory duty to provide. The street cleansing service needs to maintain all public roads of which there are 1,482 including the Public Rights of Way (PROW) to the required standard. The Neighbourhood Team work to a Target Operating Model to ensure that each street is inspected a minimum of once a month. This information is reported in a weekly dashboard and monthly report and is utilised by the Client Team to discuss with Service Providers and utilise the intelligence to ensure that resource is	designed to implement the requirements of the EU Waste Framework Directive; Article 4 applies to the handling and processing of certain recyclable materials. The essence of the Directive is to ensure that materials collected as recyclables, are indeed recycled, and do not find their way into landfill or are disposed of in another way. The Directive and the Regulations which translate that into law have therefore introduced what is known as TEEP. "Technically, Environmentally and Economically Practicable" In forming a judgement about the type of collection methodology that should be used, a TEEP analysis has been undertaken to demonstrate whether it is necessary to implement any changes to the collection arrangements to ensure the authority complies with the new directive. As part of the Mayor of London's Environment Strategy, all London authorities have been tasked with	With the growing financial pressures placed on Loc Authorities the one thing that will remain constant w be the need to change. We will need to look across services and identify new initiative ways of working and redesign services with the residents at the hea of the design process. This can be achieved through our vision and values We will build, with our residents and partners, a sustainable community; dynamically positioning the directorate within the different communities to understand their needs and support them from an informed position. A greater sense of inclusiveness and belonging, building a larger cohort of engaged employees and residents. Engaging and energising local communities will be indispensable when it comes to developing a sense ownership in local decision-making and service delivery. Standards will be maintained / improved through peer pressure and engagement from residents rather than through micro management of functions provide by the authority. In order to achieve our vision, our relationship with our residents and partners will be tested. We current operate within a parent / child relationship with our residents in which the authority takes the lead role is providing all required services. Moving forward this relationship will change. Residents engage with wh they feel part of and value what they help to build. We have a proven track record of implementing change at a strategic level and at a structural level (organisational) including process/ operational						

	March 2022 which sets out how the councils aims in achieving the Mayors recycling target. (50%) The supporting strategy sets out objectives, targets and policies for the effective management of London's municipal waste and to accelerate the transition to a circular economy. In line with this requirement we have produced a Reduce and Recycling Plan (RRP) for Merton which illustrates our reduction and recycling targets that contribute to the Mayor's London-wide targets. This was approved by the Mayor in March this year.	change. The challenge now for the team will be to understand the impact at a cultural level (personal change) we have historically focused on supporting individuals through the change process and outplacement support when people have been required to leave the organisation. Moving forward we all have choices and those that elect to be part of this journey need to understand the challenges that we face and the high expectations required at both a team and individual level. As the directorate continues to shrink our human resource become a high valuable asset to manage. We will need to move away from a command and control style of management and structure, moving towards a transformational style of leadership that empowers proactive teams.

	Where are we now?	
Objectives from the last service plan refresh:	Progress made against objectives:	Close / carry forward?
Undertake a review of current disposal arrangements and develop a new commissioning and procurement plan for each of the waste streams in partnership with the South London Waste Partnership (SLWP).	Refuse - Completed. 25 year contract with Viridor for EFW facility in Beddington. Recycling - Completed. From 2022 this becomes the responsabbility of our waste collections provider. To be reviwed in 2022 as part of procurment approach to waste collection contrcat which expiers in 2025. Food and Garden waste - Completed 2021 approved by Cabinet in Oct 2021.	
Following the implementation of the new waste collection service and introduction of a new containers recycling, undertake a review of the Neighbourhood Recycling sites to ensure that they continue to provide a valued service and meet the needs of our customers.	Completed.	Close
Undertake a commissioning review of the external enforcement arrangements (make or buy review) taking into account the wider scope of shared enforcement activities.	Soft market questionnaire completed and findings documented. nternal stakeholder engagement completed and scoping requirements have been shared across all departments OPG. Procurement - Project team established and tender documents being finalised.	Carry forward

Public Space Improvement Programme -LOCALISED IMPROVEMENT PLAN Implementation of a depot in the East of the Borough to support the efficiencies within the street cleansing service.	Strategic SCII bid for Capital Improvements has been approved	Carry forward
Cleaner Merton Programme	Operational and Strategic Programme Board has been established to monitor individual projects which directly deliver improvements to the Public Realm	Carry forward
In field mobile reporting - improved custommer contact	Society Works have been apointed for the implementation of new reporting tool Fix My Street. scheduled to go live 2021/22	Carry forward

									s can be noted along with
	sons for and implication	ons of the c	hange. When						
Service Objective 1 STREETS				p down) - ea	ch objective should	contribute to at least on			
				the council'	s corporate a	mbitions			
To ensure that within the agre	ed financial env	velope th	ne key		ean and safe				
performance indicators are m		-	-			w up and live in			
with the assigned frequency.				Continuously	/ improve				
Performance Measures									
Indicator	2020 / 21 Actual	RAG	2021/22 Target	2022/23 Target	2023/24 Target	2024/25 Target	2025/26 Target	Frequency	Polarity
% of sites surveyed on local street nspections for litter that meet the required standard (Monthly) and quarterly in line with NI195 reporting	87%	Green	87%	87%	87%	87%		Monthly	High
% of street cleansing reports rectified within the contract standard time frame	97.92%	Green	90%	90%	90%	90%		Monthly	High
% of Sites surveyed that meet the required standard for weeds	93.13%	Green	90%	90%	90%	90%		Quarterly	High
% of Sites surveyed that meet the required standard for detritus	81.25%	Green	80%	80%	80%	80%		Quarterly	High
% of Sites surveyed that meet the required standard for graffiti	93.25%	Red	95%	95%	95%	95%		Quarterly	High
% of Sites surveyed that meet the required standard for flyposting	99.12%	Green	97%	97%	97%	97%		Quarterly	High
% residents satisfied with street cleanliness	No Residents Survey in 2020-21	Does Not Apply	57%	57%	57%	57%		Biennially	High
% of fly tips removed within 24 hours	89.92%	Red	95%	95%	95%	95%		Monthly	High
No. of fly tips in streets and parks recorded by Contractor	15,857	Red	12,900	18,000	17,500	17,000		Monthly	Low
Projects / key activities to support the	objective (provide a	brief desci	ription of any p	projects / key p	pieces of work	that will enable y	ou to meet th	e objective)	
Project / activity name	Description						Proposed s	tart date	Proposed end date
Fly Tipping Action Plan	schedule design to	address th	e growing de	ovides the project team with the agreed work mand on our services through the increased in the services Fly tipping strategy				Ongoing	Or
	1			by the Cleane		Aug-20			

Commissioning	Re procurement ac		environmenta			Sep-	-20	Mar-2				
Potential barriers to achieving objective	ve											
Description of barrier					Mitigating Actions							
Resident Behaviour (Social and Econom abandoned waste	ic) - areas of high de	privation lin	ks to increase	e levels of	The launch of our Fly Tipping Strategy							
Reputational - Third party providers see role in dispo	en as a cash cow and osing of their waste co		ail to acknowl	edge their New service provider will require to deliver on areas of corporate and social responsibility . To under pin this any new contract will NOT incentivise the issuing of FPNs through a bonus schem based on volumes .								
Impact on the customer/end user				I								
Please highlight the anticipated impact o	n the customer/end u	iser of carry	ring out the ac	ctivity in your	service plan.							
Partners / interdependencies												
Cross divisional work streams including	Safer Merton , extern	al agencies	(Police) and	service provi	ders (Veolia).							
Service Objective 2 WASTE				Corporate Ambition link (select from drop down) - each objective should contribute to at least one of the council's corporate ambitions								
To ensure that within the agree	ed financial en	velone tł	o kov	Create a great place to grow up and live in								
performance indicators are m	onitored and d	alivered	ie key in ling	Maintain a clean and safe environment								
with the assigned frequency.		envereu		Continuous	ly improve							
Performance Measures												
Indicator	2020 / 21 Actual	RAG	2021/22 Target	2022/23 Target	2023/24	2024/25	2025/26	Frequency				
			Julger	Target	Target	Target	Target	rrequency	Polarity			
				Target	Target			Monthly	Polarity Low			
No. of refuse collections including recycling and kitchen waste (excluding Garden Waste) missed per 100,000	78.08	Red	65	80	Target TBC							
recycling and kitchen waste (excluding	78.08 No residents survey in 2020-21					Target						
recycling and kitchen waste (excluding Garden Waste) missed per 100,000 Resident satisfaction with the Household Re-use and recycling facility	No residents survey	Does Not	65	80	TBC	Target TBC		Monthly	Low			
recycling and kitchen waste (excluding Garden Waste) missed per 100,000 Resident satisfaction with the Household Re-use and recycling facility (Garth Road) % of Residents satisfied with refuse	No residents survey in 2020-21 No Residents	Does Not Apply Does Not	65 75	80	TBC 75	Target TBC 75		Monthly Annually	Low			
recycling and kitchen waste (excluding Garden Waste) missed per 100,000 Resident satisfaction with the Household Re-use and recycling facility (Garth Road) % of Residents satisfied with refuse collection % of Household waste recycled and	No residents survey in 2020-21 No Residents Survey in 2020-21	Does Not Apply Does Not Apply	65 75 73	80 75 75	TBC 75 75	Target TBC 75 75		Monthly Annually Biennially	Low High High			

% residents satisfied with recycling facilities	No Residents Survey in 2020-21	Does Not Apply	72%	75%	75%	75%		Annually	High			
Total waste arising per household (KGs)		Green	910	910	910	910		Quarterly	Low			
% FPNs issued that have been paid	68.01%	Red	70%	70%	70%	70%		Monthly	High			
Projects / key activities to support the	objective (provide a	brief descr	iption of any p	projects / key p	pieces of work	that will enable y	ou to meet th	e objective)				
Project / activity name	Description						Proposed s	tart date	Proposed	l end date		
Side Waste Minimisation Project		cused engagement with residents who over produce general waste with low levels of cycling. Joint work stream with service provider in the Tagging of bins for repeat Mar-21 On Going enders.										
Implement Neighbourhood Approach to	The Borough has be	en divided i	into 3 operatio	onal Neighbou	irhood, East ,	west and Central						
Contract Monitoring	Manager overseeing building knowledge a Environmental Mana their resources acco	Each neighbourhood has an associated team of Veolia operatives and an Environmental anager overseeing and co-ordinating their work. This approach contributes towards uilding knowledge and a sense of pride amongst the neighbourhood team. The nvironmental Managers become familiar with the requirements of the area and apply eir resources accordingly.										
Communication and engagement strategy	Work stream project which underpins the Cleaner Merton Programme of projects - Ensure an always on approach to communication and provide regular progress update to the Joint Waste Committee and relevant stakeholders.											
Potential barriers to achieving objecti	ve											
	Description of barrier Mitigating Actions											
Financial (Revenue) - Funding for proje	cts and communicatic	n campaigr	า.									
Impact on the customer/end user												
Increase resident satisfaction.												
Partners / interdependencies												
Highlight any interdependencies where of team and department.	ther council services	or partner o	organisations	are linked to t	he delivery of	this objective. If r	eferring to an	other council service	e, please incl	ude the name of the		
Service Objective 3 - Public Space Pro	oject Governance				Ambition link 's corporate a		p down) - ea	ch objective shoul	d contribute	to at least one of		
Implement the Cleaner Mertor	n Programme Be	oard . an	d ensure	Create a gre	eat place to gro	ow up and live in						
all identified projects are reso	-											
sustainable improvement for			Continuously improve									
Performance Measures												
Indicator	2019 / 20 Actual	RAG	2020/21 Target	2021/22 Target	2022/23 Target	2023/24 Target	2024/25 Target	Frequency	Polarity			
n/a												
Projects / key activities to support the	 objective (provide a 	brief descr	iption of any p	projects / key p	pieces of work	that will enable y	ou to meet th	e objective)				

Ĩ	Project / activity name	Description						Proposed s	tart date	Proposed end date		
	See individual work stream											
	Potential barriers to achieving objection	ve										
	Description of barrier				Mitiga	ting Actions						
	Impact on the customer/end user											
-	impact on the customer/end user											
	Partners / interdependencies											
ľ	•											
	Service Objective 4 Disposal							op down) - ea	ch objective shoul	d contribute to at least one of		
					the cound	cil's corporate a	mbitions					
	Undertake a review of our was	ste disposal arr	angeme	ents and	Maintain a	a clean and safe	environment					
	ensure suitable outlets are se											
	streams collected.			cy waste	Statutory I	requirement						
	Performance Measures			_								
	Indicator	2019 / 20 Actual	RAG	2020/21	2021/22	2022/23	2023/24	2024/25	Frequency	Polarity		
<u>v</u>	n/a		-	Target	Target	Target	Target	Target				
\sim												
Ð	Projects / key activities to support the		a brief des	cription of any p	projects / ke	y pieces of work	that will enable			Draw a sead and data		
+>	Project / activity name Commissioning and tender exercise for	Description	omont for	disposal proces	Proposed start date Proposed end date							
	Food and Garden waste					e requirements.	oou anu garuen					
\sim												
	Potential barriers to achieving objection Description of barrier	ve						Mitian	ting Actions			
ŀ	Description of barrier				Mitigating Actions Procurement - LOTTING strategy designed to encourage both local and international bidders							
	No Local facility within Partnership bound	dary large enough to	manage to	otal volume of w								
			inanage i		of borough providers.							
ľ	Impact on the customer/end user											
	Partners / interdependencies											
								_				
	Service Objective 5 ENFORCEMENT				Corporate	Ambition link	coloct from dra	an down)	a a bia ativa shave	d contribute to at least one of		
	Service Objective 5 ENFORCEMENT					cil's corporate a		op down) - ead	ch objective shoul	a contribute to at least one of		
-	Ensure the new environmenta	al enforcement «	ervices	is fully	Create a great place to grow up and live in							
	implemented and supported b			•		a clean and safe						
		•		•		ient communities						
	procedures including deployn	nent plans and	lasking	orders.								
ŀ	Performance Measures				<u> </u>							
L												

Indicator	2019/20 Actual	RAG	2020/21 Target	2021/22 Target	2022/23 Target	2023/24 Target	2024/25 Target	Frequency	Polarity			
n/a		T										
Projects / key activities to support th	e objective (provide	a brief des	cription of any	projects / key	pieces of work	that will enable	you to meet th	e objective)				
Project / activity name	Description				Proposed s	tart date	Proposed end date	Nov-20				
Stakeholder Engagement		Consultation Oct-20										
OJEU Published		Procurement Jan-21 Apr-2										
Contract award			Procu	irement				Apr-21		Apr-21		
Potential barriers to achieving object	tive											
Description of barrier							Mitiga	ating Actions				
None identified												
Impact on the customer/end user												
Partners / interdependencies												
Commercial and Legal services.												
Service Objective 6				Corporato	Ambition link	(coloot from d	(on down) oo	ah ahiaatiya ahayid	contribute to at leas	t one of		
					il's corporate a		rop down) - ea	ch objective should	contribute to at leas	t one of		
					•							
Waste and Street Cleansing	Contractual Rev	iew (Ph	ase C)	Continuously improve								
			-	Maintain a	clean and safe	environment						
Performance Measures												
Indicator	2019 / 20 Actual	RAG	2020/21	2021/22	2022/23	2023/24	2024/25	Frequency	Polarity			
n/a										l		
Projects / key activities to support th	e objective (provide	a brief des	cription of any	projects / key	pieces of work	that will enable	you to meet th	e objective)				
Project / activity name	Description						Proposed s	start date	Proposed end date			
Invitation to undertake dialogue with current service provider								Sep-21		Ongoing		
Cabinet Approval - Recommendation /								Com 24	-	00.0004		
enforcement								Sep-21		Q2 2021		
Potential barriers to achieving object	tive											
Description of barrier Mitigating Actions												
Impact on the customer/end user												
Partners / interdependencies												
•												

The Public Space Division is undergoing a transformational change across all areas and will be underpinned by a divisional restructure. Our staff are our greatest asset and will need to adapt and grow to new ways of working.

The focus of this is to ensure that we build greater resilience and flexibility in the service, along with identifying any skills gaps which may be identified and relevant training and development support provided to staff and Teams where appropriate. Both in house (where possible) and external training accessed (where required).

Technology

The current IT systems are designed to support office based staff and are not suited to work undertaken in the field. Our current reporting mechanisms are not user friendly and do not encourage our residents to report service issues on line. This results in a high-level of transactions being undertaken manually and many service users emailing team members directly.

The service is currently looking at existing mobile applications deployed by neighbouring councils, which will enable both residents and client officer to log service requests in real time support by GPS location pins to identify the exact location of the service request. In addition to this functionality any new application will be required to integrate directly with our own CRM system along with providing the management team with service reports, heat maps and response time summaries.

It is highly likely that working from home will become a much larger feature of working for London Borough of Merton. While much has been done to ensure IT accessibility for staff, if members of the Waste Team are to continue to work remotely, it is likely that additional IT equipment such as additional screens and lap top stands / docking stations will be required to ensure the health and wellbeing of staff working from home.

Training on the full capabilities of the current systems and any new systems will be required to ensure the efficacy of the Team.

Service improvement

The restructure will provide a business and development function which will aid in customer service, reporting, documenting and project management functions which will increase efficiency and efficacy of the service.

A new operating model and reporting for contract monitoring inspections has already been positively received and there is scope to increase this across additional elements of the contract.

The Cleaner Merton Programme will become the overarching mechanism for the delivery of service improvement projects, with a Strategic Board and project sponsors to increase transparency and accountability.

Financial summary - Waste Services

The section is currently experiencing a budget pressure in relation to the street cleaning and waste collection contract due to recharges for additional services being undertaken by the service provider. The contractual Annual Review process also has the potential to create future budget pressures. A budget pressure in relation to the Household, Reuse, Recycling Centre (HRRC) site also exists, not least as a result of extending the current contract, via a contract variation, in order to both minimise future costs and to align the contract period with the other SLWP boroughs.

Covid-19 has led to increased disposal costs as more residents work from home resuting in a £250k growth in next year's budget.

	DEP	ARTMENTAL	Additional Expenditure Information						
Revenue £'000s	Final Budget 2020/21	Actual 2020/21	Budget 2021/22	Forecast Variance 2021/22 P8	Budget 2022/23	Budget 2023/24	Budget 2024/25	Budget 2025/26	2022/23
Expenditure	19,000	26,540	19,416	566	19,681	19,933	20,157	20,409	Internal Debt Charge = £9k.
Employees	804	674	831	(113)	721	722	722	722	
Premises	11	18		5	12	12	12	12	2023/24
Transport	203	97	92	1	26	27	27	27	Internal Debt Charge = £9k.
Supplies & Services	16,436	23,986	16,731	663	17,164	17,413	17,633	17,882	
3rd party payments	186	179	189	10	193	196	199	202	
Transfer payments	0		0		44	44	44	44	
Support services	299	346	322		281	281	281	281	
Depreciation	1,061	1,240	1,240		1,240	1,240	1,240	1,240	
Revenue £'000s	Final Budget 2020/21	Actual 2020/21	Budget 2021/22	Forecast Variance 2021/22 P8	Budget 2022/23	Budget 2023/24	Budget 2024/25	Budget 2025/26	
Income	4,420	10,927	4,492	(171)	4,232	4,232	4,232	4,232	
Government grants	0		0		0	0	0		
Reimbursenents	326	90	330	24	984	984	984	984	
Custom	4,094	10,837	4,162	(195)	3,248	3,248	3,248	3,248	
Recha	0		0		0	0	0		
Reserv									
Capital Funded									
Council Eunded Net Budget	14,580	15,613	14,924	395	15,449	15,701	15,924	16,177	
Capital Budget £'000s	Final Budget 2020/21	Actual 2020/21	Budget 2021/22	Forecast Variance 2021/22 P8	Budget 2022/23	Budget 2023/24	Budget 2024/25	Budget 2025/26	
Waste Bins		0	17	0	13	0	0	0	
Fleet Vehicles		0	55	0	375	0	0	15,000	
Other		0	0	0	8	0	0	42	
	0	0	72	0	396	0	0	15,042	

BUSINESS PLAN - GLOSSARY OF TERMS

ASSET MANAGEMENT PLAN / REVIEW

An Asset Management Plan (AMP) is a tactical plan for managing an organisation's infrastructure and other assets to deliver an agreed standard of service. The plan is reviewed annually as part of the budget cycle.

BALANCES

Balances are maintained to meet expenditure pending the receipt of income and to provide a cushion against expenditure being higher or income lower than expected. Contributions to balances can be either a planned contribution from the revenue budget or a transfer of any revenue surplus at the year end. The maintenance of an appropriate level of balances is a fundamental part of prudent financial management.

BASELINE FUNDING LEVEL

The amount of an individual council's Start-up Funding Assessment for 2013-14 provided through the local share of the Estimated Business Rates Aggregate, uprated in line with the small business rates multiplier (set at the September forecast of the Retail Price Index, unless otherwise decided). It is forecast by the Government and forms the baseline against which tariffs and top-ups are calculated.

BILLING AUTHORITIES

A unitary council, or a lower tier council in a two-tier area, which collects the council tax for its own activities, and for those of the precepting authorities in its area. The billing authority passes on the precept receipts to each precepting authority in its area. These are the 326 billing authorities that collect council tax and business rates: district councils, London boroughs, and unitary councils. Before 1 April 2009 there were 354.

BORROWING STRATEGY

A borrowing strategy set up the parameters within which money may be borrowed by the Authority. These parameters are designed to manage the risk taken by the authority within best practice.

BUDGET

Statement of the spending plans for the year.

BUDGET PROFILE

An allocated annual budget is split over the months in which it is estimated that expenditure will be incurred. For example, utility bills may well be split into four and entered into the months in which quarterly payments are due.

BUSINESS RATES

These rates, formally called non-domestic rates, are the means by which local businesses contribute to the cost of providing local council services.

BUSINESS RATE BASELINE

Determined for individual councils at the outset of the business rates retention scheme by dividing the local share of the Estimated Business Rates Aggregate (England) between billing authorities on the basis of their proportionate shares, before the payment of any major precepting authority share.

BUSINESS PLAN - GLOSSARY OF TERMS Continued...

BUSINESS RATE RETENTION SCHEME

The name given to the current system of funding local authorities through the local government finance settlement, set out in the Local Government Finance Act 2013. In 2021/22 Business Rates collected will be shared 33% to Central Government, 37% to the GLA and 30% to Merton Council

CAPITAL EXPENDITURE

Expenditure on the acquisition of a fixed asset or expenditure, which adds to, and not merely maintains, the value of an existing fixed asset.

CAPITAL FINANCING REQUIREMENT (CFR)

The total historical outstanding capital expenditure which has not yet been paid for from either revenue or capital resources i.e. a measure of the underlying borrowing need. (See Minimum Revenue Provision)

CAPITAL PROGRAMME

Documentation which summarises the outcome of priority allocations contained in the capital strategy and details individual schemes for approval by Council / Cabinet.

CAPITAL PROGRAMME BOARD

The Capital Programme Board ensures:

- that the overall capital investment strategy is consistent with strategic objectives, is affordable within the revenue budget strategy, and examines potential funding options
- that bids are submitted in accordance with the set framework and guidelines (including business cases, value for money and options appraisal) and prioritised in accordance of agreed criteria
- compiles and manages a multi-year capital programme for consideration by CMT and approval by Cabinet

CAPITAL PROJECTS / SCHEMES

Capital Projects / Schemes is the level at which Member approval is obtained.

CAPITAL RECEIPTS

Proceeds from the sale of fixed assets and repayments of capital grants and loans. These are divided into reserved and usable parts.

CAPITAL MONITORING

The monthly comparison of actual spend against the anticipated spend (profiled budget) and the revision of projected year end spend where necessary. Periodically budget managers will be required to review their in year budget requirement and reprofile their projected expenditure over subsequent financial years.

CAPITAL STRATEGY

A Capital Strategy is a core planning document designed to dovetail with the MTFS and Treasury Strategy to ensure that limited capital resources are deployed in accordance with corporate priorities / achieving our vision. The document will also detail how the proposed capital programme will be funded.

CASH FLOW MANAGEMENT

Cash flow is the movement of money into or out of a business. Cash flow management optimises activity and investment around these cash flows.

CHARTERED INSTITUTE OF PUBLIC FINANCE AND ACCOUNTANCY (CIPFA)

The Institute produces standards and codes of practice that must be followed in preparing the Council's financial statements.

CODE OF PRACTICE ON LOCAL AUTHORITY ACCOUNTING

The Code of Practice on Local Authority Accounting ('The Code') applies International Financial Reporting Standards (IFRS) to the Local Authority context. The Code supports consistent financial reporting and Local Authorities must adhere to it when producing the annual Statement of Accounts.

COLLECTION FUND

This is a statutory 'ring fenced' account. It records income and expenditure on Council Tax, Non Domestic Rates, payments to the precepting authorities and transfer to the Council's General Fund.

COMMUNITY ORGANISATION

An organisation with benevolent or philanthropic purposes.

COMPACT

Compacts are partnership agreements between statutory bodies and the voluntary and community sector to improve their relationships and provide a framework within which the sectors can understand what to expect from each other. Compacts offer the means of supporting the development of the voluntary and community sector's capacity so that groups can do more to meet both their aims and those of their statutory partners, thereby enhancing their contribution to the local community. The national compact (between central government and the voluntary and community sector) was launched in 1998 and it is now a requirement for all local authorities and PCTs to develop a compact with the voluntary and community sector. They are not legally binding documents but the Compact is approved and signed policy and affects the conduct of all partners.

SPENDING REVIEW

A Spending Review is a governmental process carried out by HM Treasury which sets out fixed three-year departmental expenditure limits and, through public sector service agreements, defines key service improvements.

CONTINGENCY

A contingency is the setting aside of a finite sum in the budget to offset the cost of a future event or circumstance which may or may not occur. This contrasts with a reserve which is a sum set aside in the accounts.

CORE SPENDING POWER

A Spending Review sets out the expected available revenue for Government departments spending, including local government, using Office of Budget Responsibility (OBR) estimates. This provides local government with an understanding of the resources available to the whole sector to deliver services during this spending period. In the Local Government Finance Settlements, the Government also produce the local authority core spending power figures which set out indicative figures for the potential income from core components that could be available to authorities over the years of the Spending Review.

CORPORATE AND DEMOCRATIC CORE

The corporate and democratic core comprises all activities which local authorities engage in specifically because they are elected, multi-purpose authorities. It has two elements corporate management and democratic representation and management. The activities within the corporate and democratic core are in addition to those which would be carried out by a series of independent, single purpose bodies managing the same services. There is, therefore, no logical basis for apportioning these costs to services.

CORPORATE GOVERNANCE

Corporate Governance is the system by which local authorities direct and control their functions and communicate to their communities.

COUNCIL TAX

It is a local tax on domestic property which was introduced in 1993 by the Local Government Finance Act 1992, It is raised by councils but is now subject to referendum limits set by the Government . It is calculated by deducting any funding from reserves, income it expects to raise and general funding from the total annual cost of providing services, to leave a balance to be funded by council taxpayers

COUNCIL TAX BASE

This is the number of Band D equivalent dwellings in a council area. To calculate the tax base for an area, the number of dwellings in each council tax band is reduced to take account of discounts and exemptions. The resulting figure for each band is then multiplied by its proportion relative to Band D (from 6/9 for Band A to 18/9 for Band H) and the total across all eight bands is calculated. An adjustment is then made for the collection rate.

COUNCIL TAX BANDS

There are eight council tax bands. How much council tax each household pays depends on the Band that the property is in which is set by a range of property value.

COUNTRY LIMITS

The current economic climate has not only affected companies and financial institutions; it has affected sovereigns (lending to countries [government bonds]) as well. This will be incorporated into counterparty selection.

CREDIT APPROVAL

The permission to borrow given to each local authority annually by the Secretary of State. Local authorities can obtain supplementary credit approvals during the year for particular projects.

CREDITORS

The individual or organisation to whom the Authority owes money. Accordingly, it does not include money on taxation to the Council.

COUNCIL'S BORROWING REQUIREMENT

Based on projected spend, this is the amount of money a local authority will need to borrow to finance this projected spend.

COUNTERPARTIES

The organisation in respect of which the Authority borrows from or invests money with. A counterparty will be removed, suspended or kept on close watch from the council's approved list if it fails to meet the Council's criteria.

CORPORATE BONDS

Page 470

A corporate bond is one that a company issues to raise money in order to expand its business.

COUPON

Is the interest rate stated on a bond at the time it is issued.

CREDITWORTHINESS

An assessment of the likelihood that a borrower will default on their debt obligations. It is based upon factors, such as their history of repayment and their credit score. Lending institutions also consider the availability of assets and extent of liabilities to determine the probability of default.

DEBTORS

A debtor is an organisation or individual that owes the Authority money and the debt is legally enforceable

DEBT RESCHEDULING See rescheduling of debt

Where certain debt may be redeemed and a further loan obtained. This may be undertaken to provide an even spread of debt redemption date and terms, It may also be used to optimise beneficial borrowing rates in the market while maintaining activity within acceptable risk levels.

DEPRECIATION

Depreciation is a charge to the revenue account to reflect the reduction in the useful economic life of a fixed asset, reducing the value of the fixed asset in the balance sheet. It is not a charge to the General Fund as it is reversed in the Movement in Reserves Statement and replaced with the Minimum Revenue Provision.

EARMARKED CAPITAL RESOURCES / GRANTS Overlaps with reserves

Money received by the Authority which has certain conditions / restrictions (loose terminology) over its use limiting the type of expenditure that it may be applied against. IFRS refers to Stipulations and sub divides them into Conditions and Restrictions. Earmarked grants (revenue or capital) are grants which are subject to restrictions.

ESTIMATED BUSINESS RATES AGGREGATE

The total business rates forecast at the outset of the business rate retention scheme to be collected by all billing authorities in England in 2013-14. The Estimated Business Rates Aggregate is uprated year on year in line with the change in the small business multiplier (usually the September Consumer Price Index).

FINANCE LEASE

A lease is classified as a finance lease if it transfers substantially all the risks and rewards incidental to ownership. Situations that would normally lead to a lease being classified as a finance lease include the following:

- the lease transfers ownership of the asset to the lessee by the end of the lease term
- the lessee has the option to purchase the asset at a price which is expected to be sufficiently lower than fair value at the date the option becomes exercisable and that, at the inception of the lease, it is reasonably certain that the option will be exercised
- the lease term is for the major part of the economic life of the asset, even if title is not transferred
- at the inception of the lease, the present value of the minimum lease payments amounts to at least substantially all of the fair value of the leased asset
- the leased assets are of a specialised nature such that only the lessee can use them without major modifications being age 471

FINANCIAL INSTRUMENT

A real or virtual document representing a legal agreement involving some sort of monetary value. In today's financial marketplace, financial instruments can be classified generally as equity based, representing ownership of the asset, or debt based, representing a loan made by an investor to the owner of the asset.

FINANCIAL YEAR

The financial year runs from 1 April to the following 31 March.

FIXED ASSETS

Assets that yield benefits to the local authority and the services it provides for a period of more than one year. These assets can be tangible or intangible.

FLOOR DAMPING

A method by which stability in funding is protected through limiting the effect of wide variations in grant. A floor guarantees a lower limit to a year-on-year change in grant. The grant amounts of councils who receive changes above the floor are scaled back by a fixed proportion to help pay for the floor.

FTSE 100

This is the index of the top 100 UK listed companies by market capitalisation.

GENERAL FUND

The main fund of the Council, from which all expenditure is met and all income is paid, with the exception of those items, which by statute have to be taken to some other account.

GOVERNMENT GRANTS (Overlaps with Earmarked capital resources)

Financial assistance by government and other bodies, in the form of cash transfers to an authority, issued in return for compliance with certain conditions relating to the activities of the authority.

GROSS EXPENDITURE

The total expenditure of a fund or account.

GROUP LIMITS

This is a limit on the amount of money that may be invested with or borrowed from a particular conglomerate.

IMPAIRMENT

The loss of value in a fixed asset arising from physical damage, deterioration in the quality of service provided by the asset or from a general fall in prices. When this occurs the asset must be written down to the recoverable value. The charge is then reversed out from the General Fund in the Movement in Reserves Statement and replaced with the Minimum Revenue Provision.

INTERNATIONAL FINANCIAL REPORTING STANDARD (IFRS)

International Financial Reporting Standards are a single set of accounting standards, developed and maintained by the IASB (International Accounting Standards Board) for the purposes of being applied on a globally consistent basis by developed, emerging and developing economies. The Code of Practice on Local Authority Accounting is based on IFRSs

INVESTMENT POLICY

The London Borough of Merton's investment policy has regard to the CLG's Guidance on Local Government Investments and the 2011 revised CIPFA Treasury Management in Public Services Code of Practice and Cross Sectoral Guidance Notes. The council's investment priorities will be security first, liquidity second, then return.

INVESTMENT STRATEGY

The investment of the Authority's cash balances to optimise its strategic and operational needs.

INVESTMENT TREASURY INDICATOR AND LIMIT

This is a prudential indicator for funds invested for more than 364 days, designed to measure the need for early investment redemption against the Authority's liquidity requirement.

LENDERS OPTION BORROWERS OPTION (LOBO)

When borrowing or lending money, certain time related limits may be established when the arrangement is made e.g. at a certain point in time the interest rate of a loan will increase; at this point both parties have the opportunity to opt in / out of the arrangement.

LEVY

Mechanism to limit disproportionate benefit from business rates. Levy payments are used to fund the safety net. The future use of the levy is currently being reviewed as part of the Government's review of Business Rates Retention.

LIABILITIES

A legally enforceable sum owed to a third a party.

LOCAL GOVERNMENT FINANCE SETTLEMENT

The local government finance settlement is the annual determination of funding distribution as made by the Government and debated by Parliament.

LOCAL GOVERNMENT SPENDING CONTROL TOTAL

The total amount of expenditure for Revenue Support Grant in the Ministry of Housing, Communities and Local Government's Local Government Departmental Expenditure Limit plus the local share of the Estimated Business Rates Aggregate that is allocated to the local government sector by Government for each year of a Spending Review.

LOCAL SHARE

The percentage share of locally collected business rates that is retained by local government.

LOCALISM ACT 2011

It sets out a series of proposals with the potential to achieve a substantial and lasting shift in power away from central government and towards local people. They include: new freedoms and flexibilities for local government; new rights and powers for communities and individuals; reform to make the planning system more democratic and more effective

LOWER TIER COUNCILS

Councils that carry out the functions which in shire areas with two tiers of local government are carried out by shire districts. They are the same councils as billing authorities.

MERTON IMPROVEMENT BOARD

Merton Improvement Board oversees the management and monitoring of the Merton improvement programme and the promotion of best practices within the Council. Its work falls into four main areas:

- manage and monitor the Merton improvement programme including giving the "go ahead" for new projects and project closure;
- steer the implementation and future development of the Merton improvement programme;
- lead on developing and maintaining cross-cutting initiatives; and
- manage, co-ordinate and monitor business improvement activity across the council.

MINIMUM REVENUE PROVISION

A provision, via a revenue charge, in respect of historical capital expenditure which has been financed by borrowing, as required by the Local Authorities (Capital Finance and Accounting) (England) (Amendment) Regulations 2008.

MULTIPLIER

The business rates multiplier which, when multiplied by the rateable value of a property, determines a ratepayer's business rate bill. There are two multipliers – one for small businesses and one for larger businesses. These are set nationally. The small business multiplier is uprated annually by Inflation Index, unless the Government decides otherwise and the other multiplier adjusted accordingly, to fund rate relief for small businesses.

NATIONAL CONTROL TOTALS

These are the national totals for each of the individual elements within the local spending control total. They are determined as part of the Spending Review. It is also the name given to the size of each of the different elements within the Settlement Funding Assessment.

NON-DOMESTIC RATE (NDR)

A levy on businesses based on national 'rateable value' of the premises occupied. NDR is collected by the Council in line with national criteria, paid into a national pool and then redistributed to all local and police authorities on the basis of population.

NON-SPECIFIED INVESTMENTS

A body which has been provided with a government issued guarantee for wholesale deposits within specific timeframes.

OPERATIONAL BOUNDARY

The operational boundary is a prudential indicator for monitoring the total external debt, gross of investments, and separately identifying borrowing from other long term liabilities.

OPERATING LEASE

A contract that allows for the use of an asset, but does not convey rights of ownership of the asset. An operating lease is not capitalised; it is accounted for as a rental expense in what is known as "off balance sheet financing." For the lessor, the asset being leased is accounted for as an asset and is depreciated as such.

PENSION FUND

The Local Government Pension Scheme (LGPS) is a scheme established by statute to provide death and retirement benefits for all eligible employees. The scheme's benefits are defined in the LGPS Regulations, and are geared to a scheme member's Career Average Revalued Earnings (CARE).

The scheme is financed by a combination of employee and employer contributions, together with income from a fund of investments. The employee contribution rate ranging from 5.5% to 12.5% of pensionable pay in nine salary bands. The contribution percentage that a member pays is based on their estimated actual annual pensionable salary from 1 April to 31 March each year. Whilst the employer's rate varies according to an assessment of the funds current and forecast pension/benefit costs, (the fund's liabilities), relative to its income. This assessment is undertaken, in accordance with LGPS Regulations, every three years by the Fund's appointed actuary, who sets the necessary level of employer contribution into the fund so that the fund's liabilities can be paid.

PERFORMANCE MANAGEMENT FRAMEWORK

Performance management is about how an organisation consistently plans and manages to ensure continuous improvement. Sustainable improvements in services are unlikely to happen without it. A performance framework is designed to help individuals, teams, divisions etc. understand :

- what the organisation is trying to achieve
- the planning, monitoring and review cycle
- their responsibilities.

PRECEPT

This is the amount of council tax income all billing and precepting authorities need to provide their services. The amounts for all authorities providing services in an area appear on one council tax bill, which is administered by the billing authority.

PRECEPTING AUTHORITY

An authority or body that does not collect council tax or business rates but is part of the business rates retention scheme. This is an authority which sets a precept to be collected by billing authorities. County councils, police authorities, the Greater London Authority, single purpose fire and rescue authorities and parish councils are all precepting authorities.

PRIVATE FINANCE INITIATIVE (PFI)

PFI contracts are agreements with private sector organisations to refurbish, maintain and operate fixed assets on behalf of public sector organisations such as local authorities.

PROCUREMENT BOARD

The Procurement Board provides a corporate focus for procurement issues and oversees the procurement development in Merton. The Board also provides both strategic direction for, and effective governance of, the procurement arrangements across the Authority, ensuring they are effective, efficient and utilised.

PROPORTIONATE SHARE

This is the percentage of the national business rates yield which a council has collected on the basis of the average rates collected by councils over the two years to 2011-12. This percentage was applied to the local share of the 2013-14 Estimated Business Rates Aggregate to determine the billing authority business rates baseline. This will be updated for 2021/22 as part of the Government's review of the Business Rates Retention Scheme.

PROVISIONS

Amounts set aside for any liabilities or losses which are likely to be incurred, but which are uncertain as to the amounts or the dates on which they will arise.

PRUDENTIAL CODE

The Local Government Act 2003 requires the Council to have regard to the CIPFA Prudential Code for Capital Finance in Local Authorities. In doing so, the Council is required to set and monitor a series of Prudential Indicators, the key objectives of which are to ensure that, within a clear framework, the capital investment and borrowing plans of the council are affordable, prudent and sustainable.

RESCHEDULING OF DEBT See debt rescheduling

The switching of debt between the short term and the longer term and vice versa to obtain favourable borrowing rates.

REVENUE EXPENDITURE

Expenditure incurred on day to day running costs and confined to accounts within one financial year.

REVENUE MONITORING

The monthly comparison of actual expenditure and income spend against the anticipated spend (profiled budget). A budget manager will then allow for known income/expenditure to project the year end position.

RESERVES

This is a council's accumulated surplus income (in excess of expenditure) which can be used to finance future spending. Reserves can be either capital or revenue

REVENUE SUPPORT GRANT

A Government grant which can be used to finance revenue expenditure on any service.

RINGFENCED GRANT

A grant paid to councils which has conditions attached to it, which restrict the purposes for which it may be spent.

RISK MANAGEMENT

A risk is a threat, obstacle or, barrier, that will stop the Authority from achieving its ambitions, aims and objectives. Risk management is the process of managing the risks that may prevent delivery of desired outcomes so that the organisation can anticipate and respond positively to change. Merton's approach to risk management is to raise awareness, integrate it into day to day operations and establish a robust framework and procedures to identify, analyse, assess and manage risk.

SECTION 151 OFFICER

Section 151 of the Local Government Act 1972 requires every local authority to make arrangements for the proper administration of their financial affairs and requires one officer to be nominated to take responsibility for the administration of those affairs. The Section 151 officer is usually the local authority's treasurer and must be a qualified accountant belonging to one of the recognised chartered accountancy bodies. The Section 151 officer has a number of statutory duties, including the duty to report any unlawful financial activity involving the authority (past, present or proposed) or failure to set or keep to a balanced budget.

SECURITISATION

'Securitisation' as used in this context means the disposal of future revenues. For example, someone receiving rents from properties might transfer the entitlement to that income to a bank for (e.g.) 20 years, in exchange for an immediate lump-sum payment.

SAFETY NET

Mechanism to protect any council which sees its business rates income drop, in any year, by more than 7.5% below its baseline funding level (with baseline funding levels being uprated by the small business rates multiplier for the purposes of assessing eligibility for support).

SETS OF SERVICES

There are four sets of services, corresponding to the services supplied by the four types of local authorities (although some councils may provide more than one tier of service). These are:

- upper-tier services those services, other than fire, supplied by county councils in two- tier areas, and described in this consultation as relating to 'social care councils'
- police services
- fire and rescue services lower-tier services those services supplied by district councils ('non-social care councils' in the consultation) in two-tier areas.

SETTLEMENT CORE FUNDING

The definition of settlement core funding for this purpose takes into account the main resources available to councils, which for this purpose comprise:

- council tax income
- the Settlement Funding Assessment, comprising:
 - estimated business rates income (baseline funding level under the rates retention scheme)
 - Revenue Support Grant.

SETTLEMENT FUNDING ASSESSMENT

Previously referred to as Start-Up Funding Assessment. It comprises at a national level the total Revenue Support Grant and the local share of Estimated Business Rates Aggregate for the year in question. On an individual council level it comprises each council's Revenue Support Grant for the year in question and its baseline funding level, uprated year-on-year in line with the September forecast of the Retail Price Index, unless otherwise decided

SPECIFIC GRANT

Grants paid under various specific powers, but excluding Revenue Support Grant or area- based grant. Some specific grants are ringfenced.

SPECIFIED BODY

This is the term used for a body or bodies which are directly funded from Revenue Support Grant, and which provide services centrally for local government as a whole.

SPECIFIED INVESTMENTS

These are to be sterling investments of a maturity period of not more than 364 days, or those which could be for a longer period but where the Council has the right to be repaid within 364 days if it wishes. These are low risk assets where the possibility of loss of principal or investment income is considered negligible.

SUPER OUTPUT AREA

A Super Output Area (SOA) is a geographical area designed for the collection and publication of small area statistics. It is used on the Neighbourhood Statistics site, and has a wider application throughout national statistics. SOAs give an improved basis for comparison throughout the country because the units are more similar in size of population than, for example, electoral wards

SUPPORT SERVICES

These are services that are not statutory local authority services but which give support to those services.

TARIFFS AND TOP UPS

Calculated by comparing at the outset of the business rate retention scheme an individual council's business rates baseline against its baseline funding level. Tariffs and top ups are self-funding, fixed at the start of the scheme and uprated year-on-year in line with the September forecast of the Retail Price Index, unless otherwise decided.

TAX INCREMENTAL FINANCING

The Local Government Finance Bill was passed in December 2011 and introduces a rate retention scheme enabling local authorities to retain a proportion of the business rates generated in their area. The Bill also includes a framework for the localisation of support for council tax in England, which alongside other council tax measures will give councils increased financial autonomy and a greater stake in the economic future of their local area, while providing continuation of council tax support for the most vulnerable in society. In determining the affordability of borrowing for capital purposes, authorities currently take account of their current income streams and forecast future income.

TREASURY MANAGEMENT

The management of the local authority's investments and cash flows, its banking, money market and capital market transactions; the effective control of the risks associated with those activities; and the pursuit of optimum performance consistent with those risks.

TREASURY MANAGEMENT PRACTICES / TREASURY MANAGEMENT CODE OF PRACTICE

The Local Government Act 2003 requires the Council to adopt the CIPFA Prudential Code for Capital Finance in Local Authorities. In doing so, the Council is required to set and monitor a series of Prudential Indicators, the key objectives of which are to ensure that, within a clear framework, the capital investment plans of the council are affordable, prudent and sustainable.

USEFUL LIFE

This is the period over which the local authority derives benefit from the use of a fixed asset.

BUSINESS PLAN – LIST OF ACRONYMS

AD Assistant Director ADASS Association of Directors of Adult Social Services Apps Applications ASB Anti Social Behaviour ASC Adult Social Care ASH Our miscellaneous income, invoicing and recovery system BC Building Control BESD Behavioural Emotional and Social Difficulties BME Black Minority Ethnic C & YP Children and Young People CAF Common Assessment framework CAMHS Children's Centre CTV Close Circuit Television CEN Cereative Environmental Networks CEO Civil Enforcement Officer CFR Capital Financing Requirement CIPFA Chartered Institute of Public Finance and Accountancy CMT Corporate Management Team CNEA Clean Neighbourhood and Environment Act COM Current Operating Model CPD Continuing Professional Development CPZ Controlled Parking Zone CRB Criminal Records Bureau CRM Customer Relationship Management CSC Chil	<u>Acronym</u>	<u>Definition</u>
AppsApplicationsASBAnti Social BehaviourASCAdult Social CareASHOur miscellaneous income, invoicing and recovery systemBCBuilding ControlBESDBehavioural Emotional and Social DifficultiesBMEBlack Minority EthnicC & YPChildren and Young PeopleCAFCommon Assessment frameworkCAHSChild and Adolescent Mental Health ServicesCCChildren's CentreCTVClose Circuit TelevisionCENCreative Environmental NetworksCEOCivil Enforcement OfficerCFRCapital Financing RequirementCIPFAChartered Institute of Public Finance and AccountancyCMTCorporate Management TeamCNEAClean Neighbourhood and Environment ActCOMCurrent Operating ModelCPDControlled Parking ZoneCRBCriminal Records BureauCRMCustomer Relationship ManagementCSCChildren's Social CareCSFChildren Schools & FamiliesCYPChildren and Young Peoples PlanDCDevelopment ControlDEFRADepartment for Environment Food and Rural AffairsDFGDisated Facilities grantDMTDepartment and RegenerationEAEarly Intervention GrantEALEnglish as an Additional LanguageEHEnvironment Review Task GroupESOLEnglish for Speakers of Other LanguagesEHEnvironment Review Task GroupESOLEnglish for		
ASB Anti Social Behaviour ASC Adult Social Care ASH Our miscellaneous income, invoicing and recovery system BC Building Control BESD Behavioural Emotional and Social Difficulties BME Black Minority Ethnic C & YP Children and Young People CAF Common Assessment framework CAMHS Child and Adolescent Mental Health Services CC Children's Centre CTV Close Circuit Television CEN Creative Environmental Networks CEO Civil Enforcement Officer CFR Capital Financing Requirement CIPFA Chartered Institute of Public Finance and Accountancy CMT Corporate Management Team CNEA Clean Neighbourhood and Environment Act COM Current Operating Model CPD Controlled Parking Zone CRB Criminal Records Bureau CRM Customer Relationship Management CSC Children's Social Care CSF Children Schools & Families CYP Children and Young People CYPP Chil	ADASS	Association of Directors of Adult Social Services
ASC Adult Social Care ASH Our miscellaneous income, invoicing and recovery system BC Building Control BESD Behavioural Emotional and Social Difficulties BME Black Minority Ethnic C & YP Children and Young People CAF Common Assessment framework CAMHS Children's Centre CC Children's Centre CTV Close Circuit Television CEN Creative Environmental Networks CEO Civil Enforcement Officer CFR Capital Financing Requirement CIPFA Chartered Institute of Public Finance and Accountancy CMT Corporate Management Team CNEA Clean Neighbourhood and Environment Act COM Current Operating Model CPD Centre for Professional Development CPD Controlled Parking Zone CRB Criminal Records Bureau CRM Customer Relationship Management CSF Children and Young People CYPP Children and Young People CYPP Children and Young Peoples Plan DC Devartmen		
ASH Our miscellaneous income, invoicing and recovery system BC Building Control BESD Behavioural Emotional and Social Difficulties BME Black Minority Ethnic C & YP Children and Young People CAF Common Assessment framework CAHHS Children's Centre CC Children's Centre CTV Close Circuit Television CEN Creative Environmental Networks CEO Civil Enforcement Officer CFR Capital Financing Requirement CIPFA Chartered Institute of Public Finance and Accountancy CMT Corporate Management Team CNEA Clean Neighbourhood and Environment Act COM Current Operating Model CPD Centre for Professional Development CPD Continuing Professional Development CPD Continuing Roords & Families CYP Children Schools & Families CYP Children and Young People CYPP		
BC Building Control BESD Behavioural Emotional and Social Difficulties BME Black Minority Ethnic C & YP Children and Young People CAF Common Assessment framework CAMHS Children's Centre CCV Close Circuit Television CEN Creative Environmental Networks CEO Civil Enforcement Officer CFR Capital Financing Requirement CIPFA Chartered Institute of Public Finance and Accountancy CMT Corporate Management Team CNEA Clean Neighbourhood and Environment Act COM Current Operating Model CPD Centre for Professional Development CPD Controlled Parking Zone CRB Criminal Records Bureau CRM Customer Relationship Management CSC Children's Social Care CSF Children and Young People CYPP Children and Young People CYPP Children and Poung People CYPP Children and Poung People CYPP Children and Acous Grant E&R Environment And Regeneration<		
BESD Behavioural Emotional and Social Difficulties BME Black Minority Ethnic C & YP Children and Young People CAF Common Assessment framework CAMHS Children's Centre CC Children's Centre CTV Close Circuit Television CEN Creative Environmental Networks CEO Civil Enforcement Officer CFR Capital Financing Requirement CIPFA Chartered Institute of Public Finance and Accountancy CMT Corporate Management Team CNEA Clean Neighbourhood and Environment Act COM Current Operating Model CPD Centre for Professional Development CPD Controlled Parking Zone CRB Crimial Records Bureau CRM Customer Relationship Management CSC Children and Young People CYP Children and Young People CYP Children and Young People CYPP Children Social Care		
BME Black Minority Ethnic C & YP Children and Young People CAF Common Assessment framework CAHHS Child and Adolescent Mental Health Services CC Children's Centre CCTV Close Circuit Television CEN Creative Environmental Networks CEO Civil Enforcement Officer CFR Capital Financing Requirement CIPFA Chartered Institute of Public Finance and Accountancy CMT Corporate Management Team CNEA Clean Neighbourhood and Environment Act COM Current Operating Model CPD Controlled Parking Zone CRB Criminal Records Bureau CRM Customer Relationship Management CSC Children Scools & Families CYP Children and Young People CYP Children and Young People CYP Children and Young Peoples Plan DC Development Control DEFRA Departmental Management Team DSG Dedicated Schools Grant EAL English as an Additional Language EH Environment and Regene		•
C & YPChildren and Young PeopleCAFCommon Assessment frameworkCAMHSChild and Adolescent Mental Health ServicesCCChildren's CentreCCTVClose Circuit TelevisionCENCreative Environmental NetworksCEOCivil Enforcement OfficerCFRCapital Financing RequirementCIPFAChartered Institute of Public Finance and AccountancyCMTCorporate Management TeamCNEAClean Neighbourhood and Environment ActCOMCurrent Operating ModelCPDCentre for Professional DevelopmentCPZControlled Parking ZoneCRBCriminal Records BureauCRMCustomer Relationship ManagementCSCChildren Scoial CareCSFChildren Social CareCSFChildren and Young PeopleCYPChildren and Young PeopleCYPChildren and Young peoples PlanDCDevelopment for Environment Food and Rural AffairsDFGDisabled Facilities grantDMTDepartment for Environment Food and Rural AffairsDFGDecicated Schools GrantE&REnvironmental HealthEIAEquality AnalysisEALEnglish as an Additional LanguageEHEnvironmental HealthEIAEqualities Impact AssessmentEIGEarly Intervention GrantERGEnglish for Speakers of Other LanguagesEUEuropean UnionEYEarly YearsFACSFair Access to Care Services <td< td=""><td></td><td></td></td<>		
CAFCommon Assessment frameworkCAMHSChild and Adolescent Mental Health ServicesCCChildren's CentreCCTVClose Circuit TelevisionCENCreative Environmental NetworksCEOCivil Enforcement OfficerCFRCapital Financing RequirementCIPFAChartered Institute of Public Finance and AccountancyCMTCorporate Management TeamCNEAClean Neighbourhood and Environment ActCOMCurrent Operating ModelCPDCentre for Professional DevelopmentCPZControlled Parking ZoneCRBCriminal Records BureauCRMCustomer Relationship ManagementCSFChildren's Social CareCSFChildren and Young PeopleCYPPChildren and Young peoples PlanDCDevelopment ControlDEFRADepartment for Environment Food and Rural AffairsDFGDisabled Facilities grantDMTDepartment and RegenerationEAEquality AnalysisEALEnglish as an Additional LanguageEHEnvironment AlealthEIGEarly Intervention GrantERGEnforcement Review Task GroupESOLEnglish for Speakers of Other LanguagesEUEuropean UnionEYEarly YearsFACSFair Access to Care ServicesFMFacilities ManagementFOIFreedom Of InformationFPNFixed Penalty NoticeFTEFull Time EquivalentGLAGreater London Autho		
CAMHSChild and Adolescent Mental Health ServicesCCChildren's CentreCCTVClose Circuit TelevisionCENCreative Environmental NetworksCEOCivil Enforcement OfficerCFRCapital Financing RequirementCIPFAChartered Institute of Public Finance and AccountancyCMTCorporate Management TeamCNEAClean Neighbourhood and Environment ActCOMCurrent Operating ModelCPDCentre for Professional DevelopmentCPDControlled Parking ZoneCRBCriminal Records BureauCRMCustomer Relationship ManagementCSCChildren's Social CareCSFChildren Schools & FamiliesCYPChildren and Young PeopleCYPPChildren and Young peoples PlanDCDevelopment ControlDEFRADepartment for Environment Food and Rural AffairsDFGDisabled Facilities grantDMTDepartment and RegenerationEAEquality AnalysisEALEnglish as an Additional LanguageEHEnvironment HealthEIGEarly Intervention GrantEIGEarly Intervention GrantERGEndities ManagementEQEarly YearsFACSFair Access to Care ServicesFMFacilities ManagementFOIFreedom Of InformationFPNFixed Penalty NoticeFTEFull Time EquivalentGLGater Cares to Care ServicesFMFacilities Management <tr< td=""><td></td><td></td></tr<>		
CCTVClose Circuit TelevisionCENCreative Environmental NetworksCEOCivil Enforcement OfficerCFRCapital Financing RequirementCIPFAChartered Institute of Public Finance and AccountancyCMTCorporate Management TeamCNEAClean Neighbourhood and Environment ActCOMCurrent Operating ModelCPDCentre for Professional DevelopmentCPDContinuing Professional DevelopmentCPZControlled Parking ZoneCRBCriminal Records BureauCRMCustomer Relationship ManagementCSCChildren's Social CareCSFChildren and Young PeopleCYPChildren and Young PeopleCYPChildren and Young peoples PlanDCDevelopment for Environment Food and Rural AffairsDFGDisabled Facilities grantDMTDepartment for Environment TeamDSGDedicated Schools GrantE&REnvironmental Management TeamDSGDedicated Schools GrantE&REnvironmental HealthEIAEquality AnalysisEALEnglish as an Additional LanguageEHEnvironmental Review Task GroupESOLEnglish for Speakers of Other LanguagesEUEuropean UnionEYEarly YearsFACSFair Access to Care ServicesFMFacilities ManagementFOIFreedom Of InformationFPNFixed Penalty NoticeFTEFull Time EquivalentGLAGreater Lo	CAMHS	Child and Adolescent Mental Health Services
CENCreative Environmental NetworksCEOCivil Enforcement OfficerCFRCapital Financing RequirementCIPFAChartered Institute of Public Finance and AccountancyCMTCorporate Management TeamCNEAClean Neighbourhood and Environment ActCOMCurrent Operating ModelCPDCentre for Professional DevelopmentCPZContinuing Professional DevelopmentCPZControlled Parking ZoneCRBCriminal Records BureauCRMCustomer Relationship ManagementCSCChildren's Social CareCSFChildren and Young PeopleCYPChildren and Young peoples PlanDCDevelopment ControlDEFRADepartment for Environment Food and Rural AffairsDFGDisabled Facilities grantDMTDepartmental Management TeamDSGDedicated Schools GrantE&REnvironment and RegenerationEALEnglish as an Additional LanguageEHEnvironmental HealthEIAEquality AnalysisEALEnglish for Speakers of Other LanguagesEUEuropean UnionEYEarly Intervention GrantERGEnvironment Review Task GroupESOLEnglish for Speakers of Other LanguagesEUEuropean UnionEYEarly YearsFACSFair Access to Care ServicesFMFacilities ManagementFOIFreedom Of InformationFPNFixed Penalty NoticeFTEFull Time Equi	CC	Children's Centre
CEOCivil Enforcement OfficerCFRCapital Financing RequirementCIPFAChartered Institute of Public Finance and AccountancyCMTCorporate Management TeamCNEAClean Neighbourhood and Environment ActCOMCurrent Operating ModelCPDCentre for Professional DevelopmentCPZContinuing Professional DevelopmentCPZContinuing Professional DevelopmentCPZControlled Parking ZoneCRMCustomer Relationship ManagementCSCChildren's Social CareCSFChildren and Young PeopleCYPChildren and Young PeopleCYPChildren and Young PeopleCYPChildren and Young peoples PlanDCDevelopment ControlDEFRADepartment for Environment Food and Rural AffairsDFGDisabled Facilities grantDMTDepartment and RegenerationE&REnvironment and RegenerationEAEquality AnalysisEALEnglish as an Additional LanguageEHEnvironment Review Task GroupESOLEnglish for Speakers of Other LanguagesEUEuropean UnionEYEarly YearsFACSFair Access to Care ServicesFMFacilities ManagementFOIFreedom Of InformationFPNFixed Penalty NoticeFTEFull Time EquivalentGLAGreater London AuthorityHBHousing Reperities		
CFRCapital Financing RequirementCIPFAChartered Institute of Public Finance and AccountancyCMTCorporate Management TeamCNEAClean Neighbourhood and Environment ActCOMCurrent Operating ModelCPDCentre for Professional DevelopmentCPDContinuing Professional DevelopmentCPDControlled Parking ZoneCRBCriminal Records BureauCRMCustomer Relationship ManagementCSCChildren's Social CareCSFChildren and Young PeopleCYPChildren and Young PeopleCYPChildren and Young peoples PlanDCDevelopment ControlDEFRADepartment for Environment Food and Rural AffairsDFGDisabled Facilities grantDMTDepartmental Management TeamDSGDedicated Schools GrantE&REnvironment and RegenerationEALEnglish as an Additional LanguageEHEnvironmental HealthEIAEquality AnalysisEALEnglish for Speakers of Other LanguagesEUEuropean UnionEYEarly YearsFACSFair Access to Care ServicesFMFacilities ManagementFOIFreedom Of InformationFPNFixed Penalty NoticeFTEFull Time EquivalentGLAGreater London AuthorityHBHousing Renefits		
CIPFAChartered Institute of Public Finance and AccountancyCMTCorporate Management TeamCNEAClean Neighbourhood and Environment ActCOMCurrent Operating ModelCPDCentre for Professional DevelopmentCPDContinuing Professional DevelopmentCPZControlled Parking ZoneCRBCriminal Records BureauCRMCustomer Relationship ManagementCSCChildren's Social CareCSFChildren Schools & FamiliesCYPChildren and Young PeopleCYPChildren and Young peoples PlanDCDevelopment ControlDEFRADepartment for Environment Food and Rural AffairsDFGDisabled Facilities grantDMTDepartmental Management TeamDSGDedicated Schools GrantE&REnvironment and RegenerationEAEquality AnalysisEALEnglish as an Additional LanguageEHEnvironment AssessmentEIGEarly Intervention GrantERTGEnforcement Review Task GroupESOLEnglish for Speakers of Other LanguagesEUEuropean UnionEYEarly YearsFACSFair Access to Care ServicesFMFacilities ManagementFOIFreedom Of InformationFPNFixed Penalty NoticeFTEFull Time EquivalentGLAGreater London AuthorityHBHousing Renefits		
CMTCorporate Management TeamCNEAClean Neighbourhood and Environment ActCOMCurrent Operating ModelCPDCentre for Professional DevelopmentCPDContinuing Professional DevelopmentCPZControlled Parking ZoneCRBCriminal Records BureauCRMCustomer Relationship ManagementCSCChildren's Social CareCSFChildren Schools & FamiliesCYPChildren and Young PeopleCYPChildren and Young peoples PlanDCDevelopment ControlDEFRADepartment for Environment Food and Rural AffairsDFGDisabled Facilities grantDMTDepartmental Management TeamDSGDedicated Schools GrantE&REnvironment and RegenerationEAEquality AnalysisEALEnglish as an Additional LanguageEHEnvironmental HealthEIGEarly Intervention GrantERTGEnforcement Review Task GroupESOLEnglish for Speakers of Other LanguagesEUEuropean UnionEYEarly YearsFACSFair Access to Care ServicesFMFacilities ManagementFOIFreedom Of InformationFPNFixed Penalty NoticeFTEFull Time EquivalentGLAGreater London AuthorityHBHousing Renefits		
CNEAClean Neighbourhood and Environment ActCOMCurrent Operating ModelCPDCentre for Professional DevelopmentCPDContinuing Professional DevelopmentCPZControlled Parking ZoneCRBCriminal Records BureauCRMCustomer Relationship ManagementCSCChildren's Social CareCSFChildren and Young PeopleCYPPChildren and Young PeopleCYPPChildren and Young Peoples PlanDCDevelopment ControlDEFRADepartment for Environment Food and Rural AffairsDFGDisabled Facilities grantDMTDepartment and RegenerationEAEquality AnalysisEALEnglish as an Additional LanguageEHEnvironmental HealthEIGEarly Intervention GrantERTGEnforcement Review Task GroupESOLEnglish for Speakers of Other LanguagesEUEuropean UnionEYEarly YearsFACSFair Access to Care ServicesFMFacilities ManagementFOIFreedom Of InformationFPNFixed Penalty NoticeFTEFull Time EquivalentGLAGreater London AuthorityHBHousing Renefits		
COMCurrent Operating ModelCPDCentre for Professional DevelopmentCPDContinuing Professional DevelopmentCPZControlled Parking ZoneCRBCriminal Records BureauCRMCustomer Relationship ManagementCSCChildren's Social CareCSFChildren and Young PeopleCYPChildren and Young peoples PlanDCDevelopment ControlDEFRADepartment for Environment Food and Rural AffairsDFGDisabled Facilities grantDMTDepartment and RegenerationE&REnvironment and RegenerationEAEquality AnalysisEALEnglish as an Additional LanguageEHEnvironment Review Task GroupESOLEnglish for Speakers of Other LanguagesEUEuropean UnionEYEarly Intervention GrantERGFair Access to Care ServicesFMFacilities ManagementFOIFreedom Of InformationFNFixed Penalty NoticeFTEFull Time EquivalentGLAGreater London AuthorityHBHousing Renefits		
CPDCentre for Professional DevelopmentCPDContinuing Professional DevelopmentCPZControlled Parking ZoneCRBCriminal Records BureauCRMCustomer Relationship ManagementCSCChildren's Social CareCSFChildren Schools & FamiliesCYPChildren and Young PeopleCYPChildren and Young peoples PlanDCDevelopment ControlDEFRADepartment for Environment Food and Rural AffairsDFGDisabled Facilities grantDMTDepartmental Management TeamDSGDedicated Schools GrantE&REnvironment and RegenerationEAEquality AnalysisEALEnglish as an Additional LanguageEHEnvironmental HealthEIGEarly Intervention GrantERTGEnforcement Review Task GroupESOLEnglish for Speakers of Other LanguagesEUEuropean UnionEYEarly YearsFACSFair Access to Care ServicesFMFacilities ManagementFOIFreedom Of InformationFPNFixed Penalty NoticeFTEFull Time EquivalentGLAGreater London AuthorityHBHousing Benefits		•
CPDContinuing Professional DevelopmentCPZControlled Parking ZoneCRBCriminal Records BureauCRMCustomer Relationship ManagementCSCChildren's Social CareCSFChildren Schools & FamiliesCYPChildren and Young PeopleCYPChildren and Young peoples PlanDCDevelopment ControlDEFRADepartment for Environment Food and Rural AffairsDFGDisabled Facilities grantDMTDepartmental Management TeamDSGDedicated Schools GrantE&REnvironment and RegenerationEAEquality AnalysisEALEnglish as an Additional LanguageEHEnvironmental HealthEIAEqualities Impact AssessmentEIGEarly Intervention GrantERTGEnforcement Review Task GroupESOLEnglish for Speakers of Other LanguagesEUEuropean UnionEYEarly YearsFACSFair Access to Care ServicesFMFacilities ManagementFOIFreedom Of InformationFPNFixed Penalty NoticeFTEFull Time EquivalentGLAGreater London AuthorityHBHousing Benefits		
CPZControlled Parking ZoneCRBCriminal Records BureauCRMCustomer Relationship ManagementCSCChildren's Social CareCSFChildren Schools & FamiliesCYPChildren and Young PeopleCYPPChildren and Young peoples PlanDCDevelopment ControlDEFRADepartment for Environment Food and Rural AffairsDFGDisabled Facilities grantDMTDepartmental Management TeamDSGDedicated Schools GrantE&REnvironment and RegenerationEAEquality AnalysisEALEnglish as an Additional LanguageEHEnvironmental HealthEIAEqualities Impact AssessmentEIGEarly Intervention GrantERTGEnforcement Review Task GroupESOLEnglish for Speakers of Other LanguagesEUEuropean UnionEYEarly YearsFACSFair Access to Care ServicesFMFacilities ManagementFOIFreedom Of InformationFPNFixed Penalty NoticeFTEFull Time EquivalentGLAGreater London AuthorityHBHousing Benefits		•
CRMCustomer Relationship ManagementCSCChildren's Social CareCSFChildren Schools & FamiliesCYPChildren and Young PeopleCYPChildren and Young peoples PlanDCDevelopment ControlDEFRADepartment for Environment Food and Rural AffairsDFGDisabled Facilities grantDMTDepartmental Management TeamDSGDedicated Schools Grant&REnvironment and RegenerationEALEnglish as an Additional LanguageEHEnvironmental HealthEIAEqualities Impact AssessmentEIGEarly Intervention GrantERTGEnforcement Review Task GroupESOLEnglish for Speakers of Other LanguagesEUEuropean UnionEYEarly YearsFACSFair Access to Care ServicesFMFacilities ManagementFOIFreedom Of InformationFPNFixed Penalty NoticeFTEFull Time EquivalentGLAGreater London AuthorityHBHousing Benefits	CPZ	
CSCChildren's Social CareCSFChildren Schools & FamiliesCYPChildren and Young PeopleCYPChildren and Young peoples PlanDCDevelopment ControlDEFRADepartment for Environment Food and Rural AffairsDFGDisabled Facilities grantDMTDepartmental Management TeamDSGDedicated Schools GrantE&REnvironment and RegenerationEAEquality AnalysisEALEnglish as an Additional LanguageEHEnvironmental HealthEIGEarly Intervention GrantERTGEnforcement Review Task GroupESOLEnglish for Speakers of Other LanguagesEUEuropean UnionEYEarly YearsFACSFair Access to Care ServicesFMFacilities ManagementFOIFreedom Of InformationFPNFixed Penalty NoticeFTEFull Time EquivalentGLAGreater London AuthorityHBHousing Renefits	CRB	Criminal Records Bureau
CSFChildren Schools & FamiliesCYPChildren and Young PeopleCYPPChildren and Young peoples PlanDCDevelopment ControlDEFRADepartment for Environment Food and Rural AffairsDFGDisabled Facilities grantDMTDepartmental Management TeamDSGDedicated Schools GrantE&REnvironment and RegenerationEAEquality AnalysisEALEnglish as an Additional LanguageEHEnvironmental HealthEIGEarly Intervention GrantERTGEnforcement Review Task GroupESOLEnglish for Speakers of Other LanguagesEUEuropean UnionEYEarly YearsFACSFair Access to Care ServicesFMFacilities ManagementFOIFreedom Of InformationFPNFixed Penalty NoticeFTEFull Time EquivalentGLAGreater London AuthorityHBHousing Renefits		
CYPChildren and Young PeopleCYPPChildren and Young peoples PlanDCDevelopment ControlDEFRADepartment for Environment Food and Rural AffairsDFGDisabled Facilities grantDMTDepartmental Management TeamDSGDedicated Schools GrantE&REnvironment and RegenerationEAEquality AnalysisEALEnglish as an Additional LanguageEHEnvironmental HealthEIGEarly Intervention GrantERTGEnforcement Review Task GroupESOLEnglish for Speakers of Other LanguagesEUEuropean UnionEYEarly YearsFACSFair Access to Care ServicesFMFacilities ManagementFOIFreedom Of InformationFPNFixed Penalty NoticeFTEFull Time EquivalentGLAGreater London AuthorityHBHousing Benefits		
CYPPChildren and Young peoples PlanDCDevelopment ControlDEFRADepartment for Environment Food and Rural AffairsDFGDisabled Facilities grantDMTDepartmental Management TeamDSGDedicated Schools GrantE&REnvironment and RegenerationEAEquality AnalysisEALEnglish as an Additional LanguageEHEnvironmental HealthEIGEarly Intervention GrantERTGEnforcement Review Task GroupESOLEnglish for Speakers of Other LanguagesEUEuropean UnionEYEarly YearsFACSFair Access to Care ServicesFMFacilities ManagementFOIFreedom Of InformationFPNFixed Penalty NoticeFTEFull Time EquivalentGLAGreater London AuthorityHBHousing Benefits		
DCDevelopment ControlDEFRADepartment for Environment Food and Rural AffairsDFGDisabled Facilities grantDMTDepartmental Management TeamDSGDedicated Schools GrantE&REnvironment and RegenerationEAEquality AnalysisEALEnglish as an Additional LanguageEHEnvironmental HealthEIGEarly Intervention GrantERTGEnforcement Review Task GroupESOLEnglish for Speakers of Other LanguagesEUEuropean UnionEYEarly YearsFACSFair Access to Care ServicesFMFacilities ManagementFOIFreedom Of InformationFPNFixed Penalty NoticeFTEFull Time EquivalentGLAGreater London AuthorityHBHousing Benefits		U
DEFRADepartment for Environment Food and Rural AffairsDFGDisabled Facilities grantDMTDepartmental Management TeamDSGDedicated Schools GrantE&REnvironment and RegenerationEAEquality AnalysisEALEnglish as an Additional LanguageEHEnvironmental HealthEIGEarly Intervention GrantERTGEnforcement Review Task GroupESOLEnglish for Speakers of Other LanguagesEUEuropean UnionEYEarly YearsFACSFair Access to Care ServicesFMFacilities ManagementFOIFreedom Of InformationFPNFixed Penalty NoticeFTEFull Time EquivalentGLAGreater London AuthorityHBHousing Benefits		
DFGDisabled Facilities grantDMTDepartmental Management TeamDSGDedicated Schools GrantE&REnvironment and RegenerationEAEquality AnalysisEALEnglish as an Additional LanguageEHEnvironmental HealthEIAEqualities Impact AssessmentEIGEarly Intervention GrantERTGEnforcement Review Task GroupESOLEnglish for Speakers of Other LanguagesEUEuropean UnionEYEarly YearsFACSFair Access to Care ServicesFMFacilities ManagementFOIFreedom Of InformationFPNFixed Penalty NoticeFTEFull Time EquivalentGLAGreater London AuthorityHBHousing Benefits		•
DMTDepartmental Management TeamDSGDedicated Schools GrantE&REnvironment and RegenerationEAEquality AnalysisEALEnglish as an Additional LanguageEHEnvironmental HealthEIAEqualities Impact AssessmentEIGEarly Intervention GrantERTGEnforcement Review Task GroupESOLEnglish for Speakers of Other LanguagesEUEuropean UnionEYEarly YearsFACSFair Access to Care ServicesFMFacilities ManagementFOIFreedom Of InformationFPNFixed Penalty NoticeFTEFull Time EquivalentGLAGreater London AuthorityHBHousing Benefits		•
DSGDedicated Schools GrantE&REnvironment and RegenerationEAEquality AnalysisEALEnglish as an Additional LanguageEHEnvironmental HealthEIAEqualities Impact AssessmentEIGEarly Intervention GrantERTGEnforcement Review Task GroupESOLEnglish for Speakers of Other LanguagesEUEuropean UnionEYEarly YearsFACSFair Access to Care ServicesFMFacilities ManagementFOIFreedom Of InformationFPNFixed Penalty NoticeFTEFull Time EquivalentGLAGreater London AuthorityHBHousing Benefits	DMT	-
EAEquality AnalysisEALEnglish as an Additional LanguageEHEnvironmental HealthEIAEqualities Impact AssessmentEIGEarly Intervention GrantERTGEnforcement Review Task GroupESOLEnglish for Speakers of Other LanguagesEUEuropean UnionEYEarly YearsFACSFair Access to Care ServicesFMFacilities ManagementFOIFreedom Of InformationFPNFixed Penalty NoticeFTEFull Time EquivalentGLAGreater London AuthorityHBHousing Benefits		
EALEnglish as an Additional LanguageEHEnvironmental HealthEIAEqualities Impact AssessmentEIGEarly Intervention GrantERTGEnforcement Review Task GroupESOLEnglish for Speakers of Other LanguagesEUEuropean UnionEYEarly YearsFACSFair Access to Care ServicesFMFacilities ManagementFOIFreedom Of InformationFPNFixed Penalty NoticeFTEFull Time EquivalentGLAGreater London AuthorityHBHousing Benefits	E&R	Environment and Regeneration
EHEnvironmental HealthEIAEqualities Impact AssessmentEIGEarly Intervention GrantERTGEnforcement Review Task GroupESOLEnglish for Speakers of Other LanguagesEUEuropean UnionEYEarly YearsFACSFair Access to Care ServicesFMFacilities ManagementFOIFreedom Of InformationFPNFixed Penalty NoticeFTEFull Time EquivalentGLAGreater London AuthorityHBHousing Benefits	EA	
EIAEqualities Impact AssessmentEIGEarly Intervention GrantERTGEnforcement Review Task GroupESOLEnglish for Speakers of Other LanguagesEUEuropean UnionEYEarly YearsFACSFair Access to Care ServicesFMFacilities ManagementFOIFreedom Of InformationFPNFixed Penalty NoticeFTEFull Time EquivalentGLAGreater London AuthorityHBHousing Benefits		
EIGEarly Intervention GrantERTGEnforcement Review Task GroupESOLEnglish for Speakers of Other LanguagesEUEuropean UnionEYEarly YearsFACSFair Access to Care ServicesFMFacilities ManagementFOIFreedom Of InformationFPNFixed Penalty NoticeFTEFull Time EquivalentGLAGreater London AuthorityHBHousing Benefits		
ERTGEnforcement Review Task GroupESOLEnglish for Speakers of Other LanguagesEUEuropean UnionEYEarly YearsFACSFair Access to Care ServicesFMFacilities ManagementFOIFreedom Of InformationFPNFixed Penalty NoticeFTEFull Time EquivalentGLAGreater London AuthorityHBHousing Benefits		
ESOLEnglish for Speakers of Other LanguagesEUEuropean UnionEYEarly YearsFACSFair Access to Care ServicesFMFacilities ManagementFOIFreedom Of InformationFPNFixed Penalty NoticeFTEFull Time EquivalentGLAGreater London AuthorityHBHousing Benefits		•
EUEuropean UnionEYEarly YearsFACSFair Access to Care ServicesFMFacilities ManagementFOIFreedom Of InformationFPNFixed Penalty NoticeFTEFull Time EquivalentGLAGreater London AuthorityHBHousing Benefits		•
EYEarly YearsFACSFair Access to Care ServicesFMFacilities ManagementFOIFreedom Of InformationFPNFixed Penalty NoticeFTEFull Time EquivalentGLAGreater London AuthorityHBHousing Benefits		
FACSFair Access to Care ServicesFMFacilities ManagementFOIFreedom Of InformationFPNFixed Penalty NoticeFTEFull Time EquivalentGLAGreater London AuthorityHBHousing Benefits		•
FOIFreedom Of InformationFPNFixed Penalty NoticeFTEFull Time EquivalentGLAGreater London AuthorityHBHousing Benefits		
FOIFreedom Of InformationFPNFixed Penalty NoticeFTEFull Time EquivalentGLAGreater London AuthorityHBHousing Benefits		
FPNFixed Penalty NoticeFTEFull Time EquivalentGLAGreater London AuthorityHBHousing Benefits		5
FTEFull Time EquivalentGLAGreater London AuthorityHBHousing Benefits		
HB Housing Benefits	FTE	•
HB Housing Benefits HC&OP Healthier Communities Grader People		
HC&OP Healthier Communities Under People		Housing Benefits
	HC&OP	Healthier Communities and torder People

BUSINESS PLAN – LIST OF ACRONYMS Continued......

Aaronym	Definition
<u>Acronym</u> HCA	Definition
HNES	Homes and Community Agency Housing Needs and Enabling Services
HRRC	Household Reuse and Recycling Centre
ICT	Information and Communications Technology
IFRS	International Financial Reporting Standard
IP	Intellectual Property
IT	Information Technology
iTrent	The Council's payroll system
JD	Job Description
K	£ Thousand
L&D	Learning and Development
LA	Local Authority
LAC	Looked After Children
LALO	Local Authority Liaison Officer
LATS	Landfill Allowances and Trading Scheme
LB	London Borough
LBM	London Borough of Merton
LCGS	London Councils Grant Scheme
LDD	Learning Development and Diversity
LGA	Local Government Association
LLC	Local Land Charges
LSC	Learning Skills Council
LSCB	Local Safeguarding Children's Board
LSP LOBO	Local Strategic Partnership Lenders Option Borrowers Option
MAE	Merton Adult Education
MARAC/D	Multi Agency Risk Assessment Case Conference / Domestic Violence
MCIL	
	Merton Centre for Independent Living
MIS	Management Information System
MP	Member of Parliament
MRP	Minimum Revenue Provision
MSLT1&2	Merton's Senior Leadership Team Levels 1 and 2
MTFS	Medium Term Financial Strategy
MVSC	Merton Voluntary Service Council
NEET	Not in Education Employment or Training
NDR	Non Domestic Rate
O&S	Overview and Scrutiny
OJEU	Official Journal of the European Union
OT	Occupational Therapy
PATAS	Parking And Traffic Appeals Service
PC	Police Constable
PCN	Penalty Charge Notice
PCT PFI	Primary Care Trust Private Finance Initiative
PFI PM&R	Pavement Maintenance and Repair
PPD	Public Protection and Development

BUSINESS PLAN – LIST OF ACRONYMS Continued......

<u>Acronym</u>	Definition
PPP	Policy Planning and Performance
PRS	Private Rented Sector
PVI	Private Voluntary and Independent
QA	Quality Assurance
SC	Sustainable Communities
SEN	Special Educational Needs
SEND	Special Educational Needs and Disabilities
SFA	Skills Funding Agency
SLA	Service Level Agreement
SLWP	South West London Partnership
SME	Subject Matter Expert
SMT SOAs	Senior Management team Super Output Areas
SSQ	School Standards and Quality
SW	South West
SWLSG	South West London and St George's Mental Health NHS Trust
TBC	To Be Confirmed
TEC	Transport and Environment Committee
TFL	Transport For London
TOM	Target Operating Model
TUPE	The Transfer of Undertaking (Protection of Employment) Regulations
VAT	Value Added Tax
VLE	Virtual Learning Environment
VS	Voluntary Sector
YOT	Youth Offending Team

SECTION 2: GENERAL FUND REVENUE BUDGET AND COUNCIL TAX STRATEGY

1. Background to Financial Planning

- 1.1 The approach to Medium Term Financial Planning provides a great deal of flexibility in decision making and enables the impact of alternative options to be modeled. This has assisted with progress towards a balanced budget over the four year plan.
- 1.2 The MTFS has been re-priced and rolled forward a year so that each year from 2022/23 to 2025/26 starts from the approved budget 2021/22 and is built up showing the cumulative effect of variations over the period. Council on 3 March 2021 agreed the Budget 2021/22 and MTFS 2021-25. Whilst a balanced budget was set for 2021/22 there was a gap remaining in future years which needs to be addressed, as shown in the following table:-

	2022/23	2023/24	2024/25	2025/26
	£m	£m	£m	£m
MTFS gap (cumulative)	3,892	11,476	14,344	17,664

Table 1: Budget Gap Council 3 March 2021

- 1.3 Since then, reports to Cabinet on 11 October 2021, 11 November 2021, 6 December 2021 and 17 January 2022 have presented updated information to Members, setting out the financial implications as assumptions have been reviewed and decisions made.
- 1.4 The decisions made in respect of each element of the MTFS impact on the overall financial position of the Authority. To balance the budget over 2022-26, an overall package of decisions of options and variables that need to be included in the budget have been modelled, enabling the impact of different scenarios to be seen. The details set out in this section summarise those that represent the most up to date information available.
- 1.5 The development of the MTFS 2022-26 has continued to be impacted upon by the pandemic which is ongoing. COVID-19 has clearly affected the past two financial years and is going to continue to have implications across the MTFS planning period and as far as possible these have been included in the Business Plan reports to Cabinet.
- 1.6 <u>Setting a Balanced Budget</u>
- 1.6.1 Resource and expenditure projections have been continually updated throughout the year to inform Members and officers of the overall position for 2022-26. A four-year forward plan is presented, but it is still a legal requirement that a balanced (i.e. fully funded) budget is achieved for

2022/23. There are a number of ways in which a balanced budget is achieved:

- Reducing expenditure/costs;
- Identifying new savings or additional income;
- Adjusting the level of Council Tax ;
- Using unallocated reserves as a temporary measure pending the implementation of the options above.
- 1.6.2 Budget savings proposals have been formulated within the overall constraints of the resource projections. The proposals have been approved in principle by the Cabinet and then considered by Overview and Scrutiny Panels as part of the scrutiny process. Scrutiny Panels met during January 2022 and their feedback on the Council's spending proposals is set out in a separate report elsewhere on the agenda for this meeting.
- 1.6.3 The Medium Term Financial Strategy (MTFS) for the Council supports the achievement of the business plan and any financial implications arising from the agreed plan are included in financial planning for 2022/23 and beyond. The MTFS brings together all of the key elements relating to the Council's financial position which are reflected in the General Fund, and the Capital Programme.
- 1.6.4 The last detailed MTFS which was reported to Cabinet on 17 January 2022 showed that the budget gap was:-

	2022/23	2023/24	2024/25	2025/26
Cumulative	£000	£000	£000	£000
MTFS Gap (Cabinet January '22)	0	6,523	14,196	15,770

- 1.6.5 As with previous years, the business planning process is a multi-year approach and this includes a review of total planned expenditure and income over the period 2022-26.
- 1.6.6 There have been further changes to some of the key budget variables as more information has become available and the details are set out in this report.
- 1.6.7 One of the key objectives is to balance the budget and there has been a major improvement in recent years in the ability to look over a long-term period and identify significant savings over more than one year.
- 1.6.8 The Business planning framework aims to enable strategic resource allocation and investment decisions to be made that allow for services to

transform and change at different times in the future and which would otherwise be very difficult to plan under an annual planning framework. This improved long-term financial planning process is the best way to ensure that budgets are robust and sustainable.

2. Local Government Finance Settlement 2022-23

2.1 Local Government Finance Settlement

- 2.1.1 The financial projections in the report to Cabinet on 17 January 2022 were based on the information as announced in the provisional Local Government Finance Settlement on 16 December 2021. Information in this report has been updated as more information has become available. The Settlement was only for one year, 2022/23. While the ongoing pandemic has presented the government with significant challenges, and made it difficult for the government to set out a multi-year settlement for local government, this is the fourth one-year settlement in a row for councils which continues to hamper financial planning and their financial sustainability and has also delayed fair funding reforms. This makes it extremely difficult for the Council to plan over the medium term.
- 2.1.2 The Final Local Government Finance Settlement allocations have not yet been announced but it not anticipated that there will be any significant changes to Merton's funding announced in the Final Settlement. If the final Settlement is received before the meeting there will be a verbal update at the meeting.
- 2.1.3 <u>Public Health Grant</u> Merton's allocation for 2022/23 has not yet been confirmed.
- 2.1.4 <u>Council Tax Referendum Threshold</u> The Final Settlement confirmed that the referendum threshold for principal local authorities such as Merton is as follows:-
 - For 2022-23, the relevant basic amount of council tax is excessive if the authority's relevant basic amount of council tax for 2022-23 is 3% (comprising 1% for expenditure on adult social care, and 2% for other expenditure), or more than 3%, greater than its relevant basic amount of council tax for 2021-22.
- 2.1.5 Latest details on the Local Government Settlement are included in Appendix 2 and have been incorporated into Merton's MTFS where applicable.
- 2.2 Settlement Funding Assessment and Business Rates
- 2.2.1 In the report to Cabinet on 17 January 2022 ,the following information on the Council's provisional Settlement Funding Assessment (Revenue Support Grant + Retained Business Rates) was reported

Table 3: Settlement Funding Assessment 2022/23

 a) Settlement Funding Assessment (RSG + Business Rates) allocations have increased by 0.5% nationally and by 0.6% in London. The details for Merton are:-

MERTON	2021-22 £m	2022-23 £m	Change £m	Change %
Settlement Funding Assessment of which:	41.148	41.311	0.163	0.4
Revenue Support Grant (RSG)	5.187	5.350		
Baseline Funding Level (BFL)	35.961	35.961		
	41.148	41.311		
(Tariff)/Top-Up (Included in BFL)	9.534	9.534		

Table 4: Merton's Core Spending Power 2022/23

b) Core Spending Power will increase by 6.9% in cash terms nationally and 6.7% in London.

Merton's Core Spending Power is as follows:-

	2021-2022	2022-2023	Change	Change
	£m	£m	£m	%
Settlement Funding	41.148	41.311	0.163	0.4
Assessment				
Section 31 Grant	1.874	2.955	1.081	57.7
Council Tax Requirement	99.862	103.492	3.630	3.6
Improved Better Care Fund	4.862	5.009	0.147	3.0
Social Care Grant	4.466	6.282	1.816	40.7
Market Sustainability and Fair	0.000	0.505	0.505	N/A
Cost of Care Grant				
New Homes Bonus	0.612	0.482	(0.130)	(21.2)
Lower tier Services Grant	0.399	0.420	0.021	5.2
2022/23 Services Grant	0.000	2.479	2.479	N/A
Total Core Spending Power	153.223	162.935	9.249	6.0

- 2.2.2 As previously reported in January, because of the continuing adverse effect of Covid-19 on Business Rates income and the increased financial risk as a result, London Boroughs have agreed that it will not be possible to reconstitute the London Business Rates Pool in 2022/23.
- 2.2.3 Therefore, the Business Rates forecast for 2022/23 included in the MTFS will be based solely on Merton's NNDR1 return for 2022/23. It is extremely difficult to forecast Business Rates income over the four year

MTFS period as there are a number of unknowns which can have a significant impact. In particular:-

- The ongoing impact of Covid-19 on Business Rates and the ability of businesses to recover and how long it will take.
- The extent to which the Government provide financial support if the pandemic continues to impact on businesses.
- The impact of the Fair Funding Review on resource allocations (Deferred from 2020/21)
- The impact of Brexit
- Business rates levels in the future and future economic and demographic changes including the decline of the high street and impact on businesses of greater use of on-line shopping
- the level of business rates appeals
- 2.2.4 The figures for Business Rates included in the Settlement Funding Assessment are the Government's estimate based on forecasts of annual uprates since the introduction of Business Rates Retention in 2013/14. The figures in the MTFS are based on the latest forecast of Business Rates included in Merton's NNDR1 form which is a statutory return that local authorities were required to submit to the Government by 31 January.
- 2.2.5 The following table compares the estimate of Business Rates included in the MTFS reported to January Cabinet, the Local Government Finance Settlement Funding Assessment figure and the NNDR1 figure.

	2021/22	MTFS	2022/23	NNDR1
	LGF	Cabinet	LGF	Forecast
	Settlement	17/01/22	Settlement	2022-2023
MERTON	£m	£m	£m	£m
Revenue Support Grant	5.187	5.291	5.350	5.350
Estimated Share of Business Rates	26.247	25.492	26.427	22,846
Top-Up	9.534	9.534	9.534	9.534
Settlement Funding Assessment	41.148	40.317	41.311	37,730
Section 31 Grant	1.874	2.256	2.955	*6,048
Total Business Rates Funding	43.022	42.573	44.266	43,778

Table 5: Merton's Funding from Business Rates 2022-23

* The DLUHC adjust the Section 31 grant for the impact of the multiplier cap and the freezing of the multiplier on the top-up. This will reduce Section 31 grant by c. £0.974m

2.2.6 For 2022/23, it will be assumed that Merton's share of Business Rates will be based on the NNDR1 position as represented by £22.846m in the above table.

2.2.7 The Government will continue to operate a safety net threshold as part of Business Rates Retention. Safety net payments will ensure that a local authority's income does not drop below more than a set percentage of its baseline funding level. The safety net threshold is 7.5%.

3. **Review of Corporate and Technical Provisions**

3.1 Previous reports to Cabinet have set out the details and assumptions on which the budget has been formulated. The latest information is set out in the following paragraphs.

3.2 Review of Technical and Corporate Provisions

- 3.2.1 Technical and corporate adjustments incorporated in the MTFS have been reported to Cabinet throughout the business planning process for 2022/3.
- 3.2.2 The key assumptions included in the MTFS have been continually reviewed and updated as the budget process has developed. It should be noted that any one-off adjustments will need to be addressed in future years. The latest information is set out in the following paragraphs :-

3.3 Inflation

- 3.3.1 Predicting the level of inflation over a four year period with accuracy is not easy, particularly in the current economic climate and given the size of the Council's budget can lead to large variances if the actual inflation levels vary from the assumptions.
- 3.3.2 <u>Pay</u>

In the Spending Review 2020, the government announced that there would be a one-year public sector pay freeze but on 27 October 2021, the Autumn Budget and Spending Review 2021 announced that public sector workers would receive "fair and affordable" pay rises across the 2022/23 to 2024/25 Spending Review period.

Any pay increases will have to be funded from government departments' own budgets, because no new money has been earmarked to fund the rise. The announced departmental spending would grow in real terms by 3.8% a year during the rest of this parliament.

Pay awards for local government workers are agreed in negotiations between employers and trade unions through the National Joint Council for Local Government Services. The Local Government Association, which represents the employer side in the National Joint Council, has said that it is not bound by this pay policy but that pay awards will depend on the funding that local government receives through the financial settlement. The latest estimates for pay inflation included in the MTFS are included in the table below:-

Table 6: Pay inflation

(Cumulative)	2022/23	2023/24	2024/25	2025/26
Pay inflation (%)	2%	2%	2%	2%

Further details on the pay negotiations for 2021/22 and beyond, and the impact on the MTFS will be reported when they are known.

Updates on pay negotiations for the 2021/22 pay award have been previously reported as part of monthly monitoring reports.

London Living Wage

The MTFS includes the following provision for the estimated impact of the London Living Wage (LLW) on council contracts when they come up for renewal:-

Table 7: Provision for additional cost of LLW on major contracts

(Cumulative)	2022/23	2023/24	2024/25	2025/26
	£000	£000	£000	£000
Additional cost of LLW on major contracts	521	711	2,382	2,382
based on contract renewal date				

3.3.3 Prices

The latest estimates for price inflation included in the MTFS are included in the table below and no changes are proposed at the current time:-

Table 8: Price inflation

(Cumulative)	2022/23	2023/24	2024/25	2025/26
Price inflation (%)	2.5%	1.5%	1.5%	1.5%

The Consumer Prices Index (CPI) rose by 5.4% in the 12 months to December 2021, up from 5.1% in November. On a monthly basis, CPI increased by 0.5% in December 2021, compared with a rise of 0.3% in December 2020. The largest upward contributions to the December 2021 12-month inflation rate came from housing and household services and transport, principally from motor fuels and second-hand cars. The Consumer Prices Index including owner occupiers' housing costs (CPIH) rose by 4.8% in the 12 months to December 2021, up from 4.6% in the 12 months to November. The largest upward contributions to the change in the CPIH 12-month inflation rate between November and December 2021 came from food and non-alcoholic beverages, restaurants and hotels, furniture and household goods, and clothing and footwear. These were partially offset by large downward contributions to change from transport, and recreation and culture. The RPI rate for December 2021 was 7.5%, which is up from 7.1% in November 2021.

The latest inflation and unemployment forecasts for the UK economy, based on a summary of independent forecasts are set out in the following table:-

Source: HM Treasury - Forecasts for the UK Economy (January 2022)						
2021 (Quarter 4)	Lowest %	Highest %	Average %			
CPI	3.5	5.1	4.7			
RPI	6.0	6.8	6.6			
LFS Unemployment Rate	4.0	4.7	4.4			
2022 (Quarter 4)	Lowest %	Highest %	Average %			
CPI	1.6	5.1	3.5			
RPI	3.3	6.8	5.0			
LFS Unemployment Rate	3.6	4.7	4.2			

Table 9: Short Term Forecasts for the UK Economy

Independent medium-term projections for the calendar years 2021 to 2025 are summarised in the following table:-

Table 10: Medium Term Forecasts for the UK Economy

Source: HM Treasury - Forecasts for the UK Economy (November 2021)							
	2021 2022 2023 2024 20						
	%	%	%	%	%		
СРІ	2.4	4.0	2.6	2.5	2.3		
RPI	3.8	5.8	4.1	3.7	3.5		
LFS Unemployment Rate	4.7	4.6	4.2	4.1	4.1		

3.3.4 Excess Inflation on volatile budgets

There is a corporate provision which is held to assist services that may experience price increases greatly in excess of the general inflation allowance provided when setting the budget. A 1% increase in price inflation costs the Council c. £1.5m per year. Given the current energy crisis and significant increase in inflation presently being experienced, a further £2m has been included in this provision for 2022/23. This will only be released for specific demonstrable demand.

Table 11 Excess inflation Provision

	2022/23	2023/24	2024/25	2025/26
	£000	£000	£000	£000
Excess Inflation	2,500	500	500	500

The cash limiting strategy is not without risks but if the Government's 2% target levels of inflation were applied un-damped across the period then the budget gap would increase by c. £2.8m by 2025/26.

3.3.5 Income

The MTFS does not include any specific provision for inflation on income from fees and charges. However, service departments can identify increased income as part of their savings proposals.

- 3.4 Collection Fund
- 3.4.1 The Collection Fund is a statutory fund separate from the General Fund. It accounts for income from Council Tax and from NNDR (Business Rates).
- 3.4.2 The Collection Fund accounts are kept on an accrual basis and a surplus or deficit for the year in the collection fund is estimated accordingly. The draft accounts for 2020/21 include the following surplus/deficit for Council Tax and NNDR as at 31 March 2021:-

	Surplus/	Surplus/	Total surplus/
	(deficit) as at	(deficit) as at	(deficit) as at
	31/03/21	31/03/21	31/03/21
	Outturn	Outturn	
	Council Tax	NNDR	
	£000	£000	£000
Central Government	N/A	(16,385)	(16,385)
GLA	(380)	(18,376)	(18,756)
Merton	(1,595)	(14,842)	(16,437)
Total	(1,975)	(49,603)	(51,578)

Table 12: Collection Fund Surplus/Deficit as at 31 March 2021

- 3.4.3 A review of the Collection Fund, related bad debt provisions, write offs, appeals and collection rates in 2021/22 and anticipated collection rates in 2022/23 has been undertaken. With respect to Business Rates, the NNDR1 return has been submitted which analyses the estimated Business Rates for 2022/23, estimated surplus/deficit as at 31st March 2022 and estimated Section 31 Grant for 2022/23, and the allocations between Merton, Central Government, and the GLA. For 2022/23 Business Rate Retention the shares will be 33% central government, 37% GLA and 30% Merton.
- 3.4.4 As a result of the further analysis, the estimated surplus/deficit on the Collection Fund as at 31st March 2022 is as follows:-

	Surplus/	Surplus/	Total
	(deficit) as at	(deficit) as at	surplus/
	31/03/22	31/03/22	(deficit) as
	Estimate	Estimate	at 31/03/22
	Council Tax	NNDR	
	£000	£000	£000
Central Government	N/A	(4,939)	(4,939)
GLA	554	(5,537)	(4,983)
Merton	2,026	(4,490)	(2,464)
Total	2,580	(14,966)	(12,386)
Payable in 2022/23	3,701	(13,052)	(9,351)
Receivable in 2023/24	(1,121)	(1,914)	(3,035)

Table 13: Estimated Collection Fund Surplus/Deficit at 31 March 2022

3.4.5 <u>Collection Fund Deficits 2021/22 – Business Rates and Council Tax</u> This report includes the latest forecasts surplus/deficits for the Collection Fund 2021/22 for council tax and business rates. These will be the final forecasts for 2022/23 to be included within the council's Council Tax requirement 2022/23 and MTFS 2022-26.

Council Tax:

Based on a review in January 2022 of the bad debt provision and amounts to be written off during 2021/22, it is estimated that there will be a forecast surplus of £2,580m arising from Council Tax as at 31 March 2022.

There are three elements which make up the balance as at 31 March 2022. These are set out in the following table:-

Table 14: Estimated Council Tax Surplus in 2021/22 payable in 2022/23

Net Surplus apportionment for 2021/22	GLA £	LBM £	TOTAL £
Adjusted Collection Fund balance for 2021-22	1,025,977	3,795,936	4,821,913
2022-23 Estimated Deficit re 2020/21	(230,711)	(890,387)	(1,121,098)
Total share of the estimated surplus for 2021-22 to be paid in 2022/23	795,266	2,905,549	3,700,816

Business Rates

The calculation of the amounts and apportionments of the estimated Business Rates surplus/deficit element of the Collection Fund are made using the NNDR1 return which has to be made to the DLUHC by 31 January. The NNDR1 for2022/23 is included in Appendix 3.

The calculation has been made more complicated by 2020-21 Collection Fund deficit phasing. On 2 July 2020, the Secretary of State announced that in response to the exceptional circumstances resulting from the COVID-19 pandemic, local authorities would be able to spread the payment of any estimated 2020-21 collection fund deficit over 3 years.

	Government	Merton	GLA	Total
	£000	£000	£000	£000
To be Paid in 2022/23				
Prior Year Surplus/(Deficit)	(964)	(876)	(1,081)	(2,921)
In Year Surplus/(Deficit)	(3,343)	(3,040)	(3.748)	(10,131)
Total to be paid in 2022/23	(4,307)	(3.916)	(4,829)	(13,052)
<u>To be paid in 2023/24</u> Prior Year Surplus/(Deficit)	(632)	(574)	(708)	(1,914)
Total Surplus/(Deficit) @ 31/3/2022	(4,939)	(4,490)	(5,537)	(14,966)

3.4.7 Freedom Passes

Freedom Passes are administered by London Councils on behalf of London boroughs. COVID19 has significantly reduced the use of public transport in London, including among concessionary fares passengers. However, because of the methodology used for settlement of the Freedom Pass scheme with TfL, the full effect of the reduction in journeys will not be realised in savings immediately. The settlement methodology uses journey data for the previous two years to calculate the next year's cost. For example, the settlement for 2021/22 uses the average number of journeys that took place between July and June 2019-20 and 2018-19.

This means that the effects of COVID19 will work through the settlement over the next three years. London Councils has now concluded its annual negotiations with transport operators

The costs of Freedom Passes are driven by two key factors:-

- The estimated average number of journeys made by Freedom Pass holders over the past two years
- Previous work to calculate expected average fares per trip taking into account fare increases and decreases within a "basket of fares"

London Councils have advised that estimating journey numbers is an imprecise art. During the first lockdown in spring 2020, journey numbers on

buses reduced by over 80% and on the underground by over 90%. Since the summer, journey numbers have been increasing, but have been suppressed more recently by new COVID-19 restrictions. Therefore, it has been difficult to determine stable trend lines that could be used for the purposes of forecasting and London Councils may need to return to these estimates as new data becomes available.

Estimates are based on latest demand figures and assumptions about demand returning to pre-pandemic levels over the next two-three years.

The increases over the three year period are driven by:

- Inflation and anticipated fares increases
- The completion of the Elizabeth Line and extra demand it will generate
- An increase in the Freedom Pass population following the fixing of the eligibility age

For Merton, the latest cost estimates over the next three years are as follows:-

	2021/22	2022/23	2023/24	2024/25	2025/26
	£m	£m	£m	£m	£m
Lower range	7.768	5.195	5.526	7.606	9.201
Baseline	7.768	5.195	6.090	8.634	10.269
Higher range	7.768	5.195	6.652	9.663	10.907

Table 16: Estimated cost of Freedom Passes

The table below compares the original budget in the MTFS approved by Council in March 2021 for Freedom Passes with the latest worst case estimate:-

Table 17: Change in Provision for Cost of Freedom Passes

	MTFS	MTFS	MTFS	MTFS
	2022/23	2023/24	2024/25	2025/26
	£m	£m	£m	£m
Merton MTFS (Council March 2021)	7.932	7.932	7.932	7.932
Latest forecast (Higher range)	5.195	6.652	9.663	10.907
Change	(2.737)	(1.280)	1.731	2.975

It is proposed to amend the MTFS to reflect the revised figures which are the most prudent available at the current time.

3.5 **DSG DEFICIT**

3.5.1 The DSG had a cumulative overspend of £24.981m at the end of 2020/21. The Dedicated Schools Grant (DSG) is forecasting an outturn

adverse variance of £12.836m in 2021/22 based on December 2021 monitoring.

- 3.5.2 Merton has been selected as one of the LAs to take part in the 'safety valve' intervention programme with the DfE as it has one of the highest percentage deficits in the country as at the end of 2020/21. The programme aims to agree a package of reform to our high needs system that will bring the DSG deficit to a positive position utilising both revenue and capital monies. We have provided an updated plan to the DfE which they will present to Ministers. Merton had been told that a decision would be made by mid-January, but as yet, there has been no announcement. Therefore, there has been no change to current budgets set aside in the MTFS to offset the deficit. If any announcement is made, the implications on current year's monitoring and the MTFS will be reported to Scrutiny and Cabinet in the new financial year.
- 3.5.3 At the current stage it is proposed to include the following provision in the MTFS for the staff required to address the DSG deficit, which is required regardless of whether we are successful with Safety Valve funding. There will also be an increase in SEN capital expenditure to address the deficit which is currently expected to be grant funded. This will also need to be reviewed, along with the impact on the Capital Strategy, when the outcome of the Safety Valve discussions is known.

	2022/23	2023/24	2024/25	2025/26
	£000	£000	£000	£000
DSG safety Valve (cumulative)	1,100	1,100	1.100	1,100

Table 18: Additional Provision for Cost of DSG

- 3.6 <u>Contingency</u>
- 3.6.1 The latest MTFS includes provision of £1.5m as a contingency to meet unforeseen cost and demand pressures.

3.7 Bad Debt Provision

3.7.1 The bad debt provision is calculated on the basis of an examination of debts within the council's financial systems to assess the probability of their collection. As part of the 2021/22 business planning process, due to the impact of the pandemic on residents and businesses it was deemed prudent to increase the provision for bad debts in 2021/22 and 2022/23 by £1m. Given the ongoing effects of Covid and inflationary pressures at the current time an increase of £0.500m has been made to the 2023/24 provision. The level of provision will be kept under review but over the MTFS period the current provision for bad debts is

Table 19: Provision for Bad Debts

	2022/23	2023/24	2024/25	2025/26
	£000	£000	£000	£000
Bad Debt provision	1,500	1,000	500	500

3.8 <u>Revenuisation</u>

In recent budgets it has been recognised that some expenditure formerly included in the capital programme could no longer be justified as it did not meet the definition of expenditure for capital purposes. Nevertheless, it is important that some of this expenditure takes place and the following amounts are included for 2022-26:-

Table 20: Revenuisation

	2022/23	2023/24	2024/25	2025/26
	£000	£000	£000	£000
Revenuisation	70	70	70	70

The expenditure charged to capital during the current year is being closely monitored and is being reported through the monitoring report.

3.9 <u>Summary of Corporate and Technical Adjustments</u>

3.9.1 The financial implications of the corporate and technical adjustments discussed in this report are summarised in Appendix 4.

4. **Proposed Amendments to Previously Agreed Savings**

4.1 Unachievable Savings

Monitoring of the delivery of savings is important and it is essential to recognise as quickly as possible where circumstances change and savings previously agreed are either not achievable in full or in part or are delayed.

Where this is the case, in the first instance departments are asked to identify replacement savings from elsewhere within their overall budgets. It is accepted that unachievable savings have been more prevalent due to COVID19.

In the report to Cabinet in October, some unachievable savings based on budget monitoring reports for July 2021 were provided for as follows:-

Table 21: Expected Shortfall in Approved Savings in 2022/23

Department	Target Savings 2021/22	Projected Savings 2021/22	Period 5 Forecast Shortfall	Period Forecast Shortfall (P5)	2022/23 Expected Shortfall
	£000	£000	£000	%	£000
Corporate Services	1,322	1,090	232	17.5%	95
Children Schools and Families	1,460	410	1,050	71.9%	400
Community and Housing	2,541	1,557	984	38.7%	860
Environment and Regeneration	1,580	205	1,375	87.0%	750
Total	6,903	3,262	3,641	52.7%	2,105

Department	Target Savings 2020/21	Shortfall 2020/21	Projected Shortfall 2021/22 (July)	Projected Shortfall 2022/23 (July)
	£000	£000	£000	£000
Corporate Services	2,718	883	213	658
Children Schools and				
Families	2,969	664	500	0
Community and Housing	2,460	128	128	128
Environment and				
Regeneration	3,927	3,373	2,837	0
Total	12,074	5,048	3,678	786

In addition, savings from E&R ref.Env2021-04 Emissions Based Charging will not be achieved as follows:-

(Cumulative saving)	2022/23	2023/24	2024/25	2025/26
	£000	£000	£000	£000
Saving Env2021-04 EBC	1,500	900	325	325

4.2 Details of all of the amendments were referred to Overview and Scrutiny Panels and the Commission for scrutiny in January 2022 as part of the overall Savings Information pack circulated to all Members.

5. Departmental Savings Proposals 2022-26 and Service Planning

5.1 It was clear from the outset of the Business Planning process for 2022-26 that significant savings would be required to balance the MTFS over the four year period, with the added uncertainty of how long the pandemic would last.

5.2 Savings Proposals 2022-26

Controllable budgets and Savings Targets for 2022-26

Cabinet on 11 October 2021 agreed savings targets as follows:-

SAVINGS TARGETS BY DEPARTMENT	2022/23 £000	2023/24 £000	2024/25 £000	2025/26 £000	Total £000
Corporate Services	255	3,433	808	726	5,222
Children, Schools and Families	173	2,322	547	491	3,533
Environment and Regeneration	355	4,771	1,123	1,008	7,257
Community and Housing	393	5,281	1,243	1,116	8,033
Total	1,175	15,808	3,720	3,341	24,044
Total (cumulative)	1,175	16,983	20,703	24,044	

Table 22: Savings Targets

- 5.3 Service departments reviewed their budgets to identify savings proposals to meet their savings targets.
- 5.4 As reported to Cabinet in December 2021, some proposals have been identified and progress against targets is summarised in the following table:-

	2022/23 £000	2023/24 £000	2024/25 £000	2025/26 £000	TOTAL £000
Corporate Services	229	25	0	0	254
Children, Schools and Families	178	340	0	0	518
Environment and Regeneration	229	617	(111)	(111)	624
Community and Housing	300	800	0	0	1,100
TOTAL	936	1,782	(111)	(111)	2,496
Cumulative Total	936	2,718	2,607	2,496	

- 5.5 Details of the savings proposals are included in the Savings Information Pack.
- 5.6 Draft Equalities Assessments for new savings are also included in the Savings Information Packs.
- 6. Feedback from the Scrutiny Process:-
- 6.1 Comments from the Overview and Scrutiny Commission on 19 January 2022 are provided in a separate report on the agenda for this meeting.

6.2 Financial Implications of Changes arising from response to Scrutiny

6.2.1 The draft MTFS shown in Appendix 7 includes the impact of the savings recommended. If Cabinet decide to accept any changes to the savings, the MTFS reported to Council on 2 March 2022 will be amended to reflect this.

7. Budgetary Control 2021/22

- 7.1 The revenue budgetary control information below summarises the corporate position using the latest available information as at 31 December 2021 as shown in a separate report on the agenda for 7 February Cabinet. At period 9 to 31 December 2021, the year-end forecast is a net adverse variance of £7.276m when all incremental Covid costs are included, after applying the government Covid-19 grant and the funding confirmed from the income compensation scheme for the first quarter. If the Covid pressures hadn't arisen, the numbers suggest that a favourable variance of c. £4.442m would be reported, however, there may be other impacts on services arising from Covid that are not apparent at this stage. This will be kept under review.
- 7.2 This consists of a net favourable variance of £4.442m excluding COVID19 and unfavourable variance of £11.718m from COVID19:-

	Non COVID19	COVID19	Total
	£000	£000	£000
CS	334	845	1,179
CSF	(218)	714	496
E&R	(2,184)	7,084	4,900
C&H	(2,335)	1,133	(1,202)
Sub-total	(4,403)	9,776	5,373
Corporate	(39)	1,942	1,903
Total	(4,442)	11,718	7,276

 Table 24: Revenue monitoring – Period 9 December 2021

7.3 For the purposes of this report this has been separated into NON-COVID19 and COVID19 variances.

7.4 <u>Non-COVID19</u>

Based on December 2021 monitoring, the following pressures have been flagged:-

 a) <u>Corporate Services:</u> Corporate Governance (Adverse variance £63k), Human Resources (Adverse variance £87k), Corporate items (Housing Benefits Rent Allowances, costs in relation to Merantun, increased legal hard charges and consultancy costs. Adverse variance £688k)

- b) <u>Children's Schools and Families</u>: Education Service (Senior Management, Contracts, Procurement & School Org. ,and Policy Planning and Performance -Adverse variance £595k); Child Social Care and Youth Inclusion (Asylum Seeker costs, Children in Care and Resources Adverse variance £1.102m)
- c) <u>Environment and Regeneration</u>: Regulatory Services (Adverse variance £261k); Parking Services (Adverse variance £4.369m); Waste Services (Adverse variance £395k); Leisure & Culture (Adverse variance £213k); Building and Development Control (Adverse variance £170k)
- d) <u>Community and Housing:</u> Housing General Fund (mainly Temporary Accommodation Adverse variance £328k)

7.5 <u>COVID19</u>

Covid continues to have a significant impact in 2021/22 and there will be some continuing implications on services and income going forward some of which the Government are supporting such as business rates. The pandemic will not be overcome before impacting on 2022/23 and the costs and impact on society in general and council services in particular will not be confined to 2020/21 and 2021/22. It is now clear that there will be some impact carried over to the MTFS 2022-26 period. At the same time there will inevitably need to be some changes to how the Council delivers some services and some of the most affected services, particularly those to vulnerable groups will need to be reviewed.

7.6 Some additional government support has been identified for 2022/23 and its sufficiency will be kept under review and regular updates will be provided as part of monthly monitoring reports during 2022.

7.7 Local government COVID Support for 2022-23

At the Budget on 27 October 2021, the Government announced the introduction of a new business rates relief scheme for retail, hospitality and leisure properties worth almost £1.7 billion in 2022/23. This will support the businesses on high streets and town centres to help them to evolve and adapt to changing consumer demands.

The 2022/23 Retail, Hospitality and Leisure Business Rates Relief scheme will provide eligible, occupied, retail, hospitality and leisure properties with a 50% relief, up to a cash cap limit of £110,000 per business.

As this is a temporary measure for 2022/23 only, the government is not changing the legislation relating to the reliefs available to properties. Instead, the Government will, in line with the eligibility criteria set, reimburse local authorities that use their discretionary relief powers under section 47 of the Local Government Finance Act 1988 (as amended) to grant relief. It will be for individual local billing authorities to adopt a local scheme and determine in each individual case when, having regard to this guidance, to grant relief under section 47.

The government will fully reimburse billing authorities and major precepting authorities for their loss of income under the rates retention scheme as a result of awarding the relief that falls within the definitions in this guidance, using a grant under section 31 of the Local Government Act 2003.

8. Capital Financing and Treasury Management

Treasury Management, Capital Financing and Investment Income:

- 8.1 Details are included in Section 1 of this report. Capital financing costs are derived from the draft capital programme which is included in the Capital Strategy in the Business Plan (Section 1) and estimated revenue funding is built into the MTFS for the level of borrowing that is expected.
- 8.2 Details relating to how the capital programme has changed from that approved by Council in March 2021 to the capital programme for 2022-26 are discussed in the Business Plan (Section 1 Capital Strategy) part of this report and related appendices. The capital programme has continued to be subject to major review as part of monthly monitoring and the process of developing the Business Plan for 2022-26.
- 8.3 In addition to reviewing the capital programme, focus has also been maintained on the treasury management aspects of funding the programme, to improve forecasts of available funding and to minimise as far as possible the costs of funding capital. This has included improved cash flow forecasting to enable the programme to be funded from capital receipts and internal resources for as long as possible to take advantage of current low levels of interest. Work is also continuing to ensure that grants and contributions are utilised effectively and this work will continue into the closing of accounts process for 2021/22 to ensure that the revenue impact of the capital programme is minimised in 2022/23 and beyond.

Revenue Implications of Current Capital Programme

It is important to ensure that the revenue and capital budgets are integrated and not considered in isolation. The revenue implications of capital expenditure can quickly grow if the capital programme is not contained within the Council's capacity to fund it over the longer term. For example, assuming external borrowing, the capital financing costs of funding £1m (on longer-life assets and short-life assets financed in 2022/23) for the next four years of the MTFS would be approximately:-.

Capital financing costs of	2022/23	2023/24	2024/25	2025/26
£1m over the MTFS period	£000	£000	£000	£000
Longer life Assets	10	60	60	60
Short-life assets	10	220	220	220

Table 25: Capital financing costs of £1m over the MTFS period

8.4 There has been limited additions to the capital programme due to the current financial challenges and Budget Managers have been asked to further review current schemes in the programme to either reduce, defer or delete them. Any resulting revisions to the programme will be reported to Cabinet on an ongoing basis, along with any changes required as a result of responding to the five priorities and principles as part of the agreed Merton 2030 response. The current capital provision and associated revenue implications of the approved capital programme, based on November 2021 monitoring information and maximum use of capital receipts were reported to Cabinet in January 2022.

Since January 2022, the capital programme has continued to be reviewed and based on the latest December 2021 monitoring information the current position is:-

	2022/23	2023/24	2024/25	2025/26
	£000	£000	£000	£000
Capital Programme (after slippage)	30,203	21,971	15,830	37,477
Revenue Implications	10,670	11,519	12,575	12,402

Table 26: Capital Programme and Revenue Implications 2022-26

Additional provision for SEN education has been built into the current capital programme for expansion of five primary and secondary schools, alongside provision for a new special school, funded by capital grant, therefore no impact on the General Fund, if we are successful in the outcome of the Safety Valve discussions. This will need to be reviewed when the outcome is known, the impact of which will be reported in the new financial year.

The potential change in the capital programme since Council in March 2021 is summarised in the following table:-

Table 27: Change in Capital Programme and Revenue impact

	2022/23	2023/24	2024/25	2025/26
	£000	£000	£000	£000
Capital Programme:				
- Council March 2020	19,169	14,938	21,840	14,629
- Revised Position with Slippage	30,203	21,971	15,830	37,477
revisions				
Change	11,034	7,033	(6,010)	22,848
Revenue impact				
- Council March 2020	11,599	12,031	13,059	14,010
Revised	10,670	11,519	12,575	12,402
Change	(929)	(512)	(484)	(1,608)

Further work is currently ongoing to review and challenge the assumptions these figures are based on.

8.5 The analysis of the budget for capital financing costs and investment income is set out in the following table:-

Table 28: Details of Budgets for capital financing costs

	2022/23 £000	2023/24 £000	2024/25 £000	2025/26 £000
MRP(net of contributions)	4,960	5,863	6,910	7,786
Interest	6,106	6,041	6,020	4,949
Capital financing costs	11,066	11,904	12,930	12,736
Investment Income	(396)	(385)	(355)	(334)
Net	10,670	11,519	12,575	12,402

9. GENERAL FUND BALANCES AND RESERVES

9.1 In determining an appropriate level of general fund balances previously, an analysis of the overall expenditure of the authority had been prepared. An updated version of this analysis has been prepared and is attached as Appendix 10. The overall level of balances is summarised below and compares with current GF balances of £14.000m as shown in the final accounts for 2020/21. Given the minimum level of risk is indicated to be £13.97m, there is no change proposed to the current GF balance.

Table 29: Indicative range of balances

	Min	Medium	Max
	£m	£m	£m
Level of balances	14.0	34.2	58.4

9.2 An alternative approach would be to look at a percentage based on the net spending of the authority. From the Audit Commission's report

"Striking a Balance", most Chief Officers regarded an amount of between 3 and 5 per cent as a prudent level and the minimum the auditors would consider prudent. There are also some other areas of risk and unknowns in relation to the localisation of business rates and how this impact will flow thorough, in particular in relation to appeals. There is now an amount calculated for Merton called the safety net, below which income must fall before Merton becomes entitled to funding from central government. This approach is set out below, using an amount of 5 per cent for net spending, 7.5% for safety net and 10% for DSG deficit.

Table 30: Indicative level of balances

	£m
Net spending	8.4
Safety Net	1.7
DSG	1.4
Appeals	1.4
Level of balances	12.9

- 9.3 The average level of General Fund balances for outer London boroughs for 2020/21 was £16.024m, with a low of £4.295m and a high of £28.517m.
- 9.4 A review of Merton's reserves has been undertaken and details are shown in Appendix 8. The estimated level of General Fund revenue reserves changes from £105.985m as at 31 March 2021 to £95.081m by 31 March 2026. If the reserves set aside as cover for the DSG deficit are excluded the estimated reserves changes from £82.241m as at 31 March 2021 to £28.790m at 31 March 2026.
- 9.5 The average level of earmarked reserves (excluding schools and HRA) for outer London boroughs for 2020/21 was £117.877m, with a low of £33.712m and a high of £338.700m. Merton, with £98.356m (excluding schools) is ranked 9th highest out of 20 outer London boroughs.

10. Council Tax Strategy

- 10.1 The Localism Act 2011 amended the legislation regarding the calculation of council tax. It also provides for a council tax referendum to be held if an authority increases its relevant basis amount of council tax in excess of principles determined by the Secretary of State.
- 10.2 Council Tax Referendum Principles

The Government proposes the following package of referendum principles for 2022-23 for authorities that relate to Merton:

• a core council tax referendum principle of up to 2% for shire counties, unitary authorities, London boroughs, the GLA general precept, and fire authorities

- an Adult Social Care (ASC) precept of 1% on top of the core principle for local authorities with responsibility for adult social care.
- 10.3 For Merton, a Council Tax increase of 3% (2% general + 1% Adult Social Care) would be regarded as excessive but, for example, a core principle of 1.999% plus Adult Social Care precept of 1% (i.e. 2.999%) would be in accordance with the thresholds set.

11. Council Tax Base

- 11.1 Cabinet on 6 December 2021 agreed the Council Tax Base calculation for 2022/23. Details of the calculation are included as Appendix 3.
- 11.2 For 2022/23 the Council Tax Base has been calculated as:-

Table 31: Council Tax Base 2022/23

Council Tax Base 2022/23	75,754.6

11.3 A separate council tax base calculation has been produced for the properties covered by the Wimbledon and Putney Common Conservators (WPCC) area. For 2022/23 the Council Tax Base for Wimbledon and Putney Commons Conservators has been calculated as:-

Table 32: WPCC Council Tax Base 2022/23

 WPCC Council Tax Base 2022/23
 11,705.0

12. Greater London Authority Precept and Other Levies

- 12.1 The Greater London Authority (GLA) sets a budget for itself and each of the four functional bodies: Transport for London, the London Development Agency, the Metropolitan Police Authority, and the London Fire and Emergency Planning Authority. These budgets together form the consolidated budget.
- 12.2 The Mayor published his draft consolidated budget and provisional council tax precept for 2022-23 on 22 December 2021 for consultation. The consultation on the budget proposals will end on 18 January 2022.
- 12.3 Under these budget arrangements, the GLA's provisional precept on council taxpayers in the 32 London boroughs is £395.59 a £31.93 or 8.8% increase compared to 2021/22. The proposed precept for council taxpayers in the City of London City of London excluding the police element is £118.46 which is a £21.93 (22.7%) increase which excludes the £10 element for the Met Police.

- 12.4 The GLA's precept proposal assumes that the government accedes to the Mayor's request to adjust the council tax excessiveness principles for the GLA (i.e. referendum limits) to accommodate an additional £20 rise to fund transport services in the final local government settlement. If this is not agreed then the final precept figure may change.
- 12.5 The final precept will not be approved formally until the London Assembly budget meeting scheduled for 24 February 2022.

13. Other Levies

13.1 The Council is required by statute to pay certain levies to the organisations listed below. Not all of the levies for 2022/23 have been confirmed and the latest position is as set out in the following table:-

Table 33: Other Levies

	2021/22	2022/23	2022/23
	£000	£000	Change %
London Pension Fund Authority	253	TBA	TBA
Lee Valley Regional Park	178	TBA	TBA
Environment Agency	174	TBA	TBA

13.2 Wimbledon and Putney Commons Conservators (WPCC)

13.2.1 A separate precept is levied in respect of those residents of properties bordering the Wimbledon and Putney Commons. The amount is calculated on the basis of the amount levied by the Commons Conservators and the Band D Council Tax in respect of the WPCC precept in 2022.23 will be £376,231, an increase of £0.023m (6.6%) from the 2021/22 levy of £352,802.

Table 34: Wimbledon and Putney Commons Conservators Precept

	2021/22	2022/23	Change
	£000	£000	%
Wimbledon & Putney Commons Conservators	353	376	6.6%

13.2.2 The average Band D cost to a council taxpayer in the WPCC area has changed from £31.00 in 2021/22 to £32.14 (3.7%) in 2022/23

14 CONCLUSIONS

- 14.1 It is a statutory requirement that the council sets a balanced budget in 2022/23.
- 14.2 In accordance with sections 52ZY and 68 of the Local Government Finance Act 1992 ('the 1992 Act'), section 139A of the Local Government Finance Act 1988, and section 230 of the Local Government Act 1972 authorities are required to supply information required to measure

whether any proposed Council Tax increase is in excess of the principles laid down requiring a local referendum.

- 14.3 The Government return is the Council Tax Requirement form CTR1 and authorities are required to complete and submit this to the Ministry of Housing, Communities and Local Government within 7 days of approving their Council Tax requirements.
- 14.4 The Medium Term Financial Strategy assumes that all of the corporate provisions and proposals for savings, in 2022/23 discussed in this report are agreed and if this is the case, the following financial position is achieved:-

Average Council Tax Calculation at Band D	2021/22 £m	2022/23 £m
Budget Requirement	161.480	167.305
Settlement funding Assessment inc. Section 31 Grant	(41.738)	(43.778)
COVID RNF and LCTS Grant	(6.811)	0
New Homes Bonus	(0.612)	(0.482)
PFI Grant	(4.797)	(4.797)
Adult Social Care Improved BCF	(4.862)	(5.009)
Social Care Grant	(4.446)	(6.282)
Collection Fund – (Surplus)/Deficit	1.647	1.010
Market Sustainability and Fair Cost of Care Fund	0	(0.505)
2022-23 Services Grant	0	(2.479)
Council Tax Requirement	99.861	104.983
Council Tax Base	74,220.0	75,754.6
Average Council Tax*	1,345.48	1,385.84

Table 35: Average Band D Council Tax

* The actual increase is 2.99% and it is important to stay below the 3% threshold to avoid triggering the requirement for a referendum

NB The calculation of the average council tax is subject to Government verification via the submission of a return – Council Tax Requirement Form CTR1.

14.5 The calculation of Band D council tax for properties outside the Wimbledon and Putney Commons Conservators area is as follows:

Table 36: Council Tax calculation

Council Tax Calculation at Band D	2021/22 £m	2022/23 £m
Budget Requirement	161.480	167.305
WPCC	(0.353)	(0.376)
Settlement funding Assessment inc. Section 31 Grant	(41.738)	(43.778)
COVID RNF and LCTS Grant	(6.811)	0
New Homes Bonus	(0.612)	(0.482)
PFI Grant	(4.797)	(4.797)
Adult Social Care Improved BCF	(4.862)	(5.009)
Social Care Grant	(4.446)	(6.282)
Collection Fund – (Surplus)/Deficit	1.647	1.010
Market Sustainability and Fair Cost of Care Fund	0	(0.505)
2022-23 Services Grant	0	(2.479)
Balance to be met from Council Tax	99.508	104.607
Council Tax Base	74,220.0	75,754.6
Council Tax (Band D)	1,340.72	1,380.87

14.6 The implications for the level of Council Tax on a Band D property, including the GLA precept are set out as follows:-

Table 37: Band D Council Tax

Council Tax at Band D	2021/22 £	2022/23 £	% change from 2021/22
Merton (exc. WPCC)	1,340.72	1,380.87	3.0%
GLA Precept (Provisional)	363.66	395.59	8.8%
Implied Council Tax at Band D	1,704.38	1,776.46	4.2%

14.7 A summary Statement of Council Tax requirements and balances based on the proposals set out in this report is attached as Appendix 6, and a revised MTFS summary incorporating the proposed changes set out in this report is provided at Appendix 7.

15. Risk Management

15.1 The management of risk is strategically driven by the Corporate Risk Management Group. This is the central hub of a number of council mechanisms for risk management including a Corporate Key Strategic Risk Register, departmental risk registers and project risk registers. The group collates on a quarterly basis the headline departmental risks and planned mitigation activity from each department, project and partnership, to be put forward for discussion at CMT. Reports on risk are made through the Standards and General Purposes Committee to Cabinet and Council. Developing a corporate business plan and setting a balanced budget 2022-26 and beyond has been highlighted as a key strategic risk on the corporate risk register.

15.2 Currently c.£3.3million of savings are being progressed for 2021-22 coupled with a further c. £0.936m of new savings identified for 2022-26. Current practice is to monitor delivery of savings as part of the monthly Business Plan Monitoring, it is envisaged that given the size of the savings target over the next three years, additional mechanisms may need to be established to monitor more transformational and longer term projects being brought forward as part of the response for Merton 2030.

16. Summary

16.1 Taking into account the changes that have taken place since the Cabinet meeting in January, before taking into account any changes that Cabinet are minded to make following the feedback from Scrutiny, the budget gap in the MTFS has changed to the following:-

	2022/23	2023/24	2024/25	2025/26
Cumulative	£000	£000	£000	£000
Gap exc. Savings	600	7,426	21,552	24,317
Savings	(600)	(2,853)	(2,792)	(2,681)
Gap Net of Savings	0	4,573	18,760	21,636

Table 38: Cumulative MTFS Gap 2022-2026

17 Future Years

- 17.1 As indicated in the updated MTFS there is a gap between the forecast level of resources and budget requirements for later years which will need to be addressed if balanced budgets are to be set for those years. The updated MTFS is set out in Appendix 7.
- 17.2 The budget process for 2023/24 will commence in the new financial year and some of the options available to the Council to eliminate the budget gaps include:-
 - Savings reduction/deletion of services
 - Savings efficiencies including procurement
 - Income increase in fees and charges/new sources of income/commercialisation
 - Council Tax increase
 - Use of balances
 - Options arising from the Investment Strategy

18. Positive Assurance Statement

- 18.1 Section 25(2) of the Local Government Act 2003 requires the Chief Financial Officer of an authority to report on:
 - (a) the robustness of the estimates made for the purposes of the calculations, and
 - (b) the adequacy of the proposed financial reserves.

In doing so, the Director of Corporate Services has had particular regard to the guidance offered by the Chartered Institute of Public Finance and Accountancy and the views of the Council's external auditor. Financial resilience and demonstrating that the Council is a going concern have been important considerations in developing the budget for 2022/23 and MTFS 2022-26

- 18.2 One of the Council's stated principles is to keep council tax at or below the south London average. To achieve this, the Council must have regard to the major risks to its financial position and in particular:
 - Maintaining effective management and delivery of services at a time of escalating price inflation
 - Reaching a satisfactory conclusion to the ongoing negotiations with the Government with respect to the current and increasing DSG deficit and how it is to be funded, cleared and managed within budget in the future
 - The current economic position including future risks relating to continuing uncertainty about how Brexit implementation will affect costs and delivery of services, including staffing
 - Whether budget setting and monitoring processes are robust and effective
 - Demand pressures on the budget
 - Delivering against the five priorities and ten principles of Merton 2030
 - Identifying and achieving cost and income improvements
 - Risks to Government funding levels, particularly in light of the delayed Fair Funding Review and possible revisions to Business Rates Retention
 - Risks to other income streams including Business Rates Retention and proposed reset
 - The ongoing impact of COVID-19 and the level of government support provided
 - The uncertainty that inevitably arises during a local election year
 - Managing an effective approach to working practices as the country moves out of the pandemic.

- 18.3 Since 2010 local government finance issues have been dominated by cuts in government funding and pressure to keep council tax increases down with a recent change in emphasis to allow council tax increases to help alleviate service pressures, particularly in adult social care. This year's Financial Settlement includes a Council Tax referendum threshold for 2022-23 of 3% (comprising up to 1% for expenditure on adult social care and 2% for other expenditure). This was brought into focus in this year's council tax setting where, due to the rapidly increasing level of inflation, the Wimbledon and Putney Commons Conservators proposed levy, meant that there was a minor restraint on the Council's ability to set a council tax increase at the maximum level allowed within the Government's referendum limits. This will need to be kept under review if inflation struggles to get down to the Government's target of 2% over the MTFS.
- 18.4 The continuing suspension of the London Business Rates Pool due to COVID-19 means that there is no opportunity in 2022/23 to take part in an initiative that in the past has provided improved financial incentives from business rates.
- 18.5 Following on from the Spending Review 2022, which will determine the resources overall for local government, the longer term position is uncertain because the Government again only provided a one year Local Government Finance Settlement. In addition, the Government has delayed the "Fair funding review: a review of relative needs and resources" which has the objective to set new baseline funding allocations for local authorities by delivering an up-to-date assessment of their relative needs and resources, using the best evidence available. The current methodology has not been updated since the introduction of the 50% business rate retention system in 2013/14 and following delays in introducing the changes in previous years, the Government has again delayed implementation.

In addition, the Government has delayed introducing Business Rates reforms including the re-set of Business Rates baselines and there are potential changes to the New Homes Bonus scheme which will have implications for all councils.

- 18.6 The redistribution of resources arising from the review could therefore have significant, ongoing implications for the Council's Medium Term Financial Strategy from 2023/24 onwards. The MTFS shows a significant gap from 2024/25 onwards still to be addressed, with increases in council tax already built in and some one-off use of reserves to balance the budget in 2022/23 and keep the gap manageable in 2023/24.
- 18.7 The Council has sufficient reserves to deal with such a position in the short term and will be reviewing transformation of the authority linked to Merton 2030 to identify further saving opportunities over the next four year budgeting period. The Council's reserves and their usage is linked to both the capital and revenue budget. A list of the current reserves held

by the Council is attached at Appendix 8. A new issue arising in 2018/19, was the deficit on the Dedicated Schools Budget, a common issue across London and elsewhere and the gap has continued to grow year on year. However, the scale of the deficit as reported to Cabinet has a significant impact on the Council's resources and potentially the financial resilience of the authority. Discussions with Government are ongoing on but as there has been no notification at this stage of any potential funding, the budgets set out in previous years to offset the deficit have not been changed.

- 18.8 The Budget / MTFS set before you therefore continues to makes provision for the projected high needs overspends. It does this by ensuring that there is sufficient funding to pay for the statutory services which the council has a duty to deliver and any deficit on DSG is set to be currently an unusable earmarked on the balance sheet at the yearend. There has also been no indication that the Statutory Override for the DSG deficit, which allows us to treat the deficit s an unusable reserve is to be extended beyond the end of 2022/23. The Budget / MTFS provided for an equal and opposite provision up to the end of 2020/21 and 50% of the deficit in the following years, to offset the previous projected deficit. In this way the Council is able to offset any deficit but should the DfE provide the appropriate level of additional funds then the Council can reclaim the offsetting provision and reduce its level of projected funding aap. The Council is therefore not funding the DSG deficit at this point but is funding provision for the possibility that it may need to in the future in line with good financial practice or as a result of the conditions of any Safety Valve funding if successful. Even if successful with Safety Valve discussions, contributions to the deficit are likely to be linked to performance and therefore the provision over the MTFS cannot be simply reduced or removed without reviewing the risks of delivery and expansion of school places.
- 18.9 Reserves are likely to reduce overall, and this is a result of their use for the purposes for which they were established and in order to address pressures in demand-led budgets as a result of COVID-19. The overall level therefore remains adequate but will need to be closely managed and the views of the External Auditor may require further actions when they audit our final accounts and provide a view for our Value for Money Assessment.
- 18.10 Chief Officers have reviewed their budgets in line with departmental finance officers and are confident that the budgets set for their services are robust and with the corporate contingency will meet the strategic objectives and performance targets set out in the Business Plan.
- 18.11 In summary, it is the view of the Chief Financial Officer (being the Director of Corporate Services) that the estimates are robust for the purposes of the required budget/council tax calculations and that the Council's reserves are adequate.

DRAFT RESOLUTIONS

Revenue Report:

- 1. Members consider the views of the Overview and Scrutiny Commission set out in a separate report on the agenda (Item 4), and approve the proposed budget for 2022/23 set out in Section 2 of the revenue report, together with the proposed Council Tax levy in 2022/23.
- 2. That it be noted that at its meeting on 6 December 2021 the Council calculated its **Council Tax Base for the year as 75,754.6** in accordance with regulation 3 of the Local Authorities (Calculation of Council Tax Base) Regulations 2012(SI 2012: 2914).
- 3. That it be noted that the Council calculated the *Wimbledon and Putney Commons Conservators (WPCC) Tax Base for the year as 11,705.0* in accordance with regulation 6 of the Regulations, as the amounts of its Council Tax base for the year for dwellings in those parts of its area to which one or more special items relate.
- 4. That the Council agrees 4(a) 4(i) below, which are calculated in accordance with Section 31A to 49B of the Localism Act 2011, amending Section 32 of the Local Government Finance Act 1992.
 - a) being the aggregate of the amounts which the Council estimates for the items set out in Section 31A (2) (a) to (f) of the Act

	£m
Gross Revenue Expenditure of Service Committees	545.418
Corporate Provisions	5.202
Amounts Payable to the Levying Bodies	0.983
Contribution to/(from) Financial Reserves	(10.223)
Gross Expenditure	541.380

b) being the aggregate of the amounts which the Council estimates for the items set out in Section 31A (3) (a) to (d) of the Act

	£m
Gross Income	436.397

c) being the amount by which the aggregate at 4(a) above exceeds the aggregate at 4(b) above, calculated by the Council, in accordance with Section 31(4) of the Act, as its Council Tax Requirement for the year

	£m
Council Tax Requirement for the Council's own purposes	104.983
for 2022/23 (including special expenses re WPCC)	

 d) being the aggregate of the sums which the Council estimates will be payable for the year into its General Fund in respect of revenue support grant, and baseline funding (NNDR) to constitute the Council's Settlement Funding Assessment

	£m
Revenue Support Grant including Transition Grant	5.350
Baseline funding NNDR inc. top-up & Section 31 Grant	38.428
Settlement Funding Assessment	43.778

e) being the amount at 4(c) above, divided by the amount for Council Tax Base at 2 above, calculated by the Council above, in accordance with Section 31B of the Act as the basic amount of its Council Tax for the year (including special items (WPCC)).

	£
Merton's General Band D Council Tax Levy (including	1,385.84
properties within Wimbledon and Putney Commons	
Conservators area)	

 being the aggregate amount of all special items referred to in Section 34(1) of the Act

	£
Wimbledon and Putney Commons Conservators	376,231
Special Levy	

g) being the amount at 4(e) above, less the result given by dividing the amount at 4(f) above by the amount of the Council Tax Base at 2 above in accordance with Section 34 (2) of the Act, as the basic amount of its Council Tax for the year for dwellings in those parts of its area to which no special items (WPCC special levy) relates.

	£
Merton's General Band D Council Tax Levy	1,380.87
(excluding WPCC)	

h) being the amounts given by adding to the amount at 4(g) above, the amounts of the special item or items relating to dwellings in the area of Wimbledon and Putney Commons Conservators (WPCC) mentioned above at 4(f) divided by the amount at 3 above, calculated in accordance with Section 34(1) of the Act, as the basic amounts of its Council Tax for the year for dwellings in the area of WPCC.

	£
Wimbledon and Putney Commons Conservators	1,413.01
Band D	

 being the amounts given by multiplying the amounts at 4(g) and 4(h) above by the number which, in the proportion set out in Section 5(1) of the Act, is applicable to dwellings listed in a particular valuation band divided by the number which in that proportion is applicable to dwellings listed in valuation band D, calculated by the Council, in accordance with Section 30 and 36 of the Local Government Finance Act 1992, as the amounts to be taken into account for the year in respect of categories of dwellings listed in different valuation bands.

		Valuation Bands								
	А	В	С	D	E	F	G	Н		
	£	£	£	£	£	£	£	£		
Part of the Councils Area	920.58	1,074.01	1,227.44	1,380.87	1,687.73	1,994.59	2,301.45	2,761.74		
Parts inc. WPCC	942.01	1,099.01	1,256.01	1,413.01	1,727.01	2,041.01	2,355.02	2,826.02		

5. To note that the Greater London Authority have issued precepts to the Council in accordance with Section 40 of the Local Government Finance Act 1992 for each category of dwellings in the Council's area as indicated in the table below, and that the Council agrees the Council Tax levy for 2020/21 by taking the aggregate of 4(i) above and the Greater London Authority precept.

		Valuation Bands							
Precepting	Α	В	С	D	E	F	G	Н	
Authority	£	£	£	£	£	£	£	£	
GLA	263.73	307.68	351.64	395.59	483.50	571.41	659.32	791.18	

For information purposes this would result in the following Council Tax Levy for Merton residents:-

		Valuation Bands									
	А	В	С	D	Е	F	G	Н			
	£	£	£	£	£	£	£	£			
Part of the Council's Area	1,184.31	1,381.69	1,579.08	1,776.46	2,171.23	2,566.00	2,960.77	3,552.92			
Parts inc. WPCC	1,205.74	1,406.69	1,607.65	1,808.60	2,210.51	2,612.42	3,014.34	3,617.20			

PROVISIONAL LOCAL GOVERNMENT FINANCE SETTLEMENT 2022/23

Background

The Chancellor of the Exchequer published an Autumn Budget 2021 and Spending Review 2021 on 27 October 2021 .A summary of the key points was included in the Report to Cabinet on 8 November 2021. The figures included in these documents underlie the allocations to local authorities announced in the Provisional Local Government Finance Settlement 2022/23 on 16 December 2021. Details on the Provisional Local Government Finance Settlement 2022/23 are provided in this Appendix.

Overview of the Provisional Local Government Settlement 2022-23

Details of the provisional Local Government Settlement were published on 16 December 2021.

This is a summary of the main details included in the Provisional Settlement, with particular emphasis on the implications for Merton.

1. Provisional Local Government Settlement

1.1 <u>Settlement Funding Assessment (SFA)</u>

This section sets out the main details included in the Provisional Settlement and assesses the implications for Merton's finances as set out in the Medium Term Financial Strategy (MTFS).

The Settlement outlined core funding allocations (Settlement Funding

The Settlement Funding Assessment is the total of Revenue Support Grant (RSG) and Baseline Funding (BF) from Business Rates. There has been an increase of 0.5% in SFA nationally in 2022/23. Details of changes in SFA for England, London boroughs and in Merton are summarised in the following table:-

	2018/19 Final £m	2019/20 Final £m	2020/21 Final £m	2021/22 Final £m	2022/23 Provisional £m
Merton (£m) Annual % Change	44.662	40.460 -9.4%	41.120 1.6%	41.148 0.1%	41.311 0.4%
Cumulative % change		-9.4%	-7.9%	-7.9%	-7.5%
England (£m)	16,943.064	15,958.163	16,208.506	16,206.706	16,282.153
Annual % Change		-5.8%	1.6%	0.0%	0.5%
Cumulative % change		-5.8%	-4.3%	-4.3%	-3.9%
London Boroughs (£m)	2,901.229	2,713.504	2,757.716	2,760.736	2,777.718
Annual % Change		-6.5%	1.6%	0.1%	0.6%
Cumulative % change		-6.5%	-4.9%	-4.8%	-4.4%

The Provisional Settlement broadly reflects the details set out in the Spending Round 2021. The main details are:-

a) Settlement Funding Assessment (RSG + Business Rates) allocations have increased by 0.5% nationally and by 0.6% in London. The details for Merton are:-

	2021-2022	2022-23	Change	Change
MERTON	£m	£m	£m	%
Settlement Funding Assessment	41.148	41.311	0.163	0.4
of which:				
Revenue Support Grant (RSG)	5.187	5.350		
Baseline Funding Level (BFL)	35.961	35.961		
	41.148	41.311		
(Tariff)/Top-Up (Included in BFL)	9.534	9.534		

1.2 <u>Core Spending Power</u>

Core Spending Power is the Government's measure of the resources available to local authorities to fund service delivery. In 2021-22 it includes "roll forward" of core components from 2019-20 and also injects significant new funding into social care

Core Spending Power in 2021-22 is therefore made up of:

- Settlement Funding Assessment
- Estimated Council Tax Requirement excluding Parish Precepts
- Compensation via Section 31 grant for under-indexing the business rates multiplier
- Additional Council Tax revenue from referendum principle for social care
- Potential additional Council Tax revenue from referendum principle for all districts.
- Improved Better Care Fund inc. Winter Pressures Grant
- New Homes Bonus and New Homes Bonus Returned Funding;
- Rural Services Delivery Grant
- Adult Social Care Support grant
- Social Care Grant equalised for impact of ASC precept for 2022-23
- Lower Tier Services Grant
- Market Sustainability and Fair Cost of Care Fund: to support local authorities, prepare markets for reform and move towards paying providers a fair cost of care
- Services Grant 2022-23: a new, one-off grant to support all services delivered by councils

As Core Spending Power includes a number of assumptions, this is unlikely to be an accurate reflection of the actual resources available to local authorities. In particular it assumes:-

- All authorities that are eligible raise the social care precept to its maximum of 1% in 2022-23
- All authorities increase overall council tax by the maximum amount (2% in 2022-23)
- Tax base increases at the same average rate for each authority as between 2017-18 to 2021-22
- New Homes Bonus allocations are based on the share of NHB to date

In England the level of assumed spending power will increase by £2.2 bn (4.5%) in 2021-22 . In London boroughs the assumed increase is £310.8m (4.3%) in 2021/22

Core Spending Power	2018/19 Final	2019/20 Final	2020/21 Final	2021/22 Final	2022/23 Provisional	2022/23 Change
	£m	£m	£m	£m	£m	%
England	45,098.3	46,213.3	48,999.1	50,392	53 <i>,</i> 856.5	6.9%
London Boroughs	6,731.4	6,848.2	7,257.8	7,440.9	7,936.6	6.7%
Merton	139.6	142.2	150.3	153.2	162.9	6.3%

A summary of Merton's assumed Core Spending Power from 2018/19 to 2022/23 is included in the following table:-

Detailed Breakdown of Core Spending Power – Merton

	Final	Final	Final	Final	Provisional	Annual Change (21-22 to 22-23)	Cumulative Change (18-19 to 22-23)
	2018/19	2019/20	2020/21	2021/22	2022/23		
	£m	£m	£m	£m	£m	%	%
Council Tax	87.009	92.370	97.386	99.862	103.492	3.6%	18.9%
SFA	44.662	40.460	41.120	41.148	41.311	0.4%	(7.5)%
S.31 grant Compensation for business rates	0.793	1.153	1.441	1.874	2.955	57.7%	272.6%
Improved Better Care Fund	3.523	4.114	4.862	4.862	5.009	3.0%	42.2%
New Homes Bonus	2.371	2.108	1.438	0.612	0.482	(21.2)%	(79.7)%
Adult Social Care Support Grant	0.467	0.000	0.000	0.000	0.000	0.0	-
Winter Pressures Grant	0.748	0.748	0.000	0.000	0.000	0.0	-
Social Care Support Grant	0.000	1.278	0.000	0.000	0.000	0.0	-
Social Care Grant	0.000	0.000	4.058	4.466	6.282	40.7%	-
Market Sustainability and Fair Cost of Care Fund	0.000	0.000	0.000	0.000	0.505	-	-
Lower Tier Services Grant	0.000	0.000	0.000	0.399	0.420	5.3%	-
22/23 Services Grant	0.000	0.000	0.000	0.000	2.479	-	-
Core Spending Power	139.574	143.231	150.305	153.223	162,935	6.3%	16.7%

- 1.3 <u>Council tax referendum principles for principal local authorities</u> In terms of controlling the level of council tax increases that local authorities can set in 2022-23, without the need for a local referendum, the Government has decided that the core principles to be applied to authorities with social care responsibilities including London boroughs such as Merton are:-
 - For 2022-23, the relevant basic amount of council tax is excessive if the authority's relevant basic amount of council tax for 2022-23 is 3% comprising 1% for expenditure on adult social care and 2% for other expenditure), or more than 3%, greater than its relevant basic amount of council tax for 2021-22.

Police and Crime Commissioners (PCCs) including the GLA charge for the Metropolitan Police will be allowed increases of £10. The consultation document notes that the Mayor of London is currently considering his approach to the future funding of Transport for London, and that the Government will consider any proposals he makes about the future level of the GLA precept in response to this consultation. The Mayor is currently considering whether to raise council tax by £20 a year to help fund TfL.

The financial projections in this report are based on the following levels of council tax increase:-

	2022/23	2023/24	2024/25	2025/26
	%	%	%	%
Council Tax increase - General	1.99	2.00	2.00	2.00
Council Tax increase - ASC	1.00	0	0	0
Total	2.99	2.00	2.00	2.00

1.4 <u>Special and specific grants</u>

The distribution of a number of grants was published alongside the Provisional Settlement. Within core spending power these include:-

- New Homes Bonus
- Improved Better Care Fund
- Rural Services Delivery Grant (not applicable to London)
- Compensation for under-indexing the business rates multiplier
- Social Care Grant

1.4.1 <u>New Homes Bonus</u>

The New Homes Bonus was introduced in 2011 to provide an incentive for local authorities to encourage housing growth in their areas by rewarding local authorities for net additional homes added to the council tax base. It is paid annually from a top-slice of RSG. The Government has committed to reforming the NHB, but the consultation rules that the Government has decided to maintain the current approach to the NHB payments in 2022-23.

The Government is proposing a new round of NHB payments (year 12 payments) in 2022-23.

The allocations for 2022-23 will be funded through a £554 million top slice of RSG.

The Government has not changed the calculation process for year 12 payments, and the methodology is the same as in 2021-22. Year 12 payments will be calculated as units for reward above a payments baseline of 0.4%, multiplied by the average band D council tax payment, with an additional payment made for affordable homes. The Government intends to honour previously announced legacy payments in the 2022-23 allocations. This means paying legacy payments associated with year 9 (2019-20)

Merton's increase in units in 2022/23 is 0.45% and slightly more than the 0.4% baseline and therefore Merton receives additional NHB of £152,654 in 2022/23 plus the NHB relating to year 9 (£329,759), totalling £482,413.

- 1.4.2 <u>Compensation for under-indexing the business rates multiplier:</u> The level of compensation for under-indexing of the business rates multiplier as a result of previous decisions to cap business rates increases by past governments.
- 1.4.3 Improved Better Care Fund

The Improved Better Care Fund (iBCF) will be increased by £63m (3%) and £10m in London. This will be an inflationary uplift on 2021-22 allocations in line with the September 2020 to September 2021 change in the Consumer Price Index (CPI). The distribution formula remains unchanged and the grant will continue to be required to be pooled as part of the Better Care Fund .

Merton's allocation is:-

Improved Better Care	2021-22	2022-23	Change	Change
Fund	£m	£m	£m	%
Merton	4.862	5.009	0.147	3.0

1.4.4 Social Care Grant

Social Care Grant allocations will be increased by £636m in 2022-23. This brings the total of the grant to £2.35 billion, with £556 million allocated using the Adult Social Care Relative Needs Formula (RNF) and a further £60 million to equalise the variation in yield from the ASC precept. If the terms are the same as for previous years, this grant will not be ringfenced, and conditions on reporting requirements will not be attached. In particular, it will be for local authorities to determine how much of it should be spent on adult social care and how much should be spent on children's social care.

Merton's allocation is:-

Social Care Grant	2021-22	2022-23	Change	Change
	£m	£m	£m	%
Merton	4.466	6.282	1.816	40.7

Department of Health and Social Care's Market Sustainability and Fair Cost of Care Fund

This is a £162 million fund to support local authorities to prepare their markets for reform and move towards paying providers a fair cost of care. It will be allocated using the existing ASC Relative Needs Formula.

Merton's allocation is:-

Market Sustainability and Fair Cost of Care Fund	£m
Merton	0.505

The government says that it will work closely with local government to determine appropriate grant conditions, national guidance and distribution mechanisms for funding allocations in 2023 to 2024 and 2024 to 2025 and has indicated that £600 million will be allocated nationally via this grant in those years.

Outside of the Provisional Settlement, more information on a number of other grants has been advised as follows:-

1.5 <u>Provisional Settlement Consultation Response</u> The Government's consultation period on the provisional settlement figures has a deadline of 13 January 2022.

THE COLLECTION FUND, COUNCIL TAX BASE AND BUSINESS RATES

1. Introduction

1.1 This appendix summarises three key areas which are fundamental to the Council's revenue resource generation. It sets out the procedures and calculations that underpin each of them.

2. Collection Fund

- 2.1 The Collection Fund is a statutory fund separate from the General Fund. It accounts for income from Council Tax, including those properties within the Wimbledon and Putney Commons Conservators area. The bodies on whose behalf the council tax income has been raised are the Council and the Greater London Authority (which includes the services of the Metropolitan Police and the London Fire and Emergency Planning Authority (LFEPA). The Council's demand on the Collection Fund is by its General Fund. The Greater London Authority's demand is expressed as a precept.
- 2.2 Under the localised arrangements for council tax support, the Collection Fund entries for council tax remain unchanged, and council tax discounts reduce the council tax base and the amount of collectable council tax income.
- 2.3 The Collection Fund also accounts for National Non-Domestic Rates and there have been significant changes to the treatment of NNDR due to the changes to local government funding arising from business rates retention and the Local Government Finance Act 2012 (Section 3, part 2).
- 2.5 The Collection Fund will account for receipts from business ratepayers, together with payments:
 - to central government in respect of the central share. This will be 33% in 2022/23
 - to/from central government in respect of transitional protection payments where applicable
 - to relevant precepting authorities in respect of their share of rating income, in Merton's case this is central government and the GLA (37%).
- 2.6 While there remains a single Collection Fund, local authorities now have to be able to separate the elements relating to council tax and non-domestic . rates and calculate separate surpluses or deficits on each.
- 2.7 A billing authority needs to ensure that its collection fund has sufficient resources to meet the demands on it at all times. To the extent that there is insufficient in the collection fund to meet those demands at any time, the billing authority has temporarily to "borrow" from its general fund.

- 2.8 The Collection Fund accounts are kept on an accrual basis and a surplus or deficit for the year in the collection fund is estimated accordingly.
- 2.9 The audited accounts for 2020/21 include the following surplus/deficit for Council Tax and NNDR as at 31 March 2021:-

	Surplus/	Surplus/	Total
	(deficit) as at	(deficit) as at	surplus/
	31/03/21	31/03/21	(deficit) as
	Outturn	Outturn	at 31/03/21
	Council Tax	NNDR	
	£000	£000	£000
Central Government	N/A	(16,385)	(16,385)
GLA	(380)	(18,377)	(18,757)
Merton	(1,595)	(14,841)	(16,436)
Total	(1,975)	(49,603)	(51,578)

2.10 Surplus/Deficit as at 31 March 2022

An initial estimate of the surplus/deficit on the Collection Fund as at 31 March 2022 due to council tax and business rates is undertaken for budgeting purposes and this will be updated following the closure of accounts procedures for 2021/22.

A review of the Collection Fund, related bad debt provisions, write offs, appeals and collection rates in 2021/22 and anticipated collection rates in 2022/23 has been undertaken.

a) Council Tax

Based on a review in January 2022 of the bad debt provision and amounts to be written off during 2021/22, it is estimated that there will be a forecast surplus of £2,580m arising from Council Tax as at 31 March 2022. The £2.580m consists of a surplus of £3.701m payable in 2022/23 and the balance of the Exceptional Balance deficit of £1.121m.

There are three elements which make up the balance as at 31 March 2022. These are set out in the following table:-

Net Surplus apportionment for 2021/22	GLA £	LBM £	TOTAL £
Adjusted Collection Fund balance for 2021-22	1,025,977	3,795,936	4,821,913
2022-23 Estimated Deficit re 2020/21	(230,711)	(890,387)	(1,121,098)
Total share of the estimated surplus for 2021-22 to be paid in 2022/23	795,266	2,905,549	3,700,816

b) Business Rates

The calculation of the amounts and apportionments of the estimated Business Rates surplus/deficit element of the Collection Fund are made using the NNDR1 return which has to be made to the DLUHC by 31 January. The NNDR1 for2022/23 is included with this Appendix.

The calculation has been made more complicated by 2020-21 Collection Fund deficit phasing. On 2 July 2020, the Secretary of State announced that in response to the exceptional circumstances resulting from the COVID-19 pandemic, local authorities would be able to spread the payment of any estimated 2020-21 collection fund deficit over 3 years.

	Government	Merton	GLA	Total
	£000	£000	£000	£000
To be Paid in 2022/23				
Prior Year Surplus/(Deficit)	(964)	(876)	(1,081)	(2,921)
In Year Surplus/(Deficit)	(3,343)	(3,040)	(3.748)	(10,131)
Total to be paid in 2022/23	(4,307)	(3.916)	(4,829)	(13,052)
<u>To be paid in 2023/24</u> Prior Year Surplus/(Deficit)	(632)	(574)	(708)	(1,914)
Total Surplus/(Deficit) @ 31/3/2022	(4,939)	(4,490)	(5,537)	(14,966)

<u>Summary</u>

As a result of the further analysis, the estimated surplus/deficit on the Collection Fund as at 31st March 2022 is as follows:-

Estimated Collection Fund Surplus/Deficit at 31 March 2022

	Surplus/	Surplus/	Total
	(deficit) as at	(deficit) as at	surplus/
	31/03/22	31/03/22	(deficit) as
	Estimate	Estimate	at 31/03/22
	Council Tax	NNDR	
	£000	£000	£000
Central Government	N/A	(4,939)	(4,939)
GLA	554	(5,537)	(4,983)
Merton	2,026	(4,490)	(2,464)
Total	2,580	(14,966)	(12,386)
Payable in 2022/23	3,701	(13,052)	(9,351)
Receivable in 2023/24	(1,121)	(1,914)	(3,035)

3. Council Tax Base 2022/23

- 3.1 The council tax base is the measure of the number of dwellings to which council tax is chargeable in an area or part of an area. The Council Tax base is calculated using the properties from the Valuation List together with information held within Council Tax records. The properties are adjusted to reflect the number of properties within different bands in order to produce the Council Tax Base (Band D equivalent).
- 3.2 Since 2013/14 the Council Tax Base calculation has been affected by the introduction of the new local council tax support scheme and technical reforms to council tax. On 30 November 2012, new regulations set out in the Local Authorities (Calculation of council Tax Base) Regulations 2012 (SI 2012:2914) came into force. These regulations ensure that new local council tax support schemes, implemented under the Local Government Finance Act 2012, are fully reflected in the council tax base for all authorities.
- 3.3 Under the regulations, the council tax base is the aggregate of the relevant amounts calculated for each valuation band multiplied by the authority's estimated collection rate for the year.
- 3.4 The relevant amounts are calculated as
 - number of chargeable dwellings in each band shown on the valuation list on a specified day of the previous year,
 - adjusted for the number of discounts, and reductions for disability, that apply to those Dwellings
- 3.5 All authorities notify the MLUHC of their unadjusted Council Tax Base using a CTB Form using valuation list information as at 13 September 2021.
- 3.6 The CTB form (October 2021) includes the latest details about the Council Tax Support Scheme and the technical reforms which impacted on discounts and exemptions.
- 3.7 There is a separate council tax base for those properties within the area covered by Wimbledon and Putney Commons Conservators. The Conservators use this, together with the Council Tax bases from RB Kingston, and Wandsworth to calculate the levy which is charged each year.

3.8 Assumptions in the MTFS for calculating the 2022/23 Council Tax Base

- 3.8.1 In producing a forecast of council tax yield in future years, there are two key variables to be considered:-
 - the year on year change in Council Tax Base
 - the council tax collection rate

3.8.2 The draft MTFS reported to Cabinet assumes that the Council Tax Base increases by 0.5% per year and that the collection rate is 98% in each of the years.

4. UNADJUSTED COUNCIL TAX BASE 2022/23

- 4.1 Information from the October 2021 Council Tax Base Return
- 4.1.1 The Council makes two CTB returns, one for the whole area of the borough and the other for the area covered by the Wimbledon and Putney Common Conservators for which an additional levy is applied.
- 4.1.2 From the CTB Returns, prior to incorporating an assumed collection rate, the unadjusted council tax bases are

Unadjusted Council Tax Base	2022/23
Merton – General	77,300.6
Wimbledon & Putney Common Conservators	11,943.9

5. ASSUMPTIONS IN THE MTFS ADJUSTING FOR COVID19

- 5.1 Other than changes in the actual council tax rates levied, in producing a forecast of council tax yield in future years, there are two key variables to be considered:-
 - the year on year change in Council Tax Base
 - the council tax collection rate
- 5.2 Cabinet approved the Council Tax Base for 2022/23 in December 2021. This assumed that the collection rate will be 98% in 2022/23. The MTFS assumes that the collection rate will be 98% in 2022/23 and rise to 98.75% in future years. This assumes that the collection rate will eventually return to the levels prior to the pandemic.
- 5.3 Based on these assumptions the revised estimated Council Tax Base used in the MTFS 2022-26 is as set out in the following table:-

Council Tax Base - Revised Calculation 2022/23 to 2025/26				
	2022/23	2023/24	2024/25	2025/26
Council Tax Base	77,300.6	77,300.6	77,687.1	78,075.5
Assumed Annual increase		386.5	388.4	390.4
Estimated Council Tax Base before collection rate adjustment	77,300.6	77,687.1	78,075.5	78,465.9
Collection Rate	98.00%	98.75%	98.75%	98.75%
Estimated Council Tax Base after collection rate adjustment	75,754.6	76,716.0	77,099.6	77,485.1

5.4 The regulations require that the Council Tax Requirement calculated for the forthcoming year is actually credited to the General Fund and any difference arising from actual collection rates is recognised in future years as part of the surplus/deficit calculation

6. IMPLICATIONS FOR COUNCIL TAX YIELD 2022-26

6.1 Based on a collection rate of 98% (paragraph 3.8.2 and 5.2 refer), on a like for like basis (i.e. assuming council tax charges do not change) the estimated income in 2022/23 compared to 2021/22 is summarised in the following table:-

Council Tax: Whole area	2021/22	2022/23
Tax Base	74,220.0	75,754.6
Band D Council Tax	1,340.72	1,340.72
Estimated Yield	£99.508m	£101.566m
Change: 2021/22 to 2022/23 (£m)	£2.058m	
Change: 2021/22 to 2022/23 (%)	2.07%	

- 6.2 Analysis of changes in yield 2021/22 to latest 2022/23
- 6.2.1 The reasons for the change in estimated yield, excluding any change in Council Tax level, between 2021/22 and the latest 2022/23 estimate based on the CTB data are:-
 - Change in Council Tax Base from by 785.5 from 76,515.1 to 77,300.6 which multiplied by the Band D Council Tax of £1,340.72 results in increased yield of c. £1.053m
 - Change in Council Tax collection rate of 1% from 97% to 98%, equivalent to additional council tax base of 742 which multiplied by the Band D Council Tax of £1,340.72 results in increased yield of c. £0.995m

6.2.2 An exact reconciliation for the change between years is not possible because of changes in distribution of Council Tax Support and discounts and benefits, and premiums between years and bands. However, broadly the changes can be analysed as follows:-

a) Number of Chargeable Dwellings and Exempt Dwellings

Between years the number of properties increased by 521 from 85,612 to 86,133 and the number of exempt dwellings reduced by 17 from 1,011 to 994. This means that the number of chargeable dwellings increased by 538 between years. Based on a full charge, this equates to additional council tax of £0.721m.

b) Amount of Council Tax Support Reduction

Based on October 2020 there was a reduction of 8,320.7 to the Council Tax Base for local council tax support. This has reduced to 8,086.0 based on October 2021 which is a change of 234.7 and equates to an increase in council tax of about £0.315m.

c) <u>Changes in Discounts, Exemptions and Premiums</u>

Overall, the number of properties subject to discounts or exemption increased by 907 and those subject to premiums increased by 57 between October 2020 and October 2021.

d) Change in collection rate

There has been a change made to the estimated collection rate of 1%, which has increased from 97% to 98%.

<u>Summary</u>

The following puts the individual elements together to show how the potential council tax yield changes between 2021/22 and 2022/23:-

	Approx. Change in Council Tax Base	Approx. Change in Council Tax yield
		£m
Increase in number of chargeable dwellings	538.0	0.721
Change in Council Tax Support Reductions	234.7	0.315
Change in discounts, exemptions, premiums and distribution	19.9	0.027
Change in collection rate	742.0	0.995
Total	1,534.6	2.058

6.3 **Council Tax Yield 2022/23**

6.3.1 The draft MTFS assumes a Council Tax increase of 3% in 2022/23 (2% general, 1% Adult Social Care). Assuming this the estimated Council Tax yield for 2022/23 is:-

Council Tax:	Tax Base	Band D 2022/23	Council Tax Yield	Council Tax Yield
Whole area	2400	_0/_0	2022/23	2021/22
Merton	75,754.6	1,380.87	£104.607m	£99.508m

- 6.3.2 The Spending Review 2021, included the following guidance with respect to Council Tax Referendum Principles:-
 - The referendum threshold for increases in council tax is expected to remain at 2 per cent per year. In addition, local authorities with social care responsibilities are expected to be able to increase the adult social care precept by up to 1 per cent per year.
- 6.3.3 The Department for Levelling Up, Housing and Communities (DLUHC) confirmed this guidance and set out full details of the council tax referendum principles in the Provisional Local Government Finance Settlement announced in December 2021.
- 6.3.4 The updated MTFS is based on the following assumptions:-

	2022/23	2023/24	2024/25	2025/26
Increase in CT Base	0.5%	0.5%	0.5%	0.5%
Collection Rate	98%	98.75%	98.75%	98.75%
Council Tax – General*	2%	2%	2%	2%
Council Tax – Adult Social Care†	1%	0%	0%	0%

* Current threshold for referendum, confirmed in the Provisional Settlement † Announced in Budget allowed to set 1% ASC precept

- 6.3.5 It should be noted that the referendum principles relate to the average increase in the level of council tax increase. This means that it is necessary to take into account the level of increase in the Wimbledon and Putney Commons Conservators special levy which applies to those properties that are on the boundary of the Commons.
- 6.3.6 The Band D Council Tax in respect of the WPCC precept in 2022.23 will be £376,231, an increase of £0.023m (6.6%) from the 2021/22 levy of £352,802.

Wimbledon and Putney Commons Conservators Precept

	2021/22	2022/23	Change
	£000	£000	%
Wimbledon & Putney Commons Conservators	353	376	6.6%

The average Band D cost to a council taxpayer in the WPCC area has changed from £31.00 in 2021/22 to £32.14 (3.7%) in 2022/23

The 3.7% increase in the WPCC has the effect of limiting the level of Merton's general council tax increase to £1,380.87.

Based on the estimated Council Tax Base calculations set out in the table in paragraph 3.3, and annual Council Tax increases of 2% (subject to average council tax referendum limits) as in the latest MTFS assumptions, the estimated council tax yields over the MTFS period are as follows:-

	2022/23	2023/24	2024/25	2025/26
Council Tax (Band D) b/f from previous year	£1,340.72	£1,380.87	£1,408.48	£1,436.64
2% increase - General	£26.75	£27.61	£28.16	£28.73
1% increase in 2022/23 for Adult Social Care	£13.40	0	0	0
Revised Council Tax (Band D)	£1,380.87	£1,408.48	£1,436.64	£1,465.37
	£m	£m	£m	£m
Estimated Council Tax Yield	104.607	108.052	110.765	113.545

6.3.7 The change in the Council Tax yield compared to that included in the MTFS are:-

	2022/23	2023/24	2024/25	2025/26
	£m	£m	£m	£m
MTFS (Council March 2021)	102.961	106.216	108.706	111.218
Revised Estimated Council Tax Yield	104.607	108.052	110.765	113.545
Change	1.646	1.836	2.059	2.327

7. SUMMARY

7.1 Based on the information discussed, the council tax bases for 2022/23 and compared to 2021/22 are summarised in the following table:-

Council Tax Base	2021/22	2022/23	Change
Whole Area	74,220.0	75,754.6	2.1%
Wimbledon & Putney Common Conservators	11,381.8	11,705.0	2.8%

	2022/23 CT Base	2022/23 Band D	2022/23 Yield	2021/22 CT Base	2021/22 Band D	2021/22 Yield
	CT Dusc	£	£000	Ci Dusc	£	£000
Merton General	75,754.6	1,236.77	93,691	74,220.0	1,210.02	89,807
ASC 2017/18	75,754.6	33.06	2,504	74,222.0	33.06	2,454
ASC 2018/19	75,754.6	11.35	860	74,222.0	11.35	842
ASC 2019/20	75,754.6	23.43	1,775	74,220.0	23.43	1,739
ASC 2020.21	75,754.6	24.56	1,861	74,220.0	24.56	1,823
ASC 2021/22	75,754.6	38.30	2,901	74,220.0	38.30	2,843
ASC 2022/23	75,754.6	13.40	1,015		-	-
Sub-total: ASC		144.10	10,916		130.70	9,701
Sub-total		1,380.87	104,607		1340.72	99,508
WPCC	11,705.0	32.14	353	11,381.8	31.00	353
GLA	75,754.6	395.59	29,968	74,220.0	363.66	26,991

The amounts collected for the GLA and WPCC are paid over to each of them as precepts.

8. Business Rates

- 8.1 As previously reported, due to continuing uncertainty surrounding business rates income caused by the pandemic, for the second year running London boroughs have decided to suspend the operation of the London business rates pool.
- 8.2 Therefore, in 2022/23 final projections for Business Rates retention in 2022/23 are based on NNDR1 returns for 2022/23 which were returned to Central government by 31 January 2022.
- 8.3 <u>NNDR1</u>

The statutory framework effectively requires a billing authority, before the beginning of a financial year, to forecast the amount of business rates that it will collect during the course of the year and, from this, to make a number of allowable deductions in order to arrive at a figure for its non-domestic rating income. It is the non-domestic rating income that is shared between the parties to the scheme, being central government, the GLA and Merton. The framework also sets out how the billing authority is to treat allowable deductions – requiring that either they are paid to major precepting authorities, or transferred to the authority's General Fund.

- 8.4 The calculations that authorities make before the start of the financial year determine how much they must pay to central government and their major precepting authorities during the course of the year. Since these payments are fixed at the outset of the year, it follows that any difference between forecast amounts and final outturns will result in a surplus, or deficit on the billing authority's Collection Fund. Any such surplus or deficit is shared between government, billing authorities and their major preceptors (excluding policing bodies) in line with their share of the business rates baseline. As previously reported due to COVID-19 the Government agreed that local authorities could spread any deficit incurred in 2020/21 over three financial years rather than the usual one year.
- 8.5 The estimate for the actual income figure (or net rate yield) for 2022/23 is based on the NNDR1 return to the MHCLG. This had to be returned to the MHCLG by 31January 2022 and calculates the amounts to be paid to central government, to the GLA and the amount to be retained by Merton to be used as part of the budget setting process.
- 8.6 The Business Rates forecast for 2022/23 included in the MTFS is based solely on Merton's NNDR1 return for 2022/23. It is extremely difficult to forecast Business Rates income over the four year MTFS period as there are a number of unknowns which can have a significant impact. In particular:-
 - The ongoing impact of Covid-19 on Business Rates and the ability of businesses to recover and how long it will take.
 - The extent to which the Government provide financial support if the pandemic continues to impact on businesses.
 - The impact of the Fair Funding Review on resource allocations (Deferred from 2020/21)
 - The impact of Brexit
 - Business rates levels in the future and future economic and demographic changes including the decline of the high street and impact on businesses of greater use of on-line shopping
 - the level of business rates appeals
- 8.7 The figures for Business Rates included in the Settlement Funding Assessment are the Government's estimate based on forecasts of annual uprates since the introduction of Business Rates Retention in 2013/14. The figures in the MTFS are based on the latest forecast of Business Rates included in Merton's NNDR1 form which is a statutory return that local authorities were required to submit to the Government by 31 January.

8.8 The following table compares the estimate of Business Rates included in the MTFS reported to January Cabinet, the Local Government Finance Settlement Funding Assessment figure and the NNDR1 figure.

	2021/22	MTFS	2022/23	NNDR1
	LGF	Cabinet	LGF	Forecast
	Settlement	17/01/22	Settlement	2022-2023
MERTON	£m	£m	£m	£m
Revenue Support Grant	5.187	5.291	5.350	5.350
Estimated Share of Business Rates	26.247	25.492	26.427	22,846
Тор-Uр	9.534	9.534	9.534	9.534
Settlement Funding Assessment	41.148	40.317	41.311	37,730
Section 31 Grant	1.874	2.256	2.955	*6,048
Total Business Rates Funding	43.022	42.573	44.266	43,778

Table 4: Merton's Funding from Business Rates 2022-23

* The DLUHC adjust the Section 31 grant for the impact of the multiplier cap and the freezing of the multiplier on the top-up. This will reduce Section 31 grant by c. £0.974m

- 8.9 For 2022/23, it will be assumed that Merton's share of Business Rates will be based on the NNDR1 position as represented by £22.846m in the above table.
- 8.10 The Government will continue to operate a safety net threshold as part of Business Rates Retention. Safety net payments will ensure that a local authority's income does not drop below more than a set percentage of its baseline funding level. The safety net threshold is 7.5%.
- 8.11 Business Rates Collection Fund Estimated Surplus or Deficit Due to the variability of some of the factors, it is inevitable that the final figure at the end of each year will be different to the estimate. Therefore, a further calculation is required at the end of each year to estimate the surplus or deficit on the Collection Fund (as is also done for Council Tax). The calculation of the amounts and apportionments of the estimated Business Rates surplus/deficit element of the Collection Fund are made using the NNDR1 return which has to be made to the DLUHC by 31 January. The NNDR1 for2022/23 is included in this Appendix

The calculation has been made more complicated by 2020-21 Collection Fund deficit phasing. On 2 July 2020, the Secretary of State announced that in response to the exceptional circumstances resulting from the COVID-19 pandemic, local authorities would be able to spread the payment of any estimated 2020-21 collection fund deficit over 3 years.

	Government	Merton	GLA	Total
	£000	£000	£000	£000
To be Paid in 2022/23	(00.4)	(070)	(1.084)	(2.024)
Prior Year Surplus/(Deficit) In Year Surplus/(Deficit)	(964) (3,343)	(876) (3,040)	(1,081) (3.748)	(2,921) (10,131)
Total to be paid in 2022/23	(4,307)	(3.916)	(4,829)	(13,052)
<u>To be paid in 2023/24</u> Prior Year Surplus/(Deficit)	(632)	(574)	(708)	(1,914)
Total Surplus/(Deficit) @ 31/3/2022	(4,939)	(4,490)	(5,537)	(14,966)

8.12 Forecasting Business Rates over the MTFS period

Given that it is impossible to know what next year's business rates income will be, it is even more difficult to accurately forecast this over the following three years of the MTFS.

The projections in the MTFS going forward assume a 1% annual uplift. Whilst this may be prudent, it is considered that there is considerable uncertainty at present due to the pandemic, problems of reducing footfall in town centres, the impact of Brexit and others which may all have a detrimental impact on future income streams. This will kept under close review as part of next year's business planning process.

± x
epartment for Levelling Up, lousing & Communities
NATIONAL NON-DOMESTIC RATES RETURN NNDR1 2022-23
Please e-mail to : nndr.statistics@communities.gov.uk
Please enter your details after checking that you have selected the correct authority name
Forms should be returned to the Department for Levelling Up, Housing and Communities by Monday 31 January 2022
All figures should be entered in whole £
Please remember that a copy of this form, certified by your Chief Financial Officer / Section 151 officer should also be sent to your relevant Precepting Authorities, and Pool Leads (if applicable).
These instructions highlight the special features of the form and should be read in conjunction with the Guidance Notes and Validation notes.
Completing the form 1. The form can be set up for each individual local authority by selecting the appropriate authority name from the list. The example shows the local authority ZZZZ. Once a local authority name is selected the spreadsheet will automatically complete the data for the white cells with a blue border.
2. There are three different type of input cells:
* White, Black Border - these are blank for new data - Please ensure <u>all</u> white cells are filled before submitting the form including entering zeroes where appropriate.
* White background, green border - These cells are information cells and have the appropriate formula in them. Please do not overwrite the formula.
* White background, blue border - actual data entered by the Department for Levelling Up, Housing and Communities into these cells.
The Total column is greened out - there is no need to enter data in any of these cells.
In addition areas of the form are greyed out - especially for those authorities that do not have designated areas. Please do not enter data in these areas as this will cause delay as we will have to ask you to complete a revised form.
Entering data 3. <u>All</u> values in the form should be entered in whole £. Except for part 1 of the form, receipts (eg sums due to the billing authority from ratepayers, or central government) should always be entered as positive numbers . Payments from the authority, or amounts foregone (eg reliefs given to ratepayers) should always be entered as negative numbers .
4. Where possible, you will be prevented from entering data with the wrong sign (+ve when it should be -ve or vice versa).
Updates We will use this area to list any updates to the form in the future if required
 <u>Checking the Validation Sheet</u> 5. Once the form has been completed go to the validation sheet and check if any of the data require any further explanation. The data are compared with the NNDR1 for 2021-22 and, if the change in number or percentage terms is higher or lower than we would normally expect, you are asked to provide an explanation for the change in the box provided.
For further details on the types of checks we do see <i>Validation notes for NNDR1 2022-23</i> .
6. When the data have been checked and verified please email the complete file to nndr.statistics@communities.gov.uk
7. The form should be sent by your Chief Financial / Section 151 Officer. The email should include the officer's electronic signature and the following statement:
I confirm that the entries in this form are the best I can make on the information available to me and amounts are calculated in accordance with regulations made under Schedule 7B to the Local Government Act 1988. I also confirm that the authority has acted diligently in relation to the collection of non-domestic rates.
8. A copy of the form must also be sent to your NNDR contact at all your major precepting authorities.
9. If you experience any problems using the form please email

NATIONAL NON-DOMESTIC RATES RETURN - NNDR1 2022-23 Please e-mail with certification to: nndr.statistics@communities.gov.uk by no later than 31 January 2022.						
, ,	All figures must be entered in whole £					
If you are content with you	ur answers please return this form to DLUHC as soon as possible					
Select your local authority's name from this list:	Mansfield Medwav UA Melton Mendip Merdon Merdon Metor Metor Metor					
Authority Name E-code Local authority contact name	Merton E5044 Donald Freeman					
Local authority contact number Local authority e-mail address	020 8545 3048 donald.freeman@merton.gov.uk					
	Ver 1.0					
PART 1A: NON-DOMESTIC RATING INCOME This section of the form uses entries from other parts to calculate the forecass otherwise it is all calculated. Also please note that Parts 1B and 1C are below COLLECTIBLE RATES 1. Net amount receivable from rate payers after taking account of transitional adjustments, empty property rate, mandatory and discretionary reliefs and accounting adjustments	st net business rates income for the authority in 2022-23. Note that you still need to enter data for line 5 and line 9a, but w. £ 76,404,441					
TRANSITIONAL PROTECTION PAYMENTS 2. Sums due to the authority	Not applicable in 2022-23 due to expired transitional scheme					
3. Sums due from the authority	0					
COST OF COLLECTION (See Note A)						
4. Cost of collection formula	250,091					
5. Legal costs	0					
6. Allowance for cost of collection	250,091					
SPECIAL AUTHORITY DEDUCTIONS 7. City of London Offset : Not applicable for your authority	0					
DISREGARDED AMOUNTS 8. Amounts retained in respect of Designated Areas	0					
9. Amounts retained in respect of Renewable Energy Schemes (see Note B)	0					
of which: 9a. sums retained by billing authority	0					
9b. sums retained by major precepting authority	0					
10. Amounts retained in respect of Shale Oil and Gas Sites Schemes (see Note C)	0					
NON-DOMESTIC RATING INCOME						
Line 1 plus line 2, minus lines 3, 6 to 9 and 10	76,154,350					

NATIONAL NON-DOMESTIC RATES RETURN - NNDR1

2022-23 Please e-mail with certification to: nndr.statistics@communities.gov.uk by no later than 31 January 2022.

All figures must be entered in whole £

If you are content with your answers please return this form to DLUHC as soon as possible

Local Authority : Merton Ver 1.0 PART 1B: PAYMENTS This page is for information only; please do not amend any of the figures The payments to be made, during the course of 2022-23 to: i) the Secretary of State in accordance with Regulation 4 of the Non-Domestic Rating (Rates Retention) Regulations 2013; ii) major precepting authorities in accordance with Regulations 5, 6 and 7; and to be iii) transferred by the billing authority from its Collection Fund to its General Fund, are set out below Column 1 Column 2 Column 3 Column 4 Column 5 Greater London Central Merton Total Authority Government Retained NNDR shares ~ 100% 33% 30% 37% 0% 12. % of non-domestic rating income to be allocated to each authority in 2022-23 Non-Domestic Rating Income for 2022-23 25,130,935 22,846,305 28,177,110 0 76,154,350 13. Non-domestic rating income from rates retention scheme 14.(less) deductions from central share 0 0 TOTAL: 15 25,130,935 22,846,305 28,177,110 76,154,350 0 Other Income for 2022-23 250,091 250,091 16. add: cost of collection allowance 17. add: amounts retained in respect of Designated Areas 0 0 18. add: amounts retained in respect of renewable energy schemes 0 0 0 19. add: amounts retained in respect of Shale oil and gas sites schemes 0 0 0 0 0 0 0 20. add: gualifying relief in Designated Areas 0 0 21. add: City of London Offset 0 22. add: in respect of Port of Bristol hereditament 0 0 £ £ £ £ £ Estimated Surplus/Deficit on Collection Fund -4,307,250 -3,915,682 -4,829,341 -13,052,272 23. Surplus/Deficit at end of 2021-22 0 (+ive = surplus, -ive = deficit) (including adjustment for three year spread) TOTAL FOR THE YEAR £ 20,823,685 19,180,714 63,352,169 23,347,769 0 24. Total amount due to authorities

NATIONAL NON-DOMESTIC RATES RETURN - NNDR1

2022-23 Please e-mail with certification to: nndr.statistics@communities.gov.uk by no later than 31 January 2022.

All figures must be entered in whole £

If you are content with your answers please re	eturn this form to DLUHC as	s soon as possible					
Local Authority : Merton				Ver 1.0			
PART 1C: SECTION 31 GRANT (See Note D) This page is for information only; please do not amend any of the figures Estimated sums due from Government via Section 31 grant, to compensate authorities for the cost of changes to the business rates system announced in the 2013 to 2016 Autumn Statements, 2020 and 2021 spending reviews, and 2017 (March and November), 2018 (October) and 2021 (October) Budgets Column 2 Column 3 Column 4 Column 5							
Adjustment Factor: 1.1	Merton	Greater London Authority		Total			
Multiplier Cap 25. Cost of cap on 2014-15, 2015-16 and post-2018-19 and freezing of 2021-22 and 2022-23 small business rates multipliers	£ 2,334,993	£ 2,879,825	£	£ 5,214,818			
Small Business Rate Relief 26. Cost of doubling SBRR & threshold changes for 2022-23	1,311,188	1,617,132	0	2,928,320			
26a. Additional compensation for loss of supplementary multipler income	79,409	97,938	0	177,347			
27. Cost to authorities of maintaining relief on "first" property	0	0	0	0			
Rural Rate Relief 28. Cost to authorities of providing 100% rural rate relief	0	0	0	0			
2022/23 Transitional Relief and Supporting Small Business Scheme 29. Cost to authorities of providing relief	22,447	27,684	0	50,131			
Designated Areas qualifying relief in 100% business rates retention areas 30. Cost to authorities of providing relief	0	0	0	0			
Local newspaper relief 31. Cost to authorities of providing relief	0	0	0	0			
Public lavatories relief 32. Cost to authorities of providing relief	0	0	0	0			
Retail, Hospitality and Leisure relief 33. Cost to authorities of providing relief	3,274,578	4,038,646	0	7,313,224			
Freeports relief 34. Cost to authorities of providing relief	0	0	0	0			
TOTAL FOR THE YEAR 35. Amount of Section 31 grant due to authorities to compensate for reliefs	£ 7,022,615	£ 8,661,225	£ 0	£ 15,683,840			
NB To determine the amount of S31 grant due to it, the authority will have to add / deduct from the multiplier cap (See potes for Line 35)	he amount shown in line 35,	, a sum to reflect the adju	stment to tariffs / top-ups i	n respect of the			

multiplier cap (See notes for Line 35)

This completed Excel form should be e-mailed to nndr.statistics@communities.gov.uk and any relevant precepting authorities by the Chief Financial / Section 151 Officer. The email should include the officer's electronic signature and the following statement:

I confirm that the entries in this form are the best I can make on the information available to me and amounts are calculated in accordance with regulations made under Schedule 7B to the Local Government Act 1988. I also confirm that the authority has acted diligently in relation to the collection of non-domestic rates.

		AF	
NATIONAL N	ON-DOMESTIC RATES RETU 2022-23	<u>IRN - NNDR1</u>	
All f Note that any reliefs for the year 2022/23 announced	igures must be entered in who after this form has gone out wil		mentary data collections
If you are content with your an	swers please return this form t	o DLUHC as soon as possible	e Ver 1.0
Local Authority : Merton			
PART 2: RELIEFS AND NET RATES PAYABLE			
This section of the form is for you to enter the gross rate will then calculate the forecast net rates payable. These You should complete column 1 only GROSS RATES PAYABLE			
(All data should be entered as +ve unless specified otherwise) - see Note E	£	column	column £
1. Rateable Value at 04/01/2022	210,430,619		210,430,619
2. Small business rating multiplier 49.9 for 2022-23 (pence)			
3. Gross rates 2022-23 (RV x multiplier)	105,004,879		
 4. Estimated growth/decline in gross rates (+ = increase, - = decrease) 	-150,000		
5. Forecast gross rates payable in 2022-23	104,854,879		104,854,879
TRANSITIONAL ARRANGEMENTS (See Note F) 6. Revenue foregone because increases in rates have been deferred (Show as -ve)	Not applicable in 2022-2: 0	3 due to expired transitiona	l scheme 0
 Additional income received because reductions in rates have been deferred (Show as +ve) 	0		0
8. Net cost of transitional arrangements	0		
 9. Changes as a result of estimated growth / decline in cost of transitional arrangements (+ = decline, - = increase) 	0		
10. Forecast net cost of transitional arrangements	0		0
TRANSITIONAL PROTECTION PAYMENTS (See Note 11. Sum due to/(from) authority	F(a))		0

NATIONAL NON-DOMESTIC RATES RETURN - NNDR1 2022-23								
All figures must be entered in whole £ Note that any reliefs for the year 2022/23 announced after this form has gone out will be covered by future supplementary data collections								
If you are content with your answers please return this form to DLUHC as soon as possible								
Local Authority : Merton								
PART 2: RELIEFS AND NET RATES PAYABLE								
This section of the form is for you to enter the gross rates value and the amount of various business rates reliefs forecast for 2022-23. This will then calculate the forecast net rates payable. These values also populate the section 31 payment calculations in Part 1. You should complete column 1 only Column 1 Column 2 Column 3 BA Area (exc. Designated areas) areas (All BA Area)								
MANDATORY RELIEFS (See Note G) (All data should			(All DA Alca)					
Small Business Rate Relief 12. Forecast of relief to be provided in 2022-23	-5,439,439		-5,439,439					
13. <i>of which:</i> relief on existing properties where a 2nd property is occupied	0		0					
14. Additional yield from the small business supplement (Show as +ve)	2,123,021		2,123,021					
15. Net cost of small business rate relief (line 12 + line 14			-3,316,418					
Charitable occupation 16. Forecast of relief to be provided in 2022-23	-6,823,055		-6,823,055					
Community Amateur Sports Clubs (CASCs) 17. Forecast of relief to be provided in 2022-23	-121,037		-121,037					
Rural rate relief 18. Forecast of relief to be provided in 2022-23	0		0					
Public Lavatories relief (see note H) 19. Forecast of relief to be provided in 2022-23	0		0					
r								
20. Forecast of mandatory reliefs to be provided in 2022-23 (Sum of lines 15 to 19)	-10,260,510							
21. Changes as a result of estimated growth/decline in mandatory relief (+ = decline, - = increase)	0							
22. Total forecast mandatory reliefs to be provided in 2022-23	-10,260,510		-10,260,510					
UNOCCUPIED PROPERTY (See Note J) (All data shou	ld be entered as -ve unless	specified otherwise)						
Partially occupied hereditaments 23. Forecast of 'relief' to be provided in 2022-23	0		0					
Empty premises 24. Forecast of 'relief' to be provided in 2022-23	-893,018		-893,018					
25. Forecast of unoccupied property 'relief' to be provided in 2022-23 (Line 23 + line 24)	-893,018							
 26. Changes as a result of estimated growth/decline in unoccupied property 'relief' (+ = decline, - = increase) 	-1,300,000							
27. Total forecast unoccupied property 'relief' to be provided in 2022-23	Page 54018		-2,193,018					

NATIONAL NO	DN-DOMESTIC RATES RETU 2022-23	JRN - NNDR1	
All fig Note that any reliefs for the year 2022/23 announced a	gures must be entered in who fter this form has gone out wil		mentary data collections
If you are content with your ans	wers please return this form t	o DLUHC as soon as possible	e Ver 1.0
Local Authority : Merton			
PART 2: RELIEFS AND NET RATES PAYABLE			
This section of the form is for you to enter the gross rates will then calculate the forecast net rates payable. These w You should complete column 1 only			
DISCRETIONARY RELIEFS (See Note K) (All data sho Charitable occupation	uld be entered as -ve unles	s specified otherwise)	
28. Forecast of relief to be provided in 2022-23	-167,125		-167,125
Non-profit making bodies 29. Forecast of relief to be provided in 2022-23	-23,550		-23,550
Community Amateur Sports Clubs (CASCs) 30. Forecast of relief to be provided in 2022-23	0		0
Rural shops etc 31. Forecast of relief to be provided in 2022-23	0		0
Small rural businesses 32. Forecast of relief to be provided in 2022-23	0		0
Other ratepayers (refer to guidance for further details 33. Forecast of relief to be provided in 2022-23) 100,000		-100,000
of which: 34. Relief given to Case A hereditaments	of which:		
35. Relief given to Case B hereditaments	0		
36. Relief given to Freeports (see Note L)	0		
Г			
37. Forecast of discretionary relief to be provided in 2022-23 (Sum of lines 28 to 33)	-290,675		
 Changes as a result of estimated growth/decline in discretionary relief (+ = decline, - = increase) 	-15,000		
39. Total forecast discretionary relief to be provided in 2022-23	-305,675		-305,675

		AF	
NATIONAL NO	N-DOMESTIC RATES RETU	<u>RN - NNDR1</u>	
	2022-23		
All fi	gures must be entered in whole	o f	
Note that any reliefs for the year 2022/23 announced at			mentary data collections
	ter this form has gone out win	be covered by fatale supple	
If you are content with your ans	wers please return this form to	DLUHC as soon as possible	e
, , ,	•	•	Ver 1.0
Local Authority : Merton			
PART 2: RELIEFS AND NET RATES PAYABLE			
This section of the form is for you to enter the gross rates	value and the amount of vario	ous business rates reliefs for	ecast for 2022-23. This
will then calculate the forecast net rates payable. These v			
You should complete column 1 only	Column 1	Column 2	Column 3
	BA Area (exc.	Designated	TOTAL
	Designated areas)	areas	(All BA Area)
DISCRETIONARY RELIEFS FUNDED THROUGH SECT			
(See Note M) (All data should be entered as -ve unless	s specified otherwise)		
Rural Rate Relief			
40. Forecast of relief to be provided in 2022-23	0		0
2022/23 Transitional Relief and Supporting Small Bus	iness Scheme (see Note F)		
41. Forecast of relief to be provided in 2022-23	-67,884		-67,884
	<u> </u>		
Local newspaper relief			
42. Forecast of relief to be provided in 2022-23	0		0
	·		
Retail, Hospitality and Leisure relief			
43. Forecast of relief to be provided in 2022-23	-9,903,117		-9,903,117
44. Forecast of discretionary reliefs funded	-9,971,001		
through S31 grant to be provided in 2022-23			
(Sum of lines 40 to 43)			
45. Changes as a result of estimated	-200,000		
growth/decline in Section 31 discretionary relief			
(+ = decline, - = increase)			
46. Total forecast of discretionary reliefs	-10,171,001		-10,171,001
funded through S31 grant to be provided in			
2022-23			
NET RATES PAYABLE			
	£		£
47. Forecast of net rates payable by rate payers after	81,924,675		81,924,675
taking account of transitional adjustments, unoccupied			
property relief, mandatory and discretionary reliefs			

NATIONAL NOM	I-DOMESTIC RATES RETUR 2022-23	<u>RN - NNDR1</u>	
All figu	ires must be entered in whole	£	
If you are content with your answ	ers please return this form to	DLUHC as soon as possible	Ver 1.0
Local Authority : Merton			
PART 3: COLLECTABLE RATES AND DISREGARDED AN Enter accounting adjustments in this section, which calculati You should complete column 1 only		ates calculated from entries in Column 2	Part 2. Column 3
	BA Area (exc. Designated areas)	Designated Areas	TOTAL (All BA Area)
	Complete this column	Do not complete this column	Do not complete this column
NET RATES PAYABLE 1. Sum payable by rate payers after taking account of transitional adjustments, empty property rate, mandatory and discretionary reliefs	£ 81,924,675	£ 0	£ 81,924,675
(LESS) LOSSES (Data should be entered as -ive) 2. Estimated bad debts in respect of 2022-23 rates payable	-4,096,234	0	-4,096,234
3. Estimated repayments in respect of 2022-23 rates payable	-1,424,000	0	-1,424,000
COLLECTABLE RATES 4. Net Rates payable less losses	76,404,441	0	76,404,441
DISREGARDED AMOUNTS (Data should be entered as + 5. Renewable Energy	ive)	0	0
6. Shale oil and gas sites scheme (see Note C)	0	0	0
7. Transitional Protection Payment		0	
8. Baseline		0	
DISREGARDED AMOUNTS 9. Total Disregarded Amounts		0	0
DESIGNATED AREAS IN 100% BRR AUTHORITIES			
10. Designated Areas Qualifying Relief: Not applicable	0	0	0
DEDUCTIONS FROM CENTRAL SHARE			
11. Designated Areas Qualifying Relief	0	0	0
Port of Bristol 12. In respect of Port of Bristol: Not applicable	0		0
DEDUCTIONS FROM CENTRAL SHARE 13. Total Deductions	0	0	0

Designated Areas											4
Merton											
werton	0.0144	COLLECTIBL				Di	SREGARDED AMOUNTS			DESIGNATED A	
		COLLECTIBL	ERATES			DI	SREGARDED AMOUNTS			DESIGNATED	AREAS RELIEF
Total Designated Area value	0	0	0	0	0	0	0	0	0	0	0
Total Designated Area value	0		0	0	0		0	U		0	
All figures must be entered in whole £	NET RATES PAYABLE	LO	SSES			1	DISREGARDED AMOUNTS				
		2	3	4	5	6	7	8	9	А	в
	1	2	3	4	3	0	'	8	э	A	в
	Sum payable by rate payers after taking account of transitional adjustments,										
	after taking account of transitional adjustments	Estimated bad debts in respect of	Estimated repayments in	Net Rates payable less		Shale oil and gas sites	Transitional Protection		Total Disregarded	Relief Given to Case A	
Designated Area	empty property rate,	2022-23 rates	respect of 2022-23	losses	Renewable Energy	scheme	Payment	Baseline	Amounts	Hereditaments	Compensation Due
	mandatory and discretionary	payable	rates payable								
	reliefs										
	Enter as +ve figure	Entor an	-ve figure	formula	Enter as +ve figure	Enter as +ve figure	Enter as either a +ve or -ve figure consistent with the	Pre-filled entry	formula	Enter as +ve figure	formula
	Enter as +ve ngurê	Litter as		Tormula	Enter as +ve ngure	Enter as +ve rigdre	calculation in Part 2 Line 11	Pre-filled entry	Tormula	Enter as +ve rigdfe	Tormula
1 0											
2											
3											
4											
6											
6											
7											
8											
9											
10											
11											
17											
Ν											
5 4 4											
22											
23											
24											
25											
26											
27											
28											
29											
30											
31											
32											
33											
34											
35											
37											
40											
					-						

esignated Areas

NATIONAL NON-DOMESTIC RATES RETURN - NNDR1 2022-23		
All figures must be entered in whole ${\tt \pounds}$		
If you are content with your answers please return this form to DLUHC as so	oon as possible	N
Level Authority Master		Ver 1.0
Local Authority : Merton		
PART 4: ESTIMATED COLLECTION FUND BALANCE This section estimates the collection fund closing balance for the current year (not the forecast year otherwise referre details. Note that you can edit the blue-bordered cells, but you will be asked to provide a comment explaining why the		
OPENING BALANCE 1. Opening Balance (From Collection Fund Statement)	£	£ -49,602,885
BUSINESS RATES CREDITS AND CHARGES 2. Business rates credited and charged to the Collection Fund in 2021-22 (enter as +ive)	71,849,452	
3. Sums written off in excess of the allowance for non-collection (enter as -ive)	0	
4. Changes to the allowance for non-collection	2,368,283	
5. Amounts charged against the provision for alteration of lists and appeals following RV list changes (enter as +ive)	1,765,731	
6. Changes to the provision for alteration of lists and appeals	3,927,090	
7. Total business rates credits and charges (Total lines 2 to 6)		79,910,556
OTHER RATES RETENTION SCHEME CREDITS (enter as +ve) 8. Transitional protection payments received, or to be received in 2021-22	0	
9. Transfers/payments to the Collection Fund for end-year reconciliations	0	
10. Transfers/payments into the Collection Fund in 2021-22 in respect of a previous year's deficit	44,767,161	
11. Total Other Credits (Total lines 8 to 10)		44,767,161
OTHER RATES RETENTION SCHEME CHARGES (enter as -ve) 12. Transitional protection payments made, or to be made, in 2021-22	-400,992	
13. Payments made, or to be made, to the Secretary of State in respect of the central share in 2021-22	-29,497,563	
14 Payments made, or to be made to, major precepting authorities in respect of business rates income in 2021-22	-33,073,026	
15. Transfers made, or to be made, to the billing authority's General Fund in respect of business rates income in 2021-22	-26,815,967	
16. Transfers made, or to be made, to the billing authority's General Fund; and payments made, or to be made, to a precepting authority in respect of disregarded amounts in 2021-22	-253,678	
17. Transfers/payments from the Collection Fund for end-year reconciliations	0	
18. Transfers/payments made from the Collection Fund in 2021-22 in respect of a previous year's surplus	0	
19. Total Other Charges (Total lines 12 to 18)		-90,041,226
20. Adjustment for 3 year spread (See Note N)		1,914,122
ESTIMATED SURPLUS/(DEFICIT) ON COLLECTION FUND IN RESPECT OF FINANCIAL YEAR 2021-22 - Surplu	s (positive), Deficit (Negat	ive)
21. Opening balance plus total credits, less total charges, plus adjustment for three year spread (Total lines 1, 7, 11,	19 & 20)	-13,052,272
APPORTIONMENT OF ESTIMATED SURPLUS / DEFICIT		
Column 1	Column 2	Column 3

	Column 1 Central Government	Column 2 Merton	Column 3 Greater London Authority	Column 4	Column 5 Total
22. % for distribution of prior year surplus/deficit (i.e. 2020-21)	33%	30%	37%	0%	100%
23. Total prior year surplus (+)/deficit (-) of which:	-1,595,789	-1,450,717	-1,789,218	0	-4,835,724
23a. Amount deferred (to be paid in 2023-24)	-631,660	-574,237	-708,225	0	-1,914,122
23b. Amount to be paid in 2022-23	-964,129	-876,481	-1,080,993	0	-2,921,602
24. % for distribution of in-year surplus/deficit (i.e. 2021-22)	33%	30%	37%	0%	100%
25. In year surplus (+)/deficit (-)	-3,343,121	-3,039,201	-3,748,348	0	-10,130,670
26. Total (total lines 23b and 25)	-4,307,250	-3,915,682	-4,829,341	0	-13,052,272

OTHER CORPORATE ITEMS - CABINET February 2022

	2022/23	2023/24	2024/25	2025/26
	£000	£000	£000	£000
Asset Rentals: Depreciation	(25,593)	(25,593)	(25,593)	(25,593)
Change in corporate Specific and Special Grants	0	0	0	0
CHAS Dividend	(2,223)	(2,223)	(2,223)	(2,223)
WPCC	376	376	376	376
Bad Debt provision	1,500	1,000	500	500
Further provision for revenuisation/RCCO	70	70	70	70
Overheads - Charge to non-general fund	(0)	(0)	0	(0)
Contingency	1,500	1,500	1,500	1,500
Pensions Strain/Redundancy	1,000	1,000	1,000	1,000
Transport	121	121	121	121
Local Election	400	0	0	0
LPFA - Provision for deficit contribution	86	86	86	86
Balance Sheet Management - CT & HB Credits	(220)	(220)	(220)	(220)
Loss of HB Admin. Grant	23	23	23	23
Apprenticeship Levy	450	450	450	450
Provision for current notional loss on Merantun	0	231	0	0
Cyber Security	200	200	200	200
Replenish Reserves	750	750	750	750
Internal Review	1,828	1,828	1,828	1,828
Croydon - Pensions addition	130	130	130	130
Disaster recovery	80	80	80	80
Rounding	(2)	(1)	0	0
Other Corporate items	(19,524)	(20,192)	(20,922)	(20,922)

Summarised Transition from Council March 2021 to Cabinet 7 February 2022

Budget Forecast 2022/23 to 2025/26				
	2022/23 £'000	2023/24 £'000	2024/25 £'000	2025/26 £'000
Budget Gap Council March 2021	3,892	11,476	14,344	17,664
EXPENDITURE				
Inflation - Pay Inflation - Prices Inflation - Pay Award 2021/22 additional effect Inflation - Provision for excess inflation	560 1,456 230 2,250	1,120 1,487 234 250	1,680 1,517 239 250	2,240 1,548 244 250
Additional Employer's NI for Social Care	989	1,008	1,029	1,049
FYE - Amendments to existing savings since Cabinet March 2021	3,641	3,041	2,466	2,466
External Borrowing Costs	(929)	(512)	(484)	(1,608)
Freedom Passes and Taxicards	(2,259)	(1,984)	24	266
NEW SAVINGS 2022-23	(936)	(2,718)	(2,607)	(2,496)
Proposed Growth - Services	909	909	1,359	909
Croydon - Pensions addition Disaster recovery	130 80	130 80	130 80	130 80
DSG - Additional resource	1,100	1,100	1,100	1,100
<u>Social Care changes:</u> ASC - 1% precept resources allocated to C&H Adult Social Care Better Care Funded expenditure Market Sustainability and Fair Cost of Care Funded Expenditure Social Care Grant funded expenditure	976 147 505 1,647	953 147 0 1,647	943 147 0 1,647	933 147 0 1,647
<u>Levies</u> WPCC	23	23	23	23
FUNDING				
Market Sustainability and Fair Cost of Care Fund Settlement Funding Assessment including RSG, top-up and S.31 grant	(505) (1,206)	0 (792)	0 (366)	0 74
Adult Social Care - Better Care Fund LGF Settlement 2022-23 Social Care Grant - LGF Settlement 2022-23	(147) (3,122)	(147) (2,732)	(147) (2,732)	(147) (2,732)
Council Tax income	(1,646)	(1,837)	(2,059)	(2,327)
Council Tax - WPCC Levy	(23)	(23)	(23)	(23)
Collection Fund - t/f of Ctax surplus(-)/deficit Collection Fund - t/f of BRates surplus(-)/deficit	<mark>(3,796)</mark> 3,342	0 0	0 0	0 0
New Homes Bonus	18	200	200	200
Impact of COVID-19 on income	(995)	(469)	0	0
Bad Debt provision	0	500	0	0
BREXIT / FAIR FUNDING REVIEW PROVISION	(3,000)	0	0	0
2022/23 Services Grant	(2,479)	0	0	0
Use of Reserves	(852)	(8,518)	0	0
Cabinet 7 February 2022	(0)	4,573	18,760	21,636

STATEMENT OF COUNCIL TAX REQUIREMENTS AND BALANCES

						0010/12	0010/65	00000/01	0001/07	0000
						2018/19	2019/20	2020/21	2021/22	2022
	ORIGINAL	ORIGINAL	ORIGINAL	ORIGINAL	ORIGINAL	Band D	Band D	Band D	Band D	Bano Cou
	BUDGET	BUDGET	BUDGET	BUDGET	BUDGET	Council	Council	Council	Council	
	2018/19	2019/20	2020/21	2021/22	2022/23	Tax	Tax	Tax	Tax £	
Martan	£m	£m	£m	£m	£m	£	£	Ĺ	£	
Merton	126.050	128.005	155 007	166.142	171 605	1 925 56	1 9 4 9 4 5	2 0 4 2 7 2	0 000 54	2,265
Net Cost of General Fund Services	136.059	138.095	155.227	1.500	171.625 1.500	1,835.56 20.24	1,842.45	,	2,238.51	2,20
Contingency	1.500 137.559	1.500 139.595	1.500 156.727	167.642	173.125	20.24	20.01	19.74 2,062.47	20.21 2,258.72	
Levies	137.559	139.595	150.727	107.042	175.125	1,055.00	1,002.47	2,002.47	2,200.72	2,20
Lee Valley	0.179	0.178	0.178	0.179	0.179	2.41	2.37	2.34	2.41	
London Pensions Fund	0.260	0.258	0.253	0.258	0.258	3.51	3.44	3.33	3.48	
Environment Agency	0.200	0.230	0.233	0.230	0.230	2.27	2.28	2.29	2.34	
Total Levies	0.607	0.607	0.605	0.611	0.611	8.19	8.10	7.96	8.23	
	0.007	0.007	0.000	0.011	0.011	0.10	0.10	1.00	0.20	
TOTAL BUDGET (before balances, etc adjustment)	138.166	140.202	157.332	168.253	173.736	1,863.98	1,870.56	2,070.43	2,266.95	2,29
Provisions, Contributions and Balances										
Appropriations to/from Reserves	(1.332)	(4.186)	(11.275)	(12.515)	(12.086)	(17.97)	(55.85)	(148.37)	(168.62)	(159
TOTAL BUDGET REQUIREMENT	136.834	136.016	146.057	155.738	161.650	1,846.01	1,814.72	1,922.06	2,098.33	2,133
Less: Central Government Support										
Government (Formula) Grant:										
Revenue Support Grant (including Transition Grant)	0.000	0.000	(5.159)	(5.187)	(5.350)	0.00	0.00	(67.89)	(69.89)	(70
National Non-Domestic Rates inc. Section 31 Grant	(47.611)	(44.026)	(38.676)	(36.551)	(38.428)	(642.32)	(587.39)	(508.96)	(492.47)	(507
Covid - RNF and LCTS Grant				(6.811)	0.000				(91.77)	(
Brexit Grant		(0.210)	0.000	0.000	0.000		(2.80)	0.00	0.00	(
Social Care Grant				(4.466)	(6.282)				(60.17)	(82
Adult Social Care Improved Better Care Fund	(2.115)	(1.054)	(4.862)	(4.862)	(5.009)	(28.53)	(14.06)	(63.98)	(65.51)	(66
Market Sustainability and Fair Cost of Care Fund	0.000	0.000	0.000	0.000	(0.505)				0.00	(6
2022-23 Services Grant	0.000	0.000	0.000	0.000	(2.479)				0.00	(3
Total Government Grant + Baseline NNDR Funding:	(49.726)	(45.290)	(48.697)	(57.877)	(58.053)	(670.85)	(604.26)	(640.84)	(779.80)	(766
Contribution to/(from) Collection Fund	(0.430)	1.301	(0.327)	1.647	1.010	(5.80)	17.36	(4.30)	22.19	1:
Council Tax Requirement										
Merton - General (excluding WPCC)	86.678	92.027	97.033	99.508	104.607	1,169.36		1,276.92	1,340.72	1,380
Merton - COUNCIL TAX FUNDING REQUIREMENT	86.678	92.027	97.033	99.508	104.607	1,169.36	1,227.82	1,276.92	1,340.72	1,380
Greater London Authority Precept										
Metropolitan Police Authority/Mayor's Office for Policing and Crime	16.169	18.148	19.159	19.826	20.994	218.13	242.13	252.13	267.13	27
Other Non-Police Services	5.641	5.875	6.075	7.164	8.974	76.10	78.38	79.94	96.53	11
Greater London Authority Precept	21.810	24.023	25.234	26.991	29.968	294.23	320.51	332.07	363.66	39

DRAFT MTFS 2022-26:				
	2022/23	2023/24	2024/25	2025/26
	£000	£000	£000	£000
Departmental Base Budget 2021/22	161,837	161,837	161,837	161,837
Inflation (Pay, Prices)	8,506	10,755	16,485	20,544
NI increase	989	1,008	1,029	1,049
Salary oncost increase (15.2% to 17.06%)	24	48	72	96
FYE – Previous Years Savings	(3,305)	(3,176)	(2,651)	(2,651)
FYE – Previous Years Growth	384	774	774	774
Amendments to previously agreed savings/growth	3,641	3,041	2,466	2,466
Change in Net Appropriations to/(from) Reserves	(905)	(1,936)	(1,935)	(1,935)
Taxi card/Concessionary Fares	(2,737)	(1,280)	1,731	2,975
Social Care - Additional Spend offset by grant/precept	1,668	1,176	1,181	1,186
Growth	909	909	1,359	909
DSG Safety Valve	1,100	1,100	1,100	1,100
Provision - DSG Deficit	10,543	11,628	12,714	13,799
Other	2,092	2,308	2,387	2,565
Re-Priced Departmental Budget	184,745	188,192	198,548	204,714
Treasury/Capital financing	10,679	11,537	12,593	12,420
Pensions	0	0	0	0
Other Corporate items	(19,524)	(20,192)	(20,922)	(20,922)
Levies	606	606	606	606
Sub-total: Corporate provisions	(8,239)	(8,049)	(7,723)	(7,896)
Sub-total: Repriced Departmental Budget + Corporate	176,505	180,143	190,825	196,817
Provisions				
Savings/Income Proposals 2022/23	(936)	(2,718)	(2,607)	(2,496)
Sub-total	175,569	177,425	188,218	194,321
Appropriation to/from departmental reserves	(1,301)	(270)	(271)	(271)
Appropriation to/from Balancing the Budget Reserve	(8,107)	(8,518)	0	0
		(-//		
ONGOING IMPACT OF COVID-19 (NET)	1,143	505	0	0
	, -		-	-
BUDGET REQUIREMENT	167,305	169,141	187,947	194,050
Funded by:				
Revenue Support Grant/Covid RNF & LCTS grant	0	0	0	0
Business Rates (inc. Section 31 grant)	(43,778)	(41,216)	(41,658)	(42,105)
Adult Social Care Grants inc. BCF	(5,009)	(5,009)	(5,009)	(5,009)
Social Care Grant	(6,282)	(6,282)	(6,282)	(6,282)
PFI Grant	(4,797)	(4,797)	(4,797)	(4,797)
New Homes Bonus				
	(482)	(300)	(300)	(300)
Council Tax inc. WPCC	(104,983)	(108,428)	(111,141)	(113,921)
Collection Fund – (Surplus)/Deficit	1,010	1,464	0	0
Market Sustainability and Fair Cost of Care Fund	(505)	0	0	0
2022/23 Services Grant	(2,479)	0	0	0
TOTAL FUNDING	(167,305)	(164,568)	(169,187)	(172,414)
GAP including Use of Reserves (Cumulative)	0	4,573	18,760	21,636

Reserves

Forecast Movement in Reserves 2021-26	Bal. at	Net Movt.	Bal. at								
	31/3/21	in year	31/3/22	in year	31/3/23	in year	31/3/24	in year	31/3/25	in year	31/3/26
	£'000	£'000	£'000	£'000	£'000	£'000	£'000	£'000	£'000	£'000	£'000
General Fund Reserve	14,000	0	14,000	0	14,000	0	14,000	0	14,000	0	14,000
Earmarked Reserves	83,881	(14,804)	69,077	(5,260)	63,817	750	64,568	11,875	76,443	(339)	76,104
Grants & Contributions	6,150	(1,980)	4,169	(1,147)	3,022	0	3,022	0	3,022	0	3,022
Total Available Gen. Fund Rev. Reser	104,030	(16,784)	87,246	(6,407)	80,840	750	81,590	11,875	93,465	(339)	93,127
Fixed to Contracts	1,955	0	1,955	0	1,955	0	1,955	0	1,955	0	1,955
Total General Fund revenue reserves	105,985	(16,784)	89,201	(6,407)	82,794	750	83,545	11,875	95,420	(339)	95,081
Schools Balances & Reserves	18,100	(52)	18,048	0	18,048	0	18,048	0	18,048	0	18,048

Analysis	Bal. at 31/3/21 £'000	Net Movt. in year £'000	Bal. at 31/3/22 £'000	Net Movt. in year £'000	Bal. at 31/3/23 £'000	Net Movt. in year £'000	Bal. at 31/3/24 £'000	Net Movt. in year £'000	Bal. at 31/3/25 £'000	Net Movt. in year £'000	Bal. at 31/3/26 £'000
Earmarked Reserves											
Outstanding Council Programme Board Reserve	5,504	(3,039)	2,465	(1,338)	1,127	0	1,127	0	1,127	0	1,127
For use in future years' budgets	7,924	8,701	16,625	(8,107)	8,518	(8,518)	0	0	0	0	0
Revenue Reserve for Capital/Revenuisation	3,867	(3,757)	110	(110)	(0)	0	(0)	0	(0)	0	(0)
Energy renewable reserve	1,792	(110)	1,682	(610)	1,072	(500)	572	(500)	72	0	72
Repairs and Renewals Fund	2,090	0	2,090	(1,990)	100	0	100	0	100	0	100
Pension Fund additional contribution	453	(453)	(0)	0	(0)	0	(0)	0	(0)	0	(0)
Local Land Charges	2,579	(1,738)	841	(300)	541	0	541	0	541	0	541
Apprenticeships	1,923	(778)	1,144	(366)	779	(551)	228	(31)	197	(31)	166
Community Care Reserve	896	0	896	0	896	0	896	0	896	0	896
Local Welfare Support Reserve	763	460	1,223	(540)	683	(290)	393	(40)	353	(40)	313
LEP - New Homes Bonus funded projects	122	0	122	0	122	0	122	0	122	0	122
Corporate Services Reserves	3,207	(199)	3,008	(837)	2,171	(417)	1,754	(268)	1,487	(268)	1,219
Spending Review Reserve	23,744	7,662	31,406	10,543	41,949	11,628	53,577	12,714	66,291	0	66,291
COVID-19 Emergency Funding	5,970	(5,864)	106	0	106	0	106	0	106	0	106
Business Rates - Covid-19 Adjustments Reserve	14,418	(10,518)	3,900	0	3,900	0	3,900	0	3,900	0	3,900
COVID-19: Year End Balances - Government Grant	4,979	(4,367)	612	0	612	0	612	0	612	0	612
Your Merton Fund	1,000	(333)	667	(612)	55	0	55	0	55	0	55
Climate Change Reserve	2,000	(470)	1,530	(842)	688	(602)	86	0	86	0	86
Voluntary Sector Support/Merton Giving	500	0	500	0	500	0	500	0	500	0	500
Wimbledon Tennis Court Renewal Fund	150	0	150	(150)	(0)	0	(0)	0	(0)	0	(0)
Earmarked Reserves	83,881	(14,804)	69,077	(5,260)	63,817	750	64,568	11,875	76,443	(339)	76,104
Culture and Environment contributions	193	(164)	30	(30)	(0)	0	(0)	0	(0)	0	(0)
Culture and Environment grant	428	(311)	117	(117)	0	0	0	0	0	0	0
Childrens & Education grant	343	(44)	299	0	299	0	121	0	121	0	121
Adult Social care grants	3,825	(1,403)	2,423	(1,000)	1,423	0	3,469	0	3,469	0	3,469
Housing GF grants	866	(59)	806	0	806	0	866	0	866	0	866
Public Health Grant Reserve	494	0	494	0	494	0	93	0	93	0	93
Grants & Contributions	6,150	(1,980)	4,169	(1,147)	3,022	0	4,549	0	4,549	0	4,549
Total	90,030	(16,784)	73,246	(6,407)	66,840	750	69,117	11,875	80,992	(339)	80,654
Insurance Reserve	1,955	0	1,955	0	1,955	0	1,955	0	1,955	0	1,955
Fixed to Contracts	1,955	0	1,955	0	1,955	0	1,955	0	1,955	0	1,955

Analysis	Bal. at	Net Movt.	Bal. at								
Analysis	31/3/21	in year	31/3/22	in year	31/3/23	in year	31/3/24	in year	31/3/25	in year	31/3/26
	£'000	£'000	£'000	£'000	£'000	£'000	£'000	£'000	£'000	£'000	£'000
Governor Support Reserve	28	0	28	0	28	0	28	0	28	0	28
Schools Reserve	0	0	0	0	0	0	0	0	0	0	0
CSF reserve	52	(52)	0	0	0	0	0	0	0	0	0
Refund of PFI contributions	0	0	0	0	0	0	0	0	0	0	0
Schools PFI Fund	6,292	0	6,292	0	6,292	0	6,292	0	6,292	0	6,292
Earmarked Schools Balances	11,578	0	11,578	0	11,578	0	11,578	0	11,578	0	11,578
Schools Standards Fund balances	0	0	0	0	0	0	0	0	0	0	0
Schools Fund	150	0	150	0	150	0	150	0	150	0	150
Schools Reserves	18,100	(52)	18,048	0	18,048	0	18,048	0	18,048	0	18,048

CAPITAL RESERVES

Forecast Movement in Reserves 2021-26	Bal. at 31/3/21 £'000	Net Movt. in year £'000	Bal. at 31/3/22 £'000	,	31/3/23		31/3/24	in year	31/3/25	in year	Bal. at 31/3/26 £'000
Capital Grants	1,703	(1,225)			(0)	0	(0)	0	(0)	0	(0)
Capital Contributions	118	(118)	0	0	0	0	0	0	0	0	0
CIL Reserve	25,169	(4,487)	20,682	(3,408)	17,274	4,770	22,044	5,761	27,805	5,376	33,181
S106 Reserve - CGU	1,568	4,846	6,414	(1,269)	5,145	(150)	4,995	(5)	4,990	(5)	4,985
Capital Receipts	451	(451)	(0)	0	(0)	0	(0)	0	(0)	0	(0)
Capital Reserves	29,009	(1,435)	27,574	(5,155)	22,419	4,620	27,039	5,756	32,795	5,371	38,166

Page

Forecast Movement in Reserves 2021-26	Bal. at 31/3/21 £'000	Net Movt. in year £'000	Bal. at 31/3/22 £'000	Net Movt. in year £'000	Bal. at 31/3/23 £'000	Net Movt. in year £'000	Bal. at 31/3/24 £'000	Net Movt. in year £'000	Bal. at 31/3/25 £'000	Net Movt. in year £'000	Bal. at 31/3/26 £'000
GF	14,000	0	14,000	0	14,000	0	14,000	0	14,000	0	14,000
Earmarked Reserves	83,881	(14,804)	69,077	(5,260)	63,817	750	64,568	11,875	76,443	(339)	76,104
Grants	6,150	(1,980)	4,169	(1,147)	3,022	0	3,022	0	3,022	0	3,022
Insurance	1,955	0	1,955	0	1,955	0	1,955	0	1,955	0	1,955
Schools	18,100	(52)	18,048	0	18,048	0	18,048	0	18,048	0	18,048
Capital	29,009	(1,435)	27,574	(5,155)	22,419	4,620	27,039	5,756	32,795	5,371	38,166
	153,093	(18,270)	134,823	(11,562)	123,261	5,370	128,631	17,631	146,263	5,032	151,295

Draft Departmental Budget Summaries 2022-23

NB: The financial information in the budget summaries includes the latest available details but may be subject to small changes as figures continue to be reviewed.

	30111	MARY			
FULL TIME EQUIVALENTS Total FTE Staff				2021/22 1,905.5	2022/23 1,940.5
SERVICE AREA ANALYSIS		2021/22		Other	2022/23
SERVICE AREA ANALISIS		Estimate	Inflation	Variations	Estimate
		£000	£000	£000	£000
Corporate Services		11,865	575	164	12,603
Education Services]			. –	
Children's Services] CSF]	63,126	1,164	1,746	66,036
Environment and Regeneration		14,356	843	2,448	17,640
Adult Social Care]				
Cultural Services Housing General Fund] C&H]	69,403	1,572	(120)	70,85
Employers National Insurance for Social	Care	0	0	393	393
Corporate Provision for National Minimu		1,500	0	393	1,500
London Living Wage - Contract reletting		0	0	521	52
Pay Award not allocated yet		1,588	0	1,883	3,470
TOTAL NET SERVICE EXPENDITURE		161,837	4,154	7,034	173,02
Corporate Provisions/Appropriations		2,526	0	(8,246)	(5,720
NET EXPENDITURE		164,363	4,154	(1,211)	167,30
Funded by:		(
Revenue Support Grant		(11,998)	0	11,998	(40.770
Business Rates Improved Better Care Fund		(36,551) (4,862)	0 0	(7,227) (147)	(43,778 (5,009
Social Care Grant		(4,002) (4,466)	0	(147)	(5,009) (6,282)
Sales, Fees & Charges Compensation		(4,400) (2,643)	0	2,643	(0,202
Market Sustainability and Fair Cost of C	are Fund	(2,043)	0	(505)	(505
2022/23 Services Grant	ale Fullu	0	0	(2,479)	(303)
New Homes Bonus		(612)	0	(2,473)	(482
Council Tax		(99,508)	0	(5,099)	(104,607
WPCC Levy		(353)	0	(23)	(376
Collection Fund		1,427	0	(417)	1,010
PFI Grant		(4,797)	0	0	(4,797
		(164,363)	0	(2,942)	(167,305
NET		(0)	4,154	(4,154)	(
NB					
Public Health		0	0	0	(
Other Variations: Contingency/Other Major Items: Corporate Provisions				£000	fte
Corporate borrowing and Investment				(100)	0.0
Further provision for revenuisation/RCC	0			7 0	0.0
Pension Fund and Auto-enrolment				24	0.0
Contingency and centrally held provisior	าร			2,250	0.0
Change in Grants				0	0.0
Appropriation to/from Reserves				(4,407)	0.0
Depreciation and impairment				0	0.0
Cyber Security				0	0.0
Change in levies	-			23	0.0
Overheads - Charge to non-general fund	u			0	0.0
Transport - Additional provision Elections				6 350	0.0
Apprenticeship Levy				350 0	0.0 0.0
Balance Sheet Management CT & HB				0	0.0
CHAS - IP/Dividend				0	0.0
Provision against DSG Deficit				(3,535)	0.0
Social Care Grant - balance not earmark	ked			130	0.0
Loss of HB Admin. Grant	-			0	0.0
Growth				0	0.0
Loss of income due to COVID				(3,133)	0.0
Disaster Recovery				80	0.0
Rounding				(3)	0.0
-				(-)	
				(8,246)	

Const FTE Starf 1.905.5 1.940. SUBJECTIVE ANALYSIS OF ESTIMATES 2021/22 Estimate 5000 Infration 5000 2022/23 Final constraints 2022/23 Final constraints 2022/23 Final constraints 2022/23 Final constraints 2022/23 Final constraints 2022/23 Final constraints 2022/25 Final constraints 2022/53 Final constraints 2022/53 Final constraints 2022/53 Final constraints 2022/53 Final constraints 2022/53 Final constraints 2022/53 Final constraints 2021/57 Final constraints 2022/57 Final constraints	FULL TIME EQUIVALENTS		1	2024/22	2022/20
SUBJECTIVE ANALYSIS OF ESTIMATES Z021/22 Estimate Inflation Other Viriations 2022/23 Estimate Expenditure Employees 100.861 701 4.820 106.48 Premises 8.217 201 280 8.57 Transport 9.510 235 143 9.950 255 144 206.20 Supples and Services 242.551 1.412 2.244 206.20 Supples and Services 34.145 1.570 357.7 Depreciation and Impairment Losses 25.577 0 (0) 25.57 ROS EXPENDITURE 58.555 4.168 2.690 554.41 Intered 0	Total FTE Staff				2022/2
Estimate prophyses Inflation Variations Estimate 6000 Inflation Expenditure Employees 100.661 701 4.200 106.48 Premises 8.217 201 4.200 8.68 Supples and Services 202.551 1.412 2.244 205.20 Supples and Services 23.705 1 1.759 9.570 Supples and Services 25.573 0 (0) 25.57 Depreciation and impairment Losses 25.573 0 (1,035) (3,164) Consomment Grants (242.612) 0 6.543 (236.666) Other Renibursements and Contributions (29,128) 0 (1,035) (3,166) Costomer and Clint Rocipts (72.072) 0 211 (71,730) Reserves 1,666 0 2.680 1,820 Recharges (3,65,44) (14) (4,346) (5,727 NET EXPENDITURE 161,837 4,154 7,034 173,02 Corporate Provisions 2,525 0 <th>E</th> <th></th> <th></th> <th></th> <th></th>	E				
Expendium Ex00 Ex01	SUBJECTIVE ANALYSIS OF ESTIMATES				
Expenditure Employes Employes 100.6ft 701 4.520 106.46 Promises 8,217 201 280 867 Supples and Services 202.551 1.412 2.244 206.202 Supples and Services 202.551 1.412 2.244 206.202 Supples and Services 2.573 0 (0) 255.77 Depreciation and Impairment Losses 2.5,573 0 (0) 255.77 GROSS EXPENDITURE 538.555 4.168 2.690 545.41 income (242.612) 0 6.543 (236.065 Other Reneipts (72.072) 0 211 (71.66 Catomer and Clim Reneipts (72.072) 0 211 (71.66 Reserves 1,665 0 269 1.92 Rotos INCOME (36.544) (14) (3.444 (37.286 Net EXPENDITURE 161.437 4.154 7.034 173.02 Corporate Provisions 2.526 0 (6.246) <t< th=""><th></th><th></th><th></th><th></th><th></th></t<>					
Employees 100.861 701 4.920 106.48 Permises 9.510 225 143 9.867 Transport 9.510 225 143 9.867 Transport 9.510 225 14.12 2.244 2.0620 Tind Paryments 73.702 1.614 1.552 87.57 Suppot Services 23.4145 2 1.779 9.577 Depreciation and impairment Losses 25.573 0 (0) 25.57 GROS EXPENDITURE 538.555 4.168 2.698 545.41 Income (2) 0 (.5.54 (.168) (.23.668) 0 <td></td> <td>£000</td> <td>£000</td> <td>£000</td> <td>£000</td>		£000	£000	£000	£000
Premises 8,217 201 280 8,271 Supples and Services 202,551 1,412 2,244 206,202 Supples and Services 202,551 1,412 2,244 206,202 Supples and Services 3,1416 1,552 67,002 3,1417 2,244 206,202 Supples and Services 3,1416 1,552 67,002 5,573 0 0 0 25,573 0 0 0 2,575 0 0 0 2,575 0 <td>-</td> <td>100.001</td> <td>704</td> <td>4.000</td> <td>100.10</td>	-	100.001	704	4.000	100.10
Tensport 9,510 235 143 9,88 Supples and Services 202,551 1,412 2,244 206,20 Transfer Payments 73,705 1 1,552 67,719 Support Services 34,145 2 1,570 55,77 Depreciation and Impairment Losses 25,573 0 0 0 25,55 GROSE EXPENDITURE 538,553 4,166 2,460 545,41 Income (242,612) 0 6,543 (236,66) Government Grants (224,612) 0 <t< td=""><td></td><td></td><td></td><td></td><td></td></t<>					
Supplies and Services 202.551 1.412 2.2.44 206.20 Transfer Payments 73.705 1.7999) 65.70 Support Services 34.145 2 0.00 25.57 Books EXPENDITURE 538.555 4.166 2.660 545.41 Income (0) 2.517 0 0 0 2.51 Obter Reinbursements and Contributions (242.612) 0 6.543 (236.066 Customer and Client Receipts (72.072) 0 2.11 (71.866 Interest 0 </td <td></td> <td></td> <td></td> <td></td> <td></td>					
Third Payments 83.992 1,614 1,552 87.15 Support Services 34,145 2 1,570 55.77 Depreciation and Impairment Losses 25.573 0 0 0 25.57 GROS EXPENDITURE 538,555 4,168 2,660 545.41 Income (242,612) 0 6,543 (230,667 Government Grants (242,612) 0 <t< td=""><td></td><td></td><td></td><td>-</td><td></td></t<>				-	
Transfer Payments 73,705 1 (7,999) 65,70 Support Services 34,145 2 1,570 35,71 Depreciation and Impairment Losses 25,573 0 (0) 25,573 GROSS EXPENDITURE 538,555 4,168 2,660 545,41 Income (242,612) 0 (1,035) (30,612) Other Reinbursements and Contributions (23,128) 0 (1,035) (30,622) Costomer and Client Receipts (72,072) 0 0 0 0 2,81 (36,222) Reserves 1,865 0 2,82 0 2,81 (36,222) Reserves 1,82 0 0 2,82 1,82 2,82 0 1,82 2,82 0 8,84 (14) 1,44,44 (372,382) 0 1,139 0 1,139 0 1,139 2,636 0 8,246 0 1,657 0 1,227 1,44,72,43 0 2,443 0 2,443 1,72 0					
Support Services 34,145 2 1,570 35,77 Depreciation and Impairment Losses 25,573 0 0 0 25,573 GROSE EXPENDITURE 538,555 4,166 2,660 545,41 Income (242,612) 0 6,543 (23,660 Other Reinburgements and Contributions (24,2612) 0					
Depreciation and Impairment Losses 25,573 0 (0) 25,573 GROSS EXPENDITURE 538,555 4,166 2,600 545,41 Income (242,612) 0 (1,035) (30,616) Construct Grants (242,612) 0 (1,035) (30,616) Construct Grants (242,612) 0				,	
Construction Construction Construction GROSS EXPENDITURE 538,555 4,166 2,600 545,41 Income (242,612) 0 6,543 (230,66) Other Reimbursements and Contributions (231,26) 0					
Income Image: Construct Grants Construct Grants <td>Depreciation and Impairment Losses</td> <td>25,573</td> <td>0</td> <td>(0)</td> <td>25,57</td>	Depreciation and Impairment Losses	25,573	0	(0)	25,57
Income Image: Construct Grants Construct Grants <td>GROSS EXPENDITURE</td> <td>538.555</td> <td>4.168</td> <td>2.690</td> <td>545.41</td>	GROSS EXPENDITURE	538.555	4.168	2.690	545.41
Government Grants (242.612) 0 6,543 (230,161) Other Reimbursements and Contributions (27,272) 0 211 (71,865) Customer and Client Receipts (72,072) 0 0 0 0 Interest (0 0 0 0 0 0 Recharges (34,564) (14) (14,444) (36,223) 0 21,922 GROSS INCOME (376,718) (14) 4,344 (372,386) 0 22,99 1,922 RESENDITURE 161,837 4,154 7,034 173,02 0 6,5,43 0 6,5,43 0 6,5,43 22,645 0 1,935 0 1,935 0 1,935 0 1,935 0 1,936 0 1,936 0 1,936 0 1,936 0 1,937 0 0 0 0 0 0 0 0 0 0 0 0 0 0 0 0 0 <td< td=""><td></td><td>,</td><td>.,</td><td>_,</td><td>,</td></td<>		,	.,	_,	,
Other Reimburssements and Contributions (29,126) 0 (1,035) (19,035) (11,036) (11,035) (11,035) (11,035) (11,035) (11,035) (11,035) (11,035) (11,035) (11,035) (11,035) (11,035) (11,035) (11,035) <t< td=""><td></td><td>(242 612)</td><td>0</td><td>6 543</td><td>(236.069</td></t<>		(242 612)	0	6 543	(236.069
Customer and Client Receipts (72,072) 0 211 (71,860) Interest 0 0 0 269 1,92 Reserves 1,666 0 269 1,92 GROSS INCOME (376,718) (14) (1,644) (36,222 NET EXPENDITURE 161,837 4,154 7,034 173,02 Corporate Provisions 2,526 0 (8,246) (5,720) NET EXPENDITURE 164,363 4,154 (1,211) 167,306 Funded by: (11,998) 0 11,998 0 11,998 0 Revenue Support Grant (11,998) 0 (1,816) (6,282) 0 (147) (5,009) Sales, Fees & Charges Compensation (4,466) 0 (1,816) (6,282) 0 2,643 0 0 0 (50,509) 0 0 0 0 (2,479) (2,478) 0 0 0 0 (4,52) 0 0 0 0 0 0					
Interest 0 0 0 0 Recharges (34,564) (14) (164,64) (36,222 GROSS INCOME (376,718) (14) 4,344 (372,385 GROSS INCOME (376,718) (14) 4,344 (372,385 NET EXPENDITURE 161,837 4,154 7,034 173,02 Corporate Provisions 2,526 0 (8,246) (5,720 NET EXPENDITURE 164,363 4,154 (1,211) 119,98 (11,998) Funded by: (11,998) 0 (11,998) (11,998) (11,998) Business Rates (36,551) 0 (7,227) (43,778) Improved Better Care Fund (4,466) 0 (14,716) (6,282 Sales, Fees & Charges Compensation (2,643) 0 (2,43) 0 (2,43) New Homes Bonus (612) 0 13 (482 0 (14,60) (14,61) (14,62) VPCC Levy (353) 0 (2,3) (376					
Recharges (34,564) (14) (1,644) (36,222 Reserves (376,718) (14) (1,644) (36,222 GROSS INCOME (376,718) (14) 4,344 (372,386) NET EXPENDITURE 161,837 4,154 7,034 173,02 Corporate Provisions 2,526 0 (8,246) (5,720) NET EXPENDITURE 164,363 4,154 (1,211) 167,30 Funded by: 11,998 0 11,998 0 14,9778 Revenue Support Grant (14,466) 0 (1,816) (6,222) Social Care Grant (4,466) 0 (1,816) (6,222) Services Grant 0 0 (2,643) 0 2,643 Nem Benus (612) 0 130 (422) (147,773) Council Tax (99,508) 0 (2,942) (167,305) VPCC Levy (353) 0 (2,942) (167,305) Colpcate borrowing and Investment (0) 4,415		,	-		
Reserves 1,656 0 269 1,92 GROSS INCOME (14) 4,344 (372,388 NET EXPENDITURE 161,837 4,154 7,034 173,02 Corporate Provisions 2,526 0 (8,246) (5,720 NET EXPENDITURE 164,363 4,154 (1,211) 11,9730 Funded by: (11,998) 0 (11,998) 0 Business Rates (36,551) 0 (7,227) (43,778) Improved Better Care Fund (4,466) 0 (1,816) (6,282 Social Care Grant (4,466) 0 (2,479) (2,479) New Homes Bonus (612) 0 (2,479) (2,479) Oucel Levy (333) 0 (23) (23) Collection Fund (4,477) (100) (4,797) PFI Grant (100) 0.0 (2,942) (167,305) Major Items: Corporate Provisions £000 fte Corporate borrowing and Investment (00) 4,00		-	-	-	
Composition Composition <thcomposition< th=""> <thcomposition< th=""></thcomposition<></thcomposition<>	•	,	. ,	,	
NET EXPENDITURE 1	Reserves	1,656	0	269	1,92
Corporate Provisions 2,526 0 (8,246) (5,720 NET EXPENDITURE 164,363 4,154 (1,211) 167,300 Funded by: Revenue Support Grant (11,998) 0 11,998 0 Business Rates (36,551) 0 (7,227) (43,778 0 <td< td=""><td>GROSS INCOME</td><td>(376,718)</td><td>(14)</td><td>4,344</td><td>(372,388</td></td<>	GROSS INCOME	(376,718)	(14)	4,344	(372,388
NET EXPENDITURE 164,363 4,154 (1,211) 167,30 Funded by: Revenue Support Grant (11,998) 0 11,998 0 Business Rates (36,551) 0 (7,227) (43,778 Improved Better Care Fund (4,466) 0 (1,471) (5,009 Social Care Grant (4,466) 0 (1,816) (6,22) Sales, Fees & Charges Compensation (2,643) 0 (2,479) (2,479) New Homes Bonus 0 0 (5,099) (14,70) (2,479) (2,479) Council Tax (99,508) 0 (2,999) (14,797) (44,77) Collection Fund 1,427 0 (4177) (10,407) PFI Grant (0) 4,154 (4,171) (10,797) NET (11,4363) 0 (2,942) (167,305 NET (0) 4,154 (4,173) (0 Other Variations: Contingency/Other (11,4797) 0 0 (164,363) 0 (0,00)	NET EXPENDITURE	161,837	4,154	7,034	173,02
Funded by: Image: Construct of the second seco	Corporate Provisions	2,526	0	(8,246)	(5,720
Revenue Support Grant (11,998) 0 11,998 0 Business Rates (36,551) 0 (7,227) (43,778) Improved Better Care Fund (4,466) 0 (147) (5,009) Social Care Grant (4,466) 0 (18) (6,222) Sales, Fees & Charges Compensation (2,643) 0 2,643 0 Market Sustainability and Fair Cost of Care Fund 0 0 (5,059) (10,460) 2022/23 Services Grant 0 0 (5,099) (104,60) (482) Council Tax (99,508) 0 (5,099) (104,60) (477) WPCC Levy (353) 0 (23) (376) Collection Fund 1,427 0 (417) 1,011 PFI Grant (0) 4,154 (4,153) (0 Other Variations: Contingency/Other (164,363) 0 (2,942) (167,305) NET (0) 4,154 (4,153) (0 0 0 0 0 <t< td=""><td>NET EXPENDITURE</td><td>164,363</td><td>4,154</td><td>(1,211)</td><td>167,30</td></t<>	NET EXPENDITURE	164,363	4,154	(1,211)	167,30
Revenue Support Grant (11,998) 0 11,998 0 Business Rates (36,551) 0 (7,227) (43,778) Improved Better Care Fund (4,466) 0 (147) (5,009) Social Care Grant (4,466) 0 (18) (6,222) Sales, Fees & Charges Compensation (2,643) 0 2,643 0 Market Sustainability and Fair Cost of Care Fund 0 0 (5,059) (10,460) 2022/23 Services Grant 0 0 (5,099) (104,60) (482) Council Tax (99,508) 0 (5,099) (104,60) (477) WPCC Levy (353) 0 (23) (376) Collection Fund 1,427 0 (417) 1,011 PFI Grant (0) 4,154 (4,153) (0 Other Variations: Contingency/Other (164,363) 0 (2,942) (167,305) NET (0) 4,154 (4,153) (0 0 0 0 0 <t< td=""><td></td><td></td><td></td><td></td><td></td></t<>					
Business Rates (36,551) 0 (7,227) (43,778) Improved Better Care Fund (4,862) 0 (147) (5,009) Social Care Grant (4,466) 0 (1,816) (6,282) Sales, Fees & Charges Compensation (2,643) 0 2,643 0 Market Sustainability and Fair Cost of Care Fund 0 0 (505) (505) 2022/23 Services Grant 0 0 (2,479) (2,479) (2,479) New Homes Bonus (612) 0 130 (482) (417) 1,011 Collection Fund 1,427 0 (417) 1,011 (4,797) 0 (4,797) VPCC Levy (164,363) 0 (2,942) (167,305) NET (0) 4,154 (4,153) (0 Other Variations: Contingency/Other (100) 0.1 (14,377) 0 0 Purther provision for revenuisation/RCCO 70 0.0 0 0 0 0 Corporate borrowing and Investment </td <td>Funded by:</td> <td></td> <td></td> <td></td> <td></td>	Funded by:				
Improved Better Care Fund (4,862) 0 (1147) (5,009 Social Care Grant (4,466) 0 (1,816) (6,282 Sales, Fees & Charges Compensation (2,643) 0 2,643 0 Market Sustainability and Fair Cost of Care Fund 0 0 (2,479) (2,479) New Homes Bonus (612) 0 0 (2,479) (2,479) New Homes Bonus (612) 0 0 (2,479) (447) 1,011 Council Tax (99,508) 0 (2,39) (367) (4797) 0 (4797) (477) 1,011 VPCC Levy (353) 0 (2,942) (167,305) (4797) 0 (4,797) 0 (4,797) 0 0 (4,797) 0 0 (4,797) 0 0 (4,797) 0 0 (4,797) 0 0 0 0 0 0 0 0 0 0 0 0 0 0 0 0 0 </td <td>Revenue Support Grant</td> <td>(11,998)</td> <td>0</td> <td>11,998</td> <td>(</td>	Revenue Support Grant	(11,998)	0	11,998	(
Improved Better Care Fund (4,862) 0 (1147) (5,009 Social Care Grant (4,466) 0 (1,816) (6,282 Sales, Fees & Charges Compensation (2,643) 0 2,643 0 Market Sustainability and Fair Cost of Care Fund 0 0 (2,479) (2,479) New Homes Bonus (612) 0 0 (2,479) (2,479) New Homes Bonus (612) 0 0 (2,479) (447) 1,011 Council Tax (99,508) 0 (2,39) (367) (4797) 0 (4797) (477) 1,011 VPCC Levy (353) 0 (2,942) (167,305) (4797) 0 (4,797) 0 (4,797) 0 0 (4,797) 0 0 (4,797) 0 0 (4,797) 0 0 (4,797) 0 0 0 0 0 0 0 0 0 0 0 0 0 0 0 0 0 </td <td>Business Rates</td> <td></td> <td>0</td> <td>(7 227)</td> <td>(43 778</td>	Business Rates		0	(7 227)	(43 778
Social Care Grant (4,466) 0 (1,816) (6,282 Sales, Fees & Charges Compensation 0 0 (505) (505) Market Sustainability and Fair Cost of Care Fund 0 0 (2,479) (2,479) New Homes Bonus 0 (612) 130 (442) Council Tax (99,508) 0 (5,099) (104,607) WPC Levy (353) 0 (23) (376) Collection Fund 1,427 0 (417) 1,011 PFI Grant (164,363) 0 (2,942) (167,305) NET (0) 4,154 (4,153) (0) Other Variations: Contingency/Other (100) 0.0 0 Further provision for revenuisation/RCCO 70 0.0 0 Corporate borrowing and Investment (100) 0.0 0 Further provision for revenuisation/RCCO 70 0.0 0 Conporate borrowing and Investment 0 0.0 0 0 Change in Grants					
Sales, Fees & Charges Compensation (2,643) (2,643) (2,643) Market Sustainability and Fair Cost of Care Fund 0 (505) (505) 2022/23 Services Grant 0 (612) 0 130 (482) Council Tax (99,508) (5,099) (104,607) (353) (223) (376) Collection Fund 1,427 0 (417) 1,011 (4,797) (0 (4,797) (164,363) 0 (2,942) (167,305) NET (0) 4,154 (4,153) (0 (0) (4,153) (0 Other Variations: Contingency/Other (164,363) 0 (2,942) (167,305) (160,00) (167,305) Netr terms: Corporate Provisions £000 fte (100) 0.0 (167,305) (0,00) (167,305) (0,00) (167,305) (0,00) (167,305) (0,00) (167,305) (0,00) (0,00) (0,00) (0,00) (0,00) (0,00) (0,00) (0,00) (0,00) (0,00) (0,00) (0,00) <td></td> <td> ,</td> <td></td> <td>. ,</td> <td></td>		,		. ,	
Market Sustainability and Fair Cost of Care Fund 0 (505) (505 2022/23 Services Grant 0 0 (2,479) (2,479) New Homes Bonus (612) 0 130 (482 Council Tax (99,508) 0 (23) (376 Collection Fund 1,427 0 (417) 1,011 PFI Grant (164,363) 0 (2,942) (167,305 NET (164,363) 0 (2,942) (167,305 NET (0) 4,154 (4,153) (0 Corporate Dorrowing and Investment (100) 0 (164,363) 0 (2,942) (167,305 Pension Fund and Auto-enrolment 24 0.0 0 0 0 0 Contingency and centrally held provisions 2,250 0.0 0	Social Care Grant	(4,466)	0	(1,816)	(6,282
2022/23 Services Grant 0 0 (2,479) (2,479) New Homes Bonus (612) 0 130 (482 Council Tax (99,508) 0 (5,099) (104,607) WPCC Levy (353) 0 (23) (376 Collection Fund 1,427 0 (417) 1,011 PFI Grant (4,797) 0 0 (4,797) Metry (4,797) 0 0 (4,797) Other Variations: Contingency/Other (164,363) 0 (2,942) (167,305 Major Items: Corporate Provisions £000 fte (100) 0.1 Further provision for revenuisation/RCCO 70 0.1 0 0 Pension Fund and Auto-enrolment 24 0.1 0 0 0 0 Contingency and centrally held provisions 2,250 0.1 0 0 0 0 0 Change in Grants 0 0 0 0 0 0 0 0	Sales, Fees & Charges Compensation	(2,643)	0	2,643	
2022/23 Services Grant 0 0 (2,479) (2,479) New Homes Bonus (612) 0 130 (482 Council Tax (99,508) 0 (5,099) (104,607) WPCC Levy (353) 0 (23) (376 Collection Fund 1,427 0 (417) 1,011 PFI Grant (4,797) 0 0 (4,797) Metry (4,797) 0 0 (4,797) Other Variations: Contingency/Other (164,363) 0 (2,942) (167,305 Major Items: Corporate Provisions £000 fte (100) 0.1 Further provision for revenuisation/RCCO 70 0.1 0 0 Pension Fund and Auto-enrolment 24 0.1 0 0 0 0 Contingency and centrally held provisions 2,250 0.1 0 0 0 0 0 Change in Grants 0 0 0 0 0 0 0 0	Market Sustainability and Fair Cost of Care Fund	0	0	(505)	(505
New Homes Bonus (612) 0 130 (422 Council Tax (99,508) 0 (5,099) (104,607) WPCC Levy (353) 0 (23) (376) Collection Fund 1,427 0 (417) 1,011 PFI Grant (164,363) 0 (2,942) (167,305) NET (0) 4,154 (4,153) (0) Other Variations: Contingency/Other (100) 0.1 0	2022/23 Services Grant	0	0	(2 479)	(2 479
Council Tax (99,508) 0 (5,099) (104,607 WPCC Levy (353) 0 (23) (376 Collection Fund (4,797) 0 0 (4,797) PFI Grant (164,363) 0 (2,942) (167,305 NET (0) 4,154 (4,153) (0 Other Variations: Contingency/Other (100) 0.1 (100) 0.1 Major Items: Corporate Provisions £000 fte (100) 0.1 Corporate borrowing and Investment (100) 0.1 0.1 0.1 Further provision for revenuisation/RCCO 70 0.0 0.1 Pension Fund and Auto-enrolment 2.4 0.1 0.1 Contingency and centrally held provisions 2.250 0.0 0.1 Cyber Security 0 0.1 0.1 0.1 Cyber Security 0 0.1 0.1 0.1 Cyber Security 0 0.1 0.1 0.1 Cyber Security 0 <t< td=""><td></td><td>-</td><td>-</td><td>.,,,</td><td></td></t<>		-	-	.,,,	
WPCC Levy (353) 0 (23) (376 Collection Fund 1,427 0 (417) 1,01 PFI Grant (164,363) 0 (2,942) (167,305 NET (0) 4,154 (4,153) (0 Other Variations: Contingency/Other (100) 0.1 (167,305 Major Items: Corporate Provisions £000 fte Corporate Scrept Provisions (100) 0.1 Further provision for revenuisation/RCCO 70 0.0 Pension Fund and Auto-enrolment 24 0.1 Contingency and centrally held provisions 2,250 0.1 Change in Grants 0 0.1 Appropriation to/from Reserves (4,407) 0.1 Depreciation and impairment 0 0.1 Change in levies 23 0.1 Overheads - Charge to non-general fund 0 0.1 Transport - Additional provision 6 0.1 Balance Sheet Management CT & HB 0 0.1		· · ·			
Collection Fund PFI Grant 1,427 0 (4177) 1,010 Major Items: (4,797) 0 0 (4,797) 0 0 (4,797) NET (0) 4,154 (4,153) (0 (2,942) (167,305 NET (0) 4,154 (4,153) (0 0				,	• •
PFI Grant(4,797)00(4,797)(164,363)0(2,942)(167,305)NET(0)4,154(4,153)(0)Other Variations: Contingency/OtherMajor Items: Corporate Provisions£000fteCorporate borrowing and Investment(100)0.1Further provision for revenuisation/RCCO700.1Pension Fund and Auto-enrolment240.1Contingency and centrally held provisions2,2500.1Change in Grants00.1Appropriation to/from Reserves(4,407)0.1Overheads - Charge to non-general fund00.1Change in levies230.1Overheads - Charge to non-general fund00.1Transport - Additional provision60.1Balance Sheet Management CT & HB00.1ChAS - IP/Dividend00.1Provision against DSG Deficit(3,535)0.1Social Care Grant - balance not earmarked1300.1Loss of IHB Admin. Grant00.1Orosult CoVID(3,133)0.1Disaster Recovery800.1	,	()		. ,	•
Image: Net Topologic Content of the second secon					
NET(0)4,154(4,153)(0)Other Variations: Contingency/OtherMajor Items: Corporate ProvisionsCorporate borrowing and Investment(100)0.Further provision for revenuisation/RCCO700.Pension Fund and Auto-enrolment240.Contingency and centrally held provisions2,2500.Change in Grants00.Appropriation to/from Reserves(4,407)0.Depreciation and impairment00.Cyber Security00.Change in levies230.Overheads - Charge to non-general fund00.Transport - Additional provision60.Balance Sheet Management CT & HB00.CHAS - IP/Dividend00.Provision against DSG Deficit(3,535)0.Social Care Grant - balance not earmarked1300.Loss of income due to COVID(3,133)0.Disaster Recovery800.		,			
Other Variations: Contingency/Other Major Items: Corporate Provisions £000 fte Corporate borrowing and Investment (100) 0.1 Further provision for revenuisation/RCCO 70 0.1 Pension Fund and Auto-enrolment 24 0.1 Contingency and centrally held provisions 2,250 0.1 Change in Grants 0 0.1 Appropriation to/from Reserves (4,407) 0.1 Depreciation and impairment 0 0.1 Coverheads - Charge to non-general fund 0 0.1 Cransport - Additional provision 6 0.1 Balance Sheet Management CT & HB 0 0.1 Charge Grant - balance not earmarked 0 0.1 Loss of HB Admin. Grant 0 0.1 Charge Stervery 80 0.1		(164,363)	0	(2,942)	(167,305
Major Items: Corporate Provisions£000fteCorporate borrowing and Investment(100)0.1Further provision for revenuisation/RCCO700.1Pension Fund and Auto-enrolment240.1Contingency and centrally held provisions2,2500.1Change in Grants00.1Appropriation to/from Reserves(4,407)0.1Depreciation and impairment00.1Cyber Security00.1Change in levies230.1Overheads - Charge to non-general fund00.1Transport - Additional provision60.1Balance Sheet Management CT & HB00.1CHAS - IP/Dividend00.1Provision against DSG Deficit(3,535)0.1Social Care Grant - balance not earmarked1300.1Loss of income due to COVID(3,133)0.1Disaster Recovery800.1	NET	(0)	4,154	(4,153)	(0
Corporate borrowing and Investment(100)Further provision for revenuisation/RCCO70Pension Fund and Auto-enrolment24Contingency and centrally held provisions2,250Change in Grants0Appropriation to/from Reserves(4,407)Depreciation and impairment000.Cyber Security000.Change in levies2300.Cyber Security000.Change in levies2300.Change to non-general fund000.Transport - Additional provision600.Balance Sheet Management CT & HB000.CHAS - IP/Dividend000.Social Care Grant - balance not earmarked13000.Loss of HB Admin. Grant000.Loss of income due to COVID(3,133)0.0.Disaster Recovery80				0000	<i>.</i>
Further provision for revenuisation/RCCO700.1Pension Fund and Auto-enrolment240.1Contingency and centrally held provisions2,2500.1Change in Grants00.1Appropriation to/from Reserves(4,407)0.1Depreciation and impairment00.1Cyber Security00.1Change in levies230.1Overheads - Charge to non-general fund00.1Transport - Additional provision60.1Elections3500.1Apprenticeship Levy00.1Balance Sheet Management CT & HB00.1CHAS - IP/Dividend00.1Loss of HB Admin. Grant00.1Growth00.1Joss of income due to COVID(3,133)0.1Disaster Recovery800.1	Major Items: Corporate Provisions			£000	fte
Pension Fund and Auto-enrolment240.1Contingency and centrally held provisions2,2500.1Change in Grants00.1Appropriation to/from Reserves(4,407)0.1Depreciation and impairment00.1Cyber Security00.1Change in levies230.1Overheads - Charge to non-general fund00.1Transport - Additional provision60.1Elections3500.1Apprenticeship Levy00.1Balance Sheet Management CT & HB00.1Cravision against DSG Deficit(3,535)0.1Social Care Grant - balance not earmarked1300.1Loss of HB Admin. Grant00.1Growth00.1Loss of income due to COVID(3,133)0.1Disaster Recovery800.1				. ,	0.
Contingency and centrally held provisions2,2500.1Change in Grants00Appropriation to/from Reserves(4,407)0.1Depreciation and impairment00Cyber Security00.1Change in levies230.1Overheads - Charge to non-general fund00.1Transport - Additional provision60.1Elections3500.1Apprenticeship Levy00.1Balance Sheet Management CT & HB00.1CHAS - IP/Dividend00.1Provision against DSG Deficit(3,535)0.1Social Care Grant - balance not earmarked1300.1Loss of HB Admin. Grant00.1Growth00.1Loss of income due to COVID(3,133)0.1Disaster Recovery800.1	Further provision for revenuisation/RCCO				0.0
Change in Grants00.1Appropriation to/from Reserves(4,407)0.1Depreciation and impairment00.1Cyber Security00.1Change in levies230.1Overheads - Charge to non-general fund00.1Transport - Additional provision60.1Elections3500.1Apprenticeship Levy00.1Balance Sheet Management CT & HB00.1CHAS - IP/Dividend00.1Provision against DSG Deficit(3,535)0.1Social Care Grant - balance not earmarked1300.1Loss of HB Admin. Grant00.1Growth00.1Loss of income due to COVID(3,133)0.1Disaster Recovery800.1	Pension Fund and Auto-enrolment				0.0
Appropriation to/from Reserves (4,407) 0.1 Depreciation and impairment 0 0.1 Cyber Security 0 0.1 Change in levies 23 0.1 Overheads - Charge to non-general fund 0 0.1 Transport - Additional provision 6 0.1 Elections 350 0.1 Apprenticeship Levy 0 0.1 Balance Sheet Management CT & HB 0 0.1 CHAS - IP/Dividend 0 0.1 Provision against DSG Deficit (3,535) 0.1 Social Care Grant - balance not earmarked 130 0.1 Loss of HB Admin. Grant 0 0.1 Crowth 0 0.1 Loss of income due to COVID (3,133) 0.1 Disaster Recovery 80 0.1	• • • •			2,250	0.0
Depreciation and impairment00.1Cyber Security00.1Change in levies230.0Overheads - Charge to non-general fund00.1Transport - Additional provision60.1Elections3500.1Apprenticeship Levy00.1Balance Sheet Management CT & HB00.1CHAS - IP/Dividend00.1Provision against DSG Deficit(3,535)0.1Social Care Grant - balance not earmarked1300.1Loss of HB Admin. Grant00.1Growth00.1Loss of income due to COVID(3,133)0.1Disaster Recovery800.1	Change in Grants			0	0.0
Cyber Security 0 0.1 Change in levies 23 0.1 Overheads - Charge to non-general fund 0 0.1 Transport - Additional provision 6 0.1 Elections 350 0.1 Apprenticeship Levy 0 0.0 Balance Sheet Management CT & HB 0 0.1 CHAS - IP/Dividend 0 0.1 Provision against DSG Deficit (3,535) 0.1 Social Care Grant - balance not earmarked 130 0.1 Loss of HB Admin. Grant 0 0.1 Growth 0 0.1 Loss of income due to COVID (3,133) 0.1 Disaster Recovery 80 0.1	Appropriation to/from Reserves			,	0.
Change in levies 23 0. Overheads - Charge to non-general fund 0 0. Transport - Additional provision 6 0. Elections 350 0. Apprenticeship Levy 0 0. Balance Sheet Management CT & HB 0 0. CHAS - IP/Dividend 0 0. Provision against DSG Deficit (3,535) 0. Social Care Grant - balance not earmarked 130 0. Loss of HB Admin. Grant 0 0. Growth 0 0. Loss of income due to COVID (3,133) 0. Disaster Recovery 80 0.					
Overheads - Charge to non-general fund 0 0. Transport - Additional provision 6 0. Elections 350 0. Apprenticeship Levy 0 0. Balance Sheet Management CT & HB 0 0. CHAS - IP/Dividend 0 0. Provision against DSG Deficit (3,535) 0. Social Care Grant - balance not earmarked 130 0. Loss of HB Admin. Grant 0 0. Growth 0 0. Loss of income due to COVID (3,133) 0. Disaster Recovery 80 0.	Cyber Security				0.
Transport - Additional provision 6 0. Elections 350 0. Apprenticeship Levy 0 0 Balance Sheet Management CT & HB 0 0. CHAS - IP/Dividend 0 0. Provision against DSG Deficit (3,535) 0. Social Care Grant - balance not earmarked 130 0. Loss of HB Admin. Grant 0 0. Growth 0 0. Loss of income due to COVID (3,133) 0. Disaster Recovery 80 0.	Change in levies			23	0.
Transport - Additional provision 6 0. Elections 350 0. Apprenticeship Levy 0 0 Balance Sheet Management CT & HB 0 0. CHAS - IP/Dividend 0 0. Provision against DSG Deficit (3,535) 0. Social Care Grant - balance not earmarked 130 0. Loss of HB Admin. Grant 0 0. Growth 0 0. Loss of income due to COVID (3,133) 0. Disaster Recovery 80 0.				-	
Apprenticeship Levy00.1Balance Sheet Management CT & HB00.1CHAS - IP/Dividend00.1Provision against DSG Deficit(3,535)0.1Social Care Grant - balance not earmarked1300.1Loss of HB Admin. Grant00.1Growth00.1Loss of income due to COVID(3,133)0.1Disaster Recovery800.1				-	0.
Balance Sheet Management CT & HB00.1CHAS - IP/Dividend00.1Provision against DSG Deficit(3,535)0.1Social Care Grant - balance not earmarked1300.1Loss of HB Admin. Grant00.1Growth00.1Loss of income due to COVID(3,133)0.1Disaster Recovery800.1	Elections			350	0.
CHAS - IP/Dividend 0 0. Provision against DSG Deficit (3,535) 0. Social Care Grant - balance not earmarked 130 0. Loss of HB Admin. Grant 0 0. Growth 0 0. Loss of income due to COVID (3,133) 0. Disaster Recovery 80 0.	Apprenticeship Levy			0	0.
Provision against DSG Deficit(3,535)0.1Social Care Grant - balance not earmarked1300.1Loss of HB Admin. Grant00.1Growth00.1Loss of income due to COVID(3,133)0.1Disaster Recovery800.1	Balance Sheet Management CT & HB			-	
Social Care Grant - balance not earmarked 130 0.1 Loss of HB Admin. Grant 0 0.1 Growth 0 0.1 Loss of income due to COVID (3,133) 0.1 Disaster Recovery 80 0.1				0	0.
Loss of HB Admin. Grant 0 0.1 Growth 0 0.1 Loss of income due to COVID (3,133) 0.1 Disaster Recovery 80 0.1	CHAS - IP/Dividend			(3,535)	0.
Growth 0 0.1 Loss of income due to COVID (3,133) 0.1 Disaster Recovery 80 0.1	CHAS - IP/Dividend Provision against DSG Deficit			130	0.
Loss of income due to COVID (3,133) 0.1 Disaster Recovery 80 0.1	CHAS - IP/Dividend				0
Disaster Recovery 80 0.1	CHAS - IP/Dividend Provision against DSG Deficit			0	01
Disaster Recovery 80 0.1	CHAS - IP/Dividend Provision against DSG Deficit Social Care Grant - balance not earmarked			-	0.
	CHAS - IP/Dividend Provision against DSG Deficit Social Care Grant - balance not earmarked Loss of HB Admin. Grant			0	0.
	CHAS - IP/Dividend Provision against DSG Deficit Social Care Grant - balance not earmarked Loss of HB Admin. Grant Growth			0 (3,133)	
	CHAS - IP/Dividend Provision against DSG Deficit Social Care Grant - balance not earmarked Loss of HB Admin. Grant Growth Loss of income due to COVID			0 (3,133) 80	0.0 0.0

CORPORATE ITEMS ANALYSIS

	2021/22		Other	2022/23
	Estimate	Inflation	Variations	Estimate
	£000	£000	£000	£000
Expenditure				
Cost of Borrowing including Minimum Revenue Provision	11,157	0	(91)	11,066
Further provision for revenuisation/RCCO	0	0	70	70
Pension Fund	0	0	24	24
Adjustment re Income re P3/P4	400	0	0	400
Overheads - Charge to non-general fund	0	0	0	0
Provision for excess inflation	250	0	2,250	2,500
Bad Debt Provision	1,500	0	0	1,500
Redundancy/Pension Strain	1,000	0	0	1,000
Transport - Additional provision	121	0	6	126
	1,500	0	0	1,500
Apprenticeship Levy	450	0	0	450
Elections	50	0	350	400
Loss of HB Admin. Grant	23	0	0	23
Change in Corporate Specific and Special Grants	0	0	0	0
LPFA - Provision for deficit contribution	86	0	0	86
Cyber Security	200	0	0	200
Other/Rounding	44.070		(3)	(3)
Provision against DSG Deficit	14,078	0	(3,535)	10,543
PROPOSED GROWTH - Replenish Reserves	1,478		0	1,478
PROPOSED GROWTH - Internal Review	1,100		0	1,100
Croydon - Pensions Recovery	0	0	130	130
Disaster Recovery	0	0	80	80
Levies:-				
Lee Valley	179		0	179
London Pensions Fund	253		0	253
Environment Agency	174		0	174
WPCC	353		23	376
GROSS EXPENDITURE	34,352	0	(696)	33,655
Income				
Investment Income	(387)		(9)	(396)
Depreciation & Impairment	(25,593)		0	(25,593)
Appropriations to/from reserves (excluding Public Health)	(7,678)		(4,407)	(12,086)
Balance Sheet Management CT & HB	(220)		0	(220)
CHAS - IP/Dividend	(2,223)		0	(2,223)
Loss of income due to COVID	4,276		(3,133)	1,143
GROSS INCOME	(31,826)	0		(39,375)
NET EXPENDITURE	2,526	0	(8,246)	(5,720)



SUMMARY: CORPORATE SERVICES DEPARTMENT

FULL TIME EQUIVALENTS (FTE) Number of Permanent Staff Number of Fixed term contracts Total FTE

2021/22	2022/23
481.6	481.7
25.6	24.0
507.2	505.7

	C	HANGE BET	WEEN YEAR	S
SERVICE AREA ANALYSIS	2021/22		Other	2022/23
	Original Estimate	Inflation	Variations	Estimate
	£000	£000	£000	£000
	2000	2000	2000	2000
Customers, Policy and Improvement	1,987	95	(80)	2,001
Infrastructure & Technology	228	209	(69)	368
Corporate Governance	300	59	401	759
Resources	2,679	130	2	2,811
HR	0	26	(2)	25
Corporate Items	6,672	56	(88)	6,640
TOTAL EXPENDITURE	11,865	575	164	12,603
Contingency / Other	0	0	0	0
Capital Financing Adjustment	0	0	0	0
Levies	0	0	0	0
NET EXPENDITURE	11,865	575	164	12,603

SUMMARY: CORPORATE SERVICES DEPARTMENT

FULL TIME EQUIVALENTS (FTE)
Number of Permanent Staff
Number of Fixed term contracts
Total FTE

2021/22	2022/23
481.6	481.7
25.6	24.0
507.2	505.7

SUBJECTIVE ANALYSIS	OF ESTIMATES

SUBJECTIVE ANALYSIS OF ESTIMATES	2021/22 Original Estimate £000	Inflation £000	Other Variations £000	2022/23 Estimate £000
Expenditure		2000	2000	2000
Employees	27,298	161	726	28,185
Premises	2,473	62	(0)	2,534
Transport	207	5	2	214
Supplies and Services	12,016	318	161	12,495
Third Party Payments	1,468	28	(34)	1,462
Transfer Payments	64,746	0	(6,000)	58,746
Support Services	12,675	0	(113)	12,562
Depreciation and Impairment Losses	2,805	0	0	2,805
GROSS EXPENDITURE	123,687	575	(5,259)	119,002
Income				
Government Grants	(67,056)	0	6,000	(61,056)
Other Reimbursements and Contributions	(1,698)	0	(23)	(1,721)
Customer and Client Receipts	(15,577)	0	(1,045)	(16,622)
Interest	0	0	0	0
Recharges	(29,147)	0	(20)	(29,167)
Reserves	1,656	0	511	2,167
GROSS INCOME	(111,822)	0	5,423	(106,399)
NET EXPENDITURE	11,865	575	164	12,603

Major Items	£000	fte
Savings	(178)	(4)
Growth	0	0
Transfer between departments	(36)	(1)
Technical adjustments	0	(1)
Depreciation adjustments	0	0
Overheads adjustments	(133)	0
Use of reserves	511	4
TOTAL	164	(1.5)

Customers, Policy and Improvement

The Customers, Policy and Improvement Division consists of: Merton Link (including the Cash Office, Translation Services and Contact Centre), Registrars, Corporate Communications, Policy and Strategy, Web Team and Consultation & Community Engagement

FULL TIME EQUIVALENTS (FTE) Number of Permanent Staff Number of Fixed term contracts Total FTE

2021/22	2022/23
48.1	55.2
4.0	3.0
52.1	58.2

SUBJECTIVE ANALYSIS OF ESTIMATES	2021/22 Original		Other	2022/23
	Estimate	Inflation	Variations	Estimate
	£000	£000	£000	£000
Expenditure				
Employees	2,312	19	131	2,462
Premises	94	2	0	97
Transport	1	0	0	2
Supplies and Services	2,732	69	(70)	2,731
Third Party Payments	195	5	(33)	167
Transfer Payments	0	0	0	0
Support Services	724	0	21	744
Depreciation and Impairment Losses	0	0	0	0
GROSS EXPENDITURE	6,058	95	49	6,202
Income				
Government Grants	0	0	0	0
Other Reimbursements and Contributions	(3)	0	0	(3)
Customer and Client Receipts	(982)	0	(32)	(1,014)
Interest	(302)	0	(32)	(1,014)
Recharges	(4,234)	0	4	(4,230)
Reserves	1,148	0	(102)	1,046
1.6361763	1,140	0	(102)	1,040
GROSS INCOME	(4,071)	0	(130)	(4,201)
NET EXPENDITURE	1,987	95	(80)	2,001

Major Items	£000	fte
Savings	(233)	(2)
Growth	Ó	
Transfer between departments	0	
Technical adjustments	230	4.7
Depreciation adjustments	0	
Overheads adjustments	25	
Use of reserves	(102)	3.0
TOTAL	(80)	6.1

INFRASTRUCTURE & TECHNOLOGY

The Infrastructure & Technology Division consists of Facilities Management, Procurement, IT Service Delivery, Business Systems, Post & Print Room and Transactional services.

FULL TIME EQUIVALENTS (FTE) Number of Permanent Staff Number of Fixed term contracts Total FTE

2021/22	2022/23
112.2	109.8
7.0	7.0
119.2	116.8

SUBJECTIVE ANALYSIS OF ESTIMATES	2021/22		Other	2022/23
	Original Estimate	Inflation	Variations	Estimate
	£000	£000	£000	£000
Expenditure				
Employees	5,755	45	(97)	5,704
Premises	2,355	59	0	2,414
Transport	26	1	0	27
Supplies and Services	4,070	102	107	4,279
Third Party Payments	103	3	0	105
Transfer Payments	10	0	0	10
Support Services	1,888	0	(23)	1,865
Depreciation and Impairment Losses	2,805	0	0	2,805
GROSS EXPENDITURE	17,012	209	(12)	17,208
Income				
Government Grants	0	0	0	0
Other Reimbursements and Contributions	(36)	0	0	(36)
Customer and Client Receipts	(3,000)	0	(99)	(3,099)
Interest	Ó	0	Ó	Ó
Recharges	(14,183)	0	(23)	(14,206)
Reserves	435	0	`6 6	501
GROSS INCOME	(16,784)	0	(56)	(16,840)
NET EXPENDITURE	228	209	(69)	368

Major Items	£000	fte
Savings	(50)	(1.0)
Growth	Ó	
Transfer between departments	(38)	(1.0)
Technical adjustments	0	(0.3)
Depreciation adjustments	0	
Overheads adjustments	(46)	
Use of reserves	66	0.0
TOTAL	(69)	(2.3)

CORPORATE GOVERNANCE

The Corporate Governance Division consists of Internal Audit, Investigations, Democracy Services, Electoral Services, Information team and SLLp (South London Legal Partnership)

FULL TIME EQUIVALENTS (FTE) Number of Permanent Staff Number of Fixed term contracts Total FTE

2021/22	2022/23
152.0	149.4
6.6	6.0
158.6	155.4

SUBJECTIVE ANALYSIS OF ESTIMATES	2021/22 Estimate	Inflation	Other Variations	2022/23 Estimate
	£000	£000	£000	£000
Expenditure	2000	2000	2000	2000
Employees	9,376	8	314	9,698
Premises	5	0	(0)	5
Transport	43	1	(1)	43
Supplies and Services	1,462	39	139	1,641
Third Party Payments	408	10	0	418
Transfer Payments	0	0	0	0
Support Services	631	0	(38)	593
Depreciation and Impairment Losses	0	0	0	0
GROSS EXPENDITURE	11,924	59	414	12,397
Income				
Government Grants	(13)	0	0	(13)
Other Reimbursements and Contributions	(130)	0	0	(130)
Customer and Client Receipts	(9,142)	0	(634)	(9,776)
Interest	0	0	0	0
Recharges	(2,340)	0	286	(2,054)
Reserves	0	0	335	335
GROSS INCOME	(11,625)	0	(13)	(11,638)
NET EXPENDITURE	300	59	401	759

Major Items	£000	fte
Savings	68	(1.0)
Growth	0	,
Transfer between departments	0	
Technical adjustments	(250)	(2.2)
Depreciation adjustments	0	
Overheads adjustments	248	
Use of reserves	335	
TOTAL	401	(3.2)

RESOURCES

The Resources Division consists of Business Planning, Accountancy, Insurance, Treasury, Local Taxation, Bailiffs, Benefits Administration and Support team.

FULL TIME EQUIVALENTS Number of Permanent Staff Number of Fixed term contracts Total FTE

2021/22	2022/23
136.6	134.3
8.0	6.0
144.6	140.3

SUBJECTIVE ANALYSIS OF ESTIMATES 2021/22 Other 2022/23 Original Estimate Estimate Inflation Variations £000 £000 £000 £000 Expenditure Employees 6,721 49 378 7,148 Premises 2 0 0 2 Transport 132 3 2 138 Supplies and Services 2,833 73 18 2,925 Third Party Payments 446 513 4 (71)0 **Transfer Payments** 0 0 0 0 2,223 Support Services 2,233 (10)0 **Depreciation and Impairment Losses** 0 0 0 **GROSS EXPENDITURE** 12,435 130 317 12,882 Income (1,039)0 (1,039)**Government Grants** 0 (1, 442)(23)(1, 465)Other Reimbursements and Contributions 0 (2,066) 0 **Customer and Client Receipts** (270)(2,336)Interest 0 С 0 Recharges (5, 249)0 (65)(5,315)Reserves 40 0 43 83 **GROSS INCOME** (9,756) 0 (315) (10,071)**NET EXPENDITURE** 2.679 130 2 2,811

Major Items	£000	fte
Savings	32	C
Growth	0	0
Transfer between departments	2	0
Technical adjustments	(0)	(4)
Depreciation adjustments	Ó	Ő
Overhead adjustments	(75)	0
Use of Reserves	43	0
TOTAL	2	(4.4)

		orporate Lear ig, Central Op 2021/22 32.8 0.0 32.8	
		32.8 0.0	33.0 2.0
		32.8 0.0	33.0 2.0
		0.0	2.0
		32.8	25.0
			55.0
2021/22 Original		Other	2022/23
Estimate £000			Estimate £000
2000	2000	2000	2000
2,023	18	0	2,041
[′] 16	0	0	 16
4	0	0	5
52	1	(5)	48
249	6	70	325
0	0	0	0
390	0	6	396
0	0	0	0
2,734	26	71	2,831
0	0	0	0
_			(87)
(386)	0	(10)	(396) 0
			(2,525)
32	0	169	201
(2,734)	0	(73)	(2,807)
0	26	(2)	25
	Estimate £000 2,023 16 4 52 249 0 390 0 390 0 2,734 (386) 0 (2,293) 32 0 (2,734)	Estimate £000 Inflation £000 2,023 18 16 0 4 0 52 1 249 6 0 0 390 0 2,734 26 0 0 2,734 26 0 0 (386) 0 0 0 (2,293) 0 32 0 (2,734) 0	Estimate Inflation Variations £000 £000 £000 2,023 18 0 16 0 0 4 0 0 52 1 (5) 249 6 70 0 0 0 390 0 6 0 0 0 2,734 26 71 0 0 0 0 2,734 26 71 0 0 0 0 (386) 0 (10) 0 0 0 0 0 (2,293) 0 (232) 32 32 0 169 0 0

CORPORATE ITEMS

Corporate Management is composed of Housing Benefit subsidy payments and entitlements, Agency contract, Democratic Representation & Management, Coroners Court and Severance payments.

FULL TIME EQUIVALENTS(FTE) Number of Permanent Staff

2021/22	2022/23
0	0

2022/23

Other

SUBJECTIVE ANALYSIS OF ESTIMATES

			e unei		
	Original				
	Estimate	Inflation	Variations	Estimate	
	£000	£000	£000	£000	
Expenditure					
Employees*	1,111	22	0	1,134	
Premises	0	0	0	0	
Transport	0	0	0	0	
Supplies and Services	866	34	(29)	871	
Third Party Payments	0	0	0	0	
Transfer Payments	64,736	0	(6,000)	58,736	
Support Services	6,810	0	(69)	6,741	
Depreciation and Impairment Losses	0	0	0	0	
GROSS EXPENDITURE	73,524	56	(6,099)	67,482	
			-		
Income					
Government Grants	(66,004)	0	6,000	(60,004)	
Other Reimbursements and Contributions	0	0	0	0	
Customer and Client Receipts	0	0	0	0	
Interest	0	0	0	0	
Recharges	(848)	0	10	(838)	
Reserves	0	0	0	0	
GROSS INCOME	(66,852)	0	6,010	(60,842)	
NET EXPENDITURE	6,672	56	(88)	6,640	

2021/22

Other Variations are analysed as follows:

Major Items	£000	fte
Savings	(50)	
Growth	0	
Transfer between departments	0	
Technical adjustments	21	
Depreciation Adjustment	0	
Overheads adjustments	(59)	
Use of Reserves	Ó	
TOTAL	(88)	0.0

* The employee budgets shown here relate to employee redundancy payments. There are no FTEs in Corporate Items



2022/2023 ESTIMATES

CHILDREN, SCHOOLS AND FAMILIES DEPARTMENT

This Page contains the Budget for the whole Children, Schools and Families Department including funding provided directly to Merton's Schools

FULL TIME EQUIVALENTS

Number of Permanent Staff Number of DSG Staff Number of Fixed term contracts Total FTE

2021/22	2022/23
438.3	446.9
80.8	80.9
7.2	7.2
526.3	535.0

SUBJECTIVE ANALYSIS OF ESTIMATES

SUBJECTIVE ANALYSIS OF ESTIMATES	2021/22 Estimate	Inflation	Other Variations	2022/23 Estimate	2022/23 DSG Estimate	2022/23 LA Estimate
	£000	£000	£000	£000	£000	£000
Expenditure						
Employees	29,613	248	153	30,014	5,315	24,699
Premises	1,696	38	(67)	1,667	151	1,516
Transport	6,579	163	181	6,923	64	6,858
Supplies and Services	164,981	428	529	165,938	141,162	24,776
Third Party Payments	27,886	287	633	28,807	16,051	12,756
Transfer Payments	0	0	0	0	0	0
Support Services	5,479	0	156	5,636	233	5,402
Depreciation and Impairment Losses	10,236	0	0	10,236	0	10,236
GROSS EXPENDITURE	246,471	1,164	1,585	249,220	162,976	86,244
Income						
Government Grants	(173,338)	0	0	(173,338)	(161,083)	(12,255)
Other Reimbursements and Contributions	(7,602)	0	14	(7,588)	(1,508)	(6,080)
Customer and Client Receipts	(2,359)	0	148	(2,211)	(355)	(1,857)
Interest	0	0	0	0	0	0
Recharges	(46)	0	0	(46)	0	(46)
Reserves	0	0	0	0	0	0
			0	0	0	
GROSS INCOME	(183,345)	0	162	(183,183)	(162,946)	(20,237)
NET EXPENDITURE	63,126	1,164	1,746	66,036	29	66,007

Major Items	£000	fte
Savings	(378)	
Growth	1,484	
Overhead adjustments	158	
Depreciation adjustments	0	
Transfer between departments	0	
Use of Reserves adjustment	(3)	
NNDR Adjustments	0	
Technical adjustments	485	
TOTAL	1,746	(

SUMMARY: CHILDREN, SCHOOLS AND FAMILIES DEPARTMENT							
SERVICE AREA ANALYSIS	2021/22 Estimate £000	Inflation £000	Other Variations £000	2022/23 Estimate £000	2022/23 DSG Estimate £000	2022/23 LA Estimate £000	
Senior Management	1,178	21	1,119	2,318	0	2,31	
Childrens Social Care	22,911	326	1,017	24,254	46	24,20	
Education	39,217	371	(273)	39,315	21,363	17,95	
Schools	(11,541)	0	(38)	(11,579)	(21,380)	9,80	
Other Childrens, Schools and Families	11,361	447	(79)	11,729	0	11,72	
TOTAL NET EXPENDITURE	63,126	1,164	1,746	66,036	29	66,00	

Senior Management

This budget contains provision for the Senior Management of Children, Schools and Families Department.

FULL TIME EQUIVALENTS

Number of Permanent Staff Number of DSG Staff Number of Fixed term contracts Total FTE

2021/22	2022/23
3.0	3.0
0.0	0.0
0.0	0.0
3.0	3.0

2021/22		Other	2022/23	2022/23	2022/23
					LA Estimate
£000	£000	£000	£000	£000	£000
546	6	3	555	0	555
0	0	20	20	0	20
3	0	0	3	0	3
587	15	1,099	1,701	0	1,701
2	0	0	3	0	3
0	0	0	0	0	0
39	0	(2)	37	0	37
0	0	0	0	0	0
1,178	21	1,119	2,318	0	2,318
0	0	0	0	0	0
0	0	0	0	0	0
0	0	0	0	0	0
0	0	0	0	0	0
0	0	0	0	0	0
0	0	0	0	0	0
0	0	0	0	0	0
1,178	21	1,119	2,318	0	2,318
	546 0 3 587 2 0 39 0 1,178 0 0 0 0 0 0 0 0 0 0 0 0 0 0 0 0 0 0 0	£000 £000 £000 £000 546 6 0 0 3 0 587 15 2 0 0 0 39 0 0 0	£000 £000 £000 £000 £000 £000 546 6 3 0 0 20 3 0 0 587 15 1,099 2 0 0 0 0 0 39 0 (2) 0 0 0 1,178 21 1,119 0 0 0 0 0 0 0 0 0 0 0 0 0 0 0 0 0 0 0 0 0 0 0 0 0 0 0 0 0 0 0 0 0 0 0 0 0 0 0 0 0 0 0 0	£000 £000 £000 £000 £000 £000 £000 £000 546 6 3 555 0 0 20 20 3 0 0 3 587 15 1,099 1,701 2 0 0 3 0 0 0 0 39 0 (2) 37 0 0 0 0 1,178 21 1,119 2,318 0 0 0 0 0 0 0 0 0 0 0 0 0 0 0 0 0 0 0 0 0 0 0 0 0 0 0 0 0 0 0 0 0 0 0 0 0 0 0 0 0	£000 £000 £000 £000 £000 £000 £000 546 6 3 555 0 0 0 20 20 0 3 0 0 3 0 587 15 1,099 1,701 0 2 0 0 3 0 39 0 (2) 37 0 39 0 (2) 37 0 1,178 21 1,119 2,318 0 0 0 0 0 0 0 0 0 0 0 0 0 0 0 0 0 0 0 0 0 0 0 0 0 0 0 0 0 0 0 0 0 0 0 0 0 0 0 0 0 0 0

Major Items	£000	fte
Savings	0	
Growth - DSG Safety Valve	1,100	
Overhead adjustments	0	
Transfer between departments	0	
Technical adjustments	19	
TOTAL	1,119	0.0

CHILDREN, SCHOOLS AND FAMILIES DEPARTMENT

Children's Social Care

This budget contains the funding for central social work; family and adolescent service; Mash and child protection; permanency, placements and looked after children; as well as safeguarding, standards and training.

FULL TIME EQUIVALENTS	2021/22	2022/23
Number of Permanent Staff	191.5	203.8
Number of DSG Staff	1.0	1.0
Number of Fixed term contracts	7.2	7.2
Total FTE	199.7	212.0

SUBJECTIVE ANALYSIS OF ESTIMATES

SUBJECTIVE ANALYSIS OF ESTIMATES	2021/22 Estimate £000	Inflation £000	Other Variations £000	2022/23 Estimate £000	2022/23 DSG Estimate £000	2022/23 LA Estimate £000
Expenditure	2000	2000	2000	2000	2000	2000
Employees	11,068	85	91	11,245	40	11,204
Premises	32	0	(20)	13	0	13
Transport	207	5	0	212	1	210
Supplies and Services	341	8	(2)	347	1	346
Third Party Payments	9,393	226	400	10,019	0	10,019
Transfer Payments	0	0	0	0	0	0
Support Services	2,575	0	547	3,122	3	3,119
Depreciation and Impairment Losses	0	0	0	0	0	0
GROSS EXPENDITURE	23,616	326	1,017	24,958	46	24,912
Income						
Government Grants	(381)	0	0	(381)	0	(381)
Other Reimbursements and Contributions	(203)	0	0	(203)	0	(203)
Customer and Client Receipts	(121)	0	0	(121)	0	(121)
Interest	(121)	0	0	(121)	0	(121)
Recharges	0	0	0	0	0	0
Reserves	0	0	0	0	0	0
		-	-	-		
GROSS INCOME	(704)	0	0	(704)	0	(704)
NET EXPENDITURE	22,911	326	1,017	24,254	46	24,207

Major Items	£000	fte
Savings	0	
Growth	0	
Transfer between departments	0	
Overhead adjustments	547	
Depreciation adjustments	0	
Use of Reserves adjustment	0	
Technical adjustments	470	
TOTAL	1,017	0.0

Education

To page contains the budgets for school improvement; early years and children's centres; education inclusion; as well as special educational needs and disability integrated service.

FULL TIME EQUIVALENTS	2021/22	2022/23
Number of Permanent Staff	226.5	224.8
Number of DSG Staff	78.8	78.9
Number of Fixed term contracts	0.0	0.0
Total FTE	305.3	303.7

SUBJECTIVE ANALYSIS OF ESTIMATES 2021/22 Other 2022/23 2022/23 2022/23 Estimate Inflation Variations Estimate DSG Estimate LA Estimate £000 £000 £000 £000 £000 £000 Expenditure 14,566 118 153 14,837 4,352 10,485 Employees Premises (67) 960 24 917 908 g Transport 6,366 158 181 6,704 63 6,641 Supplies and Services 3,823 59 (335) 3,546 1,474 2,072 520 Third Party Payments 13 16,415 15,895 16,414 (13) Transfer Payments 0 0 0 (C Support Services 2,644 0 (339) 2,305 230 2,075 Depreciation and Impairment Losses 436 0 436 C 436 GROSS EXPENDITURE 45,209 371 (420) 45,160 22,022 23,138 Income Government Grants (1,059) 0 0 (1,059) (1,059) ſ Other Reimbursements and Contributions (304) (2,469) (2,774) (2,774) 0 0 Customer and Client Receipts (2,159) 0 148 (2,012) (355) (1,657) Interest 0 0 0 0 С С Recharges 0 0 0 0 0 0 Reserves 0 0 0 0 0 0 GROSS INCOME (5,992) 0 148 (5,845) (659) (5,186) 17,952 NET EXPENDITURE 39,217 371 (273) 39,315 21,363

Major Items	£000	fte
Savings	(278)	
Growth	224	
Overhead adjustments	(339)	
Transfer between departments	0	
Use of Reserves adjustment	10	
NNDR Adjustments	0	
Depreciation adjustments	0	
Technical adjustments	110	
TOTAL	(273)	0.0

Schools

This budget covers schools funding as well as some centrally retained DSG money to support the schools function.

FULL TIME EQUIVALENTS					2021/22	2022/23
Number of Permanent Staff					0.0	0.0
Number of DSG Staff					1.0	1.0
Number of Fixed term contracts					0.0	0.0
Total FTE					1.0	1.0
	0004/00		Other	0000/00	0000/00	0000/00
SUBJECTIVE ANALYSIS OF ESTIMATES	2021/22	he file (i.e.)	Other	2022/23	2022/23	2022/23
	Estimate	Inflation	Variations	Estimate	DSG Estimate	LA Estimate
_	£000	£000	£000	£000	£000	£000
Expenditure						
Employees	922	0	0	922	922	0
Premises	142	0	0	142	142	0
Transport	0	0	0	0	0	0
Supplies and Services	149,340	0	(38)	149,302	139,687	9,615
Third Party Payments	156	0	0	156	156	0
Transfer Payments	0	0	0	0	0	0
Support Services	0	0	0	0	0	0
Depreciation and Impairment Losses	9,801	0	0	9,801	0	9,801
GROSS EXPENDITURE	160,361	0	(38)	160,322	140,907	19,415
Income						
Government Grants	(170,698)	0	0	(170,698)	(161,083)	(9,615)
Other Reimbursements and Contributions	(1,204)	0	0	(1,204)	(1,204)	(0,0.0)
Customer and Client Receipts	(1,201)	0	0	(1,201)	(1,201)	0
Interest	0	0	0	0	0	0
Recharges	0	0	0	0	0	0
Reserves	0	0	0	0	0	0
GROSS INCOME	(171,902)	0	0	(171,902)	(162,287)	(9,615)
	(171,902) (11,541)	0	(38)	(171,902) (11,579)	(162,287)	9,815)
NETEXPENDITORE	(11,341)	0	(30)	(11,579)	(21,300)	9,001

Major Items	£000	fte
Depreciation adjustments	0	
Use of Reserves adjustment	0	
NNDR Adjustments	0	
Technical adjustments	(38)	
TOTAL	(38)	0.0

Other Children Schools and Families Budgets

This budget covers asylum seeker costs, past and present pension and redundancy costs, ESG income and PFI unitary charges.

FULL TIME EQUIVALENTS					2021/22	2021/22
Number of Permanent Staff					17.3	15.3
Number of DSG Staff					0.0	0.0
Number of Fixed term contracts					0.0	0.0
Total FTE					17.3	15.3
	i				[]	
SUBJECTIVE ANALYSIS OF ESTIMATES	2021/22		Other	2022/23	2022/23	2022/23
	Estimate	Inflation	Variations	Estimate	DSG Estimate	LA Estimate
	£000	£000	£000	£000	£000	£000
Expenditure						
Employees	2,511	38	(94)	2,455	0	2,455
Premises	561	14	0	575	0	575
Transport	3	0	0	3	0	3
Supplies and Services	10,890	346	(195)	11,042	0	11,042
Third Party Payments	1,921	48	246	2,215	0	2,215
Transfer Payments	0	0	0	0	0	0
Support Services	222	0	(50)	171	0	171
Depreciation and Impairment Losses	0	0	0	0	0	0
GROSS EXPENDITURE	16,107	447	(93)	16,461	0	16,461
Income						
Government Grants	(1,200)	0	0	(1,200)	0	(1,200)
Other Reimbursements and Contributions	(3,422)	0	14	(3,408)	0	(3,408)
Customer and Client Receipts	(3,422)	0	0	(3,400)	0	(3,400) (79)
Interest	(73)	0	0	(73)	0	(73)
Recharges	(46)	0	0	(46)	0	(46)
Reserves	(40)	0	0	(40)	0	(40)
NGGOIVEG	0	0	0	0	0	0
GROSS INCOME	(4,747)	0	14	(4,733)	0	(4,733)
NET EXPENDITURE	11,361	447	(79)	11,729	0	11,728

Major Items	£000	fte
Savings	(100)	
Growth	160	
Transfer between departments	0	
Overhead adjustments	(50)	
Use of Reserves adjustment	(13)	
Technical adjustments	(76)	
TOTAL	(79)	0.0



2022/2023 ESTIMATES

ENVIRONMENT AND REGENERATION DEPARTMENT

SUMMARY: ENVIRONMENT & REGENERATION

FULL TIME EQUIVALENTS (FTE) Permanent Staff Fixed Term Contract Total FTE

2021/22	2022/23
371	381
13	17
384	398

	CHANGE BETWEEN YEARS					
SERVICE AREA ANALYSIS	2021/22 Estimate £000	Inflation £000	Other Variations £000	2022/23 Estimate £000		
Public Space, Contracting & Commissioning	17,920	570	814	19,304		
Public Protection and Development	(13,461)	126	1,053	(12,282)		
Sustainable Communities	9,897	139	578	10,614		
Senior Management and Support	(0)	8	2	10		
TOTAL EXPENDITURE	14,356	843	2,448	17,646		

2021/22

Departmental Summary

FULL TIME EQUIVALENTS (FTE) Permanent Staff Fixed Term Contract Total FTE

2021/22	2022/23
371	381
13	17
384	398

2022/23

Other

SUBJECTIVE ANALYSIS OF ESTIMATES

	Original Estimate	Inflation	Variations	Estimate
	£000	£000	£000	£000
Expenditure				
Employees	19,792	131	20	19,943
Premises	3,079	78	305	3,462
Transport	1,342	32	(62)	1,312
Supplies and Services	21,544	532	285	22,360
Third Party Payments	3,242	83	63	3,388
Transfer Payments	0	0	0	0
Support Services	7,844	2	87	7,933
Depreciation and Impairment Losses	11,700	0	0	11,700
GROSS EXPENDITURE	68,543	857	698	70,098
Income				
Government Grants	(8)	0	(41)	(49)
Other Reimbursements and Contributions	(7,873)	0	(656)	(8,529)
Customer and Client Receipts	(44,245)	0	1,133	(43,113)
Recharges	(2,061)	(14)	0	(2,075)
Reserves	(0)	0	1,314	1,314
GROSS INCOME	(54,187)	(14)	1,750	(52,452)
NET EXPENDITURE	14,356	843	2,448	17,645

Major Items	£000	fte
Savings	(523)	0
Growth	909	4
Depreciation adjustments	0	0
Overheads adjustments	66	0
Transfer between departments	694	0
Technical adjustments	0	12
Use of Reserves adjustments	(432)	0
TOTAL*	714	17

Public Space, Contracting, and Commissioning:

Greenspaces, Leisure & Culture, Transport Services, and Waste Management and Operations.

FULL TIME EQUIVALENTS (FTE) Permanent Staff Fixed Term Contract Total FTE

2022/23
70
1
71

2022/23

Other

SUBJECTIVE ANALYSIS OF ESTIMATES

	2021/22		ounor	LULLILO
	Original Estimate	Inflation	Variations	Estimate
	£000	£000	£000	£000
Expenditure				
Employees	3,500	25	(119)	3,406
Premises	1,108	28	300	1,436
Transport	1,087	26	(47)	1,066
Supplies and Services	17,264	428	13	17,705
Third Party Payments	2,532	63	(7)	2,588
Transfer Payments	0	0	0	0
Support Services	1,663	0	19	1,682
Depreciation and Impairment Losses	2,883	0	0	2,883
GROSS EXPENDITURE	30,037	570	159	30,766
Income				
Government Grants	(7)	0	(41)	(48)
Other Reimbursements and Contributions	(1,063)	0	(611)	(1,674)
Customer and Client Receipts	(11,047)	0	832	(10,215)
Recharges	0	0	0	0
Reserves	0	0	475	475
GROSS INCOME	(12,117)	0	655	(11,462)
NET EXPENDITURE	17,920	570	814	19,304

2021/22

Major Items	£000	fte
Savings	(104)	
Growth	475	
Depreciation adjustments	0	
Overheads adjustments	0	
Transfer between departments	(51)	
Technical adjustments	0	1.8
Use of reserves adjustments	0	
TOTAL*	320	1.8

Public Protection: Regulatory Services Partnership, Parking Control, Safer Merton.

FULL TIME EQUIVALENTS (FTE) Permanent Staff Fixed Term Contract Total FTE

2021/22	2022/23
202	206
10	16
211	222

Other

2022/23

SUBJECTIVE ANALYSIS OF ESTIMATES

			Other	2022/25
	Original Estimate	Inflation	Variations	Estimate
	£000	£000	£000	£000
Expenditure				
Employees	10,176	62	200	10,438
Premises	788	20	0	808
Transport	175	4	(14)	165
Supplies and Services	1,220	29	366	1,615
Third Party Payments	351	11	70	432
Transfer Payments	0	0	0	0
Support Services	3,313	0	56	3,369
Depreciation and Impairment Losses	424	0	0	424
GROSS EXPENDITURE	16,445	126	678	17,249
Income				
Government Grants	(0)	0	0	(0)
Other Reimbursements and Contributions	(5,670)	0	(45)	(5,715)
Customer and Client Receipts	(24,236)	0	413	(23,823)
Recharges	0	0	0	0
Reserves	0	0	7	7
GROSS INCOME	(29,906)	0	375	(29,531)
NET EXPENDITURE	(13,461)	126	1,053	(12,282)

2021/22

Major Items	£000	fte
Savings	(179)	
Growth	434	
Depreciation adjustments	0	
Overheads adjustments	43	
Transfer between departments	736	
Technical adjustments	0	10.5
Use of Reserves adjustments	(22)	
TOTAL*	1,012	1

Sustainable Communities*: Traffic and Highway Services, Development Control, Building Control, Physical Regeneration, Spatial Planning and Policy, Regeneration Partnerships, Property Management, Transport Planning & Safety Education.

* Greenspaces and Leisure & Development transferred to Public Space, Contracting & Commissioning.

FULL TIME EQUIVALENTS (FTE) Permanent Staff Fixed Term Contract Total FTE		2021/22 91 2 93	2022/23 98 98
SUBJECTIVE ANALYSIS OF ESTIMATES	2021/22	Other	2022/23

	2021/22			2022/20
	Original Estimate	Inflation	Variations	Estimate
	£000	£000	£000	£000
Expenditure				
Employees	5,327	42	(61)	5,308
Premises	1,182	30	5	1,217
Transport	74	2	(1)	74
Supplies and Services	2,818	69	(94)	2,793
Third Party Payments	357	9	0	366
Transfer Payments	0	0	0	0
Support Services	2,735	2	9	2,746
Depreciation and Impairment Losses	8,394	0	0	8,394
GROSS EXPENDITURE	20,886	153	(142)	20,897
Income				
Government Grants	(1)	0	0	(1)
Other Reimbursements and Contributions	(1,140)	0	0	(1,140)
Customer and Client Receipts	(8,962)	0	(112)	(9,074)
Recharges	(886)	(14)	0	(900)
Reserves	(0)	0	832	832
GROSS INCOME	(10,989)	(14)	720	(10,283)
NET EXPENDITURE	9,897	139	578	10,614

Other variations are analysed as follows:

Major Items	£000	fte
Savings	(240)	
Growth	0	4.3
Depreciation adjustments	0	
Overheads adjustments	21	
Transfer between departments	9	
Technical adjustments	0	
Use of Reserves adjustments	(410)	
TOTAL*	(620)	4.3

NB: The financial information included above is the latest available but may change as the budget process develops and more up to date details become available.

Senior Management and Support: The Department's senior management and secretarial support, and Business Performance.

FULL TIME EQUIVALENTS (FTE)
Permanent Staff
Fixed Term Contract
Total FTE

2021/22	2022/23
8	8
0	0
8	8

SUBJECTIVE ANALYSIS OF ESTIMATES	2021/22 Original Estimate	Inflation	Other Variations	2022/23 Estimate
-	£000	£000	£000	£000
Expenditure				
Employees	790	2	0	792
Premises	1	0	0	1
Transport	7	0	0	7
Supplies and Services	242	6	_	248
Third Party Payments	2	0	0	2
Transfer Payments	0	0	0	0
Support Services	133	0	2	135
Depreciation and Impairment Losses	0	0	0	0
GROSS EXPENDITURE	1,175	8	2	1,185
Income				
Government Grants	0	0	0	0
Other Reimbursements and Contributions	0	0	_	0
Customer and Client Receipts	0	0		0
Recharges	(1,175)	0	0	(1,175)
Reserves	(1,173)	0	•	(1,173)
1/6361463	0	0	0	0
GROSS INCOME	(1,175)	0	0	(1,175)
NET EXPENDITURE	(0)	8	2	10

Other variations are analysed as follows:

Major Items	£000	fte
Inflation on Income saving		
Savings	0	
Overheads adjustments	2	
Technical adjustments	0	
Use of Reserves adjustments	0	
TOTAL*	2	0.0

NB: The financial information included above is the latest available but may change as the budget process develops and more up to date details become available. Page 581



2022/23 ESTIMATES

COMMUNITY AND HOUSING DEPARTMENT

SUMMARY: COMMUNITY AND HOUSING

2022/23
481.29
8.58
11.49
501.36

SERVICE AREA ANALYSIS	2021/22			2022/23
	Original		Other	
	Estimate	Inflation	Variations	Estimate
	£000	£000	£000	£000
Adult Social Care	62,232	1,345	171	63,748
Libraries and Heritage	3,201	65	(53)	3,213
Merton Adult Education	32	0	0	33
Housing General Fund	3,938	161	(238)	3,861
Public Health	0	0	0	0
NET EXPENDITURE	69,403	1,572	(120)	70,855

COMMUNITY AND HOUSING DEPARTMENT Total

The department includes Adult Social Care, Housing, Libraries, Public Health and Merton
Adult Learning.

2021/22

FULL TIME EQUIVALENTS

Number of FTE Staff Number of FTE TUPE staff Number of Fixed Term contract **Total FTE**

2021/22	2022/23
462.36	481.29
14.26	8.58
11.40	11.49
488.02	501.36

2022/23

SUBJECTIVE ANALYSIS OF ESTIMATES

	Original		Other	Original
	Estimate	Inflation	Variations	Estimate
	£000	£000	£000	£000
Expenditure				
Employees	21,070	162	1,224	22,456
Premises	970	24	22	1,016
Transport	1,381	35	23	1,440
Supplies and Services	4,010	134	1,270	5,414
Third Party Payments	51,396	1,216	890	53,502
Transfer Payments	8,959	1	(1,999)	6,962
Support Services	8,147	0	1,440	9,587
Depreciation and Impairment Losses	832	0	(0)	832
GROSS EXPENDITURE	96,766	1,572	2,870	101,208
Income				
Government Grants	(2,210)	0	584	(1,626)
Other Reimbursements and Contributions	(11,952)	0	(370)	(12,323)
Customer and Client Receipts	(9,891)	0	(24)	(9,915)
Recharges	(3,310)	0	(1,624)	(4,934)
Reserves	0	0	(1,556)	(1,556)
GROSS INCOME	(27,363)	0	(2,991)	(30,354)
NET EXPENDITURE	69,403	1,572	(120)	70,855

Major Items	£000	fte
Salary	1,212	8.55
Savings	(1,659)	
Growth	1,521	
Overheads adjustments	(183)	
Depreciation & NNDR adjustments	0	
Inflation	0	
Rebasing of Income	0	
Technical adjustments	(2,373)	
Transfers between departments	(285)	
Grants-social care	1,647	
Other	0	
TOTAL	(120)	8.55

COMMUNITY AND HOUSING DEPARTMENT Adult Social Care

Adult Social Care is divided into three areas:- 1) Access & Assessment includes the following services:- older people, mental health, learning & physical disability, concessionary, reablement, equipment and safeguarding services. 2) Commissioning which includes:- Contracts, brokerage and voluntary organisation. 3) Direct Provision which includes all in-house provisions.

FULL TIME EQUIVALENTS	2021/22	2022/23
Number of FTE Staff	379.09	396.49
Number of FTE TUPE staff	14.26	8.58
Number of Fixed Term Contract	11.40	11.49
Total FTE	404.75	416.56

SUBJECTIVE ANALYSIS OF ESTIMATES	2021/22 Original Estimate £000	Inflation £000	Other Variations £000	2022/23 Original Estimate £000
Expenditure				
Employees	18,275	140	1,212	19,627
Premises	366	9	22	398
Transport	1,347	34	23	1,404
Supplies and Services	3,189	86	1,332	4,607
Third Party Payments	46,317	1,075	1,133	48,525
Transfer Payments	8,429	1	(1,999)	6,432
Support Services	7,027	0	1,425	8,452
Depreciation and Impairment Losses	143	0	0	143
GROSS EXPENDITURE	85,093	1,345	3,148	89,587
Income				
Government Grants	(607)	0	585	(22)
Other Reimbursements and Contributions	(9,759)	0	(370)	(10,129)
Customer and Client Receipts	(9,185)	0	(12)	(9,197)
Interest	0	0	0	0
Recharges	(3,310)	0	(1,624)	(4,934)
Reserves	0	0	(1,556)	(1,556)
GROSS INCOME	(22,861)	0	(2,978)	(25,839)
NET EXPENDITURE	62,232	1,345	171	63,748

Major Items	£000	fte
Salaries	1,212	8.55
Savings	(1,594)	
Growth- Social Care Funding, Market Sustainability, Social Care Precept	1,521	
Overheads adjustments	(199)	
Depreciation & NNDR adjustments	0	
Inflation	0	
Rebasing of Income	0	
Technical adjustments- Concessionary Fares	(2,372)	
Transfers between departments/Service	(44)	
Grants-social care	1,647	
Other Income	0	
TOTAL	171	8.55

COMMUNITY AND HOUSING DEPARTMENT Library & Heritage Services

This service is provided through three main town centre libraries, Mitcham, Morden, Wimbledon and four neighbourhood libraries, Colliers Wood, Pollards Hill, Raynes Park and West Barnes. There are also additional services available for home visits and there is a Heritage Service located at Morden Library. The Service has also ventured into securing small grants from various organisations to produce various activities.

2021/22

FULL TIME EQUIVALENTS

Number of FTE Staff Number of FTE TUPE staff Number of Fixed Term Contract Total FTE

2021/22	2022/23
 30.05	29.58
0.00	0.00
0.00	0.00
30.05	29.58

2022/23

SUBJECTIVE ANALYSIS OF ESTIMATES

	Original		Other	Original
	Estimate	Inflation	Variations	Estimate
	£000	£000	£000	£000
Expenditure				
Employees	1,138	8	10	1,156
Premises	523	13	0	536
Transport	4	0	0	4
Supplies and Services	580	43	(59)	563
Third Party Payments	36	1	(1)	36
Transfer Payments	0	0	0	0
Support Services	725	0	9	733
Depreciation and Impairment Losses	621	0	0	621
GROSS EXPENDITURE	3,627	65	(41)	3,651
Income				
Government Grants	0	0	0	0
Other Reimbursements and Contributions	(85)	0	0	(85)
Customer and Client Receipts	(341)	0	(12)	(353)
Interest	0	0	Ó	0
Recharges	0	0	0	0
Reserves	0	0	0	0
	(400)		(10)	(400)
GROSS INCOME	(426)	0	(12)	(438)
NET EXPENDITURE	3,201	65	(53)	3,213

Major Items	£000	fte
Salary-contract post ended	()
Savings	(62)
Growth	(D
Overheads adjustments	9	Э
Depreciation adjustments	(D
Inflation	(D
Rebasing of Income	(D
Technical adjustments	(D
Transfers between departments	(D
Grants Decrease/(Increase)	(C
Other	()
TOTAL	(53) 0.00

COMMUNITY AND HOUSING DEPARTMENT Merton Adult Learning

This a commissioned service via South Thames College, RHACC, GSS and May Project Gardens. The service continues to provide popular courses whilst expanding provision for families and enhancing offer in Maths, English, employability courses and all funded by the Greater London Authority.

2021/22

L

FULL TIME EQUIVALENTS

Number of FTE Staff Number of FTE TUPE staff Number of Fixed Term contract Total FTE

2021/22	2022/23
3.75	3.75
0.00	0.00
0.00	0.00
3.75	3.75

2022/23

SUBJECTIVE ANALYSIS OF ESTIMATES

	2021/22			LULLILS
	Original		Other	Original
	Estimate	Inflation	Variations	Estimate
	£000	£000	£000	£000
Expenditure				
Employees	200	0	1	201
Premises	17	0	0	17
Transport	0	0	0	0
Supplies and Services	21	0	0	21
Third Party Payments	1,228	0	0	1,228
Transfer Payments	0	0	0	0
Support Services	32	0	1	33
Depreciation and Impairment Losses	0	0	(0)	0
GROSS EXPENDITURE	1,499	0	1	1,501
Income				
Government Grants	(1,466)	0	(1)	(1,468)
Other Reimbursements and Contributions	(1,100)	0	0	(1,100)
Customer and Client Receipts	0	0	0	0
Interest	0	0	0	0
Recharges	0	0	0	0
Reserves	0	0	0	0
	0	0		
	0	Ū	0	_
GROSS INCOME	(1,466)	0	(1)	(1,468)

Major Items	£000	fte
Salary	0	
Savings	0	
Growth	0	
Overheads adjustments	0	
Depreciation adjustments	0	
Inflation	0	
Rebasing of Income	0	
Technical adjustments	0	
Transfers between departments	0	
Grants-Decrease (Increase)	0	
Use of Reserves Adjustment	0	
TOTAL	0	0.00

COMMUNITY AND HOUSING DEPARTMENT Housing General Fund

This service provides a statutory housing functions which includes prevention ,relief of homelessness, enforcement of regulations for the private rented sector and the provision of mandatory grant assistance for improvements and adaptations via the Disabled Facilities Grant.

FULL TIME EQUIVALENTS	2021/22	2022/23
Number of FTE Staff	31.41	33.41
Number of FTE TUPE staff	0.00	0.00
Number of Fixed Term Contract	0.00	0.00
Total FTE	31.41	33.41

SUBJECTIVE ANALYSIS OF ESTIMATES	2021/22			2022/23
	Original		Other	Original
	Estimate	Inflation	Variations	Estimate
	£000	£000	£000	£000
Expenditure				
Employees	1,457	13	1	1,471
Premises	64	2	(0)	65
Transport	31	1	(0)	31
Supplies and Services	220	6	(3)	223
Third Party Payments	3,815	140	(242)	3,713
Transfer Payments	530	0	0	530
Support Services	363	0	7	369
Depreciation and Impairment Losses	68	0	0	68
GROSS EXPENDITURE	6,547	161	(238)	6,470
Income	(100)			(100)
Government Grants	(136)	0	0	(136)
Other Reimbursements and Contributions	(2,108)	0	0	(2,108)
Customer and Client Receipts	(365)	0	0	(365)
Interest	0	0	0	0
Recharges	0	0	0	0
Reserves	0	0	0	0
GROSS INCOME	(2,609)	0	0	(2,609)
NET EXPENDITURE	3,938	161	(238)	3,861

Major Items	£000	fte
Salary	0	
Savings	(3)	
Growth	0	
Overheads adjustments	7	
Depreciation	0	
Inflation	0	
Rebasing of Income	0	
Technical adjustments	0	
Transfers between services	(242)	
Grants-Decrease (Increase)	Ó	
Other	0	
TOTAL	(238)	0.0

COMMUNITY AND HOUSING DEPARTMENT Public Health

Public Health services comprise of • Mandatory Services : Sexual health, NHS health checks, National Child Measurement Programme, Commissioning Support to CCG and the council, Health Protection Oversight and Health Intelligence including JSNA.• Universal Services : Smoking Cessation, Drugs and Alcohol, Obesity, Health Visiting Services, Improving Health and Wellbeing and all funded by the Public Health Grant.

FULL TIME EQUIVALENTS

Number of FTE Staff

Number of FTE TUPE staff Number of Fixed Term Contracts Total FTE

23	2022/23	2021/22
)6	18.06	18.06
00	0.00	0.00
)0	0.00	0.00
)6	18.00	18.06

SUBJECTIVE ANALYSIS OF ESTIMATES	2021/22 Original Estimate £000	Inflation £000	Other Variations £000	2022/23 Original Estimate £000
Expenditure				
Employees	1,298	0	0	1,298
Premises	2	0	0	3
Transport	2	0	(0)	2
Supplies and Services	2,605	0	2	2,607
Third Party Payments	6,696	0	240	6,936
Transfer Payments	0	0	0	0
Support Services	163	0	(2)	162
Depreciation and Impairment Losses	0	0	0	0
GROSS EXPENDITURE	10,767	0	240	11,007
Income				
Government Grants	(10,546)	0	(240)	(10,786)
Other Reimbursements and Contributions	(221)	0	0	(221)
Customer and Client Receipts	0	0	0	0
Interest	0	0	0	0
Recharges	0	0	0	0
Reserves	0	0	0	0
GROSS INCOME	(10,767)	0	(240)	(11,007)
NET EXPENDITURE	0	0	0	0

Major Items	£000	fte
Salary	0	
Savings	0	
Growth	0	
Overheads adjustments	0	
Depreciation adjustments	0	
Inflation	0	
Rebasing of Income	0	
Technical adjustments	0	
Transfers between departments	0	
Grants Reduction/(Increase)	0	
Other Income	0	
TOTAL	0	0.00

Standard Subjective Analysis – The Key

The CIPFA Service Reporting Code of Practice (SeRCOP) replaced the previous Best Value Accounting Code of Practice (BVACOP). SeRCOP applies to all local authority services throughout the United Kingdom from 1 April 2019 for the preparation of 2019/20 Budgets, Performance Indicators and Statements of Accounts.

The *Service Reporting Code of Practice* (SeRCOP) sets out guidelines for financial reporting, supplementing the principles and practice set out in the **Code of Practice on Local Authority** Accounting in the United Kingdom. It establishes proper practice with regard to consistent financial reporting below the statement of accounts level. It is prepared under International Financial Reporting Standards (IFRS) in accordance with the *Code of Practice on Local Authority Accounting*.

The aim is to ensure that there is consistent reporting of service costs and income across different service areas, thus building the framework for the production of comparative performance indicators. The code is revised annually to reflect changing circumstances across local authority services and changes in accounting standards.

The SeRCOP provides guidance in following areas:

- the definition of total cost
- service expenditure analysis this provides service classifications and defines the mandatory divisions of service to which costs must be aggregated
- the recommended standard subjective analysis.

The **Recommended Standard Subjective Analysis** provides an analysis that is consistent with the subjective analysis required by government returns such as the Whole of Government Accounts.

Subjective Analysis 2019-20 (Source: Cipfa SeRCOP)

Groups Sub-groups

Employees

This group includes the cost of employee expenses, both direct and indirect, to the authority.

Direct employee expenses and benefits

Salaries Employer's National Insurance contributions Employer's retirement benefit costs: - current service costs - past service costs - settlements Agency staff Employee allowances (not including travel and subsistence)

Indirect employee expenses

Relocation Interview Training Advertising Severance payments Employee-related schemes (eg welfare schemes, discount schemes)

Contributions to employee-related provisions Debits relating from soft loans - employees Employee expenses and benefits - Schools

Premises-related expenditure

This group includes expenses directly related to the running of premises and land.

Repairs, alterations and maintenance of buildings

- Energy costs
- **CRC** allowances
- Rents
- Rates
- Water services
- Fixtures and fittings
- Apportionment of expenses of operational buildings
- Cleaning and domestic supplies
- Grounds maintenance costs
- Premises insurance
- Contributions to premises-related provisions

Transport-related expenditure

This group includes all costs associated with the provision, hire or use of transport, including travelling allowances and home to school transport.

- Direct transport costs
 - Repairs and maintenance, running costs and contributions to provisions in respect of vehicles, for example.
 - Repairs and maintenance of (for example) roads are not included in this heading, but should be included in the relevant subjective headings (such as staff costs, supplies and services, etc).
 - This could include the write-off in the year of any assets not deemed material by the authority's capital accounting policies (i.e.below de minimis thresholds set).
- Recharges
- Contract hire and operating leases
- Public transport
- Transport insurance
- Car allowances
- Contributions to transport-related provisions

Supplies and services

This group includes all direct supplies and service expenses to the authority. Equipment, furniture and materials

- All items used in the operation or administration of the service, unless specifically contained in another subgroup (e.g. communications and computing). This could include the write-off in the year of any assets not deemed material by the authority's capital accounting policies (i.e.below de minimis thresholds set).
- Catering
- Clothes, uniform and laundry
- Printing, stationery and general office expenses
- Services
- Communications and computing
- Members' allowances
- Expenses
- Grants and subscriptions
- Private Finance Initiative and Public Private Partnership
- schemes
- Contributions to provisions
- Miscellaneous expenses

Third party payments

A third party payment is a payment to an external provider or an internal service delivery unit defined as a trading operation – categories (a) to (d) in paragraph 2.30 of SeRCOP – which is operating independently, in return for the provision of a service or a subdivision of service as defined by Section 3 of SeRCOP.

Independent units within the council; include services defined as category (a) to (d) in paragraph 2.30 of SeRCOP Joint authorities Other local authorities Health authorities Government departments Voluntary associations Other establishments Private contractors Other agencies Transport operators (in respect of concessionary fares) Debits relating from soft loans - third party payments

Transfer payments

This includes the cost of payments to individuals for which no goods or services are received in return by the local authority. Four sub-groups are suggested; however, this list is not exhaustive.

Schoolchildren and students Adult Social Services clients Housing benefits Debits relating from soft loans - transfer payments

Support services

Charges for services that support the provision of services to the public. The charges should be apportioned or allocated to the service divisions which they support on the basis of the seven principles of apportionment specified in Section 2 of SeRCOP.

Finance IT Human Resources Property Management/Office Accommodation Legal Services Procurement Services Corporate Services Transport Functions

Depreciation and impairment losses

This provides the subjective analysis that will record the revenue impact of capital items in the service revenue accounts of the authority. Depreciation

Revaluation losses Loss on impairment of assets Amortisation of intangible fixed assets Movement in fair value of investment property

Income

This group includes all income received by the service from external users or by way of charges. This group also includes recharges to internal users Government grants

• Specific and special government grants.

Other grants reimbursements and contributions

- Revenue income received to finance a function/project jointly or severally undertaken with other bodies.
- Contributions from other local authorities.
- Value of costs recharged to outside bodies including other committees.

Customer and client receipts

- Sales of products or materials, data technology or surplus products.
- Fees and charges for services, use of facilities, admissions and lettings.
- Rents, tithes, acknowledgements, way leaves and other land and property-based charges of a non-casual user.

Interest

Recharges

• Value of costs recharged to internal users.

Credits resulting from soft loans

• All credits resulting from soft loans should be included in this subjective group (as a corporate entry).

Capital financing costs

This group includes the corporate capital financing costs of the authority. Interest payments

 Interest payments will include the interest element of payments made under on Balance Sheet PFI/PPP schemes

Debt management expenses

Risk Analysis for General Fund

1 The Council's draft budget for 2022/23, has been analysed to identify key areas of risk. Costs that are regarded as fixed have been disregarded along with Schools' budgets.

	£m
Expenditure	
Employees	101.2
Premises Related Expenditure	8.5
Transport Related Expenditure	9.8
Supplies and Services	65.0
Third Party Payments	71.1
Transfer Payments	65.7
Support Services	35.5
Depreciation and Impairment Costs	25.6
Cost of Borrowing	11.2
Contingency	1.5
Corporate Provisions	8.5
Incomes	
Government Grants	100.0
Other Grants, Reimbursements and Contributions	28.7
Customer and Client Receipts	70.8
Recharges	36.2
Corporate Provisions	1.7
Asset Rentals: Depreciation & Impairment	25.6
Overall Total	666.6

2. In addition the savings proposals for 2022-26 have been assessed in terms of deliverable risk. The level of deliverable risk is:

Risk Rating	2022/23 £000	2023/24 £000	2024/25 £000	202526 £000	Total 2022-26 £000
Low	(46)	803	50	0	807
Medium	1,378	890	(111)	(111)	2,046
High	(732)	560	0	0	(172)
Total	600	2,253	(61)	(111)	2,681

3. Using the data available the levels of risk for the key areas have been assessed as shown in the following table:-

	£m	Min %	Mid %	Max %
Employees (exc.DSG)	101.2	0.30	0.50	0.75
Premises Related Expenditure	8.5	1.50	2.50	3.50
Transport Related Expenditure	9.8	1.00	2.00	3.00
Supplies and Services exc. DSG	65.0	1.25	2.00	3.00
Third Party Payments	71.1	3.75	5.50	7.50
Transfer Payments	65.7	2.75	3.75	4.75
Incomes				
Government Grants exc. DSG	75.0	1.00	2.00	3.00
Other Grants, Reimbursements and Contributions	28.7	1.00	2.00	3.00
Customer and Client Receipts	71.5	1.75	3.00	4.00
<u>Savings</u>				
Low Deliverability Risk	(0.1)	1.50		
Medium Deliverability Risk	1.4		3.00	
High Deliverability Risk	(0.1)			7.50
DSG (based on deficit - December 2021 monitoring)	37.8	10.00	50.00	100.00
Safety Net Threshold	1.7	100.00	100.00	100.00
Price Inflation Risk (per 1% increase)	1.5	25.00	50.00	75.00
Total	538.7			

Risk Analysis 2022/23

	£m	Min £m	Mid £m	Max £m
Employees exc.DSG	101.2	0.30	0.51	0.76
Premises Related Expenditure	8.5	0.13	0.21	0.30
Transport Related Expenditure	9.8	0.10	0.20	0.29
Supplies and Services exc. DSG	65.0	0.81	1.30	1.95
Third Party Payments	71.1	2.67	3.91	5.33
Transfer Payments	65.7	1.81	2.46	3.12
Incomes				
Government Grants exc. DSG	75.0	0.75	1.50	2.25
Other Grants, Reimbursements and Contributions	28.7	0.29	0.57	0.86
Customer and Client Receipts	71.5	1.25	2.15	2.86
Savings				
Low Deliverability Risk	(0.1)	(0.0)		
Medium Deliverability Risk	1.4		0.04	
High Deliverability Risk	(0.1)			-0.01
DSG (based on deficit - December 2021				
monitoring)	37.8	3.78	18.91	37.82
Safety Net Threshold	1.7	1.71	1.71	1.71
Price Inflation Risk (per 1% increase)	1.5	0.37	0.74	1.11
Total	538.7	13.97	34.21	58.36

4. Applying the risk levels in the table above produces the following level of addressed risk:

1. SECTION 3: Schools Funding 2022/23

1.1 The Government announced the Dedicated Schools Grant (DSG) allocation on 16th December 2021, and Merton's allocation is split over the four blocks as below:

DEDICATED SCHOOLS GRANT ALLOCATIONS							
Description	2022/23 £'000	2021/22 £'000	% increase				
Schools Block	*139,774	137,499	2%				
Central Schools Services Block	1,106	1,094	1%				
Early Years Block	15,486	16,518	-6%				
High Needs Block	43,161	40,081	8%				
Less TPG/TPECG	*inc in base	-6,333	-3%				
Less NNDR	-2,868	*inc in base	0%				
Total as at Schools Forum meeting	196,658	188,859					
Academy recoupment	-33,194	-30,446	9%				
Final allocation for the year	163,464	158,413					
Overall % increase	4%	3%					

- 1.2 The DSG allocation for 2022/23 now includes the allocation for the Teachers' Pay Grant (TPG) and Teachers' Pension Employer Contribution Grant (TPECG) within the DSG school block baseline.
- 1.3 From 2022/23 the National and Non Domestic Rates (NNDR) payments will be administered by the Education and Skills Funding Agency (ESFA) and the 2021/22 rates for schools have been used and the final NNDR cost will be deducted from the DSG allocation received by the local authority (LA).
- 1.4 This section provides details of how the four blocks of the DSG are budgeted to be used in 2022/23.

2. Schools Block

2.1 The Schools Block allocation of £139.774m is split into the following expenditure types as below:

Schools Block	2022/23	2021/22	% increase
Description	£'000	£'000	Increase
Growth Fund/Falling Rolls	300	640	-213%
Transfers to the High Needs Block (0.5%)	698	656	6%
*Secretary of State approval (cash transfer £500k to High Needs block)	*500		0%
De-delegated items	1,910	1,905	0%
Central duties to maintained schools (ESG)	629	628	-1%
Individual School Budgets	135,737	133,670	3%
Total Schools Block	139,774	137,499	2%

- 2.2 The proposed falling rolls/ growth fund is £300k (0.21%) for 2022/23 (£640k in 2021/22).
- 2.3 Due to schools' falling rolls especially within the primary sector and in support of schools planning for this reduction, it is proposed to re-designate some of the growth funding and allocate to schools with falling rolls in accordance with the Department of Education (DfE) falling rolls criteria, outside of the school budget formula.
- 2.4 The proposed DfE Falling Rolls fund criteria to adopt is as designated by the DfE:

Identification of schools with falling rolls:

• The school must have been judged good or outstanding at their last Ofsted inspection

• The total NOR has dropped by at least 5% between last October census and the previous year's October census

• Capacity of school is a minimum of 15% of published admission number (PAN)

• The school doesn't have excessive balances (10% or more) • local planning data shows the places will be required within the next 3 - 5 years

Where a school meets all the above criteria, funding will be provided using the following calculation:

• The NOR as at last October census will be deducted from the NOR of the previous October's census. The result will be multiplied by the current base rate, appropriate to phase, pro rata April - August (5 months).

2.5 The table below details the proposed funding to schools for financial year 2022/23 and proposed allocation of £249k 5/12ths funding covering April 2022

to August 2022, for maintained schools and 7/12ths covering September 2022 to March 2023 for academies:

URN	LAESTAB	School Name	NOR 2021/22	NOR 2022/23	Pupil change (number)	% change	50% AWPU (pro-rota)	Balances above	Ofsted
Total			24,506	24,145	- 361	1.5%	£3,716	10%	
102672	3153506	The Priory CofE School	266	204	- 62	23%	£48,004	N	G
141027	3152001	Park Academy	154	138	- 16	10%	£12,388	Academy	G
146401	3152004	Stanford Primary School	167	151	- 16	10%	£12,388	Academy	no inspection
102661	3152090	William Morris Primary School	300	274	- 26	9%	£20,131	Ν	G
102667	3153500	St Peter and Paul Catholic Primary School	343	316	- 27	8%	£20,905	Ν	G
102638	3152066	Merton Abbey Primary School	196	181	- 15	8%	£11,614	Ν	G
102636	3152064	Lonesome Primary School	342	318	- 24	7%	£18,582	Ν	G
102646	3152074	The Sherwood School	339	316	- 23	7%	£17,808	Ν	G
102655	3152084	Hillcross Primary School	455	428	- 27	6%	£20,905	Ν	G
102664	3153302	St Matthew's CofE Primary School	188	177	- 11	6%	£8,517	Ν	G
102643	3152071	Haslemere Primary School	364	344	- 20	5%	£15,485	Ν	G
147970	3152054	Benedict Academy	200	190	- 10	5%	£7,743	Academy	no inspection
133774	3153507	St Thomas of Canterbury Catholic Primary School	437	416	- 21	5%	£16,259	Ν	G
143133	3152003	Beecholme Primary School	177	172	- 5	3%	£3,871	N (A) 19/20	G

- 2.6 There is budget provision for one Primary school that are continuing to provide extra classes flowing through the school with a funding allocation of £60k if required.
- 2.7 With regard to existing secondary schools including Academies, there is budget allocation of £80k based upon allocations for 2021/22. If necessary to ensure sufficient school places are provided in the area as the first priority is to make all schools fill first; a review will be undertaken in mid-February as in previous years when the first results of the Pan-London admissions data exchange is known.
- 2.8 New free schools as they increase in size (Park Community School that opened in 2014 and Harris Academy Wimbledon that opened in September 2018) are funded through the schools funding formula rather than through bulge classes. These costs are included in the formula and not funded from the growth fund. The maximum block transfer allowed without applying for a disapplication request is 0.5%.
 - 2.8.1 School Forum approval is required for the Growth Fund provision each year and new proposed Falling Rolls criteria for 2022/23. This was approved at the meeting 13th January 2022.
- 2.9 For 2022/23 Merton will transfer £698k (0.5%) from the Schools Block to the High Needs Block (£656k in 2021/21). This represents 0.5% of the School Block allocation and will be used to fund the growing cost pressure of increased SEN pupils in mainstream schools with Education Health and Care Plans (EHCPs).
- 2.9.1 Following the consultation with schools, School Forum agreed the transfer from the schools block to the high needs block at their meeting on 3rd November 2021 and ratified this decision at the meeting 13th January 2022.

- 2.10 As reported to School Forum 3rd November and in support of the DfE Safety Valve plan as part of the recovery of the cumulative DSG deficit £25m, it was proposed to top-slice £500k from the school block to the high needs block in support of continued high needs ongoing pressures. This will be a Disapplication request application submitted to the Secretary of State (SOS) for approval in January 2022.
- 2.11 The Dis-application request was submitted to the Secretary of State (SOS) on 19th November 2021 for approval and outcome will be known end of January 2022.
- 2.12 Total de-delegated budget for 2022/23 is £1.910m (£1.905m in 2021/22). The table details the total allocation of de-delegated services as well as the unit cost for each of these services for 2022/23 and comparable 2021/22 for transparency reporting to schools.
- 2.12.1 Both Primary and Secondary schools de-delegated budgets have been set based on the agreement by the relevant phase representatives at Schools Forum on the 3rd November 2021 and ratified at School Forum 13th January 2022.

Table 4- De-delegated budgets Service	Budget 2022/23 £'000	Sector	2021/22 Unit Cost	Budget 2021/22 £'000	2020/21 Unit Cost	Measure	
Copyright Licensing Agency	£123	Primary	£6.46	£119	£6.36	NOR	
(CLA) recharged via DfE	2125	Secondary	20.40	2119	20.30	NOR	
Schools catering equipment	£40	Primary	£2.91	£40	£2.79	NOR	
insurance	£40	Secondary	n/a	£40	n/a	NOR	
Support & Challenge	£400	Primary	£29.08	£400	£20.35	NOR	
Programme	2400	Secondary	£74.92	2400	£74.85	NOR	
Attain	£100	Primary	£7.27	6100	£5.09	NOR	
Attain	£100	Secondary	£18.73	£100	£18.71		
Parenting cover and public	£756	Primary	£39.59	£755	£38.40	NOR	
duties	2750	Secondary	239.39				
Ethnic minorities & bilingual	£70	Primary	£20.07	£70	£19.03	EAL	
learners	270	Secondary	220.07	270	219.00	LAL	
Tree insurance / maintenance	£65	Primary	£3.40	£65	£3.31	NOR	
Thee insurance / maintenance	200	Secondary	23.40	200	23.51	NOR	
Behaviour Support	£207	Primary	£44.98	£207	£42.03	Low Att	
	LZUI	Secondary	244.30	2201	242.00	LOW All	
School Improvement	£149	Primary	£7.80	£149	£7.58	NOR	
	L 140	Secondary	27.00	2143	21.00		
Total budget	£1,910			£1,905			

(NOR= Number on Roll; EAL factor= English as an Additional Language; Low Att= Lower Attainment factor for low cost, high incidence SEN)

- 2.13 In order to maintain the statutory central duties to Merton maintained schools (the services previously funded by the Education Service Grant (ESG)), schools are required to make a contribution towards these services based on numbers on roll through the Age Weighted Pupil Unit (AWPU) factor (funded NOR for special schools). The cost to primary, secondary and special schools will be £31.95 per pupil on roll to provide an overall de-delegated budget of £650k (the same as in 2021/22).
- 2.13.1 Schools Forum approval is required for a contribution to responsibilities that local authorities hold for maintained schools.
- 2.14 For 2022/23 budget setting this means that £628k is contributed from the schools block while £22k comes from the high needs block for special schools (2021/22 budget split was same £628k school block and £22k high needs block). As detailed in the schools consultation document, schools are funding 32% of the costs while the LA funds 68%. We have maintained the local authority funding of these services to minimise the impact on school budgets.
- 2.15 The total amount available to be paid to schools, academies and free schools for 2022/23 as part of the Individual Schools Budget (ISB) is £135.737m (£133.819m in 2021/22) Details of which can be found at Annex 1.

3. School Funding Formula Factors

- 3.1 Following consultation with schools and the agreement of the Schools Forum at their meeting on the 3rd November 2021, Merton is using the National Funding Formula (NFF) to delegate funding to schools and academies in 2022/23. (Option A as per the consultation). A summary of the factors used and the total budgets allocated against each factor is set out in the Authority Proforma Tool (APT) which can be found at Annex 2.
- 3.2 Core NFF funding covers funding through the basic per-pupil, deprivation, low prior attainment (LPA), English as an additional language (EAL), mobility, lump sum, and sparsity factors. The area cost adjustment (ACA) is also applied to uplift funding in line with local labour market costs. The minimum per pupil funding and the funding floor are applied to ensure that all schools attract at least the minimum level of per pupil funding through the formula and that all schools attract at least a 2% increase compared to their 2021-22 baseline pupilled funding per pupil.
- 3.3 The Age Weighted Pupil Unit (AWPU) rates for Primary and Secondary KS3 and KS4 are the NFF rates plus an Area Cost Adjustment (ACA) of 1.1485. These are shown below with a comparison against 2020/21.

AWPU rates Description	2022/23	2021/22
Primary	£3,695	£3,386
Secondary Key Stage 3	£5,210	£4,796
Secondary Key Stage 4	£5,871	£5,400

- 3.4 The primary to secondary funding ratio is 1:1.35 in 2022/23 to 1:1.34 in 2021/22. This is due to growth in census in secondary schools.
- 3.5 The Income Deprivation Affecting Children Index (IDACI) element of the deprivation factor is based on the IDACI dataset for 2019, which is published by the Ministry for Housing, Communities and Local Government (MHCLG). IDACI is a relative measure of socio-economic deprivation: an IDACI 'score' is calculated for a lower super output area (LSOA, an area with typically about 1,500 residents) based on the characteristics of households in that area. The IDACI score of a given area does not mean that every child living in that area has particular deprivation characteristics: it is a measure of the likelihood that a child is in a household experiencing relative socio-economic deprivation. LSOAs are ranked by score, from the most deprived LSOA, with the highest score, to the least deprived LSOA is a subset of the Indices of Multiple Deprivation (IMD). It is an area-based measure which is interpreted as the proportion of families with children under 16 which is income deprived
- 3.6 For school funding purposes, the NFF uses IDACI ranks to group LSOAs into seven bands of decreasing deprivation; for example, Band A comprises the most deprived 2.5% of LSOAs:
 - Pupils in the most deprived 2.5% of LSOAs 1 to 821 Band A
 - Pupils in the next 5% most deprived LSOAs 822 to 2463 Band B
 - Pupils in the next 5% most deprived LSOAs 2464 to 4105 Band C
 - Pupils in the next 5% most deprived LSOAs 4106 to 5747 Band D
 - Pupils in the next 10% most deprived LSOAs 5748 to 9032 Band E
 - Pupils in the next 10% most deprived LSOAs 9033 to 12316- Band F
- 3.6 Pupils eligible to attract funding through the NFF English Additional Language (EAL) factor are those recorded on the census as having entered state education in England during the last three years, whose first language is not English. This measure is called "EAL3" in the current LA local funding arrangements. The EAL factor unit values used are NFF rates £648.89 (£625.44 for 2021/22) and £1,757.17 (£1,683.45 in 2021/22) for Primary and Secondary schools respectively. This allocates a total budget of £3.034m (£3.041m in 2021/22) for Primary schools. The reduction in EAL budgets is due to a reduction in census of 5% decline in EAL pupils recorded on census
- 3.7 In calculating Low Prior Attainment (LPA) the early years foundation stage profile (EYFSP) and key stage 2 (KS2) attainment data is used to work out how

many pupils are eligible for funding through the LPA factor. As with the other factors, data for LPA as recorded in the 2021-22.

- 3.8 The cancellation of assessments due to the COVID-19 pandemic means that Attainment data is not available for those who would have taken the tests in 2020. The same proportion of these pupils is assumed to have LPA as those who took the tests in 2019.
- 3.13 In the APT, the Low Prior Attainment (LPA) pupil numbers are weighted to reflect the fact that the proportion of pupils reaching the expected standard in key stage 2 tests has changed over time. The weightings are:
 - For pupils in year 7 and 8 in October 2020: 0.64527
 - For pupils in year 9 in October 2020: 0.63586
 - For pupils in year 10 in October 2020: 0.58045
 - For pupils in year 11 in October 2020: 0.48019
- 3.9 APT Primary Low Attainment NFF unit value for 2022/23 is £1,297.78 per eligible primary pupil (£1,245.05 in 2021/22), and the Secondary NFF unit value is £1,757.17 (£1,882.20 in 2021/22). This results in budgets of £8.601m (2022/23) and £8.978m (2021/22) for schools respectively
- 3.10 The pupils' eligible for funding through the NFF mobility factor are pupils whose school census record at their current school (or one of its predecessors) in the last three years indicates an entry date which is not typical9. For year groups 1 to 11, 'typical' means that the first census on which a pupil is recorded as attending the school (or its predecessors) is the October census. So, 'not typical' means that the first census a pupil is recorded as attending the school is a January or May census. For the reception year, 'typical' means the first census is October or January.
- 3.11 Due to COVID-19, there was no school census in May 2020, so it was not possible to detect a pupil's arrival at a school in the usual way. Instead, where a pupil who was not at the school in the January census has an entry date recorded in the October 2020 census of between the date of the January 2020 census and the date of the (cancelled) May 2020 census, that pupil attracts mobility funding (as long as the school itself was open before the January 2020 census).
- 3.12 NFF Mobility rates of £1,062.34 primary, secondary £1,527.48 per eligible pupil starting outside of normal entry dates (2022/23) and £1,022.93 primary, secondary £1,461.33 (2021/22). The increase in 2022/23 budget is due to an increase in pupils stating school outside of the normal entry dates forecasted by the DfE.
- 3.13 The 2022/23 NFF lump sum factor is £110k, and each school receives this funding irrespective of its size or phase. From last year there is a small reduction from 2021/22 of £135k to reflect the falling rolls fund to allocate funding directly to those schools with falling rolls outside of the formula.

The split site factor has been increased by the ACA from \pounds 90k (2021/22) to \pounds 91k (2022/23). This is payable to one school in Merton.

- 3.14 The minimum funding guarantee (MFG) was set at 1.91% based upon affordability within the financial funding envelope in 2021/22 and in the consultation document with schools agreed at the Schools Forum meeting on the 4th November of 2% MFG protection to be set for 2022/23. Due to reduced census and DfE guidance on the MFG, this is permissible up to 2% maximum protection. Schools will be protected up to 2% on the funding floor for 2022/23. This requirement for MFG has decreased from £5.639m in 2021/22 to £702k funding protection in 2022/23. The majority of the protection is due to the census reduction in 2022/23 and in 2021/22, the protection related to the TPG/TPECG grant that is now included in the schools' funding baseline.
- 3.15 Capping and scaling within the formula has been applied as last year for 2022/23 of 10% capping and 100% scaling. This caps allows school funding gains at 10% and ensures all schools are scaled or set at 100% maximum formula within the Authority Proforma Tool (APT).
- 3.16 These figures exclude the 6th form funding which still needs to be provided by the ESFA and does not form part of the schools funding formula. It also excludes additional resource provision and individual pupil statement funding which forms part of the high needs block.
- 3.17 The figures in Annex 1 exclude the bulge class funding, falling rolls and growth funding which is held centrally and will be paid to schools as part of monthly advance payments.
- 3.18 Pupil Premium funding is not included in these figures and the 2022/23 allocations will be provided separately when maintained schools are informed of their budgets for 2022/23 on 28th February 2022. Schools should use the 2021/22 figures to estimate their funding for 2022/23 until school allocations are published.
- 3.19.1 School Forum approval is required for the formula based upon the consultation exercise and meeting 4th November 2021 and responses received plus final ratification 13th January 2021. School Forum noted that there may be changes due to the ESFA data checking and validation exercise they undertake on all LA formulas for compliance but an update would be provided.

3.20 Schools Supplementary Grant Funding

- 3.21 As part of the published DSG allocations for 2022/23, schools' will receive an additional Schools' Supplementary Grant, **outside of the DSG** and individual school allocations are due to be published Spring 2022, this funding is to reflect the costs of the health and social care levy, and other cost pressures.
- 3.22 Indicative published allocations for Merton is:
 - School block £4m

• High needs block £2m

DfE guidance specifies the schools supplementary grant will fund the following providers:

- maintained nursery schools
- primary and secondary maintained schools
- primary and secondary academies and free schools (will receive funding direct from ESFA)
- all through maintained schools
- all through academies (will receive funding direct from ESFA)
- 16 to 19 maintained schools
- 16 to 19 academies (*will receive funding direct from ESFA*)
- city technology colleges

The schools supplementary grant will only be payable to public sector employers. This means that further education colleges, sixth form colleges, independent learning providers, as well as private and voluntary sector early years providers will not be eligible to receive this funding.

Indicative rates published:

- The base per-pupil funding rate for early years provision in schools, and for maintained nursery schools, will be £24 per pupil.
- The base funding rates for 5 to 16 schools -
- £97 for primary pupils,
- £137 for key stage 3 pupils,
- £155 for key stage 4 pupils.
- Lump sum of £3,680
- FSM6 per-pupil rate of £85 per eligible primary pupil
- FSM6 per-pupil rate of £124 per eligible secondary pupil
- The base per-student funding rate for 16-19 provision in schools, including 16 to 19 schools and academies, will be £35 per student.

From 2023/24 this grant will be rolled into the NFF funding allocations (part of DSG in 2023/24).

4. Central Schools Services Block

- 4.1 The central school services block (CSSB) was introduced in 2018/19 to fund local authorities for the statutory duties that they hold for both maintained schools and academies. The CSSB brings together:
 - Funding for ongoing central functions, such as admissions, previously topsliced from the schools block.
 - Residual funding for historic commitments, previously top-sliced from the schools block and now subject to 20% (saving) reduction each year.

- Funding previously allocated through the retained duties element of the Education Services Grant (ESG).
- Provisional NFF allocations published in July was based upon forecast census and final allocations are:

				NFF funding in 2022-23				
Region	LA number	LA name	Per-pupil rate for ongoing responsibilities	2021-22 DSG schools' block pupil count	Total funding for historic commitments	Total central school services block funding		
Outer London	315	Merton	£41.55	24,424	£106,107	£1,120,886	PROVISIONAL	
Outer London	515	Metton	£41.55	24,068	£106,107	£1,106,094	FINAL	

4.2 Merton's Central Schools Services Block retained items are detailed in the table below.

Central Services School Block (CSSB)	2021/22	2021/22
Description	£'000	£'000
Central licences negotiated by the Secretary of State	126	125
School admissions	276	276
Servicing of school forums	12	12
Prudential borrowing	207	207
Statutory and regulatory duties LAs hold for all schools (including academies & free schools)	412	412
One off transfer from school block	0	0
Teachers' Pay Grant (TPG) and Teachers' Pension Employer Contribution Grant	74	07
	74	67
Total Schools Block	1,106	1,099

- 4.2.1 School Forum approval is required on a line by line basis for School admissions, servicing of school forums, Prudential borrowing and Statutory and regulatory duties that LA's hold for all schools (including academies and free schools).
- 4.3 The statutory and regulatory duties that LAs hold for all schools, including academies and free schools, (as set out in Schedule 2, Parts 1 to 5 of the School and Early Years Finance Regulations 2017) does not include funding that has been retained centrally from maintained school budgets only (as set out in Schedule 2, Parts 6 and 7).

5. Early Years Block

5.1 The DFE allocated Early Years Block allocation is split into the following areas as detailed below:

Description	2021/2022 £'000	PTE	Hourly rate	2022/23 £'000	PTE	Hourly rate	Difference in places take up
3&4 YO universal funding	£11,619,725	3,526.90	£5.78	£10,929,652	3,222.66	£5.95	-9%
3&4 YO extended funding	£3,242,711	984.25	£5.78	£3,137,986	925.25	£5.95	-6%
2 Year Old Offer	£1,496,724	431.88	£6.08	£1,252,812	349.43	£6.29	-19%
Pupil Premium	£113,720	376.43	.53p	£108,302	316.67	.60p	-16%
Disability Access Fund	£44,895	73	£615 per annum	£56,800	71	£800 per annum	-3%
Total Early Years Block	£16,517,775			£15,485,552			

5.2 **Funding for the free early years childcare entitlements**

The increased hourly rates for the early years free entitlements for 2-year-olds and 3 and 4-year-olds were announced in November 2021 as set out in the 2022 to 2023 early years technical note.

Funding for the early years free entitlements includes:

- universal 15-hour entitlement for 3 and 4-year-olds
- additional 15-hour entitlement for 3 and 4-year-old children of eligible working parents
- 15 hours entitlement for disadvantaged 2-year-olds

The indicative allocations for each local authority for the above funding streams is calculated as follows:

- the number of part-time equivalents (PTEs) taking up the entitlements as recorded on the January 2021 schools, early years and AP censuses
- multiplied by 15 hours × 38 weeks × local authority's hourly funding rate ESFA will update these initial allocations in:
- July 2022 based on January 2022 PTE census numbers
- July 2023, based on five-twelfths of the January 2022 PTE census numbers (to cover the April 2022 to August 2023 period), and seven-twelfths of the January 2023 PTE census numbers (to cover the September 2022 to March 2023 period)

This means that the final allocations for each of these funding streams will be based on (five-twelfths January 2022 PTE census numbers) + (seven-twelfths January 2023 PTE census numbers)

Early years pupil premium (EYPP)

The national rate for EYPP is 60 pence per hour per eligible child, up to a maximum 570 hours per year, as set out in the <u>2022 to 2023 early years</u> technical note.

The indicative allocation for each local authority is calculated as follows:

- the number of PTEs taking up the EYPP as recorded on the January 2021 schools, early years and AP censuses.
- multiplied by 15 hours × 38 weeks × £0.60

ESFA update these initial allocations in:

- July 2022 based on January 2022 PTE census number
- July 2023, based on five-twelfths of the January 2022 PTE census numbers (to cover the April 2022 to August 2023 period), and seventwelfths of the January 2023 PTE census numbers (to cover the September 2022 to March 2023 period)

Disability Access Fund

The national rate for DAF is £800 per eligible child per year.

Allocations are calculated based on Disability Living Allowance (DLA) data from February 2021. These allocations will not change and are final for 2022 to 2023.

For each local authority, the total February 2021 DLA claimant count of 3 and 4-year-old children, using data from the Department for Work and Pensions (DWP), is adjusted to remove an estimated number of children in reception. This gives an estimate of the number of 3 and 4-year-olds eligible to take up DAF in the local authority, which is multiplied by £800 to arrive at the final allocation

- 5.3 On receipt of the 3 and 4 allocation, the LA does the following:
 - Allocates 5% for retained items (the maximum that can be retained is 5%)
 - Allocates 95% of the budget (called pass through) to the required base rate and supplements (not be greater than 10% of the total allocation within the formula), SENDIF and contingency.

5.4 Early Years Funding Rates

The table below shows how the DFE allocation of £5.95 per hour is applied across the various elements. To note not all children receive all elements, the purpose is to show the proportionate amount for each element (not per child), and how the 95% high pass through rate is applied.

3 and 4-year-old formula

3 4 Year Old		
Туре	%	£ / Hour
Gov Rate	100.00%	£5.95
Retention	5.00%	£0.30
Base Rate – all places	86.72%	£5.16
Sparsity	0.18%	£0.01
Deprivation	2.44%	£0.15
SENIF 1b	0.12%	£0.01
SENIF 1c	2.99%	£0.18
SENIF 1d	0.93%	£0.06
Contingency	1.62%	£0.10

- 5.5 On receipt of the 2 year allocation, the LA does the following
 - Allocates 100% to the required base rate, SENDIF and contingency

2 year old formula

2 Year Old		
Туре	%	£ / Hour
Gov Rate	100.00%	£6.29
Retention	0.00%	£0.00
Base Rate	94.59%	£5.95
Sparsity	0.00%	£0.00
Deprivation	0.00%	£0.00
SENIF 1b	0.30%	£0.02
SENIF 1c	5.07%	£0.32
Contingency	0.03%	£0.00

- 5.6 Due to the coronavirus outbreak, parental demand for childcare has changed, resulting in a decrease in demand in the number of families requiring childcare and early years education provision.
- 5.7 The Early years DSG budget at the start of the financial year is distributed on the previous year's take up, the funding allocation is then updated and adjusted mid-year to reflect more recent data and then a final reconciliation is made in the financial year based on actual take up

- 5.8 This means that the LA (Local Authority) needs to consider any grant clawback or carry forward at the end of the financial year to reflect any adjustment the DFE make around July time.
- 5.9 In 2022/23, the majority of LAs received an increase in their hourly rate for 2-, 3- and 4-year-old places. Most of this funding, as part of the 95% high pass through rate must be given to providers, and on this basis, Merton are increasing the hourly rate of the base rate and the deprivation rate for 3 and 4 year olds, and the hourly rate for 2-year-olds
- 5.10 Spend for 3 and 4-year-old children for Merton maintained schools and PVI settings is planned/estimated in line with the table above. However, these are estimated budgets and the figures will be updated every term following the actual pupil counts.
- 5.11 A summary of the factors used and the total indicative budget allocations against each factor and payments of the formula for the maintained sector can be found at Annex 3.
- 5.12 Based on the allocation of budget from the DfE, the estimated funding relating to 2 year old children for Merton settings is shown above. The formula used to allocate this funding is detailed in section 4 of this report.
- 5.13 From the amounts given for places for 2-, 3- and 4-year-olds there is an allocation for centrally retained items which includes funding for training, inclusion and SEND support and advisory work, market management/ sufficiency and information, and back office/administrative functions. This represents 5% of the expected 3&4 year old grant which is £703,382. The amount of funding that must pass through to providers for 3- and 4-year-olds is called the "High Pass-Through Rate".
- 5.14 The contingency for 2022/23 has been set at £227,372 and forms part of the high pass-through rate. This provides a small amount of funding to accommodate any variance in the actual take up of places that are not fully accounted for in the overall final grant allocation. It also allows some additional funds to support any possible pressure on the SENDIF or deprivation factor.
- 5.15 Early Years Pupil Premium (EYPP) is a separate funding stream. This is paid to settings and schools after each term's headcount at 0.60 pence per hour. Any underspend on EYPP is expected to be clawed back. Total allocated budget is £108,301
- 5.16 The Disability Access Fund (DAF) is a one-off lump sum payment of £800 and the total budget is £56,800 The LA is currently able to retain the DAF, which has not been distributed to a setting, and use this in line with the principles and aims of DAF.

6. Early Years Funding Formula

6.1 In line with the statutory requirement Merton has one **base rate** in the formula for 3- and 4-year-olds (universal and extended entitlement) for all settings as below.

3 and 4 year old rate	2021/22	2022/23
Description	Rate	Rate
All settings	£5.02	£5.16

6.2 Criteria for EYPP will continue to be used as a measure of **deprivation** for 2020/21.

Deprivation rate	2021/22	2022/23
Description	Rate	Rate
Criteria for EYPP (deprivation)	1.00	£1.90p

6.3 The table below shows the optional supplementary supplement for "sparsity"

Sparsity rate	2021/22	2022/23
Description	Rate	Rate
Sparsity/small providers child-minders	60p	60p

Outside of formula: SEN Inclusion Fund

6.4 The table below shows the mandatory **SEN inclusion Fund** (SENIF) pupil rates (3- and 4-year-olds)

SENIF rate Description	2021/22 Rate	2022/23 Rate
SEN Support Level 1a (local offer)	nil	nil
SEN Support Level 1b	£2.80	£2.80
SEN Support Level 1c	£10.50	£10.50
SENDIF contribution to Special schools' level 1d – with EHCP	£14.05	£14.05

- 6.5 SEN support funding is allocated following the published criteria and associated processes. The SENDIF, whilst not an allowable supplement within the formula, is included within the 95% high pass through rate. There is a requirement to publish the value of the fund each year.
- 6.6 The indicative SENDIF budget for 2022/23 is £568,142
- 6.7 The funding element for each SEN support level of the SENIF is through this inclusion fund now more closely aligned to the schools methodology and maximises EY funding to support children with EHCPs.

Outside of formula: Contingency

- 6.8 There is a contingency of £227,372 for 3- and 4-year-olds and to support any in-year growth for children, including those with SEND, children eligible for the deprivation factor and for children who start mid-way through a funding period (after headcount).
- 6.9 The contingency is included as part of the high pass-through rate and as such any surplus will be distributed across the sector following agreed methodology.

Outside of formula: Retained Items

- 6.10 Within the grant allocation LAs can retain up to 5% of the total 3- and 4-yearold allocation for 2022/23.
- 6.11 Retained items can only be used to support the delivery of early year's provision in accordance with the statutory duties, including advice; training; information and securing sufficiency and market management. These duties are embedded within the Childcare Act 2006 and are underpinned by Statutory Guidance.
- 6.12 This year £703,382 has been given for retained items for 3- and 4-year-olds.

2-year-old formula

6.13 The table below shows the **base rate** for 2-year-olds

2 year old base rate	2021/2022	2022/23
Description	Rate	Rate
All settings	£5.80	£5.95

Outside of formula: SEN Inclusion Fund

6.15 The table below shows the discretionary SEN Inclusion Fund for 2-year-olds

SEN Inclusion 2 year old fund rate	2021/22	2022/23
Description	Rate	Rate
SEN Support Level 1a (local offer)	nil	nil
SEN Support Level 1b	£2.55	£2.55
SEN Support Level 1c	£7.80	£7.80

- 6.16 The funding element for each level of the SENIF is through the inclusion fund,
- 6.17 There is no requirement to have a SENDIF for 2-year funding, and therefore there is not a requirement to publish this. However, the total indicative fund for 2-year-olds is £67,357.

Outside of formula: Contingency

6.18 There is a limited contingency, which is a balancing budget.

6.20.1 School forum approval to retain 5% towards LA central costs is required.

7 High Needs Block

- 7.1 The high needs funding system is designed to support a continuum of provision for pupils and students with Special Educational Needs and Disabilities (SEND), from their early years to age 25.
- 7.2 Funding to institutions from the high needs block is allocated within the `place plus' funding approach. The base funding ("place funding") is given to local authorities to distribute (commission) to institutions for them to provide places on an on-going basis. This is supplemented with "top-up funding" which follows individual pupils and students. The top-up funding provided to local authorities includes funding for central services or statutory duties to support these high cost places.
- 7.3 The table below shows how Merton's High Needs Block funding is allocated.

High Needs Block	2022/23	2021/22
Description	£'000	£'000
Mainstream settings (Individual SEN statements)	4,360	4,761
Special Schools	10,396	9,978
Additional Resource Provision bases	2,083	2,648
Pupil Referral Unit (PRU)	2,034	1,974
Centrally retained High Needs funding for commissioned services	466	466
SEN EHCPs (statements) for CYP	20,841	16,998
Post 16 FE and ISP funding	2,452	2,620
HN Contingency – additional funding	3,651	2,732
Centrally retained High Needs funding for special schools	52	52
Central duties to maintained schools (ESG)	15	15
Teachers' Pay Grant (TPG) and Teachers' Pension Employer Contribution Grant (TPECG)	155	155
Recoupment for academies places commissioned	-1,668	- 1,662
Transfers from other blocks	-698	-656
SOS transfer (awaiting approval)	-500	
Total Funding	44,359	40,081

Mainstream settings and SEN

7.4 Schools are expected to contribute the first £6,000 of additional educational support for High Needs pupils and students. This additional support is for a provision over and above the standard offer of teaching and learning for all pupils or students in a setting. Pre-16, schools and Academies will continue to receive a clearly identified `notional' SEN budget from which to make this contribution. Merton will provide this budget for maintained schools while the ESFA will provide it for Academies. The notional SEN will comprise three elements as detailed below in the table below.

Notional Formula factor	2022/23
Age Weighted Pupil Allowance (AWPU)	2.50%
Deprivation (Free School Meals & IDACI)	10%
Low cost, high incidence SEN (Low Attainment)	100%

- 7.5 The total notional SEN budget is £12.453m for 2022/23 (£12.624m 2021/22) and should be used to support pupils with low cost, high incidence (LCHI) SEN as well as the first £6,000 support for pupils with EHCPs/statements.
- 7.6 The notional allocation is only a guide and schools are expected to set their budgets in such a way as to meet the needs of all their pupils, including those with additional needs, within the resources available.
- 7.7 Early Years settings with SEN children are funded differently from mainstream schools at SEN support, as all funding is child led. All children whose places are funded through the EY DSG (school nursery classes and PVI) receive their SEN funding as described in section 6 of this report.
- 7.8 Where schools have a high number of SEN students, the allocation to support these pupils through the schools formula might not be sufficient. Funding will be set aside in the High Needs Block to support such schools. If more than 2.5% of a school's NOR are pupils with statements, the excess percentage will be multiplied by the school's NOR and multiplied by £6,000 to calculate additional support for the school.
- 7.9 In 2022/23 £538k is earmarked from the budget to be allocated to schools through this mechanism and the table below details the calculation

Example of calculation	
9 pupils as a percentage of 186	4.84%
Less 2.5% threshold	2.34%
186 x 2.34%	4.35 pupils
4.35 pupils x £6,000	£26,100

7.10 The NOR is based on the October count and the numbers of SEN EHCPs are based on the numbers as per the October SEN EHCPs payment to schools. The number of EHCPs used will exclude pupils funded in special units.

EHCP funding			Universal	Entitlement	Extended	Entitlement
	Reception	onwards	2, 3 and 4	year olds	2, 3 and 4	year olds
Band	2022/23	2022/23	2022/23	2022/23	2022/23	2022/23
Band1	Part of £6,000 notional SEN funding	Part of £6,000 notional SEN funding	Part of SEN support funding	Part of SEN support funding	Part of SEN support funding	Part of SEN support funding
Band 2	£5,805	£5,805	£5,903	£5,903	£9,739	£9,739
Band 3	£7,983	£7,983	£6,992	£6,992	£11,536	£11,536
Band 4	£10,160	£10,160	£8,080	£8,080	£13,332	£13,332
Band 5	£12,338	£12,338	£9,169	£9,169	£15,129	£15,129

7.11 Merton's basic EHCP/statement funding will be kept the same as in 2021/22 and is detailed in the table below.

7.12 The band amounts shown for 2, 3 and 4 year olds are inclusive, and represent the total funds that a setting will receive. This amount is made up from the EYDSG as explained in section 6 above and the "top up" is from the HNB. For children taking up the extended entitlement the EHCP is not transferable and therefore a child can only access one provision. On this basis, the extended hours EHCP is funded at 60%.

Special Schools

- 7.13 Specialist SEN and LDD schools will continue to receive a base level of funding on the basis of an agreed number of planned places commissioned at £10,000 per place. Top-up funding above this level will be commissioned by the LA for 2022/23 as in previous years and as mainstream school percentage increase.
- 7.14 In addition to the place funding £660 per place will be paid to specialist SEN settings, including Alternative Provision (AP) in support of the Teachers' Pay Grant (TPG) and Teachers' Pension Employer Contribution Grant (TPECG) that previously was paid outside of the DSG in a grant but for 2021/22 this has now been rolled into the DSG. There is a minimum place setting of 40 for this additional grant funding as designated by the DfE.
- 7.15 Due to the budgeted increase in pupil numbers at special schools (additional 25), the special school budget will be increased to cover the cost pressure of supporting these additional children and is built into the budget as reported in the table above.

7.16 The total for specialist SEN and LDD settings includes the school budgets for Cricket Green, Perseid, and Melrose special schools.

Additional Resource Provision bases

7.17 Places in special units and resourced provision attracts a base level of funding of either £6,000 or £10,000 per place, depending on whether a place was occupied or empty at the time of the October census. Each child will also receive a `top-up' element of funding which is recalculated annually to ensure that the funding change does not impact on the total base funding settings received in the previous financial year. The place funding is included in the school block formula and current settings and place numbers are:

LAESTAB	UPIN	Institution Name	Pre 16 SEN Places	Total Schools
3152002	130046	Harris Primary Academy Merton	22.00	22.00
3152004	146401	Stanford Academy	24.00	24.00
3152059		Hatfeild Primary School	16.00	16.00
3152081		West Wimbledon Primary School	25.00	25.00
3152091		Wimbledon Chase Primary School	16.00	16.00
3154050		Ricards Lodge High School	10.00	10.00
3154052		Raynes Park High School	27.00	27.00
3154500		Rutlish School	10.00	10.00
			150.00	150.00

- 7.18 Where numbers have increased/decreased, top-up funding has been adjusted to reflect these adjustments. Any additional funding to the base totals will be equal to band 5 (£12,338) of EHCP funding as agreed by the SEN Manager.
- 7.19 ARP allocations for 2022/32 will remain similar to the 2021/22 allocations.

Pupil Referral Unit (SMART Centre)

- 7.20 The PRU will receive a base level of funding of £10,000 per place. Top-up funding above this level is set at £6,765 (total place plus £16,765).
- 7.21 Mainstream schools and Academies have important commissioning responsibilities with regard to pupils of compulsory school age who are placed in Alternative Provision (AP) for the purpose of early intervention or as a result of fixed-term exclusion. In such instances they are responsible for paying top-up funding to the AP settings in which they place pupils.
- 7.22 Alternative education and medical service provision are also delivered through the SMART Centre.
- 7.23 The exclusion process currently involves a deduction of Age Weighted Pupil Unit (AWPU) against a national criteria and a local agreement to pay £3,000

per excluded pupil and receive £3,000 for a re-integrated pupil. This agreement is between all secondary maintained schools and academies and will continue in 2022/23.

Centrally retained funding for commissioned services

7.24 These services are retained centrally by the Local Authority to deliver direct services or procure services from external providers to ensure the most economic use of resources. The following table details these services:

Centrally retained funding for commissioned services	2022/23	2021/22
Description	£'000	£'000
Cost of Merton pupils in other LA maintained schools	2.164	1,865
Cost to other LAs for their children in Merton		
maintained schools	-1,159	-1,159
Merton academies (Individual SEN statements)	1,459	795
Virtual school	265	265
Sensory team	422	409
Schools standards quality core offer	350	339
Language and learning therapy	662	662
Other non-maintained school related costs	357	357
Education psychology	177	177
Behaviour support	254	254
Education welfare	178	178
SEN referral & early help 0-25 team	158	154
Vulnerable children's education	125	125
Social inclusion	109	108
Merton Autism Outreach Service (MAOS)	102	102
SEN support	85	82
Therapy in special schools	457	57
Independent hospital provision	51	51
Portage	39	38
Independent Providers	13.999	11,726
Independent Residential placements	3,943	2,766
Post 16 providers (FE & ISP)	2,412	2,181
Total Cost	26,609	21,532

7.25 Of the centrally retained services funding, Merton has tried to limit cost pressures as far as possible. The increase in number of EHCPs has however resulted in major cost pressure on independent, residential placements and out of borough provision.

7.26 The growth received on the HNB is not sufficient to cover the cost pressures. For 2022/23 the increase will be allocated against various budgets with known pressures to address the expected overspends, but still leaves a shortfall to meet growth and demand and cost effective savings to achieve a balanced budget.

Post 16 Further Education (FE) College and Independent Specialist Provider (ISP) funding

7.27 The funding in this area relates to high level SEN or LDD costs for young people aged over 16 in Further Education (FE) colleges and Individual Service Providers (ISPs). The responsibility for these payments transferred to Local Authorities within the Children and Families Act 2013 with statutory educational responsibility for young people up to the age of 25.

Centrally retained funding for special schools

7.28 This includes the funding for centrally provided services for the special schools, similar to de-delegated budgets held for the maintained primary and secondary schools. The services available are detailed in the table.

Central services (Special schools) Service	Total £'000	2022/23 Unit Cost	2021/22 Unit Cost	Measure
Licences and Subscriptions	3	£4.41	£5.42	NOR
School Meals Subsidy	2	£1.98	£1.81	NOR
Schools in Challenging Circumstances	10	£14.82	£18.05	NOR
Parenting and TU cover	17	£28.53	£32.49	NOR
Support to underperforming ethnic minority groups and bilingual learners	2	£2.04	£3.61	EAL
Tree work	2	£2.40	£3.61	NOR
Behaviour Support	5	£7.66	£9.03	Low Att
School Improvement	4	£5.52	£7.22	NOR
Attain	2	£3.71	£3.61	NOR
Total budget	47			

Central duties to maintained schools (ESG)

7.29 In order to maintain the statutory central duties to Merton maintained schools (the services previously funded by the Education Service Grant (ESG)), schools are required to make a contribution towards these services based on numbers on roll through the AWPU factor (top-up NOR for special schools). The cost to

primary, secondary and special schools will be £33.09 per pupil on roll to provide an overall de-delegated budget of £650k.

7.30 For 2022/23 £629k is contributed from the schools block while £21k comes from the high needs block for special schools (£635k for schools block and £15k from high needs block in 2021/22). As detailed in the schools consultation document, schools are funding 32% of these costs while the LA funds 68%.

Transfers from other blocks

- 7.31 For 2022/23 Merton will transfer £698k from the Schools Block to the High Needs Block (£656k in 2021/22). This represents 0.5% of the Schools Block allocation and will be used to continue to fund the growing cost pressure of increased numbers of EHCPs.
- 7.32 A Dis-application request has been submitted the the Secretary of State on 17th November 2021 to transfer an additional £500k from the school block to the high needs block. The outcome of this request will be known end of January 2022

Financial pressure on the High Needs Block

7.33 The continued increase in numbers of EHCPs as detailed in the table below and this pressure is expected to continue and grow in 2022/23.

EHCPs Type of Provision	Jan 20 Total Statem and EI	nents	Jan 2017 Statemer EHCPs		Jan 2018 Stateme EHCPs		Jan 20 Total Staten and El	nents	Jan 20 Total Staten and El	nents	Jan 2021 Total Statements and EHCP's	
	No	%	No	%	No	%	No	%	No	%	No	%
Early Years (incl. Private & Voluntary Settings)	0	0%	1	0%	7	0%	7	0%	7	0%	8	0%
Mainstream Schools (incl. Academies, Free and Independent)	422	39%	461	37%	526	35%	584	34%	707	37%	816	36%
Additional Resourced Provision	110	10%	111	9%	116	8%	125	7%	125	6%	133	6%
State Funded Special Schools	358	33%	388	31%	416	27%	440	26%	474	25%	520	23%
Independent Special Schools	132	12%	153	12%	176	12%	228	13%	280	15%	367	16%
Post 16 College and traineeships	25	2%	93	7%	183	12%	212	12%	199	10%	268	12%
Post 16 Specialist	10	1%	25	2%	44	3%	37	2%	35	2%	44	2%
Alternative Education (incl. EOTAS, Hospital Schools and EHE)	15	1%	10	1%	22	1%	28	2%	61	3%	37	2%
No placement (including NEET)	3	0%	0	0%	28	2%	51	3%	40	2%	59	2%
Total	1075	100 %	1242	100 %	1518	100 %	1712	100 %	1928	100 %	2252	100
Change over previous year				16%		22%		13%		11%		16%

- 7.34 Since January 2021 we have seen an increase from 2,2522 finalised EHCPs to 2,465 EHCPs in September 2021 which is an increase this financial year of 213 finalised EHCPs, and since COVID we have seen a significant increase in referrals for an EHC Needs assessment.
- 7.35 Merton is working with other boroughs and partners to:
 - Share strategies to reduce costs
 - Utilise shared commissioning partnerships to reduce costs including the use of a dynamic purchasing system
 - Working in collaboration with South London Consortium around fee negotiations for London Boroughs to collectively deliver savings
 - Review benchmarking information of identifying high cost areas we can focus on with the aim to identify savings
 - Utilise the DfE Management tool with forecasting areas of savings and future pressures
 - Lobby government about insufficient high needs funding
- 7.36 We have also reviewed our in-house provision and in conjunction with our strategic needs analysis have expanded our own provision and continue to look at further opportunities for state funded provision that may reduce reliance on more expensive Independent School Placements.

DSG Safety Valve

- 7.37 Due to the ongoing cost pressures within the High Needs Block, Merton's DSG cumulative DSG deficit for 2021/22 was £24.981m. The continued increase in numbers of EHCPs means that this pressure is expected to continue and grow in 2022/23 while the growth received on the HNB grant is not sufficient to cover these cost pressures. As at period 8, the forecast deficit reported was cumulative £37m.
- 7.38 During the last few months Merton representatives have engaged and have been working with the DfE on the Safety Valve program to reduce the deficit and work with the DfE to receive support funding in relation to the ongoing deficit and submitted a DSG Management Plan and if successful will be notified end of January 2022.
- 7.39 Savings work has commenced in line with the Safety Valve program and DSG Management Plan in preparation to reduce the ongoing DSG deficit.

8 Appendices

- 8.1 Annex 1: ISB allocations
- 8.2 Annex 2: School Funding Pro-forma
- 8.3 Annex 3: Early year's allocations

ANNEX 1 - ISB Allocations for 2022/23

School Name	NOR	Basic Entitlement	Free School Meals + FSME6 8.257.405.94	Total IDACI 4.076.165.76	EAL 3.033.978.09	Low Prior Attainment 8.601.000.64	Mobility 86.653.97	Lump Sum	Split Sites 91.056.91	Rates	Notional SEN Budget 12.452.623.04	Total Allocation	22-23 MFG Adjustment 701,800.85	22-23 Post MFG Budget	De-delegation	Post De- delegation budget	Education functions for maintained schools	Post De- delegation and Education functions budget	22-23 NFF NNDR allocation 2.867.892.79	Post De-delegation and Education functions budget after deduction of 22-23 NFF NNDR allocation 132.869.594.40
Bond Primary School	345.00		£149.077.50	£89,351.74	£93,338.88	£101,465.11	£0.00	£110,000.00	£0.00	£52,136.00	£157,174.48	£1.870.026.93	£19,205.50	£1,889,232.43			-£11,365.09	£1.839.344.21	£52.136.00	£1,787,208.21
Dundonald Primary School	411.00		£38,626,50	£1.688.27	£54,706.52	£102,501.72	£3.548.23	£110,000.00	£0.00	£38,304.00	£144,495,83	£1,867,880,49	£3,416,48	£1.871.296.97	-£43,508,78	£1.827.788.20	-£13,539,28	£1,814,248,92	£38.304.00	£1,775,944,92
Garfield Primary School	270.00	£997.558.20	£102.017.00	£35,993,36	£50,274,96	£84.833.99	£7.223.94	£110,000.00	£0.00	£77.140.00	£123.573.98	£1,465,041.45	£10,697.33	£1.475.738.78	-£43,508.78	£1,446,106,52	-£8.894.42	£1,437,212.10	£77.140.00	£1.360.072.10
Hatfeild Primary School	376.00	£1,389,192.16	£64,744,50	£12,782.58	£23,935.05	£169.034.04	£0.00	£110,000.00	£0.00	£85.652.00	£211,516.55	£1,855,340,33	£2,923.65	£1.858.263.97	-£41.604.48	£1.816.659.50	-£12.386.30	£1,804,273,20	£85.652.00	£1,718,621.20
Hollymount School	403.00	£1,488,947,98	£49.344.50	£2.848.23	£44,219,19	£53,508,90	£4.058.15	£110.000.00	£0.00	£65,968,00	£95,951.87	£1.818.894.95	£32,180,42	£1.851.075.37	-£40.741.56	£1.810.333.81	-£13.275.74	£1.797.058.07	£65,968.00	£1.731.090.07
Joseph Hood Primary School	349.00	£1,289,436.34	£77,620.00	£9,808.02	£36,326.83	£162,633.68	£10,687.18	£110,000.00	£0.00	£59,186.62	£203,612.39	£1,755,698.67	£5,085.02	£1,760,783.69	-£39,252.22	£1,721,531.48	-£11,496.86	£1,710,034.62	£59,186.62	£1,650,848.00
Links Primary School	332.00	£1,226,627.12	£129,982.50	£26,196.83	£88,131.22	£149,785.25	£11,770.77	£110,000.00	£0.00	£49,742.00	£196,068.87	£1,792,235.70	£0.00	£1,792,235.70	-£38,826.50	£1,753,409.20	-£10,936.84	£1,742,472.36	£49,742.00	£1,692,730.36
Lonesome Primary School	318.00	£1,174,901.88	£169,963.00	£81,036.75	£48,374.48	£139,399.13	£0.00	£110,000.00	£0.00	£64,372.00	£193,871.66	£1,788,047.24	£0.00	£1,788,047.24	-£35,933.46	£1,752,113.79	-£10,475.65	£1,741,638.14	£64,372.00	£1,677,266.14
Merton Abbey Primary School	181.00	£668,733.46	£84,826.50	£55,883.70	£32,668.02	£89,386.20	£148.73	£110,000.00	£0.00	£61,180.00	£120,175.55	£1,102,826.60	£0.00	£1,102,826.60	-£20,959.56	£1,081,867.04	-£5,962.55	£1,075,904.49	£61,180.00	£1,014,724.49
Merton Park Primary School	201.00	£742,626.66	£15,400.00	£6,615.24	£23,644.68	£58,692.21	£0.00	£110,000.00	£0.00	£24,202.00	£79,459.40	£981,180.80	£10,892.58	£992,073.38	-£21,478.64	£970,594.73	-£6,621.40	£963,973.33	£24,202.00	£939,771.33
Morden Primary School	201.00	£742,626.66	£99,182.50	£39,473.26	£28,648.73	£75,679.94	£5,338.28	£110,000.00	£0.00	£31,744.00	£108,111.18	£1,132,693.37	£0.00	£1,132,693.37	-£22,222.20	£1,110,471.17	-£6,621.40	£1,103,849.77	£31,744.00	£1,072,105.77
Pelham Primary School	375.00	£1,385,497.50	£51,008.50	£23,153.36	£66,993.91	£120,189.36	£6,905.24	£110,000.00	£0.00	£84,056.00	£162,242.99	£1,847,803.86	£12,062.70	£1,859,866.56	-£41,150.26	£1,818,716.30	-£12,353.36	£1,806,362.94	£84,056.00	£1,722,306.94
Haslemere Primary School	344.00	£1,270,963.04	£182,838.50	£102,145.81	£61,837.58	£138,858.38	£0.00	£110,000.00	£0.00	£65,968.00	£199,130.88	£1,932,611.31	£0.00	£1,932,611.31	-£38,751.73	£1,893,859.58	-£11,332.15	£1,882,527.43	£65,968.00	£1,816,559.43
Poplar Primary School	584.00	£2,157,681.44	£146,369.50	£67,748.84	£117,710.68	£205,505.67	£0.00	£110,000.00	£0.00	£106,400.00	£280,859.54	£2,911,416.13	£0.00	£2,911,416.13	-£65,133.80	£2,846,282.33	-£19,238.29	£2,827,044.04	£106,400.00	£2,720,644.04
St Mark's Primary School The Sherwood School	199.00 316.00	£735,237.34 £1.167.512.56	£89,818.50 £116.613.50	£66,462.54 £81,450.20	£48,048.13 £36.879.43	£79,589.16 £136.699.75	£0.00 £0.00	£110,000.00 £110.000.00	£0.00 £0.00	£31,744.00 £62.244.00	£113,598.20 £185.693.93	£1,160,899.67 £1.711.399.44	£20,410.31 £0.00	£1,181,309.97 £1.711.399.44	-£22,771.50 -£35.298.16	£1,158,538.47 £1.676.101.27	-£6,555.51 -£10.409.76	£1,151,982.95 £1.665.691.51	£31,744.00 £62.244.00	£1,120,238.95 £1,603,447,51
Singlegate Primary School	610.00	£1,167,512.56 £2.253.742.60	£116,613.50 £149.204.00	£52,944,93	£36,879.43 £77.049.64	£136,699.75 £197.911.82	£0.00	£110,000.00	£0.00	£62,244.00 £61.180.00	£274.470.27	£1,711,399.44 £2.902.032.98	£0.00	£2,902.032.98	-£35,298.16 -£66.033.57	£2,835,999,41	-£10,409.76 -£20.094.79	£1,665,691.51 £2.815.904.62	£62,244.00 £61.180.00	£2,754,724.62
Wimbledon Park Primary School	577.00	£2,131.818.82	£35,792.00	£14,401,94	£56,123.09	£116,136.50	£1.466.03	£110,000.00	£0.00	£86.184.00	£174,451.37	£2,551,922.39	£11.674.46	£2,563,596,85	-£59,479,76	£2,504,117,09	-£19.007.70	£2,485,109,39	£86.184.00	£2,398,925,39
Abbotsbury Primary School	350.00	£1,293,131.00	£157.030.50	£70.103.22	£76.687.14	£134,277,85	£2,124.69	£110,000.00	£0.00	£77.140.00	£189.319.50	£1,920,494,40	£0.00	£1.920.494.40	-£39,610.86	£1.880.883.54	-£11,529.80	£1.869.353.74	£77.140.00	£1,792,213,74
West Wimbledon Primary School	322.00	£1.189.680.52	£130,109.00	£28,321.52	£37,595.27	£113,700.41	£722.39	£110,000.00	£0.00	£63,308.00	£159,285.48	£1,673,437.12	£0.00	£1,673,437.12	-£35,081.77	£1.638.355.35	-£10.607.42	£1.627.747.94	£63,308,00	£1,564,439,94
Cranmer Primary School	502.00	£1,854,719.32	£197,745.00	£124,162.17	£74,099.28	£190,410.38	£0.00	£110,000.00	£0.00	£85,652.00	£268,969.08	£2,636,788.16	£0.00	£2,636,788.16	-£55,627.52	£2,581,160.63	-£16,537.03	£2,564,623.61	£85,652.00	£2,478,971.61
Gorringe Park Primary School	364.00	£1,344,856.24	£117,290.50	£32,008.14	£77,735.52	£143,491.33	£0.00	£110,000.00	£0.00	£62,244.00	£192,042.60	£1,887,625.73	£29,195.21	£1,916,820.94	-£41,266.02	£1,875,554.92	-£11,990.99	£1,863,563.92	£62,244.00	£1,801,319.92
Hillcross Primary School	428.00	£1,581,314.48	£59,385.50	£27,069.67	£27,168.79	£121,248.86	£0.00	£110,000.00	£0.00	£88,312.00	£169,427.24	£2,014,499.31	£42,376.41	£2,056,875.72	-£44,889.50	£2,011,986.22	-£14,099.30	£1,997,886.92	£88,312.00	£1,909,574.92
Liberty Primary	366.00	£1,352,245.56	£164,547.00	£92,314.82	£78,909.36	£98,516.10	£0.00	£110,000.00	£0.00	£62,776.00	£158,008.43	£1,959,308.84	£0.00	£1,959,308.84	-£39,929.72	£1,919,379.12	-£12,056.88	£1,907,322.24	£62,776.00	£1,844,546.24
William Morris Primary School	274.00	£1,012,336.84	£139,530.00	£83,425.59	£53,571.78	£112,991.97	£11,218.35	£110,000.00	£0.00	£59,052.00	£160,595.95	£1,582,126.53	£6,509.25	£1,588,635.77	-£31,082.56	£1,557,553.21	-£9,026.19	£1,548,527.03	£59,052.00	£1,489,475.03
Wimbledon Chase Primary School	631.00	£2,331,330.46	£34,311.50	£4,689.18	£144,556.41	£213,474.11	£0.00	£110,000.00	£0.00	£97,356.00	£275,657.44	£2,935,717.66	£0.00	£2,935,717.66	-£70,616.01	£2,865,101.65	-£20,786.58	£2,844,315.06	£97,356.00	£2,746,959.06
Malmesbury Primary School	381.00	£1,407,665.46 £1.064.062.08	£189,184.50	£88,249.20	£52,241.54	£142,196.24	£0.00 £0.00	£110,000.00	£0.00	£23,669.50	£205,131.24 £158.906.12	£2,013,206.43	£73,903.15	£2,087,109.59	-£42,015.31 -£32.064.62	£2,045,094.27	-£12,551.01 -£9.487.38	£2,032,543.26	£23,669.50	£2,008,873.76
All Saints' CofE Primary School St Matthew's CofE Primary School	288.00	£1,064,062.08 £653,954.82	£122,282.50 £16,570.50	£50,728.36 £2,986.05	£40,928.41 £7,031.86	£115,003.49 £65.630.71	£0.00 £0.00	£110,000.00 £110.000.00	£91,056.91 £0.00	£11,505.00 £5,734.00	£158,906.12 £83.935.24	£1,605,566.75 £861,907.94	£26,152.53 £24,719.52	£1,631,719.28 £886.627.46	-£32,064.62 -£18,970.90	£1,599,654.66 £867,656.56	-£9,487.38 -£5.830.78	£1,590,167.28 £861,825.78	£11,505.00 £5,734.00	£1,578,662.28 £856,091.78
Holy Trinity Cofe Primary School	394.00	£1,455,696.04	£46,750.50	£2,986.05 £17.204.23	£54.347.55	£90,660,69	£1.512.37	£110,000.00	£0.00	£14,470.40	£83,935.24 £133.448.56	£1,790,641.77	£24,719.52 £0.00	£386,627.46 £1,790,641.77	-£18,970.90 -£41.504.57	£1,749,137.20	-£5,830.78 -£12.979.26	£1,736,157.94	£5,734.00 £14.470.40	£1,721,687.54
Bishop Gilpin CofE Primary School	416.00	£1,536.978.56	£28,459.00	£11,817,86	£50,613.51	£103,754.96	£3.229.53	£110,000.00	£0.00	£12,130.00	£146.207.11	£1,856,983,41	£0.00	£1.856.983.41	-£43,891.12	£1.813.092.30	-£13,703.99	£1,799,388.31	£12,130.00	£1,787,258.31
St Peter and Paul Catholic Primary Sch	316.00	£1,167,512,56	£101.890.50	£78.303.37	£54,534,47	£124.021.95	£0.00	£110,000.00	£0.00	£9.363.00	£171.229.15	£1,645,625,85	£0.00	£1.645.625.85	-£35,404.83	£1.610.221.02	-£10,409.76	£1,599,811.26	£9.363.00	£1,590,448,26
Sacred Heart Catholic Primary School	296.00	£1,093,619.36	£71,090.50	£12,438.04	£31,358.66	£78,850.53	£0.00	£110,000.00	£0.00	£12,874.00	£114,543.86	£1,410,231.09	£0.00	£1,410,231.09	-£31,260.40	£1,378,970.68	-£9,750.92	£1,369,219.77	£12,874.00	£1,356,345.77
St Teresa's Catholic Primary School	418.00	£1,544,367.88	£79,961.00	£92,498.58	£55,909.48	£111,639.38	£0.00	£110,000.00	£0.00	£9,629.00	£167,494.53	£2,004,005.32	£10,410.65	£2,014,415.96	-£44,514.39	£1,969,901.58	-£13,769.88	£1,956,131.70	£9,629.00	£1,946,502.70
St Mary's Catholic Primary School	416.00	£1,536,978.56	£37,639.50	£31,479.84	£85,682.80	£94,887.56	£0.00	£110,000.00	£0.00	£9,629.00	£140,223.95	£1,906,297.26	£4,502.14	£1,910,799.40	-£44,668.46	£1,866,130.93	-£13,703.99	£1,852,426.94	£9,629.00	£1,842,797.94
St John Fisher RC Primary School	404.00	£1,492,642.64	£50,021.50	£6,787.52	£28,196.59	£80,540.69	£0.00	£110,000.00	£0.00	£12,874.00	£123,537.66	£1,781,062.93	£33,161.99	£1,814,224.92	-£41,275.98	£1,772,948.94	-£13,308.68	£1,759,640.26	£12,874.00	£1,746,766.26
The Priory CofE School	204.00	£753,710.64	£70,103.50	£22,923.66	£25,021.88	£115,028.27	£0.00	£110,000.00	£0.00	£9,044.00	£143,173.75	£1,105,831.95	£0.00	£1,105,831.95	-£23,753.10	£1,082,078.85	-£6,720.23	£1,075,358.63	£9,044.00	£1,066,314.63
St Thomas of Canterbury Catholic Prin	416.00	£1,536,978.56	£176,676.00	£97,379.62	£79,568.72	£146,958.05	£0.00	£110,000.00	£0.00	£17,450.00	£212,788.08	£2,165,010.95	£0.00	£2,165,010.95	-£46,284.07	£2,118,726.88	-£13,703.99	£2,105,022.89	£17,450.00	£2,087,572.89
Ricards Lodge High School	1,156.00 973.00	£6,326,492.76 £5.299.062.19	£402,961.50 £582.352.50	£211,061.91 £213.043.04	£84,417.40 £128.273.73	£340,893.29 £519.983.19	£0.00 £0.00	£110,000.00 £110.000.00	£0.00	£245,486.00 £208.077.00	£560,457.95 £731.999.30	£7,721,312.86 £7.060.791.66	£32,078.37 £38,748.33	£7,753,391.23 £7.099.539.98	-£86,009.47	£7,667,381.76 £7.020.526.93	-£38,081.28 -£32.052.84	£7,629,300.47 £6.988.474.09	£245,486.00 £208.077.00	£7,383,814.47 £6,780,397.09
Raynes Park High School Rutlish School	973.00	£5,299,062.19 £6,456,813.16	£348,448.50	£213,043.04 £175,223.59	£128,273.73 £108.944.81	£519,983.19 £442,073.84	£0.00 £0.00	£110,000.00 £110.000.00	£0.00 £0.00	£208,077.00 £244,720.00	£731,999.30 £655.861.38	£7,060,791.66 £7.886.223.91	£38,748.33 £0.00	£7,099,539.98 £7.886.223.91	-£79,013.06 -£90.464.11	£7,795,759.80	-£32,052.84 -£38.871.90	£5,988,474.09 £7,756,887.90	£208,077.00 £244,720.00	£7,512,167.90
Wimbledon College	980.00	£5.362.651.08	£232,465.50	£208.914.25	£22.843.27	£355.573.07	£0.00	£110,000.00	£0.00	£46.664.80	£533.777.32	£6.339.111.97	£0.00	£6.339.111.97	-£74.062.44	£6.265.049.53	-£32,283,44	£6.232.766.09	£46,664.80	£6.186.101.29
Ursuline High School Wimbledon	1.050.00	£5,746,500.86	£206.677.50	£164.284.32	£29,871,96	£228.624.64	£0.00	£110,000.00	£0.00	£48.066.00	£409.383.34	£6,534,025,28	£46,499,56	£6.580.524.85	-£75,514,50	£6,505,010,34	-£34,589,40	£6,470,420,94	£48,066.00	£6,422,354,94
Park Academy	138.00	£509,863.08	£47,187.00	£22,223.09	£18,625.77	£47,662.11	£977.36	£110,000.00	£0.00	£18,962.40	£67,349.69	£775,500.80	£0.00	£775,500.80	£0.00	£775,500.80	£0.00	£775,500.80	£18,962.40	£756,538.40
Harris Primary Academy Merton	435.00	£1,607,177.10	£167,862.50	£93,670.03	£54,607.64	£118,849.55	£1,022.20	£110,000.00	£0.00	£4,007.08	£185,182.23	£2,157,196.10	£60,638.01	£2,217,834.11	£0.00	£2,217,834.11	£0.00	£2,217,834.11	£4,007.08	£2,213,827.03
Beecholme Primary School	172.00	£635,481.52	£69,920.00	£10,703.83	£39,699.95	£53,944.49	£0.00	£110,000.00	£0.00	£2,872.80	£77,893.91	£922,622.59	£26,267.13	£948,889.72	£0.00		£0.00	£948,889.72	£2,872.80	£946,016.92
Stanford Primary School	151.00	£557,893.66	£62,587.00	£21,189.46	£33,888.71	£87,984.35	£4,185.64	£110,000.00	£0.00	£15,906.80	£110,309.34	£893,635.61	£0.00	£893,635.61	£0.00		£0.00	£893,635.61	£15,906.80	£877,728.81
Benedict Academy	190.00	£701,985.40	£152,038.50	£70,826.76	£29,281.22	£81,669.36	£9,136.16	£110,000.00	£0.00	£11,916.80	£121,505.52	£1,166,854.20	£0.00	£1,166,854.20	£0.00		£0.00	£1,166,854.20	£11,916.80	£1,154,937.40
Aragon Primary School	507.00	£1,873,192.62	£153,702.50	£26,639.86	£64,267.39	£138,729.81	£0.00	£110,000.00	£0.00	£17,768.80	£203,593.86	£2,384,300.98	£0.00	£2,384,300.98	£0.00		£0.00	£2,384,300.98	£17,768.80	£2,366,532.18
Harris Academy Morden	866.00	£4,735,690.94	£581,341.50	£327,712.45 £204.648.85	£49,371.92	£428,704.35	£0.00	£110,000.00	£0.00	£30,906.19	£638,002.02	£6,263,727.34	£23,016.67	£6,286,744.02	£0.00		£0.00 £0.00	£6,286,744.02	£30,906.19	£6,255,837.83
Harris Academy Wimbledon Harris Academy Merton	758.00	£4,081,774.10 £6,276,961.09	£431,260.94 £628.530.00	£204,648.85 £351,790.91	£55,156.95 £37,159.84	£341,919.71 £424.294.07	£0.00 £0.00	£110,000.00 £110.000.00	£0.00 £0.00	£9,469.60 £68.628.00	£507,555.04 £679.250.19	£5,234,230.14 £7.897.363.91	£0.00 £0.00	£5,234,230.14 £7,897,363.91	£0.00 £0.00		£0.00 £0.00	£5,234,230.14 £7,897,363.91	£9,469.60 £68.628.00	£5,224,760.54 £7,828,735.91
St Mark's Church of England Academy	687.00		£447.063.00	£229.357.20	£152.897.46		£1.378.74	£110,000.00	£0.00	£42.826.00	£572.118.05	£5,133,544,12	£95.073.50			£5.228.617.62	£0.00		£42.826.00	£5,185,791.62
Schwark's church of England Academy	067.00	13,/39,021.21	£447,003.00	1229,557.20	1132,037.40	1411,000.50	£1,576.74	£110,000.00	£0.00	142,020.00	13/2,116.05	10,100,544.12	193,073.50	10,220,017.02	£0.00	13,220,017.02	£0.00	13,220,017.02	142,020.00	103,103,/91.62

ANNEX 2

LA Name:	Me	erton								
LA Number:	3	315								
	Primary minimum per pupil funding level		only) minimum per nding level		y) minimum per pupil ng level	Secondary minir	num per pupil funding level		alternative M	number where PPF values are ed
	£4,265	£5,3	21.00	£5,8	31.00		£5,525.00			
Pupil Led Factors										
	Reception uplift	No	Pupi	l Units	0.	00				
1) Basic Entitlement	Description	Amount	per pupil	Pupi	l Units	Sub Total	Total	Proportion of total pre MFG funding (%)	Notiona	SEN (%)
Age Weighted Pupil Unit (AWPU)	Primary (Years R-6)	£3,6	94.66	15,3	48.00	£56,705,642		41.22%	2.5	0%
	Key Stage 3 (Years 7-9)	£5,2	09.51	5,4	76.00	£28,527,277	£104,730,609	20.74%	2.5	0%
	Key Stage 4 (Years 10-11)	£5,8	371.03	3,3	21.00	£19,497,691		14.17%	2.5	0%
	Description	Primary amount per pupil	Secondary amount per pupil	Eligible proportion of primary NOR	Eligible proportion of secondary NOR	Sub Total	Total	Proportion of total pre MFG funding (%)	Primary Notional SEN (%)	Secondary Notional SEN (%)
	FSM	£493.50	£493.50	3,620.00	2,226.38	£2,885,187			10.00%	10.00%
	FSM6	£677.00	£993.00	3,855.00	2,781.86	£5,372,219			10.00%	10.00%
11	IDACI Band F	£252.67	£367.51	1,430.10	1,020.44	£736,364			10.00%	10.00%
	IDACI Band E	£310.09	£488.10	2,643.20	1,674.60	£1,637,007	642 222 572	0.00%	10.00%	10.00%
2) Deprivation	IDACI Band D	£482.36	£683.35	449.05	408.82	£495,966	£12,333,572	8.96%	10.00%	10.00%
	IDACI Band C	£528.30	£746.51	561.06	415.26	£606,404			10.00%	10.00%
	IDACI Band B	£562.76	£803.94	518.42	370.85	£589,881			10.00%	10.00%
	IDACI Band A	£735.03	£1,022.15	6.00	6.00	£10,543			10.00%	10.00%
	Description	Primary amount per pupil	Secondary amount per pupil	Eligible proportion of primary NOR	Eligible proportion of secondary NOR	Sub Total	Total	Proportion of total pre MFG funding (%)	Primary Notional SEN (%)	Secondary Notional SEN (%)
3) Looked After Children (LAC)	LAC March 19	£	0.00	59	0.25	£0		0.00%	0.0	0%
4) English as an Additional Language	EAL 3 Primary	£648.89		3,644.74		£2,365,041	£3,120,632	2.21%	0.00%	
(EAL)	EAL 3 Secondary		£1,757.17		380.69	£668,937	13,120,032	2.2170		0.00%
5) Mobility	Pupils starting school outside of normal entry dates	£1,062.34	£1,527.48	80.27	0.90	£86,654		0.06%	0.00%	0.00%
	Description	Weighting	Amount per pupil (primary or secondary respectively)	Percentage of eligible pupils	Eligible proportion of primary and secondary NOR respectively	Sub Total	Total	Proportion of total pre MFG funding (%)	Primary Notional SEN (%)	Secondary Notional SEN (%)
	Primary low prior attainment		£1,297.78	25.64%	3,935.89	£5,107,934			100.00%	
	Secondary low prior attainment (year 7)	64.53%		22.75%						
6) Low prior attainment	Secondary low prior attainment (year 8)	64.53%		22.60%			£8,601,001	6.25%		
of comprise attainment	Secondary low prior attainment (year 9)	64.53%	£1,757.17	22.81%	1,987.89	£3,493,067	20,001,001	0.2070		100.00%
	Secondary low prior attainment (year 10)	63.59%		21.98%						
	Secondary low prior attainment (year 11)	58.05%		22.88%						

Al	NΝ	EΧ	2
----	----	----	---

Factor	Lump Sum per Primary School (£)	Lump Sum per Secondary School (£)	Lump Sum per Middle School (£)	Lump Sum per All- through School (£)	Total (£)	Proportion of total pre MFG funding (%)	Notional SEN (%)				
7) Lump Sum			£110,000.00	£110,000.00			£5,830,000	4.24%	0.00%	0.00	
8) Sparsity factor		£63,166.40	£91,878.40			£0	0.00%	0.00%	0.00		
	e NFF methodology, please leave this a erage year group size taper can be cho							ed and the distance threshold taper	is optional. An alt	ernative	
Primary distance threshold (miles)	2.00	Primary pupil numb group threshold		21.40			Yes	NFF, tapered or fixed sparsity primary lump sum?	NFF		
Secondary distance threshold (miles)	3.00	Secondary pupil nu group threshold	mber average year	120.00	Apply secondary distance taper		Yes	NFF, tapered or fixed sparsity secondary lump sum?	NFF		
Middle schools distance threshold (miles)	2.00	Middle school pupi year group thresho		69.20	Apply middle school di	stance taper	Yes	NFF, tapered or fixed sparsity middle school lump sum?		:	
All-through schools distance threshold (miles)	2.00	All-through pupil number average year group threshold		62.50	Apply all-through distance taper		Yes	NFF, tapered or fixed sparsity all- through lump sum?	NFF		
9) Fringe Payments							£0	0.00%			
10) Split Sites		£91,057	0.07%								
11) Rates		£2,867,893	2.08%								
12) PFI funding		£0	0.00%								
13) Exceptional circumstances (can	only be used with prior agreement of E	SFA)									
Circumstance							Total (£)	Proportion of total pre MFG funding (%)	Notional SEN (%)		
Additional lump sum for schools am	algamated during FY21-22	£0	0.00%	0.00%	0.00%						
Additional sparsity lump sum for sm	all schools						£0	0.00%			
							£0	0.00%			
Exceptional Circumstance3	Exceptional Circumstance4										
		Exceptional Circumstance5									
Exceptional Circumstance4											
Exceptional Circumstance4							£0	0.00%			
Exceptional Circumstance4							£0 £0	0.00%			
Exceptional Circumstance4 Exceptional Circumstance5 Exceptional Circumstance6											
Exceptional Circumstance4 Exceptional Circumstance5 Exceptional Circumstance6 Exceptional Circumstance7	nula (excluding minimum per pupil fu	nding level and MFG Fi	unding Total)								
Exceptional Circumstance4 Exceptional Circumstance5 Exceptional Circumstance6 Exceptional Circumstance7		nding level and MFG Fi	unding Total)				£0	0.00%			

15) Minimum Funding Guarantee		£70										
Where a value less than 0.5% or grea	ater than 2% has been entered please p											
Apply capping and scaling factors? (gains may be capped above a specific co	Y										
Capping Factor (%)	10.00%	Scaling Factor (%)	100	.00%								
Total deduction if capping and scalir	ng factors are applied	f										
		Total (£)	Proportion of Total funding(%)	Notional SEN (%)								
MFG Net Total Funding (MFG + ded	uction from capping and scaling)	£701,801	0.51%	0.00%								
Total Funding for Schools Block For	mula					£138,2	76,564	£12,452,623				
High Needs threshold (only fill in if, e	exceptionally, a high needs threshold di											
Additional funding from the high ne	eds budget	£0										
Growth fund (if applicable)		£0										
Falling rolls fund (if applicable)		£300,										
						-						
Other Adjustment to 21-22 Budget S	Shares	f										
Total Funding For Schools Block For	mula (including growth and falling rolls	£138,5										
% Distributed through Basic Entitler	ment	76.										
% Pupil Led Funding		93.										
Primary: Secondary Ratio		1:	1.35									
22-23 NFF NNDR allocation	£2,86											
Total Funding For Schools Block For	mula (including growth and falling rolls	£135,7										

Annex 3

aintained Sector ndicative Budgets - 2022/2023

School/Setting	2 PTE	2 £	SEN F 2 £	U PTE	U£	E PTE	E£	SEN F 3 4 £	No. DAF	DAF £	No. EYPP	EYPP £	No. Dep	Dep £	Total £
Abbotsbury Primary School	0	£0.00	£0.00	127	£123,375.60	33	£32,353.20	£5,607.00	0	£0.00	33	£3,816.00	33	£12,084.00	£177,235.80
All Saints' CofE Primary School	0	£0.00	£0.00	104	£100,000.80	0	£0.00	£8,694.00	0	£0.00	19	£2,106.00	19	£6,669.00	£117,469.80
Aragon Primary	0	£0.00	£0.00	208	£203,252.40	24	£26,006.40	£4,582.20	0	£0.00	0	£0.00	0	£0.00	£233,841.00
Beecholme Academy	0	£0.00	£0.00	72	£70,124.40	14	£14,086.80	£0.00	0	£0.00	12	£1,368.00	12	£4,332.00	£89,911.20
Benedict Academy	0	£0.00	£0.00	85	£81,734.40	0	£0.00	£0.00	0	£0.00	47	£5,274.00	47	£16,701.00	£103,709.40
Bishop Gilpin CofE Primary School	0	£0.00	£0.00	142	£137,152.80	38	£36,842.40	£4,914.00	0	£0.00	0	£0.00	0	£0.00	£178,909.20
Bond Primary School	0	£0.00	£0.00	112	£109,908.00	21	£20,278.80	£2,205.00	0	£0.00	5	£558.00	5	£1,767.00	£134,716.80
Cranmer Primary School	0	£0.00	£0.00	151	£144,892.80	34	£32,817.60	£9,891.00	0	£0.00	18	£2,088.00	18	£6,612.00	£196,301.40
Dundonald Primary School	0	£0.00	£0.00	137	£132,354.00	0	£0.00	£0.00	0	£0.00	7	£774.00	7	£2,451.00	£135,579.00
Garfield Primary School	0	£0.00	£0.00	125	£120,898.80	42	£40,093.20	£2,205.00	0	£0.00	17	£1,836.00	17	£5,814.00	£170,847.00
Gorringe Park Primary School	0	£0.00	£0.00	177	£172,602.00	32	£31,269.60	£3,244.50	0	£0.00	18	£2,106.00	18	£6,669.00	£215,891.10
Harris Primary Academy Merton	19	£23,026.50	£0.00	164	£158,979.60	37	£35,758.80	£10,836.00	0	£0.00	19	£2,052.00	19	£6,498.00	£237,150.90
Haslemere Primary School	31	£35,521.50	£0.00	135	£130,186.80	24	£23,374.80	£0.00	0	£0.00	12	£1,440.00	12	£4,560.00	£195,083.10
Hatfeild Primary School	0	£0.00	£0.00	156	£151,704.00	52	£50,929.20	£19,383.00	1	£800.00	9	£990.00	9	£3,135.00	£226,941.20
Hillcross Primary School	0	£0.00	£0.00	173	£167,338.80	82	£78,328.80	£11,151.00	0	£0.00	13	£1,422.00	13	£4,503.00	£262,743.60
Hollymount School	0	£0.00	£0.00	137	£132,663.60	0	£0.00	£7,434.00	0	£0.00	8	£936.00	8	£2,964.00	£143,997.60
Holy Trinity CofE Primary School	0	£0.00	£0.00	109	£106,812.00	27	£26,780.40	£7,938.00	1	£800.00	10	£1,080.00	10	£3,420.00	£146,830.40
Joseph Hood Primary School	0	£0.00	£0.00	135	£130,341.60	0	£0.00	£0.00	0	£0.00	15	£1,674.00	15	£5,301.00	£137,316.60
Liberty Primary	0	£0.00	£0.00	157	£152,013.60	41	£40,402.80	£18,522.00	0	£0.00	13	£1,494.00	13	£4,731.00	£217,163.40
Links Primary School	0	£0.00	£0.00	159	£153,716.40	43	£41,950.80	£0.00	0	£0.00	36	£4,086.00	36	£12,939.00	£212,692.20
Lonesom e Pr imary School	0	£0.00	£0.00	139	£135,295.20	13	£12,384.00	£945.00	0	£0.00	47	£5,238.00	47	£16,587.00	£170,449.20
Malmesbury Primary School	0	£0.00	£0.00	133	£128,793.60	32	£30,960.00	£0.00	0	£0.00	21	£2,430.00	21	£7,695.00	£169,878.60
Merton Appender Primary School	0	£0.00	£0.00	102	£99,381.60	22	£21,672.00	£0.00	0	£0.00	6	£684.00	6	£2,166.00	£123,903.60
Merton Primary School	0	£0.00	£0.00	107	£104,025.60	20	£19,659.60	£3,465.00	0	£0.00	4	£468.00	4	£1,482.00	£129,100.20
Morden Primary School	0	£0.00	£0.00	77	£74,768.40	13	£12,693.60	£4,095.00	0	£0.00	14	£1,566.00	14	£4,959.00	£98,082.00
Pelham Pippary School	0	£0.00	£0.00	93	£89,784.00	0	£0.00	£6,094.20	0	£0.00	3	£342.00	3	£1,083.00	£97,303.20
Poplar Prinary School	0	£0.00	£0.00	248	£240,404.40	12	£11,145.60	£14,735.70	0	£0.00	33	£3,726.00	33	£11,799.00	£281,810.70
Sacred H 🗃 Catholic Primary School	0	£0.00	£0.00	96.8	£95,016.24	20	£19,969.20	£0.00	0	£0.00	9	£990.00	9	£3,135.00	£119,110.44
Singlegate Primary School	0	£0.00	£0.00	147	£143,344.80	0	£0.00	£0.00	0	£0.00	15	£1,710.00	15	£5,415.00	£150,469.80
St John Fisher RC Primary School	0	£0.00	£0.00	105	£102,787.20	44	£43,344.00	£6,409.20	0	£0.00	7	£810.00	7	£2,565.00	£155,915.40
St Mark's Primary School	0	£0.00	£0.00	105	£101,703.60	0	£0.00	£2,205.00	1	£800.00	39	£4,482.00	39	£14,193.00	£123,383.60
St Mary's Catholic Primary School	0	£0.00	£0.00	122	£117,648.00	0	£0.00	£252.00	0	£0.00	1	£126.00	1	£399.00	£118,425.00
St Matthew's CofE Primary School	0	£0.00	£0.00	65	£62,384.40	20	£19,350.00	£0.00	0	£0.00	3	£342.00	3	£1,083.00	£83,159.40
St Peter and Paul Catholic Primary School	0	£0.00	£0.00	90	£87,307.20	43	£41,641.20	£11,844.00	2	£1,600.00	8	£900.00	8	£2,850.00	£146,142.40
St Teresa's Catholic Primary School	0	£0.00	£0.00	193	£186,534.00	100	£96,440.40	£19,152.00	0	£0.00	5	£630.00	5	£1,995.00	£304,751.40
St Thomas of Canterbury Catholic Primary School	0	£0.00	£0.00	168	£163,004.40	60	£57,895.20	£0.00	0	£0.00	23	£2,538.00	23	£8,037.00	£231,474.60
Stanford Primary Academy	0	£0.00	£0.00	51	£48,607.20	19	£17,802.00	£7,635.60	0	£0.00	8	£900.00	8	£2,850.00	£77,794.80
The Priory CofE School	0	£0.00	£0.00	65	£62,384.40	25	£23,994.00	£0.00	0	£0.00	11	£1,242.00	11	£3,933.00	£91,553.40
The Sherwood School	0	£0.00	£0.00	122	£118,886.40	20	£19,659.60	£13,072.50	0	£0.00	11	£1,242.00	11	£3,933.00	£156,793.50
West Wimbledon Primary School	0	£0.00	£0.00	93	£89,319.60	21	£20,743.20	£0.00	0	£0.00	22	£2,448.00	22	£7,752.00	£120,262.80
William Morris Primary School	0	£0.00	£0.00	90	£86,997.60	15	£14,860.80	£0.00	0	£0.00	13	£1,530.00	13	£4,845.00	£108,233.40
Wimbledon Chase Primary School	0	£0.00	£0.00	183	£178,174.80	71	£68,731.20	£0.00	0	£0.00	9	£990.00	9	£3,135.00	£251,031.00
Wimbledon Park Primary School	0	£0.00	£0.00	185	£180,032.40	8	£8,668.80	£4,599.00	0	£0.00	1	£126.00	1	£399.00	£193,825.20